Gross Time: 2:12.30	MileRate: 1:59.60	LeadTime:	11.80s	First Qtr: 29.70s	Second Qtr: 30.00s	Third Qtr: 30.60s	Fourth Qtr: 30.20s
No Horse	Plc Margin Tim	e 800Time (W	) 400 Time (V	N)	Finish F	Position and metres a	gained from 800m
3 FRAYA	1 0.0m 2:12.	30 60.80s (0	30.20s (	0)			0.0
7 JILLIBY TYPHOON	2 6.7m 2:12.	83 60.64s (0)	30.45s (2	1)			+2.1
8 PAYOUT	3 9.4m 2:13.	04 60.45s (0)	30.31s (	1)		+4.	6
1 FURIOSA	4 16.1m 2:13.	57 61.67s (0)	31.06s (0	0) _	11.5	,	
6 VILLAGE SMIRKER	5 37.7m 2:15.	28 62.17s (0)	32.35s ((	0)	-18.1		
2 CACTUS ROSE	6 41.8m 2:15.	61 61.10s (0)	31.54s (1	1)			
5 COULD IT BE ME	7 43.0m 2:15.	70 61.66s (0)	31.75s ((	0)	-11.4		
4 FIVE STARZZ JOANNE	8 176.5m 2:26.	26 65.83s (0)	32.56s (0	0)	-60	6.5	







Home of PJ Harness Analyser
Want to know how successful PJ Harness Analyser is? www.pjdata.com.au admin@pjdata.com.au www.facebook.com/PJHarnessRacing



## Redcliffe Race 2 Distance 2040m

## Thursday, 23 June 2022

Gross Time: 2:31.60	MileR	ate: 1:59	9.60	LeadTime:	32.40s	First Qtr: 30.50s	Second Qtr: 30.30s	Third Qtr: 29.10s	Fourth Qtr: 29.30s
No Horse	Plc	Margin	Time	800Time (W	') 400 Time	(W)	Finish	Position and metres $g$	gained from 800m
6 LUXURY LAD	1	0.0m	2:31.60	57.38s (1	) 29.30s	(2)			+14.0
5 CHEDDAR MADE BETA	2	2.2m	2:31.77	57.85s (1	) 29.15s	(2)		<u>.</u>	+7.6
1 MY SECRET BEACH	3	4.6m	2:31.95	58.73s (0	) 29.47s	(0)		-4.6	₹
8 UNDERTHEKILT	4	9.6m	2:32.34	58.43s (0	) 29.13s	(0)	-0.4		
7 HEAVENLY WISDOM	5	11.0m	2:32.45	58.85s (0	) 29.56s	(0)	-6.2		
4 FORGIVE ME	6	13.5m	2:32.64	59.00s (1	) 29.61s	(2)	-8.3	<del>(4</del> )	
3 MISTER DECORUM	7	17.1m	2:32.91	59.60s (1	) 30.15s	(1) -16.5	\$7°		
2 OUR FRIEND	8	22.6m	2:33.34	58.95s (0	) 29.69s	(1) -7.6			



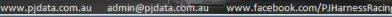


Sectionals Powered



Home of PJ Harness Analyser
Want to know how successful PJ Harness Analyser is?







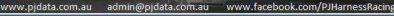
Gross Time: 2:13.20	MileRate: 2:00.40	LeadTime: 11	1.40s First Qtr: 31.40s	Second Qtr: 31.80s Third C	tr: 29.10s Fourth Qtr: 29.50s
No Horse	Plc Margin Time	e 800Time (W) 400	00 Time (W)	Finish Position	and metres gained from 800m
3 RAMBLING ON	1 0.0m 2:13.2	0 58.60s (0) 2	29.50s (0)		0.0
8 CRADOCK	2 0.2m 2:13.2	2 58.51s (1) 2	29.47s (1)		+1.2
5 DIPPED IN SILVER	3 19.1m 2:14.6	58 59.16s (1) 2	29.92s (1) -7.7		
4 SWIFT CHANGE	4 21.4m 2:14.8	36 59.74s (1) 3	30.48s (0) 15.6		
9 FIVE STAR GEM	5 21.7m 2:14.8	88 58.93s (1) 2	29.58s (1) -4.5	ST. T	
6 IMTHECANDYMAN	6 23.3m 2:15.0	00 58.67s (1) 2	29.29s (1) -0.9	<b>**</b>	
1 AGENT STARLING	7 81.5m 2:19.5	60 62.50s (0) 3	32.35s (0)	-53.5	
7 MAGIC NITRO	8 89.5m 2:20.2	.2 64.16s (0) 3	33.48s (0)	-76.3	
2 TORI BE	9 110.7m 2:21.7	'6 66.20s (0) 3	36.14s (0)	-104.	







Home of PJ Harness Analyser
Want to know how successful PJ Harness Analyser is?






Gross Time: 2:10.50	MileR	ate: 1:58	3.00	LeadTin	ne:	10.90s	First	Qtr: 29.80s	Second Qtr: 30.50s	Third Qtr: 29.90s	Fourth Qtr: 29.40s
No Horse	Plc	Margin	Time	800Time	(W)	400 Time	(W)		Finish	Position and metres	gained from 800m
3 GLITTER STRIP	1	0.0m	2:10.50	59.30s	(0)	29.40s	(0)				0.0
2 NON PASSARE	2	3.6m	2:10.78	59.23s	(0)	29.34s	(0)			01	+1.0
4 LARA BAY	3	10.9m	2:11.34	59.68s	(1)	29.60s	(1)		-5.1		·
5 TRACER BULLET	4	11.3m	2:11.37	60.03s	(1)	29.92s	(1)		-9.9		
6 WILLIEWA LIGHTNING	5	30.2m	2:12.83	60.27s	(1)	30.95s	(2)	ST.	-13.2		
1 SHESA POCKETROCKET	6	30.5m	2:12.85	60.90s	(0)	30.97s	(0)	\$7.4°	-21.7		
7 MY CHINA DOLL	7	32.3m	2:12.99	60.53s	(0)	30.69s	(0)	ST.	-16.7		
8 BEE GEES BEST	8	34.3m	2:13.14	60.88s	(1)	30.81s	(1)	157°C	-21.5		

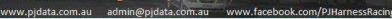






Home of PJ Harness Analyser
Want to know how successful PJ Harness Analyser is?







Gross Time: 2:11.30	MileRate: 1:58.70	LeadTime:	11.40s Firs	st Qtr: 31.10s	Second Qtr: 30.80s	Third Qtr: 29.30s	Fourth Qtr: 28.70s
No Horse	Plc Margin Time	800Time (W)	400 Time (W)		Finish	Position and metres g	gained from 800m
2 FAST TRACKER	1 0.0m 2:11.3	0 57.93s (1)	28.69s (1)				+1.0
8 SUNNY COVE	2 0.2m 2:11.3	2 57.63s (1)	28.37s (1)				+5.2
9 WHATA TERROR	3 15.8m 2:12.4	9 58.42s (1)	29.13s (1)		-5.8	•	
4 KING OF KAOS	4 24.6m 2:13.1	5 59.15s (0)	29.86s (0)		-16.0		
5 SHESHERZ	5 24.9m 2:13.1	8 58.73s (1)	29.42s (1)	101	<b>4</b>		
3 ELPINE SALLY	6 26.9m 2:13.3	3 59.62s (0)	30.32s (0)	F.	-22.5		
6 SWINGING GEORGE	7 28.9m 2:13.4	8 58.60s (1)	29.16s (0)	ST.	-8.3		
1 SARIE MARAIS	8 29.4m 2:13.5	2 60.12s (0)	30.80s (0)	100 m	-29	9.4	
7 FLASH FREDDIE	9 110.8m 2:19.6	5 61.30s (0)	30.18s (0)		-4	5.8	









Gross Time: 2:15.10	MileR	ate: 2:02	10	LeadTin	ne:	11.40s	First Qtr: 31.90	s Second C	tr: 32.10s	Third Qtr: 29.00s	Fourth Qtr: 30.70s
No Horse	Plc	Margin	Time	800Time	(W)	400 Time	(W)		Finish I	Position and metres a	gained from 800m
3 NEVAEVABEND	1	0.0m	2:15.10	59.64s	(0)	30.70s	(0)				+0.8
4 DOWNTOWN LUCCA	2	4.8m	2:15.49	59.03s	(0)	29.89s	(0)				+9.0
8 FEELING THE POWER	3	6.0m	2:15.58	59.82s	(1)	30.65s	(1)			-1.6	
7 ROCCO VARIETY	4	9.5m	2:15.86	59.68s	(0)	30.59s	(0)			+0.3	
2 MUSTANG DUDE	5	10.2m	2:15.92	60.46s	(1)	31.30s	(1)		-10.2		
5 JAYDES TERROR	6	12.7m	2:16.12	59.96s	(1)	30.72s	(1)		-3.5	FEE.	
6 MAJOR GRANDEUR	7	15.4m	2:16.34	60.19s	(2)	31.13s	(2)	-6.6	-		
1 LUCINDA JAMAR	8	15.5m	2:16.34	60.45s	(0)	31.41s	(0)	-10.1	<b>-</b>	<b>.</b>	
9 AUNTY EMILY	9	25.1m	2:17.12	61.24s	(2)	32.19s	(2)	<b>P</b>	-20	).7	







Home of PJ Harness Analyser
Want to know how successful PJ Harness Analyser is?





www.pjdata.com.au admin@pjdata.com.au www.facebook.com/PJHarnessRacing



Gross Time: 2:33.50	MileR	ate: 2:01	10	LeadTin	ne:	32.80s	First Qt	tr: <b>31.30</b> s	Second Qtr	: 29.90s	Third Qtr: 28.80s	Fourth Qtr: 3	30.70s
No Horse	Plc	Margin	Time	800Time	(W)	400 Time	(W)			Finish Po	sition and metres	gained from 80	0m
1 SHEZ GOT BLING	1	0.0m	2:33.50	59.10s	(0)	30.01s	(1)						+5.4
8 CROSSED LEGS	2	1.9m	2:33.65	59.64s	(1)	30.69s	(1)				-1.9	10 TO	
3 SHEZALUCKYLADY	3	3.2m	2:33.76	58.78s	(1)	29.75s	(2)					+	9.8
6 MONTEREY JACK	4	3.2m	2:33.76	58.43s	(1)	29.40s	(2)				•		+14.4
4 GRIGORA	5	3.3m	2:33.77	59.67s	(0)	30.95s	(0)				-2.3	A.C.	
5 ROCKNROLL DA GAMA	6	5.9m	2:33.97	58.92s	(0)	29.85s	(0)				\$ TO	+7.9	
7 IMA CHICK MAGNET	7	31.3m	2:36.01	61.10s	(0)	32.11s	(0)	7	<b>—</b>	-21.7			
2 SHAKATIE	8	38.7m	2:36.61	61.76s	(1)	32.36s	(1)	77	$\leftarrow$	-30.	5		







Home of PJ Harness Analyser
Want to know how successful PJ Harness Analyser is?
Click here for regular updates





Gross Time: 2:13.70	MileR	ate: 2:00	.90	LeadTin	ne:	11.40s	First Qtr: 31.30s	Second Qtr: 32.80s	Third Qtr: 29.60s	Fourth Qtr: 28.60s
No Horse	Plc	Margin	Time	800Time	(W)	400 Time	(W)	Finish	Position and metres $\varrho$	gained from 800m
1 MERGE RIGHT	1	0.0m	2:13.70	58.20s	(0)	28.60s	(0)			0.0
2 PRINCESS CHILLA	2	3.2m	2:13.94	58.13s	(0)	28.46s	(0)		0	+1.0
9 WHOSTOLEMYPIGEON	3	5.0m	2:14.08	57.39s	(2)	28.49s	(2)		\$ C.	+11.2
6 SUZUKEE	4	5.2m	2:14.09	57.06s	(2)	28.16s	(2)			+15.8
4 AMUSED	5	8.0m	2:14.30	58.17s	(1)	28.40s	(1)		+	0.4
7 THE CASUAL GOOSE	6	8.6m	2:14.35	58.19s	(0)	28.50s	(0)		+0	1.2
5 ILLBEWATCHING	7	10.0m	2:14.45	58.92s	(1)	29.17s	(1)	-10.0		
8 MIDNIGHT SOMEWHER	8	10.1m	2:14.46	58.08s	(2)	29.19s	(2)		+1.7	
3 DELIGHTFUL RAINBOW	9	12.5m	2:14.64	58.80s	(1)	29.05s	(1)	-8.3	THE C	










Gross Time: 2:32.40	MileRate: 2:00.20	LeadTime:	32.60s First Qtr: 32.10s	Second Qtr: 30.10s Third Qtr: 28.60s Fourth Qtr: 29.00s
No Horse	Plc Margin Time	800Time (W) 4	400 Time (W)	Finish Position and metres gained from 800m
2 ISOLATION	1 0.0m 2:32.4	0 57.18s (1)	28.74s (1)	+5.8
3 ITS SUPER EASY	2 1.4m 2:32.5	1 56.94s (0)	28.42s (0)	+9.2
7 MAGGIE	3 5.1m 2:32.7	9 57.51s (0)	29.01s (0)	+1.3
1 MAGICOL IDEAL	4 6.4m 2:32.8	9 58.06s (0)	29.46s (0)	−6.4 <b>←</b>
8 BRYDON EARL	5 6.5m 2:32.8	9 57.35s (1)	28.89s (1)	+3.5
5 SAGANO	6 8.9m 2:33.0	8 57.15s (0)	28.62s (0)	+6.3
4 MONTANA FLASH	7 9.2m 2:33.1	0 57.21s (1)	29.25s (2)	+5.4
6 FLO RYDA	8 9.5m 2:33.1	2 56.92s (1)	28.79s (1)	+9.5







Home of PJ Harness Analyser
Want to know how successful PJ Harness Analyser is?





## Redcliffe Race 10 Distance 1780m

## Thursday, 23 June 2022

Gross Time: 2:08.10	MileR	ate: 1:55	.80	LeadTin	ne:	10.90s	First Q	tr: 27.40s	Second Qtr: 29.00s	Third Qtr: 29.30s	Fourth Qtr: 31.50s
No Horse	Plc	Margin	Time	800Time	(W)	400 Time	(W)		Finish	Position and metres	gained from 800m
6 GOLDEN SAND	1	0.0m	2:08.10	60.80s	(0)	31.50s	(0)				0.0
1 UPTOWN BEACHGIRL	2	7.4m	2:08.71	60.06s	(0)	31.34s	(0)				+9.8
3 SHADYS DELIGHT	3	7.7m	2:08.73	57.65s	(1)	29.17s	(2)				+41.7
4 JUDGE JUJON	4	15.0m	2:09.33	57.85s	(1)	29.39s	(1)		<b>57</b>		+39.0
2 NESTERS HILL	5	15.2m	2:09.35	59.06s	(0)	30.26s	(0)			•	23.0
5 STORMTIDE	6	18.0m	2:09.58	57.73s	(1)	29.26s	(1)			-40.6	
8 ASHLEE NITRO	7	20.6m	2:09.80	58.93s	(1)	30.28s	(1)			+24.8	
7 SAMMYS SECRET	8	23.3m	2:10.02	59.18s	(0)	30.41s	(0)	0		<b>+</b> 21.5	
9 KEAYANG TARA	9	28.9m	2:10.48	59.28s	(0)	30.51s	(0)	F. ( =	+20.1		





Sectionals Powered



Home of PJ Harness Analyser
Want to know how successful PJ Harness Analyser is?
Click here for regular updates



