

Race 3: CONTRACT HYDRAULICS Maiden Plate - 1000m

01 November 2022 - 13:34



Track Rating: Soft 5, Weather: Light Rain, Rail Position: +5m Entire

Section Field		3				Overall 0:59.06 (0:13.18)	800m 0:45.88 (0:10.55)	600m 0:35.33 (0:11.07)	400m 0:24.26 (0:11.67)	200m 0:12.59 (0:12.59)		Last 600m 0:35.33	
Rank	TAE	B Horse/Jockey	Barrier	Top Speed [km/h]	Fastest Section						Margin		Distance Travelled [m]
1	5	VAIN FOX Justin Huxtable	6	68.7 800m	0:10.71 800m	0:59.06 [1] (0:13.89)	0:45.17 [11] (0:10.71)	0:34.46 [9] (0:10.97)	0:23.49 [7] (0:10.94)	0:12.55 [1] (0:12.55)	0:59.06	0:34.46	
2	10	ZOUMETEOR Morgan Butler	1	71.3 800m	0:10.50 800m	0:59.12 [2] (0:13.23)	0:45.89 [3] (0:10.50)	0:35.39 [1] (0:11.07)	0:24.32 [1] (0:11.67)	0:12.65 [2] (0:12.65)	0.06L	0:35.39	+0
3	8	DARK HARMONY	14	69.3 800m	0:10.80 800m	0:59.34 [3] (0:13.59)	0:45.75 [7] (0:10.80)	0:34.95 [8] (0:11.03)	0:23.92 [6] (0:11.38)	0:12.54 [4] (0:12.54)	0.29L	0:34.95	+5
4	12	FASOLIA Micheal Hellyer	4	71.5 Overall	0:10.61 800m	0:59.35 [4] (0:13.40)	0:45.95 [5] (0:10.61)	0:35.34 [4] (0:11.23)	0:24.11 [4] (0:11.53)	0:12.58 [3] (0:12.58)	0.3L	0:35.34	+5
5	14		3	69.2	0:10.65	0:59.55 [5]	0:45.86 [8]	0:35.21 [5]	0:24.06 [5]	0:12.50 [6]	0.49L	0:35.21	+1
6	2	Melea Castle BLUE SWIMMER Cody Collis	7	800m 68.9 800m	800m 0:10.96 800m	(0:13.69) 0:59.73 [6] (0:13.37)	(0:10.65) 0:46.36 [4] (0:10.96)	(0:11.15) 0:35.40 [6] (0:11.30)	(0:11.56) 0:24.10 [8] (0:11.61)	(0:12.50) 0:12.49 [8] (0:12.49)	0.68L	0:35.40	+4
7	15	LAGUNA DE CHICABEL	8	69.6	0:10.81	0:59.88 [7]	0:46.70 [1]	0:35.89 [3]	0:24.80 [3]	0:13.02 [5]	0.82L	0:35.89	+0
	3	Luke Tarrant	40	800m 68.1	800m 0:10.89	(0:13.18) 0:59.91 [8]	(0:10.81) 0:46.09 [9]	(0:11.09) 0:35.20 [10]	(0:11.78) 0:23.95 [10]	(0:13.02) 0:12.57 [9]	0.86L	0:35.20	+3
8	J	DOGGA'S DANCE Ryan Wiggins	10	800m	800m	(0:13.82)	(0:10.89)	(0:11.25)	(0:11.38)	(0:12.57)	0.00L	0.33.20	+3
9	1	BELDEVILE	5	67.9	0:10.94	1:00.09 [9]	0:46.24 [10]	0:35.30 [11]	0:24.07 [11]	0:12.65 [11]	1.03L	0:35.30	+1
		Craig Robertson		800m	800m	(0:13.85)	(0:10.94)	(0:11.23)	(0:11.42)	(0:12.65)			
10	9	NEW ARRIVAL Nathan Thomas	11	69.2 800m	0:10.83 800m	1:00.40 [10] (0:13.43)	0:46.97 [6] (0:10.83)	0:36.14 [7] (0:11.32)	0:24.82 [9] (0:11.63)	0:13.19 [10] (0:13.19)	1.34L	0:36.14	+6

Scratched: Jimmy The Gymnast (#4), Majestic Fame (#13), Alkenter (#7)

Report Created: Tue 1 November 2022 14:52 GMT+(Note: Timing is based on position data)

- [] Ranking at each section and finish
- -:--- No data available at this section

NA No data available

- SCN Saddle cloth number
- **DNF** Did not finish

DNT Did not track



Page 1/15

Track Rating: Soft 5, Weather: Light Rain, Rail Position: +5m Entire

Section	Overall	800m	600m	400m	200m	Last 600m
Field Times	0:59.06	0:45.88	0:35.33	0:24.26	0:12.59	0:35.33
	(0:13.18)	(0:10.55)	(0:11.07)	(0:11.67)	(0:12.59)	

Report Created: Tue 1 November 2022 14:52 GMT+ (Note: Timing is based on position data)

[] Ranking at each section and finish

No data available at this section -0----

NA No data available SCN Saddle cloth number DNF

Did not finish

DNT Did not track



Page 2/15



Race 3: CONTRACT HYDRAULICS Maiden Plate - 1000m

01 November 2022 - 13:34



Track Rating: Soft 5, Weather: Light Rain, Rail Position: +5m Entire

Sectio Field		i				Overall 0:59.06 (0:13.18)	800m 0:45.88 (0:10.55)	600m 0:35.33 (0:11.07)	400m 0:24.26 (0:11.67)	200m 0:12.59 (0:12.59)		Last 600m 0:35.33	
Rank	TAB	Horse/Jockey	Barrier	Top Speed [km/h]	Fastest Section						Margin		Distance Travelled [m]
11	11	DELIGHTFUL DENNI	15	71.1	0:10.69	1:01.41 [11]	0:48.18 [2]	0:37.49 [2]	0:26.23 [2]	0:14.16 [7]	2.35L	0:37.49	+5
		Minonette Kennedy		800m	800m	(0:13.23)	(0:10.69)	(0:11.26)	(0:12.07)	(0:14.16)			
12	6	ZI WIN	9	63.2	0:11.71	1:04.60 [12]	0:49.56 [12]	0:37.85 [12]	0:25.90 [12]	0:13.54 [12]	5.55L	0:37.85	+1
		Wendy Peel		800m	800m	(0:15.04)	(0:11.71)	(0:11.95)	(0:12.36)	(0:13.54)			

Scratched: Jimmy The Gymnast (#4), Majestic Fame (#13), Alkenter (#7)

Report Created: Tue 1 November 2022 14:52 GMT+ (Note: Timing is based on position data)

- [] Ranking at each section and finish
- -:--.- No data available at this section

NA No data available

SCN Saddle cloth number DNF Did not finish

DNT Did not track



Horse/Jockey Name	Vain Fox
Final Rank	1
Fastest Section Time (Section)	0:10.71 (800m)
Top Speed [km/h] (Section)	68.7 (800m)
Race State	Finished

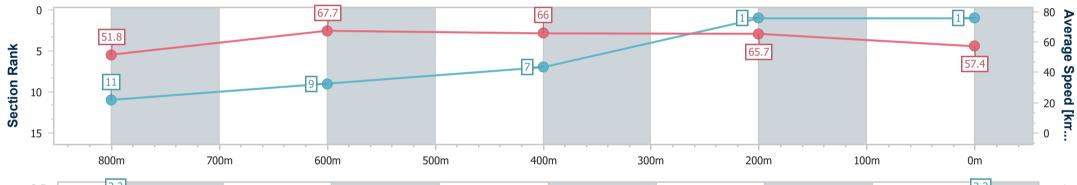
Race 3: CONTRACT HYDRAULICS Maiden Plate - 1000m 01 November 2022 - 13:34

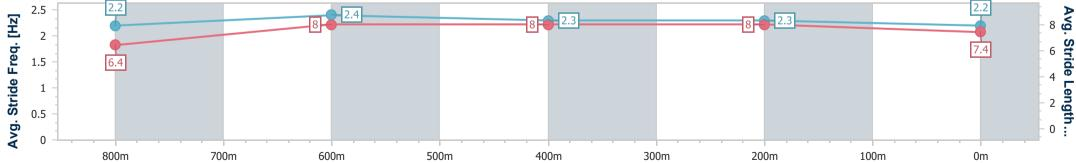


Track Rating: Soft 5, Weather: Light Rain, Rail Position: +5m Entire

Section	Overall	800m	600m	400m	200m
Section Times	0:59.06 [1] (0:13.89)	0:45.17 [11] (0:10.71)	0:34.46 [9] (0:10.97)	0:23.49 [7] (0:10.94)	0:12.55 [1] (0:12.55)
Average Speed [km/h]	51.8	67.7	66.0	65.7	57.4
Top Speed [km/h]	68.6	68.7	68.2	67.5	61.3
Avg. Dist. to Rail [m]	5.0	1.8	1.0	1.8	3.6
Avg. Stride Freq. [Hz]	2.2	2.4	2.3	2.3	2.2
Avg. Stride Length [m]	6.4	8.0	8.0	8.0	7.4

RACING GUEENSLAND





Report Created: Tue 1 November 2022 14:52 GMT+10

[] Ranking at each section and finish

-:--- No data available at this section

NA No data available



Page 4/15

Zoumeteor
2
0:10.50 (800m)
71.3 (800m)
Finished

Race 3: CONTRACT HYDRAULICS Maiden Plate - 1000m 01 November 2022 - 13:34



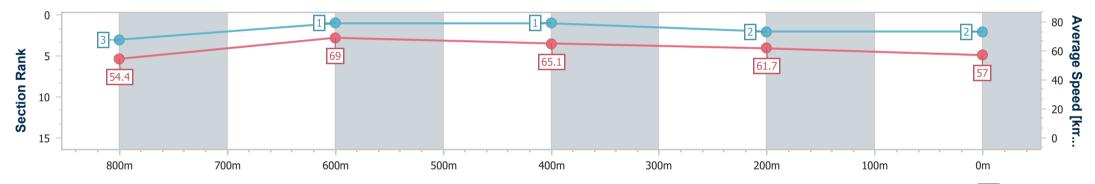
Page 5/15

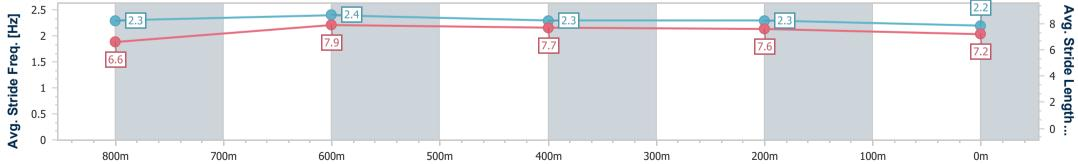
TRIPLESDATA

data processed by

Track Rating: Soft 5, Weather: Light Rain, Rail Position: +5m Entire

Section	Overall	800m	600m	400m	200m
Section Times	0:59.12 [2] (0:13.23)	0:45.89 [3] (0:10.50)	0:35.39 [1] (0:11.07)	0:24.32 [1] (0:11.67)	0:12.65 [2] (0:12.65)
Average Speed [km/h]	54.4	69.0	65.1	61.7	57.0
Top Speed [km/h]	70.9	71.3	67.3	62.7	59.6
Avg. Dist. to Rail [m]	2.0	1.5	0.3	1.5	0.8
Avg. Stride Freq. [Hz]	2.3	2.4	2.3	2.3	2.2
Avg. Stride Length [m]	6.6	7.9	7.7	7.6	7.2





Report Created: Tue 1 November 2022 14:52 GMT+10

[] Ranking at each section and finish

-:--- No data available at this section

NA No data available

Horse/Jockey Name	Dark Harmony
Final Rank	3
Fastest Section Time (Section)	0:10.80 (800m)
Top Speed [km/h] (Section)	69.3 (800m)
Race State	Finished

Race 3: CONTRACT HYDRAULICS Maiden Plate - 1000m 01 November 2022 - 13:34



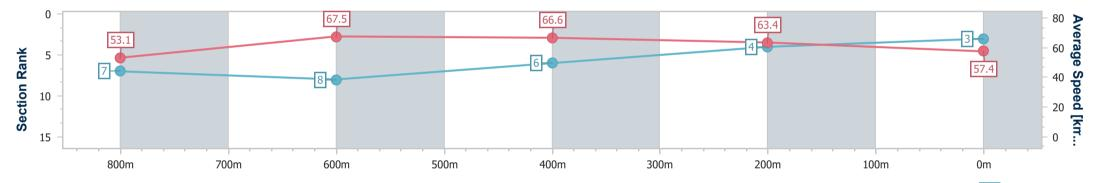
Page 6/15

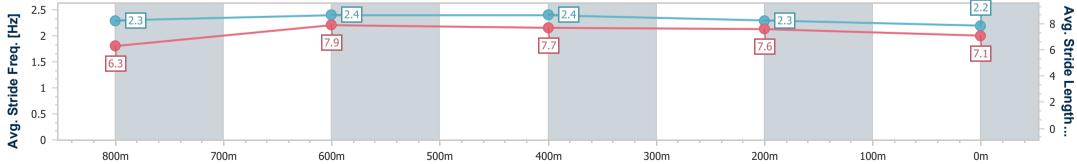
TRIPLESDATA

data processed by

Track Rating: Soft 5, Weather: Light Rain, Rail Position: +5m Entire

Section	Overall	800m	600m	400m	200m
Section Times	0:59.34 [3] (0:13.59)	0:45.75 [7] (0:10.80)	0:34.95 [8] (0:11.03)	0:23.92 [6] (0:11.38)	0:12.54 [4] (0:12.54)
Average Speed [km/h]	53.1	67.5	66.6	63.4	57.4
Top Speed [km/h]	65.8	69.3	68.4	65.7	60.8
Avg. Dist. to Rail [m]	9.3	3.8	3.7	6.8	5.9
Avg. Stride Freq. [Hz]	2.3	2.4	2.4	2.3	2.2
Avg. Stride Length [m]	6.3	7.9	7.7	7.6	7.1





Report Created: Tue 1 November 2022 14:52 GMT+10

[] Ranking at each section and finish

-:--- No data available at this section

NA No data available

Fasolia
4
0:10.61 (800m)
71.5 (Overall)
Finished

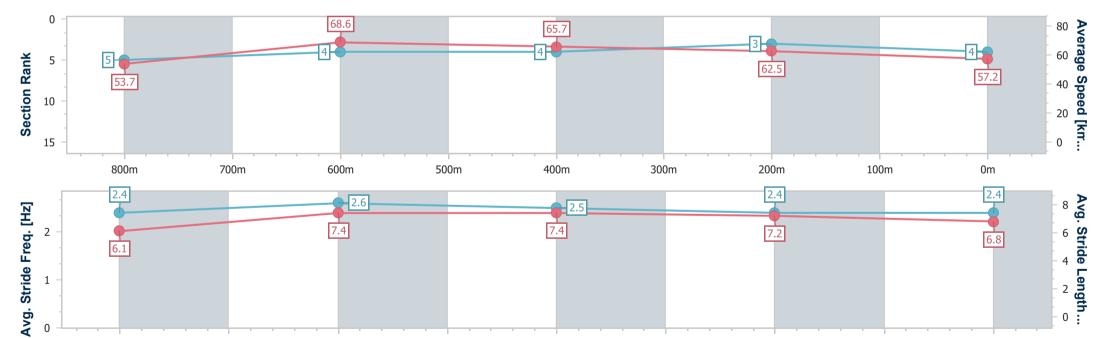
Race 3: CONTRACT HYDRAULICS Maiden Plate - 1000m 01 November 2022 - 13:34



Track Rating: Soft 5, Weather: Light Rain, Rail Position: +5m Entire

Section	Overall	800m	600m	400m	200m				
Section Times	0:59.35 [4] (0:13.40)	0:45.95 [5] (0:10.61)	0:35.34 [4] (0:11.23)	0:24.11 [4] (0:11.53)	0:12.58 [3] (0:12.58)				
Average Speed [km/h]	53.7	68.6	65.7	62.5	57.2				
Top Speed [km/h]	71.5	70.2	67.3	63.8	60.5				
Avg. Dist. to Rail [m]	3.9	2.3	4.5	8.1	5.0				
Avg. Stride Freq. [Hz]	2.4	2.6	2.5	2.4	2.4				
Avg. Stride Length [m]	6.1	7.4	7.4	7.2	6.8				

RACING GUEENSLAND



400m

300m

200m

500m

600m

Report Created: Tue 1 November 2022 14:52 GMT+10

700m

[] Ranking at each section and finish

No data available at this section -0----

No data available NA

800m

0



0m

Page 7/15

100m

Razamagazz
5
0:10.65 (800m)
69.2 (800m)
Finished

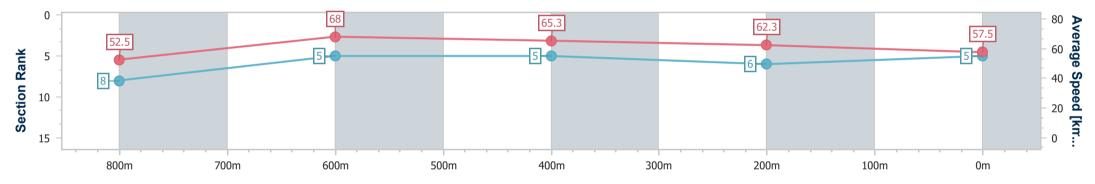
Race 3: CONTRACT HYDRAULICS Maiden Plate - 1000m 01 November 2022 - 13:34

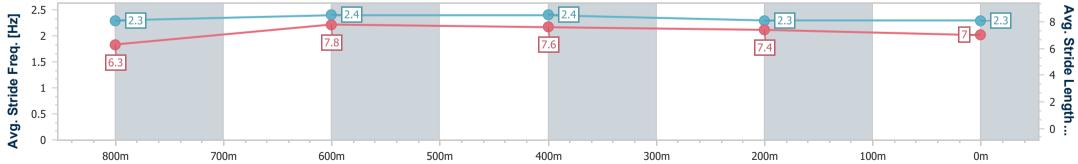


Track Rating: Soft 5, Weather: Light Rain, Rail Position: +5m Entire

Section	Overall	800m	600m	400m	200m
Section Times	0:59.55 [5] (0:13.69)	0:45.86 [8] (0:10.65)	0:35.21 [5] (0:11.15)	0:24.06 [5] (0:11.56)	0:12.50 [6] (0:12.50)
Average Speed [km/h]	52.5	68.0	65.3	62.3	57.5
Top Speed [km/h]	68.0	69.2	67.5	64.6	59.8
Avg. Dist. to Rail [m]	3.0	1.5	2.1	3.3	1.2
Avg. Stride Freq. [Hz]	2.3	2.4	2.4	2.3	2.3
Avg. Stride Length [m]	6.3	7.8	7.6	7.4	7.0

RACING





Report Created: Tue 1 November 2022 14:52 GMT+10

[] Ranking at each section and finish

-:--- No data available at this section

NA No data available



Page 8/15

Horse/Jockey Name	Blue Swimmer
Final Rank	6
Fastest Section Time (Section)	0:10.96 (800m)
Top Speed [km/h] (Section)	68.9 (800m)
Race State	Finished

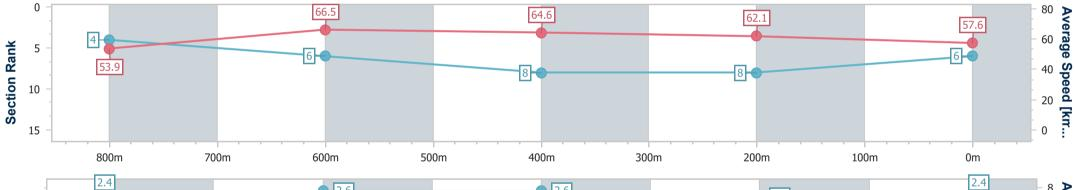
Race 3: CONTRACT HYDRAULICS Maiden Plate - 1000m 01 November 2022 - 13:34

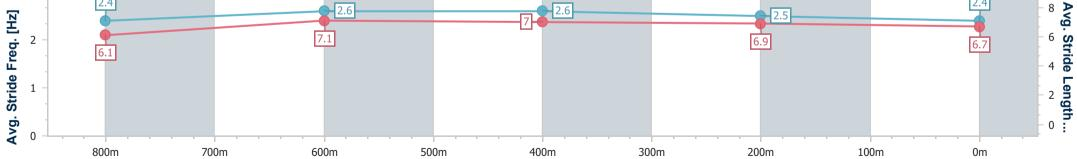


Track Rating: Soft 5, Weather: Light Rain, Rail Position: +5m Entire

Section	Overall	800m	600m	400m	200m
Section Times	0:59.73 [6] (0:13.37)	0:46.36 [4] (0:10.96)	0:35.40 [6] (0:11.30)	0:24.10 [8] (0:11.61)	0:12.49 [8] (0:12.49)
Average Speed [km/h]	53.9	66.5	64.6	62.1	57.6
Top Speed [km/h]	68.9	68.9	66.4	64.2	59.8
Avg. Dist. to Rail [m]	6.2	3.2	2.5	3.5	3.5
Avg. Stride Freq. [Hz]	2.4	2.6	2.6	2.5	2.4
Avg. Stride Length [m]	6.1	7.1	7.0	6.9	6.7

RACING GUEENSLAND





Report Created: Tue 1 November 2022 14:52 GMT+10

[] Ranking at each section and finish

-:--- No data available at this section

NA No data available



Page 9/15

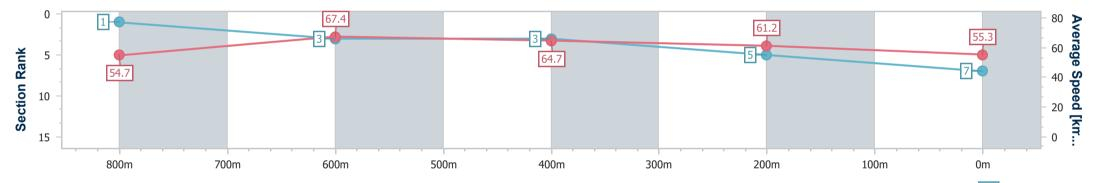
Laguna De Chicabel
7
0:10.81 (800m)
69.6 (800m)
Finished

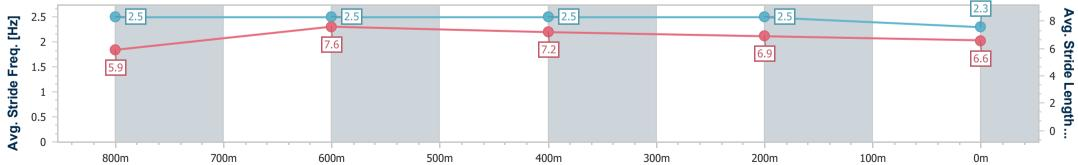
Race 3: CONTRACT HYDRAULICS Maiden Plate - 1000m 01 November 2022 - 13:34



Track Rating: Soft 5, Weather: Light Rain, Rail Position: +5m Entire

Section	Overall	800m	600m	400m	200m
Section Times	0:59.88 [7] (0:13.18)	0:46.70 [1] (0:10.81)	0:35.89 [3] (0:11.09)	0:24.80 [3] (0:11.78)	0:13.02 [5] (0:13.02)
Average Speed [km/h]	54.7	67.4	64.7	61.2	55.3
Top Speed [km/h]	69.2	69.6	66.8	63.0	57.9
Avg. Dist. to Rail [m]	7.2	3.1	0.9	1.9	2.0
Avg. Stride Freq. [Hz]	2.5	2.5	2.5	2.5	2.3
Avg. Stride Length [m]	5.9	7.6	7.2	6.9	6.6





Report Created: Tue 1 November 2022 14:52 GMT+10

[] Ranking at each section and finish

-:--- No data available at this section

NA No data available



Page 10/15

Dogga's Dance
8
0:10.89 (800m)
68.1 (800m)
Finished

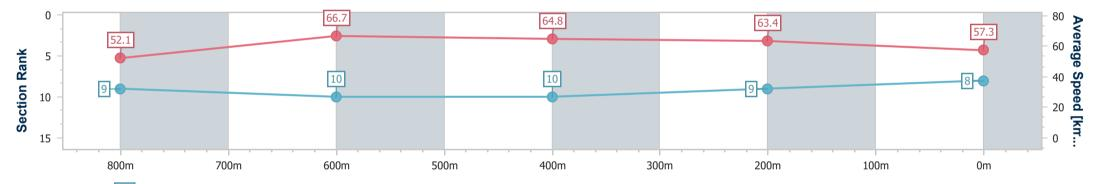
Race 3: CONTRACT HYDRAULICS Maiden Plate - 1000m 01 November 2022 - 13:34

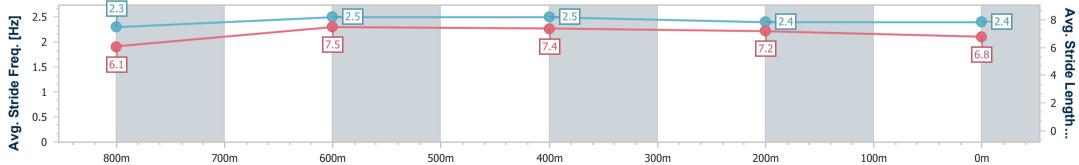


Track Rating: Soft 5, Weather: Light Rain, Rail Position: +5m Entire

	Section	Overall	800m	600m	400m	200m
	Section Times	0:59.91 [8] (0:13.82)	0:46.09 [9] (0:10.89)	0:35.20 [10] (0:11.25)	0:23.95 [10] (0:11.38)	0:12.57 [9] (0:12.57)
/	Average Speed [km/h]	52.1	66.7	64.8	63.4	57.3
	Top Speed [km/h]	67.2	68.1	66.2	65.0	61.0
	Avg. Dist. to Rail [m]	7.8	2.5	2.4	5.1	6.6
	Avg. Stride Freq. [Hz]	2.3	2.5	2.5	2.4	2.4
ł	Avg. Stride Length [m]	6.1	7.5	7.4	7.2	6.8

RACING GUEENSLAND





Report Created: Tue 1 November 2022 14:52 GMT+10

[] Ranking at each section and finish

-:--- No data available at this section

NA No data available



Page 11/15

E

Т

Horse/Jockey Name	Beldevile
Final Rank	9
Fastest Section Time (Section)	0:10.94 (800m)
Top Speed [km/h] (Section)	67.9 (800m)
Race State	Finished

Sunshine Coast QLD Professional

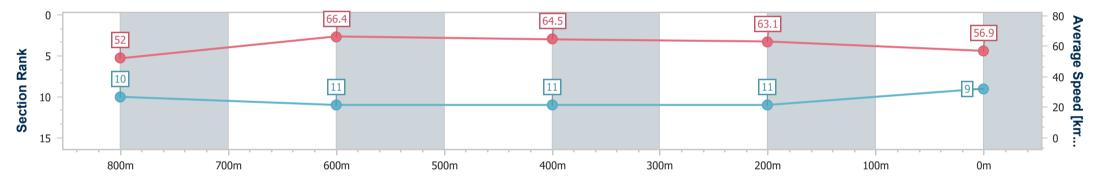
Race 3: CONTRACT HYDRAULICS Maiden Plate - 1000m 01 November 2022 - 13:34

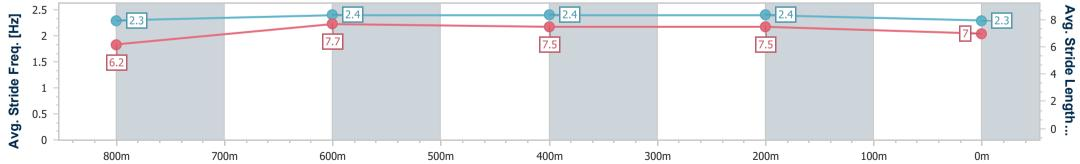


Track Rating: Soft 5, Weather: Light Rain, Rail Position: +5m Entire

	Section	Overall	800m	600m	400m	200m
	Section Times	1:00.09 [9] (0:13.85)	0:46.24 [10] (0:10.94)	0:35.30 [11] (0:11.23)	0:24.07 [11] (0:11.42)	0:12.65 [11] (0:12.65)
Ave	rage Speed [km/h]	52.0	66.4	64.5	63.1	56.9
То	op Speed [km/h]	67.9	67.9	65.5	64.9	60.4
Αν	g. Dist. to Rail [m]	6.0	2.7	1.1	3.5	2.5
Avg	g. Stride Freq. [Hz]	2.3	2.4	2.4	2.4	2.3
Avg.	. Stride Length [m]	6.2	7.7	7.5	7.5	7.0

RACING GUEENSLAND





Report Created: Tue 1 November 2022 14:52 GMT+10

[] Ranking at each section and finish

-:--- No data available at this section

NA No data available



Page 12/15

Horse/Jockey Name	New Arrival
Final Rank	10
Fastest Section Time (Section)	0:10.83 (800m)
Top Speed [km/h] (Section)	69.2 (800m)
Race State	Finished

Race 3: CONTRACT HYDRAULICS Maiden Plate - 1000m 01 November 2022 - 13:34

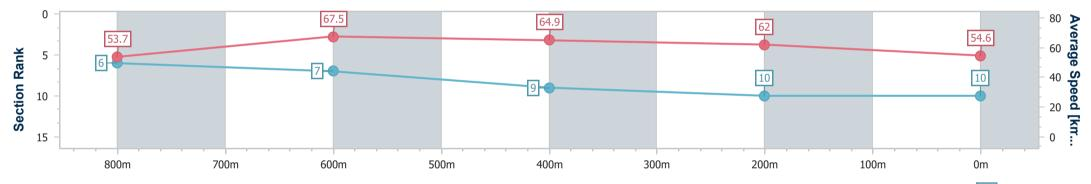


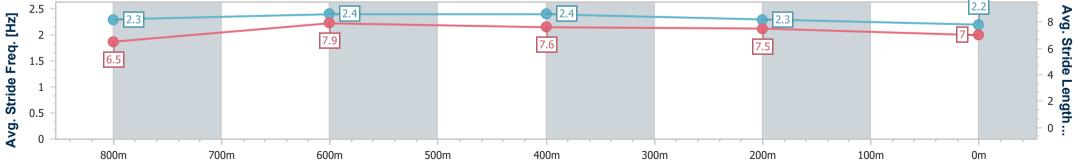
Page 13/15

data processed by

Track Rating: Soft 5, Weather: Light Rain, Rail Position: +5m Entire

Section	Overall	800m	600m	400m	200m
Section Times	1:00.40 [10] (0:13.43)	0:46.97 [6] (0:10.83)	0:36.14 [7] (0:11.32)	0:24.82 [9] (0:11.63)	0:13.19 [10] (0:13.19)
Average Speed [km/h]	53.7	67.5	64.9	62.0	54.6
Top Speed [km/h]	69.1	69.2	66.5	63.9	58.9
Avg. Dist. to Rail [m]	8.9	4.4	3.8	6.1	6.0
Avg. Stride Freq. [Hz]	2.3	2.4	2.4	2.3	2.2
Avg. Stride Length [m]	6.5	7.9	7.6	7.5	7.0





Report Created: Tue 1 November 2022 14:52 GMT+10

[] Ranking at each section and finish

-:--- No data available at this section

NA No data available

Horse/Jockey Name	Delightful Denni
Final Rank	11
Fastest Section Time (Section)	0:10.69 (800m)
Top Speed [km/h] (Section)	71.1 (800m)
Race State	Finished

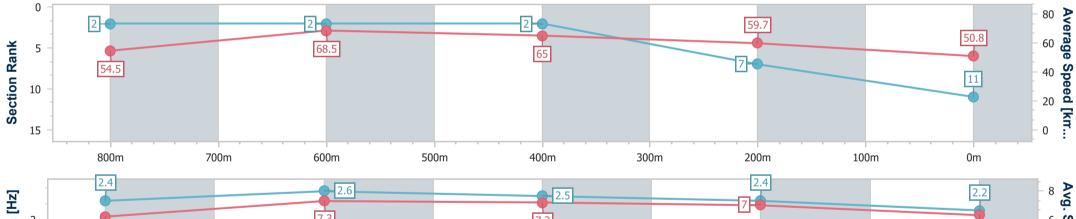
Race 3: CONTRACT HYDRAULICS Maiden Plate - 1000m 01 November 2022 - 13:34

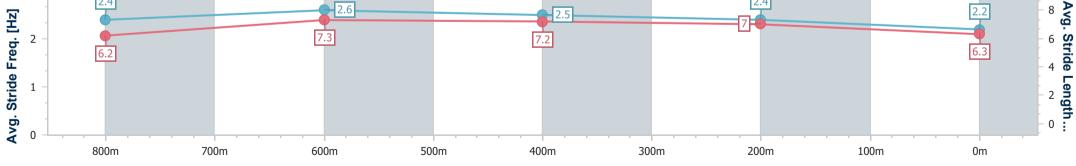


Track Rating: Soft 5, Weather: Light Rain, Rail Position: +5m Entire

Section	Overall	800m	600m	400m	200m
Section Times	1:01.41 [11] (0:13.23)	0:48.18 [2] (0:10.69)	0:37.49 [2] (0:11.26)	0:26.23 [2] (0:12.07)	0:14.16 [7] (0:14.16)
Average Speed [km/h]	54.5	68.5	65.0	59.7	50.8
Top Speed [km/h]	70.3	71.1	67.7	64.2	56.2
Avg. Dist. to Rail [m]	11.3	4.6	2.8	4.5	5.9
Avg. Stride Freq. [Hz]	2.4	2.6	2.5	2.4	2.2
Avg. Stride Length [m]	6.2	7.3	7.2	7.0	6.3

RACING GUEENSLAND





Report Created: Tue 1 November 2022 14:52 GMT+10

[] Ranking at each section and finish

-:--- No data available at this section

NA No data available



Page 14/15

Horse/Jockey Name	Zi Win
Final Rank	12
Fastest Section Time (Section)	0:11.71 (800m)
Top Speed [km/h] (Section)	63.2 (800m)
Race State	Finished

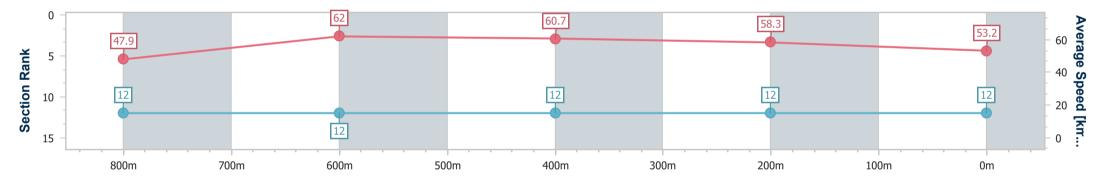
Race 3: CONTRACT HYDRAULICS Maiden Plate - 1000m 01 November 2022 - 13:34

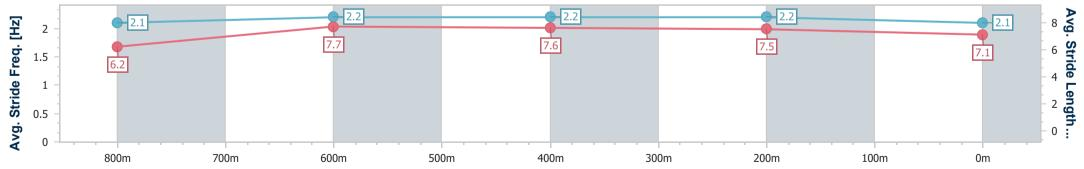


Track Rating: Soft 5, Weather: Light Rain, Rail Position: +5m Entire

Section	Overall	800m	600m	400m	200m
Section Times	1:04.60 [12] (0:15.04)	0:49.56 [12] (0:11.71)	0:37.85 [12] (0:11.95)	0:25.90 [12] (0:12.36)	0:13.54 [12] (0:13.54)
Average Speed [km/h]	47.9	62.0	60.7	58.3	53.2
Top Speed [km/h]	62.9	63.2	61.7	61.5	55.2
Avg. Dist. to Rail [m]	7.2	2.5	1.1	2.0	1.8
Avg. Stride Freq. [Hz]	2.1	2.2	2.2	2.2	2.1
Avg. Stride Length [m]	6.2	7.7	7.6	7.5	7.1

RACING





Report Created: Tue 1 November 2022 14:52 GMT+10

[] Ranking at each section and finish

-:--- No data available at this section

NA No data available



Page 15/15