

Race 6: FRASER-KIRK PLASTIC SURGERY BM68 Handicap - 1200m



01 November 2022 - 15:58

Track Rating: Soft 5, Weather: Light Rain, Rail Position: +5m Entire

Sectio Field 1						Overall 1:11.27 (0:13.40)	1000m 0:57.87 (0:10.76)	800m 0:47.11 (0:11.25)	600m 0:35.86 (0:11.59)	400m 0:24.27 (0:11.67)	200m 0:12.60 (0:12.60)		Last 600m 0:35.86	
Rank	TAB	Horse/Jockey	Barrier	Top Speed [km/h]	Fastest Section							Margin		Distance Travelled [m]
1	11	SACCA	3	68.0	0:10.73	1:11.27 [1]	0:57.84 [2]	0:47.11 [1]	0:35.86 [1]	0:24.27 [1]	0:12.60 [1]	1:11.27	0:35.86	
		Luke Tarrant		1000m	1000m	(0:13.43)	(0:10.73)	(0:11.25)	(0:11.59)	(0:11.67)	(0:12.60)			
2	12	MISS TOO FLY	8	67.7	0:11.07	1:11.39 [2]	0:57.65 [5]	0:46.58 [5]	0:35.09 [5]	0:23.69 [5]	0:12.21 [6]	0.12L	0:35.09	+4
		Wendy Peel		Overall	1000m	(0:13.74)	(0:11.07)	(0:11.49)	(0:11.40)	(0:11.48)	(0:12.21)			
3	2	SERGEANT HULKA	4	68.8	0:10.91	1:11.49 [3]	0:58.03 [3]	0:47.12 [3]	0:35.67 [4]	0:24.15 [4]	0:12.63 [2]	0.22L	0:35.67	+8
		Ryan Wiggins		1000m	1000m	(0:13.46)	(0:10.91)	(0:11.45)	(0:11.52)	(0:11.52)	(0:12.63)			
4	5	HARD REYVA	7	66.7	0:11.17	1:11.65 [4]	0:57.46 [6]	0:46.29 [6]	0:35.11 [6]	0:23.79 [6]	0:12.41 [5]	0.38L	0:35.11	+8
		Cody Collis		800m	1000m	(0:14.19)	(0:11.17)	(0:11.18)	(0:11.32)	(0:11.38)	(0:12.41)			
5	9	КОКОРО КІТТҮ	1	70.8	0:10.89	1:11.89 [5]	0:58.40 [4]	0:47.51 [4]	0:36.25 [3]	0:24.69 [3]	0:12.97 [3]	0.62L	0:36.25	+3
		Craig Robertson		Overall	1000m	(0:13.49)	(0:10.89)	(0:11.26)	(0:11.56)	(0:11.72)	(0:12.97)			
6	4	WIN BURN	5	69.7	0:10.84	1:12.24 [6]	0:58.84 [1]	0:48.00 [2]	0:36.67 [2]	0:25.09 [2]	0:13.20 [4]	0.97L	0:36.67	+5
		Tiffani Brooker		Overall	1000m	(0:13.40)	(0:10.84)	(0:11.33)	(0:11.58)	(0:11.89)	(0:13.20)			
7	10	LEORED	10	65.8	0:11.15	1:12.28 [7]	0:57.84 [7]	0:46.60 [7]	0:35.27 [7]	0:24.12 [7]	0:12.68 [7]	1.01L	0:35.27	+4
		Matthew Powell		1000m	600m	(0:14.44)	(0:11.24)	(0:11.33)	(0:11.15)	(0:11.44)	(0:12.68)			

Scratched: Orphan's Trust (#7), My Oddette (#8), Kosciusko (#1), Shadow Of Time (#3), He Knows (#6)

Report Created: Tue 1 November 2022 17:26 GMT+(Note: Timing is based on position data)

[] Ranking at each section and finish .:-..- No data available at this section

NA

No data available at this section.

SCN Saddle cloth number
DNF Did not finish
DNT Did not track





Horse/Jockey Name	Sacca
Final Rank	1
Fastest Section Time (Section)	0:10.73 (1000m)
Top Speed [km/h] (Section)	68.0 (1000m)
Race State	Finished



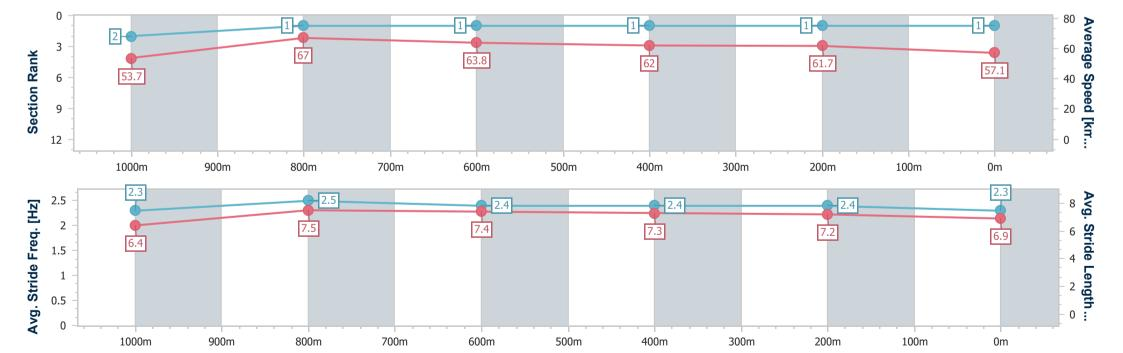
Race 6: FRASER-KIRK PLASTIC SURGERY BM68 Handicap - 1200m



01 November 2022 - 15:58

Track Rating: Soft 5, Weather: Light Rain, Rail Position: +5m Entire

Section	Overall	1000m	800m	600m	400m	200m
Section Times	1:11.27 [1] (0:13.43)	0:57.84 [2] (0:10.73)	0:47.11 [1] (0:11.25)	0:35.86 [1] (0:11.59)	0:24.27 [1] (0:11.67)	0:12.60 [1] (0:12.60)
Average Speed [km/h]	53.7	67.0	63.8	62.0	61.7	57.1
Top Speed [km/h]	67.0	68.0	66.7	63.9	63.4	60.6
Avg. Dist. to Rail [m]	2.9	0.7	0.9	0.4	3.4	4.1
Avg. Stride Freq. [Hz]	2.3	2.5	2.4	2.4	2.4	2.3
Avg. Stride Length [m]	6.4	7.5	7.4	7.3	7.2	6.9



Report Created: Tue 1 November 2022 17:26 GMT+10

[] Ranking at each section and finish

-:--- No data available at this section

NA No data available



Page 2/8



Horse/Jockey Name	Miss Too Fly
Final Rank	2
Fastest Section Time (Section)	0:11.07 (1000m)
Top Speed [km/h] (Section)	67.7 (Overall)
Race State	Finished



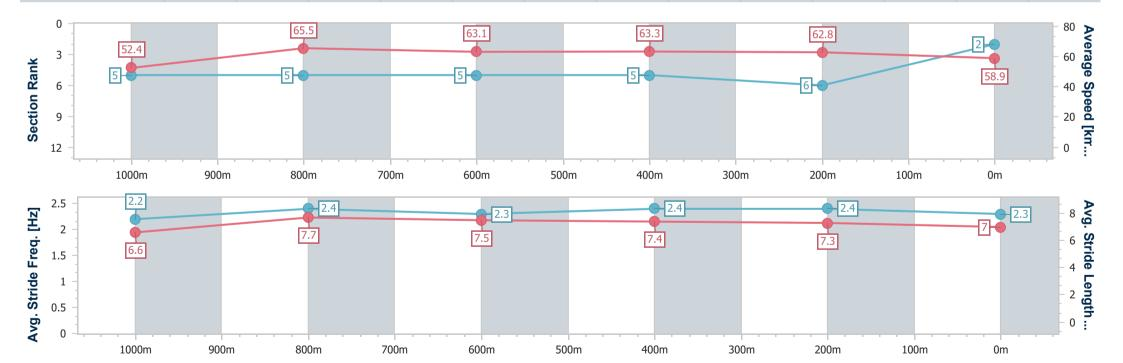
Race 6: FRASER-KIRK PLASTIC SURGERY BM68 Handicap - 1200m



01 November 2022 - 15:58

Track Rating: Soft 5, Weather: Light Rain, Rail Position: +5m Entire

Section	Overall	1000m	800m	600m	400m	200m
Section Times	1:11.39 [2] (0:13.74)	0:57.65 [5] (0:11.07)	0:46.58 [5] (0:11.49)	0:35.09 [5] (0:11.40)	0:23.69 [5] (0:11.48)	0:12.21 [6] (0:12.21)
Average Speed [km/h]	52.4	65.5	63.1	63.3	62.8	58.9
Top Speed [km/h]	67.7	65.9	64.5	64.2	63.8	62.2
Avg. Dist. to Rail [m]	6.8	2.9	1.0	0.7	1.6	0.9
Avg. Stride Freq. [Hz]	2.2	2.4	2.3	2.4	2.4	2.3
Avg. Stride Length [m]	6.6	7.7	7.5	7.4	7.3	7.0



Report Created: Tue 1 November 2022 17:26 GMT+10

[] Ranking at each section and finish

-:--- No data available at this section

NA No data available





Horse/Jockey Name Final Rank Fastest Section Time (Section) Top Speed [km/h] (Section) Race State Sergeant Hulka 0:10.91 (1000m) 68.8 (1000m) Finished



Sunshine Coast QLD Professional

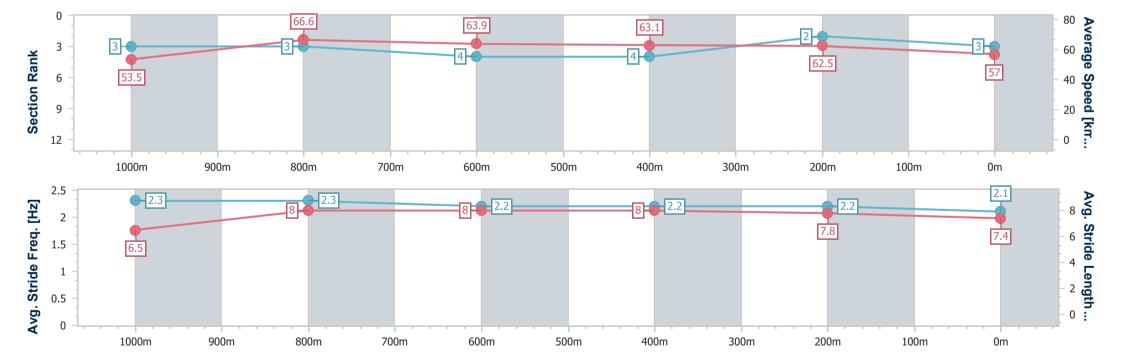
Race 6: FRASER-KIRK PLASTIC SURGERY BM68 Handicap - 1200m



01 November 2022 - 15:58

Track Rating: Soft 5, Weather: Light Rain, Rail Position: +5m Entire

Section	Overall	1000m	800m	600m	400m	200m
Section Times	1:11.49 [3]	0:58.03 [3]	0:47.12 [3]	0:35.67 [4]	0:24.15 [4]	0:12.63 [2]
	(0:13.46)	(0:10.91)	(0:11.45)	(0:11.52)	(0:11.52)	(0:12.63)
Average Speed [km/h]	53.5	66.6	63.9	63.1	62.5	57.0
Top Speed [km/h]	67.6	68.8	65.9	64.4	64.4	59.8
Avg. Dist. to Rail [m]	4.6	3.3	2.8	1.7	4.4	4.0
Avg. Stride Freq. [Hz]	2.3	2.3	2.2	2.2	2.2	2.1
Avg. Stride Length [m]	6.5	8.0	8.0	8.0	7.8	7.4



Report Created: Tue 1 November 2022 17:26 GMT+10

[] Ranking at each section and finish

-:--- No data available at this section

NA No data available



Page 4/8



Horse/Jockey Name	Hard Reyva
Final Rank	4
Fastest Section Time (Section)	0:11.17 (1000m)
Top Speed [km/h] (Section)	66.7 (800m)
Race State	Finished

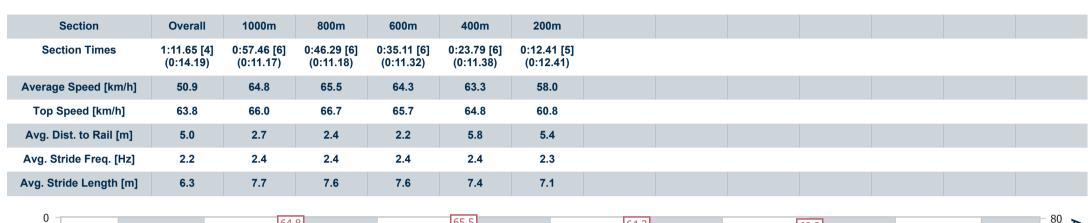


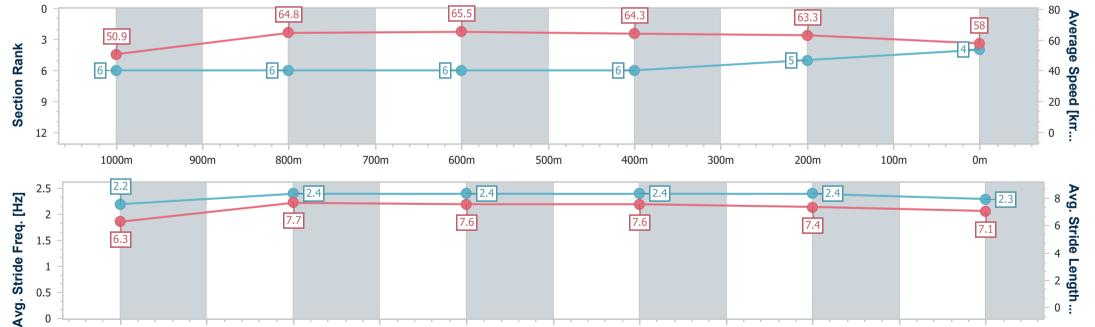
Race 6: FRASER-KIRK PLASTIC SURGERY BM68 Handicap - 1200m



01 November 2022 - 15:58

Track Rating: Soft 5, Weather: Light Rain, Rail Position: +5m Entire





500m

400m

300m

200m

Report Created: Tue 1 November 2022 17:26 GMT+10

900m

800m

700m

600m

[] Ranking at each section and finish

-:--.- No data available at this section

1000m

NA No data available



0m

100m



Horse/Jockey Name	Kokopo Kitty
Final Rank	5
Fastest Section Time (Section)	0:10.89 (1000m)
Top Speed [km/h] (Section)	70.8 (Overall)
Race State	Finished



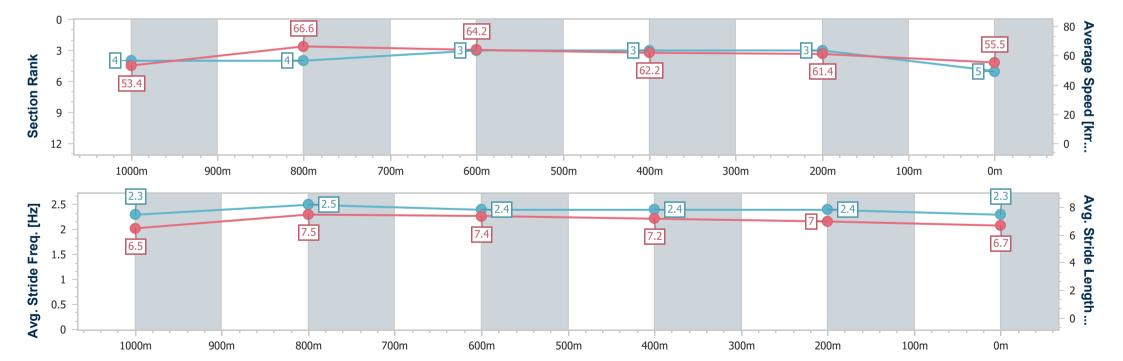
Race 6: FRASER-KIRK PLASTIC SURGERY BM68 Handicap - 1200m



01 November 2022 - 15:58

Track Rating: Soft 5, Weather: Light Rain, Rail Position: +5m Entire

Section	Overall	1000m	800m	600m	400m	200m			
Section Times	1:11.89 [5] (0:13.49)	0:58.40 [4] (0:10.89)	0:47.51 [4] (0:11.26)	0:36.25 [3] (0:11.56)	0:24.69 [3] (0:11.72)	0:12.97 [3] (0:12.97)			
Average Speed [km/h]	53.4	66.6	64.2	62.2	61.4	55.5			
Top Speed [km/h]	70.8	68.4	66.5	64.2	63.8	58.6			
Avg. Dist. to Rail [m]	2.0	2.3	0.9	0.2	1.6	1.6			
Avg. Stride Freq. [Hz]	2.3	2.5	2.4	2.4	2.4	2.3			
Avg. Stride Length [m]	6.5	7.5	7.4	7.2	7.0	6.7			



Report Created: Tue 1 November 2022 17:26 GMT+10

[] Ranking at each section and finish

-:--- No data available at this section

NA No data available





Horse/Jockey Name	Win Burn
Final Rank	6
Fastest Section Time (Section)	0:10.84 (1000m)
Top Speed [km/h] (Section)	69.7 (Overall)
Race State	Finished



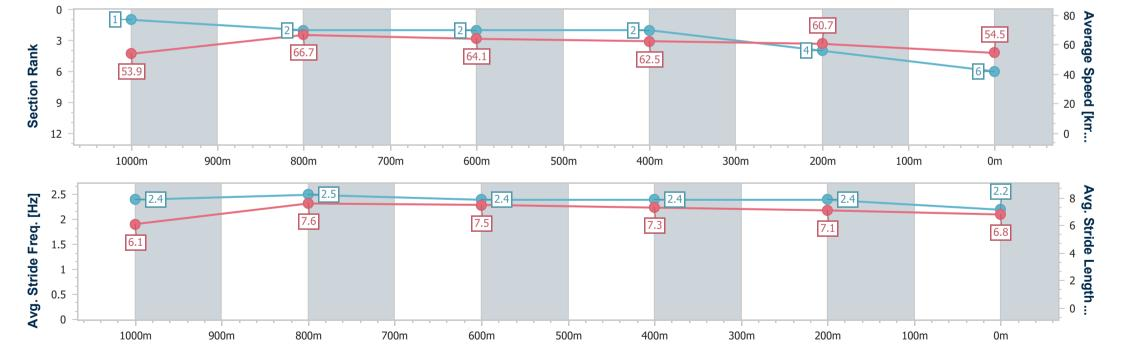
Race 6: FRASER-KIRK PLASTIC SURGERY BM68 Handicap - 1200m



01 November 2022 - 15:58

Track Rating: Soft 5, Weather: Light Rain, Rail Position: +5m Entire

Section	Overall	1000m	800m	600m	400m	200m			
Section Times	1:12.24 [6] (0:13.40)	0:58.84 [1] (0:10.84)	0:48.00 [2] (0:11.33)	0:36.67 [2] (0:11.58)	0:25.09 [2] (0:11.89)	0:13.20 [4] (0:13.20)			
Average Speed [km/h]	53.9	66.7	64.1	62.5	60.7	54.5			
Top Speed [km/h]	69.7	68.2	65.4	63.6	62.3	58.2			
Avg. Dist. to Rail [m]	5.3	3.1	1.3	1.0	3.2	3.7			
Avg. Stride Freq. [Hz]	2.4	2.5	2.4	2.4	2.4	2.2			
Avg. Stride Length [m]	6.1	7.6	7.5	7.3	7.1	6.8			



Report Created: Tue 1 November 2022 17:26 GMT+10

[] Ranking at each section and finish

-:--- No data available at this section

NA No data available



Page 7/8



Horse/Jockey Name	Leored
Final Rank	7
Fastest Section Time (Section)	0:11.15 (600m)
Top Speed [km/h] (Section)	65.8 (1000m)
Race State	Finished



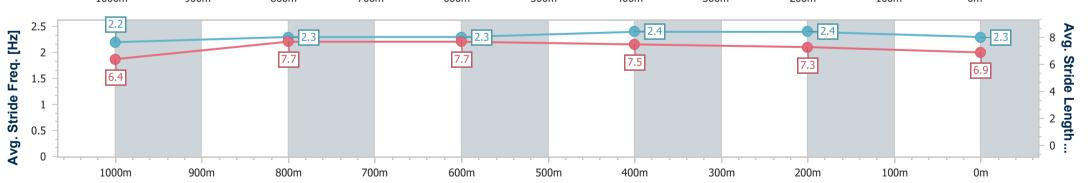
Race 6: FRASER-KIRK PLASTIC SURGERY BM68 Handicap - 1200m



01 November 2022 - 15:58

Track Rating: Soft 5, Weather: Light Rain, Rail Position: +5m Entire





Report Created: Tue 1 November 2022 17:26 GMT+10

[] Ranking at each section and finish

-:--.- No data available at this section

NA No data available



Page 8/8