

Race 9: TATTERSALL'S LIFE MEMBERS BENCHMARK 80 Handicap -

1350m

26 November 2022 - 17:13



Track Rating: Good 3, Weather: Fine, Rail Position: True Entire Course

| Sectio Field | | S | | | | Overall 1:17.83 (0:10.56) | 1200m 1:07.27 (0:10.71) | 1000m 0:56.56 (0:10.96) | 800m 0:45.60 (0:11.11) | 600m 0:34.49 (0:11.27) | 400m 0:23.22 (0:11.28) | Last 600m 0:34.49 | |
|-----------------|-----|-------------------|---------|---------------------|--------------------|---------------------------------|-------------------------------|-------------------------------|------------------------------|------------------------------|------------------------------|----------------------|---------------------------|
| Rank | TAE | 3 Horse/Jockey | Barrier | Top Speed [km/h] | Fastest Section | | | | | | | | Distance Travelled [m] |
| 1 | 8 | FIFTEEN ROUNDS | 16 | 68.3 | 0:10.91 | 1:17.83 [1] | 1:06.63 [8] | 0:55.72 [7] | 0:44.61 [7] | 0:33.66 [7] | 0:22.69 [6] | 0:33.66 | |
| | | Jim Byrne | | 1200m | 1200m | (0:11.20) | (0:10.91) | (0:11.11) | (0:10.95) | (0:10.97) | (0:11.08) | | |
| 2 | 3 | ORBISYN | 1 | 68.9 | 0:10.56 | 1:17.87 [2] | 1:07.31 [1] | 0:56.60 [1] | 0:45.64 [1] | 0:34.53 [1] | 0:23.26 [1] | 0:34.53 | +0 |
| | | Michael Cahill | | 1200m | Overall | (0:10.56) | (0:10.71) | (0:10.96) | (0:11.11) | (0:11.27) | (0:11.28) | | |
| 3 | 6 | RATHLIN | 14 | 67.6 | 0:10.93 | 1:18.22 [3] | 1:07.29 [4] | 0:56.34 [6] | 0:45.10 [6] | 0:34.16 [6] | 0:23.13 [5] | 0:34.16 | -4 |
| | | Boris Thornton | | 600m | Overall | (0:10.93) | (0:10.95) | (0:11.24) | (0:10.94) | (0:11.03) | (0:11.15) | | |
| 4 | 10 | RELEASE THE BEANS | 7 | 67.4 | 0:10.73 | 1:18.27 [4] | 1:07.54 [2] | 0:56.72 [2] | 0:45.67 [2] | 0:34.66 [2] | 0:23.50 [2] | 0:34.66 | -6 |
| | | James Orman | | 1200m | Overall | (0:10.73) | (0:10.82) | (0:11.05) | (0:11.01) | (0:11.16) | (0:11.50) | | |
| 5 | 11 | SUBTERRANEAN | 10 | 67.4 | 0:10.87 | 1:18.43 [5] | 1:07.22 [9] | 0:56.17 [9] | 0:44.91 [9] | 0:34.00 [9] | 0:23.13 [9] | 0:34.00 | -9 |
| | | Brodie Loy | | 600m | 600m | (0:11.21) | (0:11.05) | (0:11.26) | (0:10.91) | (0:10.87) | (0:11.02) | | |
| 6 | 17 | PHILLY SPECIAL | 3 | 67.5 | 0:10.90 | 1:18.58 [6] | 1:07.39 [7] | 0:56.49 [8] | 0:45.27 [8] | 0:34.37 [8] | 0:23.42 [8] | 0:34.37 | -9 |
| | | Samantha Collett | | 1200m | 1200m | (0:11.19) | (0:10.90) | (0:11.22) | (0:10.90) | (0:10.95) | (0:11.31) | | |
| 7 | 16 | MENAZZI | 6 | 67.4 | 0:10.84 | 1:18.66 [7] | 1:07.82 [3] | 0:56.91 [4] | 0:45.78 [4] | 0:34.76 [4] | 0:23.64 [4] | 0:34.76 | -6 |
| | | Martin Harley | | 1200m | Overall | (0:10.84) | (0:10.91) | (0:11.13) | (0:11.02) | (0:11.12) | (0:11.35) | | |
| 8 | 15 | THE TYLER | 11 | 69.7 | 0:10.67 | 1:18.69 [8] | 1:07.76 [6] | 0:57.09 [3] | 0:45.95 [3] | 0:35.06 [3] | 0:23.88 [3] | 0:35.06 | +1 |
| | | Melea Castle | | 1200m | 1200m | (0:10.93) | (0:10.67) | (0:11.14) | (0:10.89) | (0:11.18) | (0:11.53) | | |
| 9 | 9 | FIVE OXFORD | 4 | 67.5 | 0:10.91 | 1:18.72 [9] | 1:07.17 [11] | 0:56.24 [11] | 0:45.04 [11] | 0:34.02 [10] | 0:23.11 [10] | 0:34.02 | -8 |
| | | Minonette Kennedy | | 1200m | 600m | (0:11.55) | (0:10.93) | (0:11.20) | (0:11.02) | (0:10.91) | (0:11.16) | | |
| 10 | 12 | RED BLOOM | 15 | 66.9 | 0:10.97 | 1:19.03 [10] | 1:07.35 [12] | 0:56.28 [12] | 0:45.08 [12] | 0:34.04 [12] | 0:23.07 [12] | 0:34.04 | -11 |
| | | Angela Jones | | 600m | 600m | (0:11.68) | (0:11.07) | (0:11.20) | (0:11.04) | (0:10.97) | (0:11.31) | | |

Scratched: High Cost (#5), Aheadofhistime (#13), Dash For Dreams (#7), Giulia (#14), Cristal Breeze (#1)

Report Created: Sat 26 November 2022 17:33 GMT (Note: Timing is based on position data)

- [] Ranking at each section and finish
- -:--- No data available at this section

NA No data available

- SCN Saddle cloth number
- **DNF** Did not finish

DNT Did not track



Page 1/16



Aquis Park Gold Coast QLD Professional Race 9: TATTERSALL'S LIFE MEMBERS BENCHMARK 80 Handicap -

1350m

26 November 2022 - 17:13



Track Rating: Good 3, Weather: Fine, Rail Position: True Entire Course

| Secti Field | on Times | 5 | | | | Overall 1:17.83 (0:10.56) | 1200m 1:07.27 (0:10.71) | 1000m 0:56.56 (0:10.96) | 800m 0:45.60 (0:11.11) | 600m 0:34.49 (0:11.27) | 400m 0:23.22 (0:11.28) | Last 600m 0:34.49 | |
|----------------|-------------|--------------------|---------|---------------------|--------------------|---------------------------------|-------------------------------|-------------------------------|------------------------------|------------------------------|------------------------------|----------------------|---------------------------|
| Rank | TAE | B Horse/Jockey | Barrier | Top Speed [km/h] | Fastest Section | | | | | | | | Distance Travelled [m] |
| 11 | 2 | MOB BUSTER | 5 | 67.0 | 0:11.02 | 1:19.04 [11] | 1:07.62 [10] | 0:56.60 [10] | 0:45.46 [10] | 0:34.33 [11] | 0:23.23 [11] | 0:34.33 | -3 |
| | | Kyle Wilson-Taylor | | 1200m | 1200m | (0:11.42) | (0:11.02) | (0:11.14) | (0:11.13) | (0:11.10) | (0:11.31) | | |
| 12 | 4 | VENTURA OCEAN | 2 | 68.4 | 0:10.83 | 1:19.27 [12] | 1:08.33 [5] | 0:57.50 [5] | 0:46.38 [5] | 0:35.31 [5] | 0:24.12 [7] | 0:35.31 | -9 |
| | | Andrew Mallyon | | 1200m | 1200m | (0:10.94) | (0:10.83) | (0:11.12) | (0:11.07) | (0:11.19) | (0:11.60) | | |

Scratched: High Cost (#5), Aheadofhistime (#13), Dash For Dreams (#7), Giulia (#14), Cristal Breeze (#1)

Report Created: Sat 26 November 2022 17:33 GMT (Note: Timing is based on position data)

- [] Ranking at each section and finish
- -:--- No data available at this section

NA No data available

SCN Saddle cloth number DNF Did not finish

DNT Did not track



Page 2/16



Race 9: TATTERSALL'S LIFE MEMBERS BENCHMARK 80 Handicap -

1350m

26 November 2022 - 17:13



Track Rating: Good 3, Weather: Fine, Rail Position: True Entire Course

| Section Field | | s | | | | 200m 0:11.94 (0:11.94) | | | Last 600m 0:34.49 | |
|------------------|-----|-------------------|---------|---------------------|--------------------|------------------------------|---------|--|----------------------|---------------------------|
| Rank | TAI | B Horse/Jockey | Barrier | Top Speed [km/h] | Fastest Section | | Margin | | | Distance Travelled [m] |
| 1 | 8 | FIFTEEN ROUNDS | 16 | 68.3 | 0:10.91 | 0:11.61 [2] | 1:17.83 | | 0:33.66 | |
| | | Jim Byrne | | 1200m | 1200m | (0:11.61) | | | | |
| 2 | 3 | ORBISYN | 1 | 68.9 | 0:10.56 | 0:11.98 [1] | 0.2L | | 0:34.53 | +0 |
| | | Michael Cahill | | 1200m | Overall | (0:11.98) | | | | |
| 3 | 6 | RATHLIN | 14 | 67.6 | 0:10.93 | 0:11.98 [3] | 2.2L | | 0:34.16 | -4 |
| | | Boris Thornton | | 600m | Overall | (0:11.98) | | | | |
| 4 | 10 | RELEASE THE BEANS | 7 | 67.4 | 0:10.73 | 0:12.00 [5] | 2.4L | | 0:34.66 | -6 |
| | | James Orman | | 1200m | Overall | (0:12.00) | | | | |
| 5 | 11 | SUBTERRANEAN | 10 | 67.4 | 0:10.87 | 0:12.11 [4] | 3.2L | | 0:34.00 | -9 |
| | | Brodie Loy | | 600m | 600m | (0:12.11) | | | | |
| 6 | 17 | PHILLY SPECIAL | 3 | 67.5 | 0:10.90 | 0:12.11 [8] | 4L | | 0:34.37 | -9 |
| | | Samantha Collett | | 1200m | 1200m | (0:12.11) | | | | |
| 7 | 16 | MENAZZI | 6 | 67.4 | 0:10.84 | 0:12.29 [6] | 4.4L | | 0:34.76 | -6 |
| | | Martin Harley | | 1200m | Overall | (0:12.29) | | | | |
| 8 | 15 | THE TYLER | 11 | 69.7 | 0:10.67 | 0:12.35 [7] | 4.6L | | 0:35.06 | +1 |
| | | Melea Castle | | 1200m | 1200m | (0:12.35) | | | | |
| 9 | 9 | FIVE OXFORD | 4 | 67.5 | 0:10.91 | 0:11.95 [10] | 4.8L | | 0:34.02 | -8 |
| | | Minonette Kennedy | | 1200m | 600m | (0:11.95) | | | | |
| 10 | 12 | RED BLOOM | 15 | 66.9 | 0:10.97 | 0:11.76 [12] | 6.6L | | 0:34.04 | -11 |
| | | Angela Jones | | 600m | 600m | (0:11.76) | | | | |

Scratched: High Cost (#5), Aheadofhistime (#13), Dash For Dreams (#7), Giulia (#14), Cristal Breeze (#1)

Report Created: Sat 26 November 2022 17:33 GMT (Note: Timing is based on position data)

- [] Ranking at each section and finish
- No data available at this section -0-----

NA No data available

- SCN Saddle cloth number DNF Did not finish
- DNT
 - Did not track



Page 3/16



Race 9: TATTERSALL'S LIFE MEMBERS BENCHMARK 80 Handicap -

1350m

26 November 2022 - 17:13



Track Rating: Good 3, Weather: Fine, Rail Position: True Entire Course

| Secti Field | on Times | 5 | | | | 200m 0:11.94 (0:11.94) | | Last 600 0:34.4 | |
|----------------|-------------|--------------------|---------|---------------------|--------------------|------------------------------|--------|--------------------|---------------------------|
| Rank | TAE | 3 Horse/Jockey | Barrier | Top Speed [km/h] | Fastest Section | | Margin | | Distance Travelled [m] |
| 11 | 2 | MOB BUSTER | 5 | 67.0 | 0:11.02 | 0:11.92 [11] | 6.7L | 0:34.3 | 3 -3 |
| | | Kyle Wilson-Taylor | | 1200m | 1200m | (0:11.92) | | | |
| 12 | 4 | VENTURA OCEAN | 2 | 68.4 | 0:10.83 | 0:12.52 [9] | 8L | 0:35.3 | 1 -9 |
| | | Andrew Mallyon | | 1200m | 1200m | (0:12.52) | | | |

Scratched: High Cost (#5), Aheadofhistime (#13), Dash For Dreams (#7), Giulia (#14), Cristal Breeze (#1)

Report Created: Sat 26 November 2022 17:33 GMT (Note: Timing is based on position data)

- [] Ranking at each section and finish
- -:--- No data available at this section

NA No data available

SCN Saddle cloth number DNF Did not finish

DNT Did not track



Page 4/16

| Fifteen Rounds |
|-----------------|
| 1 |
| 0:10.91 (1200m) |
| 68.3 (1200m) |
| Finished |
| |

Race 9: TATTERSALL'S LIFE MEMBERS BENCHMARK 80

Handicap - 1350m 26 November 2022 - 17:13



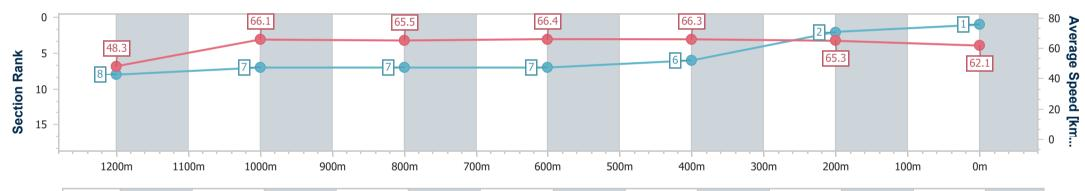
Page 5/16

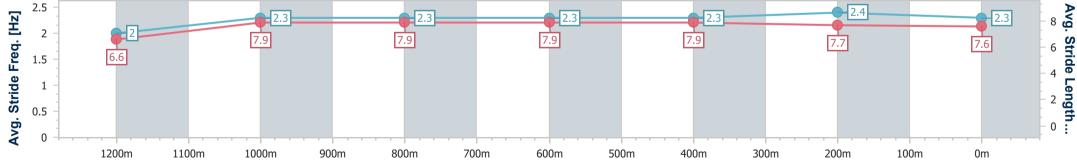
Track Rating: Good 3, Weather: Fine, Rail Position: True Entire Course

data processed by

| Section | Overall | 1200m | 1000m | 800m | 600m | 400m | 200m | | | |
|------------------------|--------------------------|--------------------------|--------------------------|--------------------------|--------------------------|--------------------------|--------------------------|--|--|--|
| Section Times | 1:17.83 [1] (0:11.20) | 1:06.63 [8] (0:10.91) | 0:55.72 [7] (0:11.11) | 0:44.61 [7] (0:10.95) | 0:33.66 [7] (0:10.97) | 0:22.69 [6] (0:11.08) | 0:11.61 [2] (0:11.61) | | | |
| Average Speed [km/h] | 48.3 | 66.1 | 65.5 | 66.4 | 66.3 | 65.3 | 62.1 | | | |
| Top Speed [km/h] | 64.2 | 68.3 | 66.0 | 67.2 | 67.5 | 66.8 | 64.6 | | | |
| Avg. Dist. to Rail [m] | 11.2 | 3.7 | 2.2 | 2.4 | 2.1 | 5.2 | 4.3 | | | |
| Avg. Stride Freq. [Hz] | 2.0 | 2.3 | 2.3 | 2.3 | 2.3 | 2.4 | 2.3 | | | |
| Avg. Stride Length [m] | 6.6 | 7.9 | 7.9 | 7.9 | 7.9 | 7.7 | 7.6 | | | |

RACING





Report Created: Sat 26 November 2022 17:33 GMT+10

[] Ranking at each section and finish

-:--- No data available at this section

| Horse/Jockey Name | Orbisyn |
|--------------------------------|-------------------|
| Final Rank | 2 |
| Fastest Section Time (Section) | 0:10.56 (Overall) |
| Top Speed [km/h] (Section) | 68.9 (1200m) |
| Race State | Finished |

Race 9: TATTERSALL'S LIFE MEMBERS BENCHMARK 80

Handicap - 1350m 26 November 2022 - 17:13



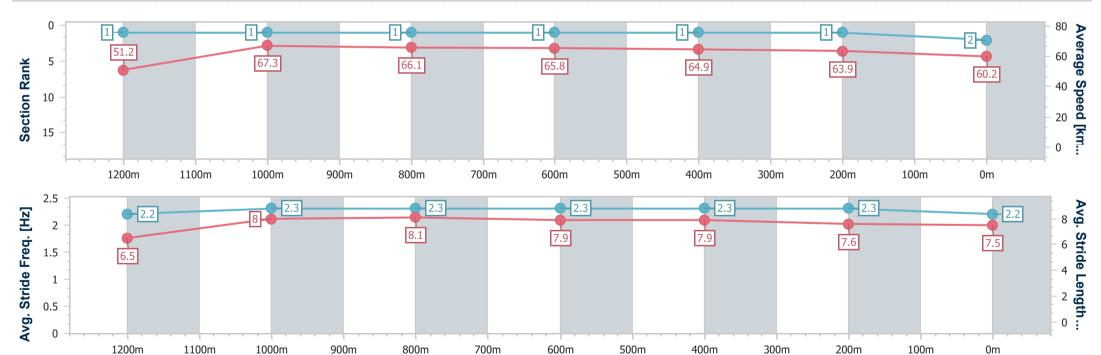
Page 6/16

Track Rating: Good 3, Weather: Fine, Rail Position: True Entire Course

data processed by

| Section | Overall | 1200m | 1000m | 800m | 600m | 400m | 200m |
|------------------------|--------------------------|--------------------------|--------------------------|--------------------------|--------------------------|--------------------------|--------------------------|
| Section Times | 1:17.87 [2] (0:10.56) | 1:07.31 [1] (0:10.71) | 0:56.60 [1] (0:10.96) | 0:45.64 [1] (0:11.11) | 0:34.53 [1] (0:11.27) | 0:23.26 [1] (0:11.28) | 0:11.98 [1] (0:11.98) |
| Average Speed [km/h] | 51.2 | 67.3 | 66.1 | 65.8 | 64.9 | 63.9 | 60.2 |
| Top Speed [km/h] | 65.9 | 68.9 | 67.4 | 66.0 | 65.8 | 64.9 | 63.1 |
| Avg. Dist. to Rail [m] | 1.8 | 0.6 | 1.6 | 4.1 | 2.6 | 1.4 | 0.9 |
| Avg. Stride Freq. [Hz] | 2.2 | 2.3 | 2.3 | 2.3 | 2.3 | 2.3 | 2.2 |
| Avg. Stride Length [m] | 6.5 | 8.0 | 8.1 | 7.9 | 7.9 | 7.6 | 7.5 |

RACING



Report Created: Sat 26 November 2022 17:33 GMT+10

[] Ranking at each section and finish

-:--- No data available at this section

| Horse/Jockey Name | Rathlin |
|--------------------------------|-------------------|
| Final Rank | 3 |
| Fastest Section Time (Section) | 0:10.93 (Overall) |
| Top Speed [km/h] (Section) | 67.6 (600m) |
| Race State | Finished |

Race 9: TATTERSALL'S LIFE MEMBERS BENCHMARK 80

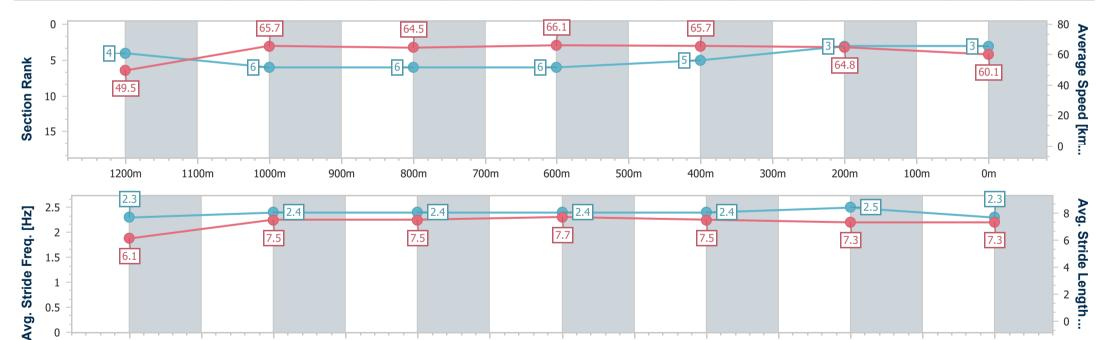
Handicap - 1350m 26 November 2022 - 17:13



Track Rating: Good 3, Weather: Fine, Rail Position: True Entire Course

| Section | Overall | 1200m | 1000m | 800m | 600m | 400m | 200m | |
|------------------------|--------------------------|--------------------------|--------------------------|--------------------------|--------------------------|--------------------------|--------------------------|--|
| Section Times | 1:18.22 [3] (0:10.93) | 1:07.29 [4] (0:10.95) | 0:56.34 [6] (0:11.24) | 0:45.10 [6] (0:10.94) | 0:34.16 [6] (0:11.03) | 0:23.13 [5] (0:11.15) | 0:11.98 [3] (0:11.98) | |
| Average Speed [km/h] | 49.5 | 65.7 | 64.5 | 66.1 | 65.7 | 64.8 | 60.1 | |
| Top Speed [km/h] | 66.0 | 66.6 | 65.9 | 67.1 | 67.6 | 65.8 | 63.8 | |
| Avg. Dist. to Rail [m] | 10.1 | 3.9 | 1.2 | 1.1 | 1.3 | 4.2 | 3.3 | |
| Avg. Stride Freq. [Hz] | 2.3 | 2.4 | 2.4 | 2.4 | 2.4 | 2.5 | 2.3 | |
| Avg. Stride Length [m] | 6.1 | 7.5 | 7.5 | 7.7 | 7.5 | 7.3 | 7.3 | |

RACING



600m

500m

400m

300m

200m

Report Created: Sat 26 November 2022 17:33 GMT+10

1100m

1000m

900m

800m

700m

[] Ranking at each section and finish

1200m

-:--- No data available at this section

NA No data available



0m

Page 7/16

100m

| Release The Beans |
|-------------------|
| 4 |
| 0:10.73 (Overall) |
| 67.4 (1200m) |
| Finished |
| |

Race 9: TATTERSALL'S LIFE MEMBERS BENCHMARK 80

Handicap - 1350m 26 November 2022 - 17:13



Page 8/16

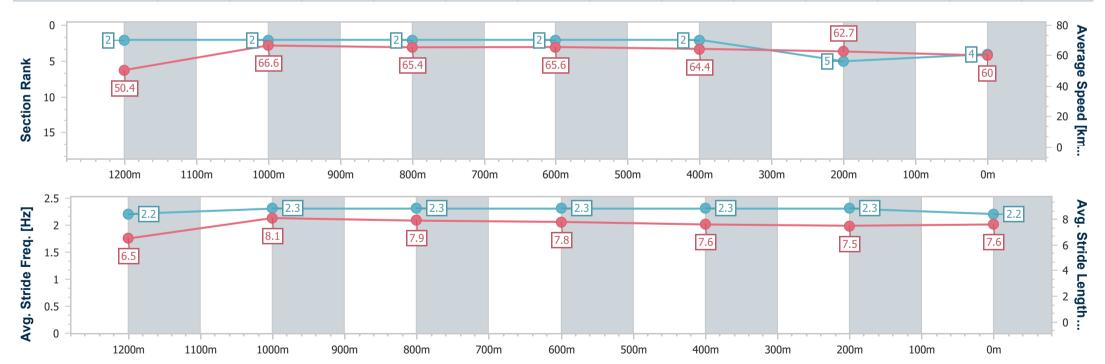
TRIPLESDATA

Track Rating: Good 3, Weather: Fine, Rail Position: True Entire Course

data processed by

| Section | Overall | 1200m | 1000m | 800m | 600m | 400m | 200m | |
|------------------------|--------------------------|--------------------------|--------------------------|--------------------------|--------------------------|--------------------------|--------------------------|--|
| Section Times | 1:18.27 [4] (0:10.73) | 1:07.54 [2] (0:10.82) | 0:56.72 [2] (0:11.05) | 0:45.67 [2] (0:11.01) | 0:34.66 [2] (0:11.16) | 0:23.50 [2] (0:11.50) | 0:12.00 [5] (0:12.00) | |
| Average Speed [km/h] | 50.4 | 66.6 | 65.4 | 65.6 | 64.4 | 62.7 | 60.0 | |
| Top Speed [km/h] | 66.2 | 67.4 | 66.5 | 66.9 | 66.5 | 64.3 | 61.8 | |
| Avg. Dist. to Rail [m] | 7.9 | 3.1 | 0.8 | 1.1 | 0.3 | 1.1 | 0.5 | |
| Avg. Stride Freq. [Hz] | 2.2 | 2.3 | 2.3 | 2.3 | 2.3 | 2.3 | 2.2 | |
| Avg. Stride Length [m] | 6.5 | 8.1 | 7.9 | 7.8 | 7.6 | 7.5 | 7.6 | |

RACING



Report Created: Sat 26 November 2022 17:33 GMT+10

[] Ranking at each section and finish

-:--- No data available at this section

| Horse/Jockey Name | Subterranean |
|--------------------------------|----------------|
| Final Rank | 5 |
| Fastest Section Time (Section) | 0:10.87 (600m) |
| Top Speed [km/h] (Section) | 67.4 (600m) |
| Race State | Finished |

Race 9: TATTERSALL'S LIFE MEMBERS BENCHMARK 80

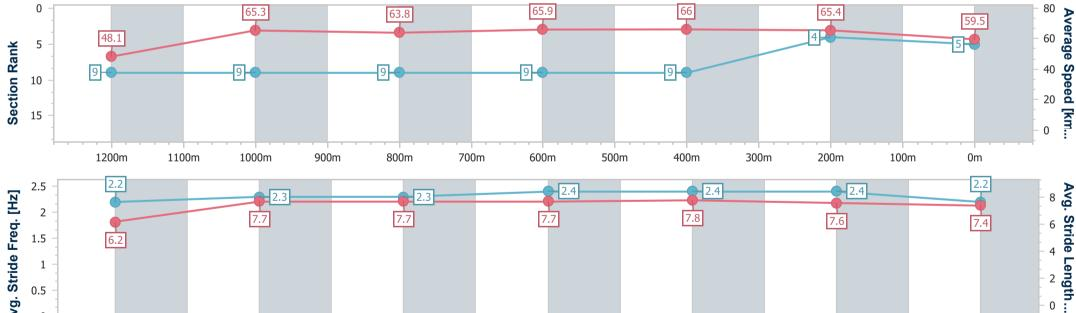
Handicap - 1350m 26 November 2022 - 17:13



Track Rating: Good 3, Weather: Fine, Rail Position: True Entire Course

| Section | Overall | 1200m | 1000m | 800m | 600m | 400m | 200m | | |
|------------------------|--------------------------|--------------------------|--------------------------|--------------------------|--------------------------|--------------------------|--------------------------|--|--|
| Section Times | 1:18.43 [5] (0:11.21) | 1:07.22 [9] (0:11.05) | 0:56.17 [9] (0:11.26) | 0:44.91 [9] (0:10.91) | 0:34.00 [9] (0:10.87) | 0:23.13 [9] (0:11.02) | 0:12.11 [4] (0:12.11) | | |
| Average Speed [km/h] | 48.1 | 65.3 | 63.8 | 65.9 | 66.0 | 65.4 | 59.5 | | |
| Top Speed [km/h] | 66.8 | 67.2 | 65.1 | 67.2 | 67.4 | 66.8 | 62.4 | | |
| Avg. Dist. to Rail [m] | 7.1 | 1.2 | 0.4 | 0.7 | 0.7 | 2.0 | 2.0 | | |
| Avg. Stride Freq. [Hz] | 2.2 | 2.3 | 2.3 | 2.4 | 2.4 | 2.4 | 2.2 | | |
| Avg. Stride Length [m] | 6.2 | 7.7 | 7.7 | 7.7 | 7.8 | 7.6 | 7.4 | | |

RACING



Avg. Stride Freq. [Hz] 1 0.5 0 1200m 1100m 1000m 900m 800m 700m 600m 500m 400m 300m 200m 100m 0m

Report Created: Sat 26 November 2022 17:33 GMT+10

[] Ranking at each section and finish

No data available at this section $\{a_i^*\}_{i=1,\dots,n-1}$

No data available NA



Page 9/16

| Philly Special |
|-----------------|
| 6 |
| 0:10.90 (1200m) |
| 67.5 (1200m) |
| Finished |
| |

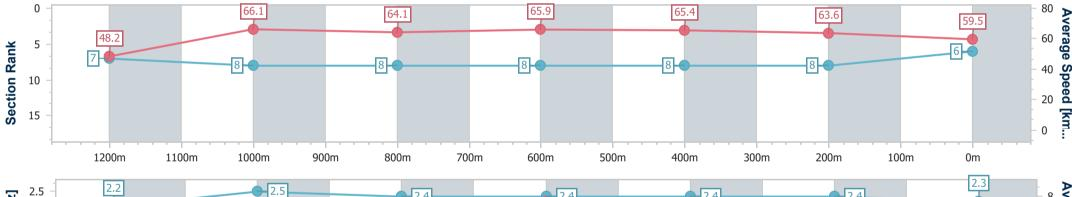
Race 9: TATTERSALL'S LIFE MEMBERS BENCHMARK 80

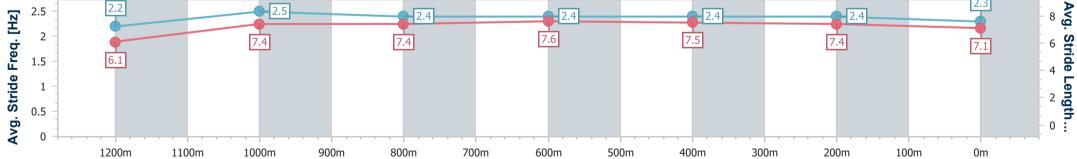
Handicap - 1350m 26 November 2022 - 17:13



Track Rating: Good 3, Weather: Fine, Rail Position: True Entire Course

| Section | Overall | 1200m | 1000m | 800m | 600m | 400m | 200m | | | |
|------------------------|--------------------------|--------------------------|--------------------------|--------------------------|--------------------------|--------------------------|--------------------------|--|--|--|
| Section Times | 1:18.58 [6] (0:11.19) | 1:07.39 [7] (0:10.90) | 0:56.49 [8] (0:11.22) | 0:45.27 [8] (0:10.90) | 0:34.37 [8] (0:10.95) | 0:23.42 [8] (0:11.31) | 0:12.11 [8] (0:12.11) | | | |
| Average Speed [km/h] | 48.2 | 66.1 | 64.1 | 65.9 | 65.4 | 63.6 | 59.5 | | | |
| Top Speed [km/h] | 64.9 | 67.5 | 66.1 | 67.0 | 66.7 | 65.1 | 62.9 | | | |
| Avg. Dist. to Rail [m] | 2.8 | 0.5 | 0.2 | 0.2 | 1.0 | 0.3 | 0.2 | | | |
| Avg. Stride Freq. [Hz] | 2.2 | 2.5 | 2.4 | 2.4 | 2.4 | 2.4 | 2.3 | | | |
| Avg. Stride Length [m] | 6.1 | 7.4 | 7.4 | 7.6 | 7.5 | 7.4 | 7.1 | | | |





Report Created: Sat 26 November 2022 17:33 GMT+10

[] Ranking at each section and finish

-:--- No data available at this section

NA No data available



Page 10/16

| Horse/Jockey Name | Menazzi |
|--------------------------------|-------------------|
| Final Rank | 7 |
| Fastest Section Time (Section) | 0:10.84 (Overall) |
| Top Speed [km/h] (Section) | 67.4 (1200m) |
| Race State | Finished |

Race 9: TATTERSALL'S LIFE MEMBERS BENCHMARK 80

Handicap - 1350m 26 November 2022 - 17:13



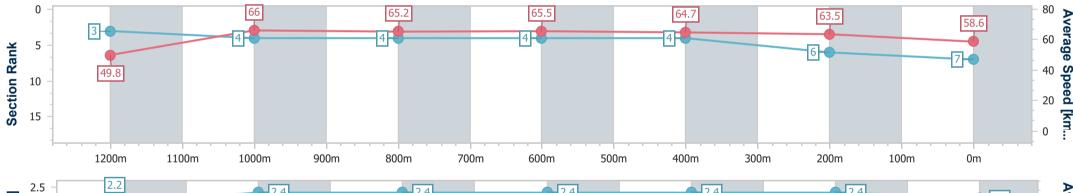
Page 11/16

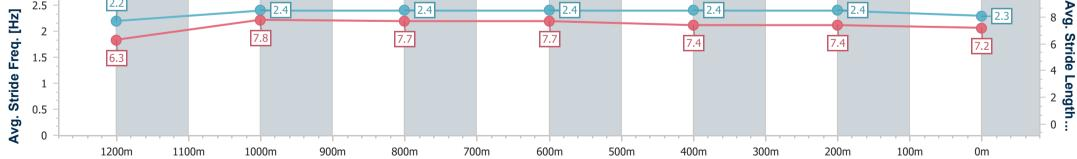
Track Rating: Good 3, Weather: Fine, Rail Position: True Entire Course

data processed by

| Section | Overall | 1200m | 1000m | 800m | 600m | 400m | 200m | | | |
|------------------------|--------------------------|--------------------------|--------------------------|--------------------------|--------------------------|--------------------------|--------------------------|--|--|--|
| Section Times | 1:18.66 [7] (0:10.84) | 1:07.82 [3] (0:10.91) | 0:56.91 [4] (0:11.13) | 0:45.78 [4] (0:11.02) | 0:34.76 [4] (0:11.12) | 0:23.64 [4] (0:11.35) | 0:12.29 [6] (0:12.29) | | | |
| Average Speed [km/h] | 49.8 | 66.0 | 65.2 | 65.5 | 64.7 | 63.5 | 58.6 | | | |
| Top Speed [km/h] | 64.2 | 67.4 | 66.2 | 66.4 | 66.8 | 66.1 | 61.2 | | | |
| Avg. Dist. to Rail [m] | 6.3 | 2.4 | 1.3 | 0.8 | 0.3 | 2.0 | 4.2 | | | |
| Avg. Stride Freq. [Hz] | 2.2 | 2.4 | 2.4 | 2.4 | 2.4 | 2.4 | 2.3 | | | |
| Avg. Stride Length [m] | 6.3 | 7.8 | 7.7 | 7.7 | 7.4 | 7.4 | 7.2 | | | |

RACING





Report Created: Sat 26 November 2022 17:33 GMT+10

[] Ranking at each section and finish

-:--- No data available at this section

| Horse/Jockey Name | The Tyler |
|--------------------------------|-----------------|
| Final Rank | 8 |
| Fastest Section Time (Section) | 0:10.67 (1200m) |
| Top Speed [km/h] (Section) | 69.7 (1200m) |
| Race State | Finished |

Race 9: TATTERSALL'S LIFE MEMBERS BENCHMARK 80

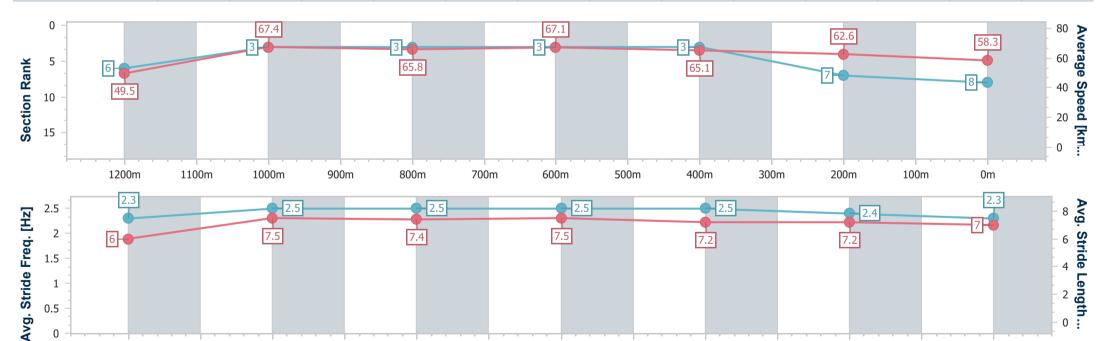
Handicap - 1350m 26 November 2022 - 17:13



Track Rating: Good 3, Weather: Fine, Rail Position: True Entire Course

| Section | Overall | 1200m | 1000m | 800m | 600m | 400m | 200m | | |
|------------------------|--------------------------|--------------------------|--------------------------|--------------------------|--------------------------|--------------------------|--------------------------|--|--|
| Section Times | 1:18.69 [8] (0:10.93) | 1:07.76 [6] (0:10.67) | 0:57.09 [3] (0:11.14) | 0:45.95 [3] (0:10.89) | 0:35.06 [3] (0:11.18) | 0:23.88 [3] (0:11.53) | 0:12.35 [7] (0:12.35) | | |
| Average Speed [km/h] | 49.5 | 67.4 | 65.8 | 67.1 | 65.1 | 62.6 | 58.3 | | |
| Top Speed [km/h] | 69.2 | 69.7 | 66.5 | 68.2 | 67.2 | 63.7 | 61.2 | | |
| Avg. Dist. to Rail [m] | 9.2 | 4.1 | 3.4 | 3.9 | 2.1 | 2.5 | 3.9 | | |
| Avg. Stride Freq. [Hz] | 2.3 | 2.5 | 2.5 | 2.5 | 2.5 | 2.4 | 2.3 | | |
| Avg. Stride Length [m] | 6.0 | 7.5 | 7.4 | 7.5 | 7.2 | 7.2 | 7.0 | | |

RACING



600m

500m

400m

300m

200m

data processed by

100m

0m

Page 12/16

Report Created: Sat 26 November 2022 17:33 GMT+10

1100m

1000m

900m

800m

700m

[] Ranking at each section and finish

1200m

-:--- No data available at this section

| <u>}</u> | |
|----------|--|
| | |

| Horse/Jockey Name | Five Oxford |
|--------------------------------|----------------|
| Final Rank | 9 |
| Fastest Section Time (Section) | 0:10.91 (600m) |
| Top Speed [km/h] (Section) | 67.5 (1200m) |
| Race State | Finished |

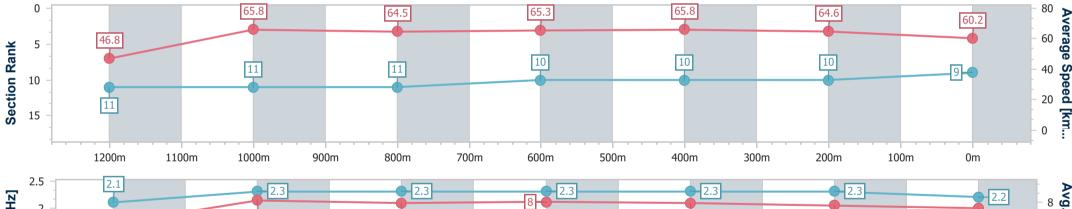
Race 9: TATTERSALL'S LIFE MEMBERS BENCHMARK 80

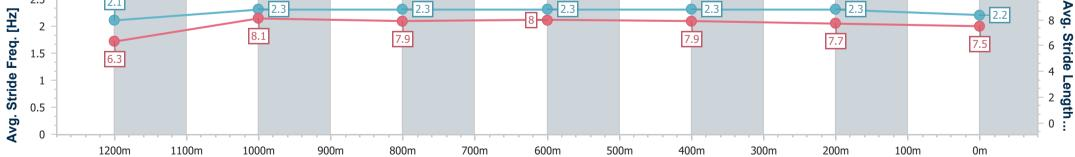
Handicap - 1350m 26 November 2022 - 17:13



Track Rating: Good 3, Weather: Fine, Rail Position: True Entire Course

| Section | Overall | 1200m | 1000m | 800m | 600m | 400m | 200m | | | |
|------------------------|--------------------------|---------------------------|---------------------------|---------------------------|---------------------------|---------------------------|---------------------------|--|--|--|
| Section Times | 1:18.72 [9] (0:11.55) | 1:07.17 [11] (0:10.93) | 0:56.24 [11] (0:11.20) | 0:45.04 [11] (0:11.02) | 0:34.02 [10] (0:10.91) | 0:23.11 [10] (0:11.16) | 0:11.95 [10] (0:11.95) | | | |
| Average Speed [km/h] | 46.8 | 65.8 | 64.5 | 65.3 | 65.8 | 64.6 | 60.2 | | | |
| Top Speed [km/h] | 64.2 | 67.5 | 65.3 | 66.2 | 66.7 | 65.5 | 63.2 | | | |
| Avg. Dist. to Rail [m] | 4.5 | 1.4 | 0.7 | 0.4 | 0.5 | 1.6 | 2.8 | | | |
| Avg. Stride Freq. [Hz] | 2.1 | 2.3 | 2.3 | 2.3 | 2.3 | 2.3 | 2.2 | | | |
| Avg. Stride Length [m] | 6.3 | 8.1 | 7.9 | 8.0 | 7.9 | 7.7 | 7.5 | | | |





Report Created: Sat 26 November 2022 17:33 GMT+10

[] Ranking at each section and finish

-:--- No data available at this section

NA No data available



Page 13/16

| Horse/Jockey Name | Red Bloom |
|--------------------------------|----------------|
| Final Rank | 10 |
| Fastest Section Time (Section) | 0:10.97 (600m) |
| Top Speed [km/h] (Section) | 66.9 (600m) |
| Race State | Finished |

Aquis Park Gold Coast QLD Professional

Race 9: TATTERSALL'S LIFE MEMBERS BENCHMARK 80

Handicap - 1350m 26 November 2022 - 17:13

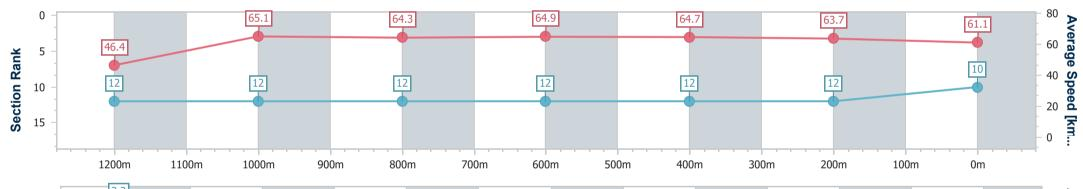


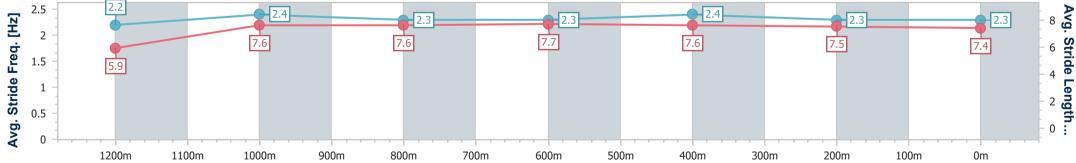
Page 14/16

data processed by

Track Rating: Good 3, Weather: Fine, Rail Position: True Entire Course

| Section | Overall | 1200m | 1000m | 800m | 600m | 400m | 200m | | | |
|------------------------|---------------------------|---------------------------|---------------------------|---------------------------|---------------------------|---------------------------|---------------------------|--|--|--|
| Section Times | 1:19.03 [10] (0:11.68) | 1:07.35 [12] (0:11.07) | 0:56.28 [12] (0:11.20) | 0:45.08 [12] (0:11.04) | 0:34.04 [12] (0:10.97) | 0:23.07 [12] (0:11.31) | 0:11.76 [12] (0:11.76) | | | |
| Average Speed [km/h] | 46.4 | 65.1 | 64.3 | 64.9 | 64.7 | 63.7 | 61.1 | | | |
| Top Speed [km/h] | 63.7 | 66.6 | 65.6 | 66.2 | 66.9 | 65.0 | 62.7 | | | |
| Avg. Dist. to Rail [m] | 8.9 | 2.5 | 0.5 | 1.1 | 2.4 | 0.6 | 0.9 | | | |
| Avg. Stride Freq. [Hz] | 2.2 | 2.4 | 2.3 | 2.3 | 2.4 | 2.3 | 2.3 | | | |
| Avg. Stride Length [m] | 5.9 | 7.6 | 7.6 | 7.7 | 7.6 | 7.5 | 7.4 | | | |





Report Created: Sat 26 November 2022 17:33 GMT+10

[] Ranking at each section and finish

No data available at this section $\{a_i^*\}_{i=1,\dots,n-1}$

No data available NA

| Horse/Jockey Name | Mob Buster |
|--------------------------------|-----------------|
| Final Rank | 11 |
| Fastest Section Time (Section) | 0:11.02 (1200m) |
| Top Speed [km/h] (Section) | 67.0 (1200m) |
| Race State | Finished |



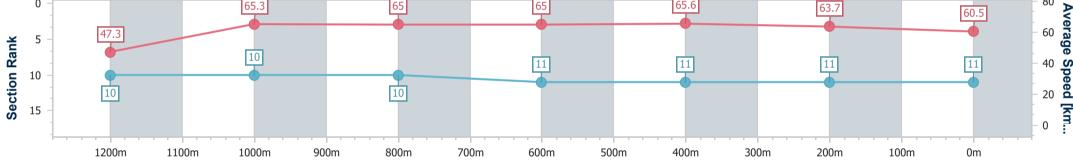
Aquis Park Gold Coast QLD Professional

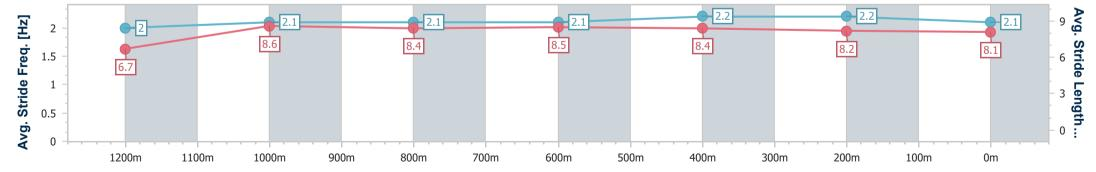
Race 9: TATTERSALL'S LIFE MEMBERS BENCHMARK 80 Handicap - 1350m



26 November 2022 - 17:13 Track Rating: Good 3, Weather: Fine, Rail Position: True Entire Course

| Section | Overall | 1200m | 1000m | 800m | 600m | 400m | 200m | | | | |
|------------------------|---------------------------|---------------------------|---------------------------|---------------------------|---------------------------|---------------------------|---------------------------|------|------|--|----|
| Section Times | 1:19.04 [11] (0:11.42) | 1:07.62 [10] (0:11.02) | 0:56.60 [10] (0:11.14) | 0:45.46 [10] (0:11.13) | 0:34.33 [11] (0:11.10) | 0:23.23 [11] (0:11.31) | 0:11.92 [11] (0:11.92) | | | | |
| Average Speed [km/h] | 47.3 | 65.3 | 65.0 | 65.0 | 65.6 | 63.7 | 60.5 | | | | |
| Top Speed [km/h] | 63.0 | 67.0 | 65.7 | 65.7 | 66.3 | 64.5 | 63.2 | | | | |
| Avg. Dist. to Rail [m] | 5.0 | 1.9 | 1.1 | 1.6 | 1.6 | 3.6 | 4.3 | | | | |
| Avg. Stride Freq. [Hz] | 2.0 | 2.1 | 2.1 | 2.1 | 2.2 | 2.2 | 2.1 | | | | |
| Avg. Stride Length [m] | 6.7 | 8.6 | 8.4 | 8.5 | 8.4 | 8.2 | 8.1 | | | | |
| 0 | | 65.3 | | 65 | | 65 | | 65.6 | 62.7 | | 80 |





Report Created: Sat 26 November 2022 17:33 GMT+10

Ranking at each section and finish []

No data available at this section -0----

No data available NA



Page 15/16

Race 9: TATTERSALL'S LIFE MEMBERS BENCHMARK 80

Handicap - 1350m 26 November 2022 - 17:13



0m

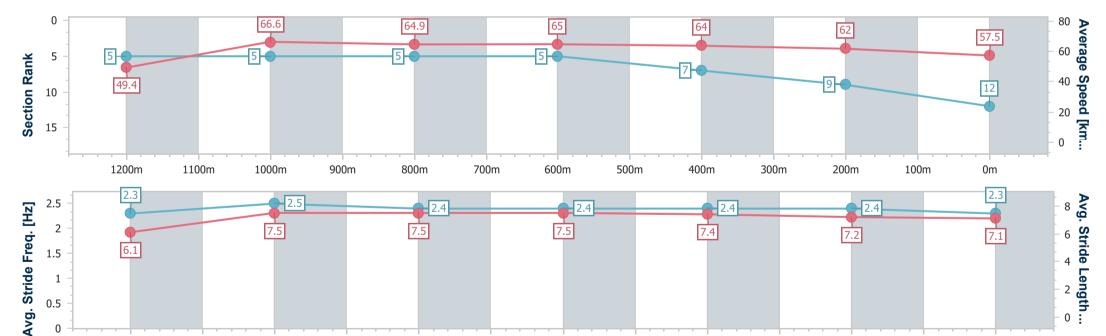
Page 16/16

Track Rating: Good 3, Weather: Fine, Rail Position: True Entire Course

data processed by

| Section | Overall | 1200m | 1000m | 800m | 600m | 400m | 200m | | | |
|------------------------|---------------------------|--------------------------|--------------------------|--------------------------|--------------------------|--------------------------|--------------------------|--|--|--|
| Section Times | 1:19.27 [12] (0:10.94) | 1:08.33 [5] (0:10.83) | 0:57.50 [5] (0:11.12) | 0:46.38 [5] (0:11.07) | 0:35.31 [5] (0:11.19) | 0:24.12 [7] (0:11.60) | 0:12.52 [9] (0:12.52) | | | |
| Average Speed [km/h] | 49.4 | 66.6 | 64.9 | 65.0 | 64.0 | 62.0 | 57.5 | | | |
| Top Speed [km/h] | 64.5 | 68.4 | 66.3 | 66.1 | 65.9 | 64.2 | 60.7 | | | |
| Avg. Dist. to Rail [m] | 2.3 | 0.8 | 0.4 | 0.4 | 0.9 | 0.6 | 0.6 | | | |
| Avg. Stride Freq. [Hz] | 2.3 | 2.5 | 2.4 | 2.4 | 2.4 | 2.4 | 2.3 | | | |
| Avg. Stride Length [m] | 6.1 | 7.5 | 7.5 | 7.5 | 7.4 | 7.2 | 7.1 | | | |

RACING



0.5 0 1200m 1100m 1000m 900m 800m 700m 600m 500m 400m 300m 200m 100m

Report Created: Sat 26 November 2022 17:33 GMT+10

[] Ranking at each section and finish

No data available at this section $\{a_i^*\}_{i=1,\dots,n-1}$

No data available NA