

Race 1: JONKER @ AQUIS QTIS Two-Year-Old Handicap - 900m



30 November 2022 - 13:20

Track Rating: Good 4, Weather: Overcast, Rail Position: +1m 950m-350m +1m Cutaway True Remainder

Secti Field	on Time	s				Overall 0:51.17 (0:08.20)	800m 0:42.97 (0:10.41)	600m 0:32.56 (0:10.74)	400m 0:21.82 (0:10.79)	200m 0:11.03 (0:11.03)		Last 600m 0:32.56	
Rank	TAI	3 Horse/Jockey	Barrier	Top Speed [km/h]	Fastest Section						Margin		Distance Travelled [m]
1	2	MISHANI GANGSTER	4	70.2	0:08.20	0:51.17 [1]	0:42.97 [1]	0:32.56 [1]	0:21.82 [1]	0:11.03 [1]	0:51.17	0:32.56	
		James Orman		800m	Overall	(0:08.20)	(0:10.41)	(0:10.74)	(0:10.79)	(0:11.03)			
2	3	CIFRADO	7	70.8	0:08.29	0:51.64 [2]	0:43.35 [2]	0:32.97 [2]	0:21.98 [2]	0:11.06 [2]	2.8L	0:32.97	+4
		Nathan Fazackerley		800m	Overall	(0:08.29)	(0:10.38)	(0:10.99)	(0:10.92)	(0:11.06)			
3	7	FRENCH STORY	6	69.3	0:08.43	0:52.65 [3]	0:44.22 [3]	0:33.66 [3]	0:22.81 [2]	0:11.67 [3]	8.6L	0:33.66	-1
		Madeleine Wishart		800m	Overall	(0:08.43)	(0:10.56)	(0:10.85)	(0:11.14)	(0:11.67)			
4	6	MISHANI FLASH	3	69.7	0:08.57	0:52.75 [4]	0:44.18 [4]	0:33.52 [4]	0:22.78 [4]	0:11.64 [4]	9.1L	0:33.52	+1
		Ben Thompson		800m	Overall	(0:08.57)	(0:10.66)	(0:10.74)	(0:11.14)	(0:11.64)			
5	1	RISKY INVESTMENT	2	68.8	0:09.74	0:53.57 [5]	0:43.83 [6]	0:32.77 [6]	0:22.06 [6]	0:11.23 [6]	13.9L	0:32.77	+3
		Michael Cahill		600m	Overall	(0:09.74)	(0:11.06)	(0:10.71)	(0:10.83)	(0:11.23)			
6	5	MISHANI PROMISE	1	66.9	0:08.70	0:53.65 [6]	0:44.95 [5]	0:33.79 [5]	0:22.81 [5]	0:11.49 [5]	14.4L	0:33.79	+1
		Adin Thompson		800m	Overall	(0:08.70)	(0:11.16)	(0:10.98)	(0:11.32)	(0:11.49)			

Scratched: Mishani Perfection (#4)

Report Created: Wed 30 November 2022 13:46 GM (Note: Timing is based on position data)

- [] Ranking at each section and finish
- -:--- No data available at this section

NA No data available

SCN Saddle cloth number DNF Did not finish

DNT Did not track



Page 1/7

Horse/Jockey Name	Mishani Gangster
Final Rank	1
Fastest Section Time (Section)	0:08.20 (Overall)
Top Speed [km/h] (Section)	70.2 (800m)
Race State	Finished

Race 1: JONKER @ AQUIS QTIS Two-Year-Old Handicap -900m 30 November 2022 - 13:20



Page 2/7

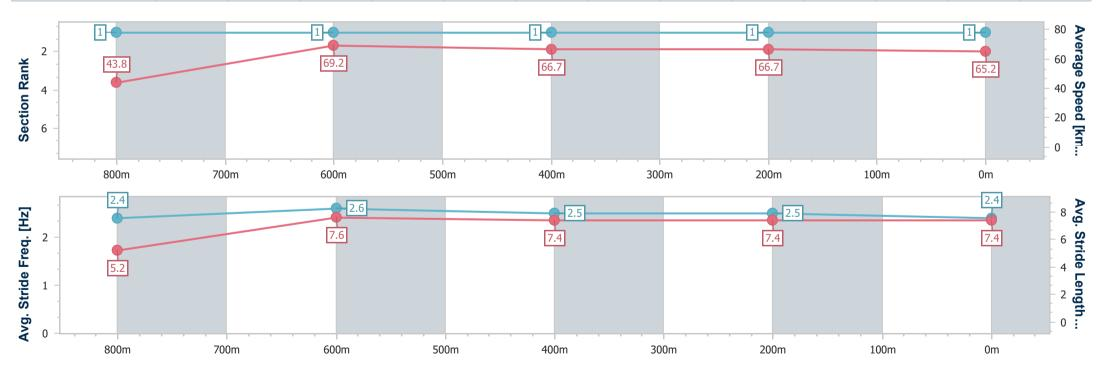
TRIPLESDATA

Track Rating: Good 4, Weather: Overcast, Rail Position: +1m 950m-350m +1m Cutaway True Remainder

data processed by

(71)

Section	Overall	800m	600m	400m	200m
Section Times	0:51.17 [1] (0:08.20)	0:42.97 [1] (0:10.41)	0:32.56 [1] (0:10.74)	0:21.82 [1] (0:10.79)	0:11.03 [1] (0:11.03)
Average Speed [km/h]	43.8	69.2	66.7	66.7	65.2
Top Speed [km/h]	66.4	70.2	69.1	67.4	67.3
Avg. Dist. to Rail [m]	4.4	1.1	1.0	0.3	0.5
Avg. Stride Freq. [Hz]	2.4	2.6	2.5	2.5	2.4
Avg. Stride Length [m]	5.2	7.6	7.4	7.4	7.4



Report Created: Wed 30 November 2022 13:46 GMT+10

[] Ranking at each section and finish

-:--- No data available at this section

NA No data available

Horse/Jockey Name	Cifrado
Final Rank	2
Fastest Section Time (Section)	0:08.29 (Overall)
Top Speed [km/h] (Section)	70.8 (800m)
Race State	Finished

Race 1: JONKER @ AQUIS QTIS Two-Year-Old Handicap -900m

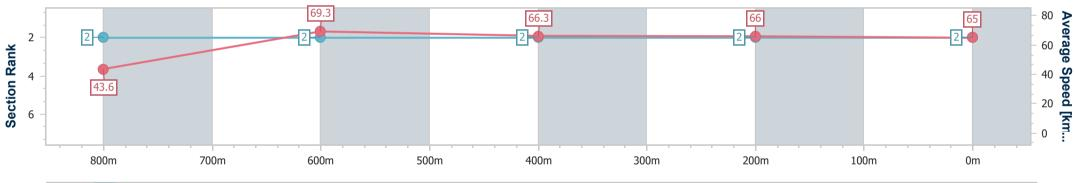


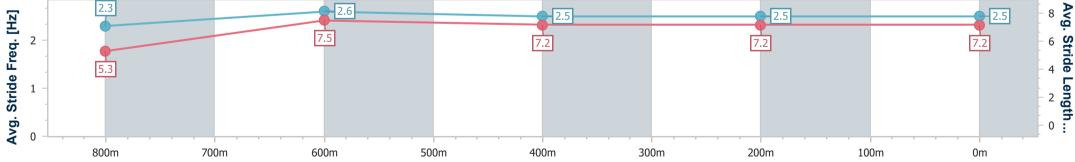
Page 3/7

data processed by

30 November 2022 - 13:20 Track Rating: Good 4, Weather: Overcast, Rail Position: +1m 950m-350m +1m Cutaway True Remainder

Section	Overall	800m	600m	400m	200m				
Section Times	0:51.64 [2] (0:08.29)	0:43.35 [2] (0:10.38)	0:32.97 [2] (0:10.99)	0:21.98 [2] (0:10.92)	0:11.06 [2] (0:11.06)				
Average Speed [km/h]	43.6	69.3	66.3	66.0	65.0				
Top Speed [km/h]	65.6	70.8	67.4	68.5	67.7				
Avg. Dist. to Rail [m]	7.2	1.8	1.7	1.9	2.3				
Avg. Stride Freq. [Hz]	2.3	2.6	2.5	2.5	2.5				
Avg. Stride Length [m]	5.3	7.5	7.2	7.2	7.2				





Report Created: Wed 30 November 2022 13:46 GMT+10

[] Ranking at each section and finish

-:--- No data available at this section

NA No data available

Horse/Jockey Name	French Story
Final Rank	3
Fastest Section Time (Section)	0:08.43 (Overall)
Top Speed [km/h] (Section)	69.3 (800m)
Race State	Finished

Aquis Park Gold Coast QLD Professional

Race 1: JONKER @ AQUIS QTIS Two-Year-Old Handicap -900m 30 November 2022 - 13:20



Page 4/7

TRIPLESDATA

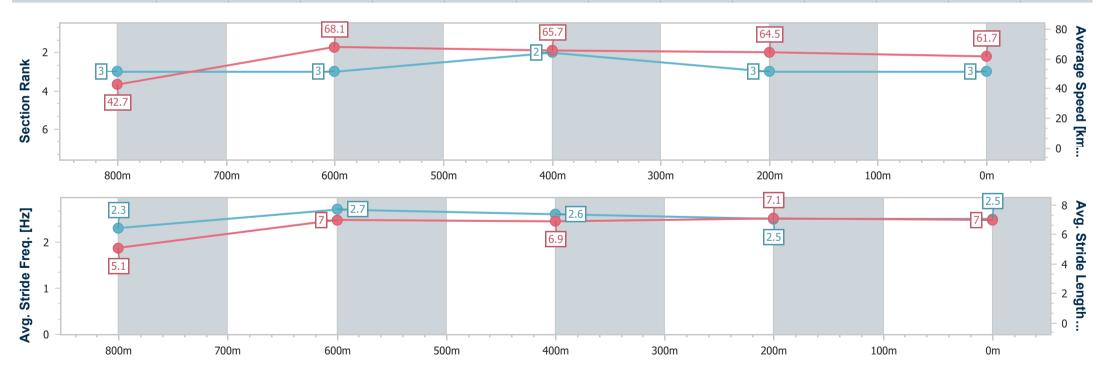
Track Rating: Good 4, Weather: Overcast, Rail Position: +1m 950m-350m +1m Cutaway True Remainder

data processed by

(1)

Section	Overall	800m	600m	400m	200m				
Section Times	0:52.65 [3] (0:08.43)	0:44.22 [3] (0:10.56)	0:33.66 [3] (0:10.85)	0:22.81 [2] (0:11.14)	0:11.67 [3] (0:11.67)				
Average Speed [km/h]	42.7	68.1	65.7	64.5	61.7				
Top Speed [km/h]	65.1	69.3	68.4	65.7	63.8				
Avg. Dist. to Rail [m]	6.3	1.7	1.7	1.4	0.6				
Avg. Stride Freq. [Hz]	2.3	2.7	2.6	2.5	2.5				
Avg. Stride Length [m]	5.1	7.0	6.9	7.1	7.0				

RACING



Report Created: Wed 30 November 2022 13:46 GMT+10

[] Ranking at each section and finish

No data available at this section $\{a_i^*\}_{i=1,\dots,n-1}$

No data available NA

Horse/Jockey Name	Mishani Flash
Final Rank	4
Fastest Section Time (Section)	0:08.57 (Overall)
Top Speed [km/h] (Section)	69.7 (800m)
Race State	Finished

Aquis Park Gold Coast QLD Professional

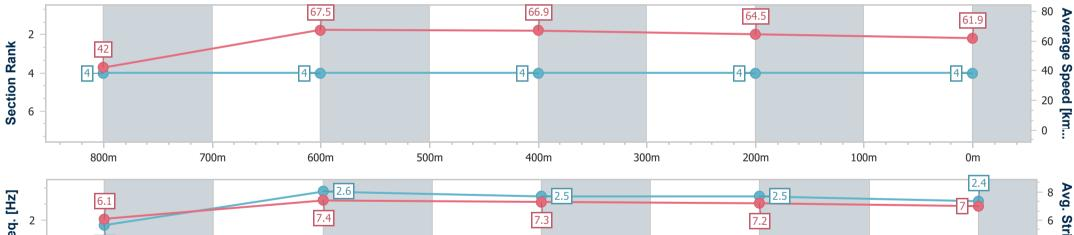
Race 1: JONKER @ AQUIS QTIS Two-Year-Old Handicap -900m 30 November 2022 - 13:20

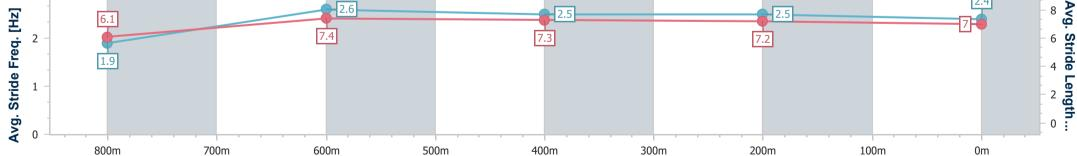


Track Rating: Good 4, Weather: Overcast, Rail Position: +1m 950m-350m +1m Cutaway True Remainder

Section	Overall	800m	600m	400m	200m				
Section Times	0:52.75 [4] (0:08.57)	0:44.18 [4] (0:10.66)	0:33.52 [4] (0:10.74)	0:22.78 [4] (0:11.14)	0:11.64 [4] (0:11.64)				
Average Speed [km/h]	42.0	67.5	66.9	64.5	61.9				
Top Speed [km/h]	64.8	69.7	69.0	65.9	64.9				
Avg. Dist. to Rail [m]	3.8	1.1	0.6	1.4	3.9				
Avg. Stride Freq. [Hz]	1.9	2.6	2.5	2.5	2.4				
Avg. Stride Length [m]	6.1	7.4	7.3	7.2	7.0				

RACING





Report Created: Wed 30 November 2022 13:46 GMT+10

[] Ranking at each section and finish

No data available at this section -0----

No data available NA



Page 5/7

Horse/Jockey Name	Risky Investment
Final Rank	5
Fastest Section Time (Section)	0:09.74 (Overall)
Top Speed [km/h] (Section)	68.8 (600m)
Race State	Finished

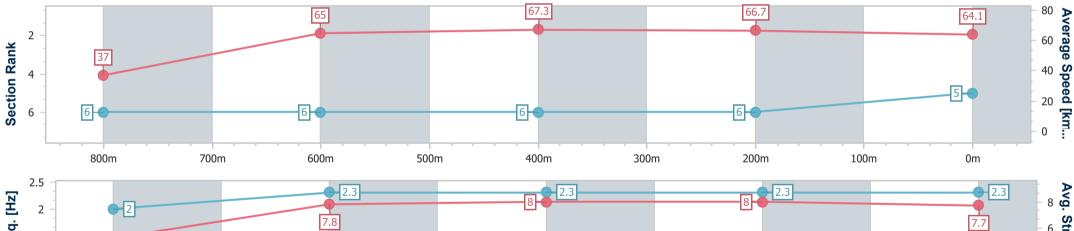
Aquis Park Gold Coast QLD Professional

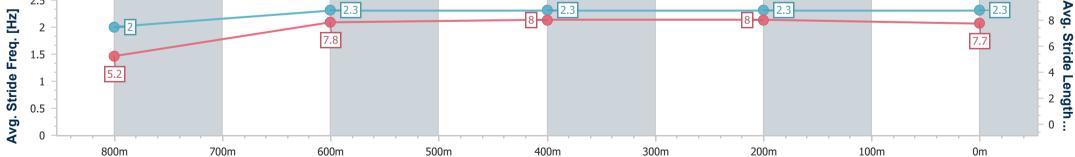
Race 1: JONKER @ AQUIS QTIS Two-Year-Old Handicap -900m 30 November 2022 - 13:20



Track Rating: Good 4, Weather: Overcast, Rail Position: +1m 950m-350m +1m Cutaway True Remainder

Section	Overall	800m	600m	400m	200m				
Section Times	0:53.57 [5] (0:09.74)	0:43.83 [6] (0:11.06)	0:32.77 [6] (0:10.71)	0:22.06 [6] (0:10.83)	0:11.23 [6] (0:11.23)				
Average Speed [km/h]	37.0	65.0	67.3	66.7	64.1				
Top Speed [km/h]	61.0	67.0	68.8	67.8	65.6				
Avg. Dist. to Rail [m]	3.9	2.0	0.7	4.6	6.8				
Avg. Stride Freq. [Hz]	2.0	2.3	2.3	2.3	2.3				
Avg. Stride Length [m]	5.2	7.8	8.0	8.0	7.7				





Report Created: Wed 30 November 2022 13:46 GMT+10

[] Ranking at each section and finish

No data available at this section (-1) =

No data available NA



Page 6/7

1	

Horse/Jockey Name	Mishani Promise
Final Rank	6
Fastest Section Time (Section)	0:08.70 (Overall)
Top Speed [km/h] (Section)	66.9 (800m)
Race State	Finished

Race 1: JONKER @ AQUIS QTIS Two-Year-Old Handicap -900m 30 November 2022 - 13:20



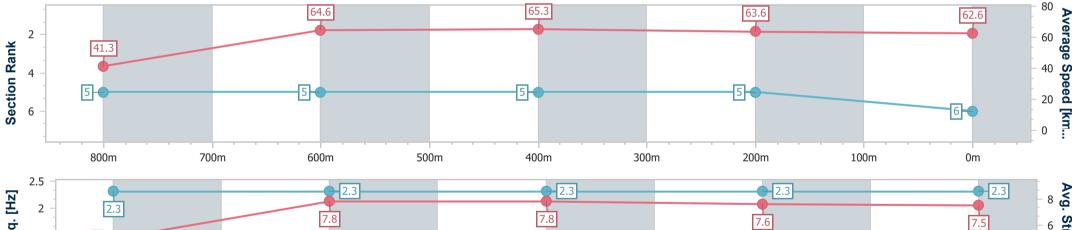
Page 7/7

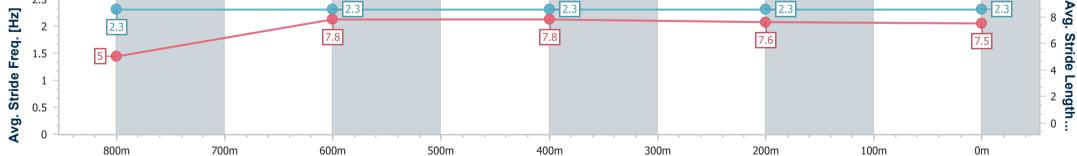
TRIPLESDATA

Track Rating: Good 4, Weather: Overcast, Rail Position: +1m 950m-350m +1m Cutaway True Remainder

data processed by

Section	Overall	800m	600m	400m	200m
Section Times	0:53.65 [6] (0:08.70)	0:44.95 [5] (0:11.16)	0:33.79 [5] (0:10.98)	0:22.81 [5] (0:11.32)	0:11.49 [5] (0:11.49)
Average Speed [km/h]	41.3	64.6	65.3	63.6	62.6
Top Speed [km/h]	60.3	66.9	66.2	64.7	64.3
Avg. Dist. to Rail [m]	2.7	1.2	0.8	0.8	2.2
Avg. Stride Freq. [Hz]	2.3	2.3	2.3	2.3	2.3
Avg. Stride Length [m]	5.0	7.8	7.8	7.6	7.5





Report Created: Wed 30 November 2022 13:46 GMT+10

[] Ranking at each section and finish

-:--- No data available at this section

NA No data available