

Aquis Park Gold Coast QLD Professional Race 2: ZAC LLOYD PREMIERSHIP APPRENTICE OF THE YEAR OPEN Handicap - 900m 30 November 2022 - 13:53



Track Rating: Good 4, Weather: Overcast, Rail Position: +1m 950m-350m +1m Cutaway True Remainder

Sectio Field		5				Overall 0:50.66 (0:07.85)	800m 0:42.81 (0:10.57)	600m 0:32.24 (0:10.63)	400m 0:21.61 (0:10.62)	200m 0:10.99 (0:10.99)		Last 600m 0:32.24	
Rank	TAE	B Horse/Jockey	Barrier	Top Speed [km/h]	Fastest Section						Margin		Distance Travelled [m]
1	8	PIZONIE	4	69.1	0:07.85	0:50.66 [1]	0:42.81 [1]	0:32.24 [1]	0:21.61 [1]	0:10.96 [2]	0:50.66	0:32.24	
		Angela Jones		800m	Overall	(0:07.85)	(0:10.57)	(0:10.63)	(0:10.65)	(0:10.96)			
2	3	DESERT MAN	8	69.6	0:07.97	0:50.67 [2]	0:42.70 [2]	0:32.09 [2]	0:21.62 [2]	0:11.00 [1]	0.1L	0:32.09	-2
		Samantha Collett		800m	Overall	(0:07.97)	(0:10.61)	(0:10.47)	(0:10.62)	(0:11.00)			
3	4	SUPERARE	5	69.7	0:08.16	0:51.02 [3]	0:42.86 [5]	0:32.03 [5]	0:21.43 [5]	0:10.89 [4]	2.1L	0:32.03	+0
		Ben Thompson		400m	Overall	(0:08.16)	(0:10.83)	(0:10.60)	(0:10.54)	(0:10.89)			
4	1	SEA RAIDER	2	69.5	0:08.07	0:51.10 [4]	0:43.03 [3]	0:32.32 [3]	0:21.71 [4]	0:11.03 [3]	2.5L	0:32.32	+1
		Martin Harley		800m	Overall	(0:08.07)	(0:10.71)	(0:10.61)	(0:10.68)	(0:11.03)			
5	7	PRINCESS LUNAR	3	69.6	0:08.40	0:51.18 [5]	0:42.78 [6]	0:32.09 [6]	0:21.57 [6]	0:10.92 [6]	2.9L	0:32.09	-4
		Kyle Wilson-Taylor		400m	Overall	(0:08.40)	(0:10.69)	(0:10.52)	(0:10.65)	(0:10.92)			
6	5	BOLD WARRIOR	1	69.5	0:08.09	0:51.35 [6]	0:43.26 [4]	0:32.57 [4]	0:22.00 [3]	0:11.17 [5]	3.9L	0:32.57	-3
		Tegan Harrison		800m	Overall	(0:08.09)	(0:10.69)	(0:10.57)	(0:10.83)	(0:11.17)			

Scratched: Commandeering (#6), Archer's Paradox (#2)

Report Created: Wed 30 November 2022 14:32 GM (Note: Timing is based on position data)

[] Ranking at each section and finish

-:--- No data available at this section

NA No data available

SCN Saddle cloth number DNF Did not finish

NF Did not inisi

DNT Did not track



Page 1/7



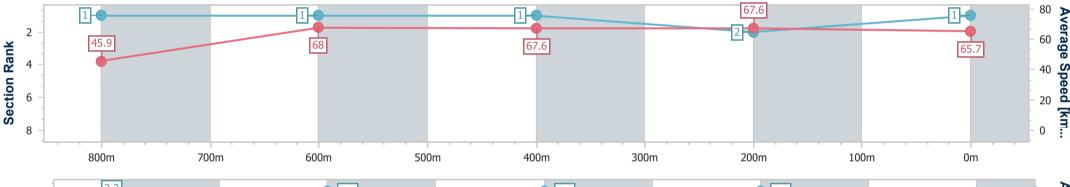
Horse/Jockey Name	Pizonie
Final Rank	1
Fastest Section Time (Section)	0:07.85 (Overall)
Top Speed [km/h] (Section)	69.1 (800m)
Race State	Finished

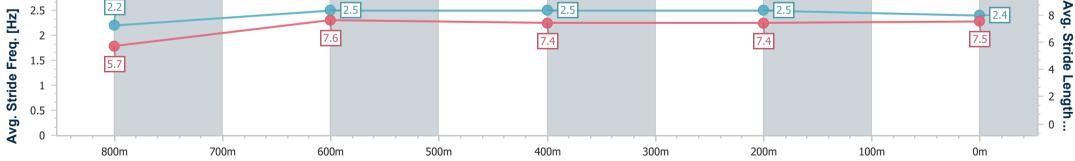
Race 2: ZAC LLOYD PREMIERSHIP APPRENTICE OF THE YEAR OPEN Handicap - 900m 30 November 2022 - 13:53



Track Rating: Good 4, Weather: Overcast, Rail Position: +1m 950m-350m +1m Cutaway True Remainder

Section	Overall	800m	600m	400m	200m				
Section Times	0:50.66 [1] (0:07.85)	0:42.81 [1] (0:10.57)	0:32.24 [1] (0:10.63)	0:21.61 [1] (0:10.65)	0:10.96 [2] (0:10.96)				
Average Speed [km/h]	45.9	68.0	67.6	67.6	65.7				
Top Speed [km/h]	65.0	69.1	68.6	68.4	67.6				
Avg. Dist. to Rail [m]	5.9	2.2	0.6	1.6	2.7				
Avg. Stride Freq. [Hz]	2.2	2.5	2.5	2.5	2.4				
Avg. Stride Length [m]	5.7	7.6	7.4	7.4	7.5				





Report Created: Wed 30 November 2022 14:32 GMT+10

[] Ranking at each section and finish

-:--- No data available at this section

NA No data available



Page 2/7

Horse/Jockey Name	Desert Man
Final Rank	2
Fastest Section Time (Section)	0:07.97 (Overall)
Top Speed [km/h] (Section)	69.6 (800m)
Race State	Finished

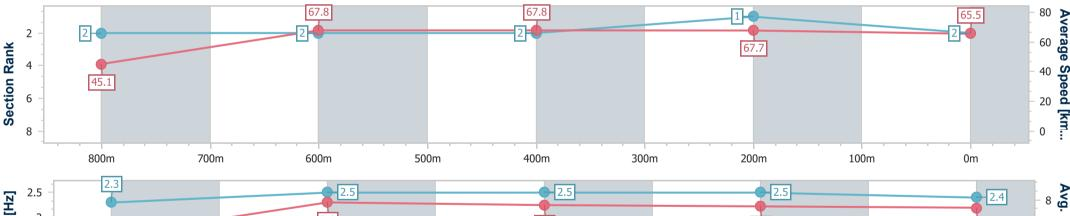
Race 2: ZAC LLOYD PREMIERSHIP APPRENTICE OF THE YEAR OPEN Handicap - 900m 30 November 2022 - 13:53

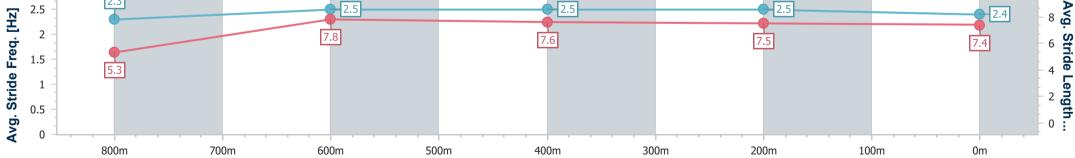


Track Rating: Good 4, Weather: Overcast, Rail Position: +1m 950m-350m +1m Cutaway True Remainder

Section	Overall	800m	600m	400m	200m				
Section Times	0:50.67 [2] (0:07.97)	0:42.70 [2] (0:10.61)	0:32.09 [2] (0:10.47)	0:21.62 [2] (0:10.62)	0:11.00 [1] (0:11.00)				
Average Speed [km/h]	45.1	67.8	67.8	67.7	65.5				
Top Speed [km/h]	66.1	69.6	69.0	68.6	67.3				
Avg. Dist. to Rail [m]	6.4	2.1	2.1	1.0	1.5				
Avg. Stride Freq. [Hz]	2.3	2.5	2.5	2.5	2.4				
Avg. Stride Length [m]	5.3	7.8	7.6	7.5	7.4				

RACING





Report Created: Wed 30 November 2022 14:32 GMT+10

[] Ranking at each section and finish

-:--- No data available at this section

NA No data available



Page 3/7

Т

Horse/Jockey Name Superare Final Rank 3		
	Horse/Jockey Name	Superare
	Final Rank	3
Fastest Section Time (Section) 0:08.16 (Overall)	Fastest Section Time (Section)	0:08.16 (Overall)
Top Speed [km/h] (Section) 69.7 (400m)	Fop Speed [km/h] (Section)	69.7 (400m)
Race State Finished	Race State	Finished

Aquis Park Gold Coast QLD Professional

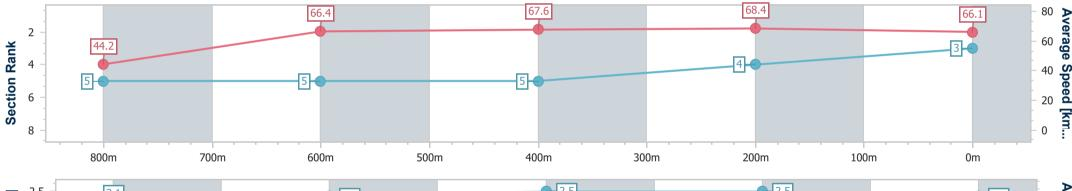
Race 2: ZAC LLOYD PREMIERSHIP APPRENTICE OF THE YEAR OPEN Handicap - 900m 30 November 2022 - 13:53

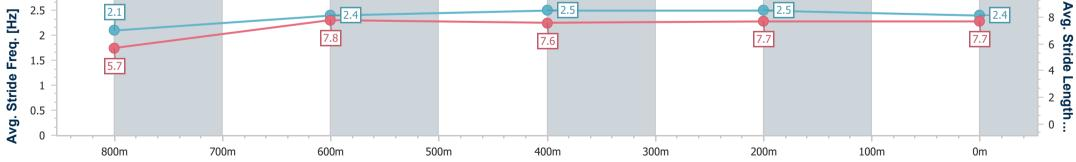


Track Rating: Good 4, Weather: Overcast, Rail Position: +1m 950m-350m +1m Cutaway True Remainder

Section	Overall	800m	600m	400m	200m				
Section Times	0:51.02 [3] (0:08.16)	0:42.86 [5] (0:10.83)	0:32.03 [5] (0:10.60)	0:21.43 [5] (0:10.54)	0:10.89 [4] (0:10.89)				
Average Speed [km/h]	44.2	66.4	67.6	68.4	66.1				
Top Speed [km/h]	63.7	69.2	68.9	69.7	68.1				
Avg. Dist. to Rail [m]	5.8	2.1	0.8	2.1	5.3				
Avg. Stride Freq. [Hz]	2.1	2.4	2.5	2.5	2.4				
Avg. Stride Length [m]	5.7	7.8	7.6	7.7	7.7				

RACING





Report Created: Wed 30 November 2022 14:32 GMT+10

[] Ranking at each section and finish

-:--- No data available at this section

NA No data available



Page 4/7

Horse/Jockey Name	Sea Raider
Final Rank	4
Fastest Section Time (Section)	0:08.07 (Overall)
Top Speed [km/h] (Section)	69.5 (800m)
Race State	Finished

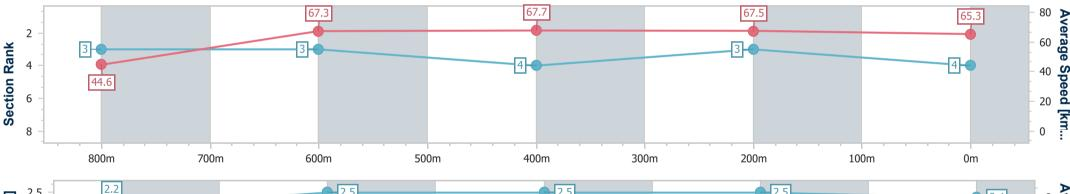
Aquis Park Gold Coast QLD Professional

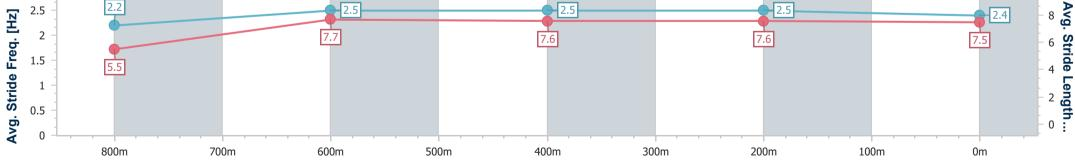
Race 2: ZAC LLOYD PREMIERSHIP APPRENTICE OF THE YEAR OPEN Handicap - 900m 30 November 2022 - 13:53



Track Rating: Good 4, Weather: Overcast, Rail Position: +1m 950m-350m +1m Cutaway True Remainder

Section	Overall	800m	600m	400m	200m				
Section Times	0:51.10 [4] (0:08.07)	0:43.03 [3] (0:10.71)	0:32.32 [3] (0:10.61)	0:21.71 [4] (0:10.68)	0:11.03 [3] (0:11.03)				
Average Speed [km/h]	44.6	67.3	67.7	67.5	65.3				
Top Speed [km/h]	63.8	69.5	69.4	68.3	67.7				
Avg. Dist. to Rail [m]	4.6	2.1	0.2	1.7	3.7				
Avg. Stride Freq. [Hz]	2.2	2.5	2.5	2.5	2.4				
Avg. Stride Length [m]	5.5	7.7	7.6	7.6	7.5				





Report Created: Wed 30 November 2022 14:32 GMT+10

[] Ranking at each section and finish

No data available at this section $\{a_i^*\}_{i=1,\dots,n-1}$

No data available NA



Page 5/7

Horse/Jockey Name	Princess Lunar
Final Rank	5
Fastest Section Time (Section)	0:08.40 (Overall)
Top Speed [km/h] (Section)	69.6 (400m)
Race State	Finished

Race 2: ZAC LLOYD PREMIERSHIP APPRENTICE OF THE YEAR OPEN Handicap - 900m 30 November 2022 - 13:53



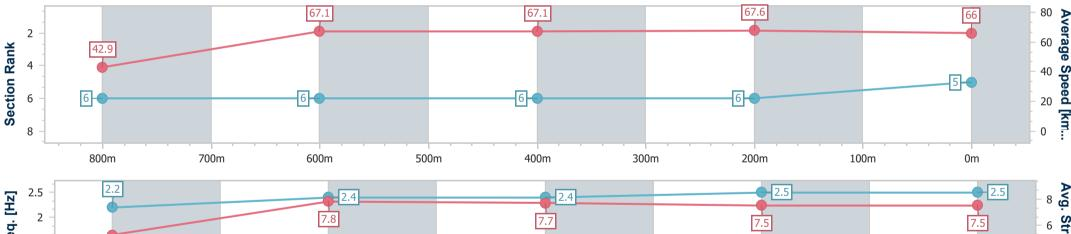
Page 6/7

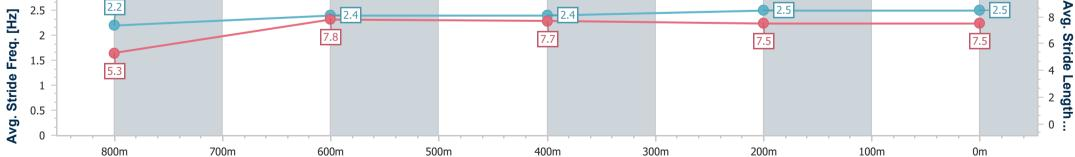
TRIPLESDATA

Track Rating: Good 4, Weather: Overcast, Rail Position: +1m 950m-350m +1m Cutaway True Remainder

data processed by

Section	Overall	800m	600m	400m	200m				
Section Times	0:51.18 [5] (0:08.40)	0:42.78 [6] (0:10.69)	0:32.09 [6] (0:10.52)	0:21.57 [6] (0:10.65)	0:10.92 [6] (0:10.92)				
Average Speed [km/h]	42.9	67.1	67.1	67.6	66.0				
Top Speed [km/h]	65.3	68.8	68.9	69.6	67.5				
Avg. Dist. to Rail [m]	3.4	1.9	3.3	2.0	0.9				
Avg. Stride Freq. [Hz]	2.2	2.4	2.4	2.5	2.5				
Avg. Stride Length [m]	5.3	7.8	7.7	7.5	7.5				





Report Created: Wed 30 November 2022 14:32 GMT+10

[] Ranking at each section and finish

-:--- No data available at this section

NA No data available

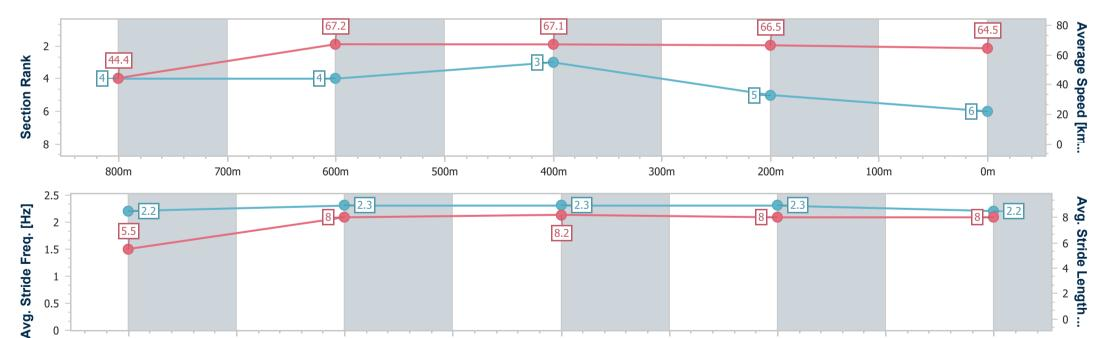
Horse/Jockey Name	Bold Warrior
Final Rank	6
Fastest Section Time (Section)	0:08.09 (Overall)
Top Speed [km/h] (Section)	69.5 (800m)
Race State	Finished

Race 2: ZAC LLOYD PREMIERSHIP APPRENTICE OF THE YEAR OPEN Handicap - 900m 30 November 2022 - 13:53



Track Rating: Good 4, Weather: Overcast, Rail Position: +1m 950m-350m +1m Cutaway True Remainder

Section	Overall	800m	600m	400m	200m				
Section Times	0:51.35 [6] (0:08.09)	0:43.26 [4] (0:10.69)	0:32.57 [4] (0:10.57)	0:22.00 [3] (0:10.83)	0:11.17 [5] (0:11.17)				
Average Speed [km/h]	44.4	67.2	67.1	66.5	64.5				
Top Speed [km/h]	63.3	69.5	68.5	67.7	66.5				
Avg. Dist. to Rail [m]	2.3	1.4	2.4	0.8	2.6				
Avg. Stride Freq. [Hz]	2.2	2.3	2.3	2.3	2.2				
Avg. Stride Length [m]	5.5	8.0	8.2	8.0	8.0				



400m

300m

200m

Report Created: Wed 30 November 2022 14:32 GMT+10

700m

600m

500m

[] Ranking at each section and finish

800m

No data available at this section $\{a_i^*\}_{i=1,\dots,n-1}$

No data available NA

0



0m

100m

Page 7/7