

Race 5: CSR GYPROCK Class 5 Handicap - 1100m

10 December 2022 - 14:49



Track Rating: Good 4, Weather: Overcast, Rail Position: +3m1800-350m +3mC/way

| Sectio Field | | 3 | | | | Overall 1:03.84 (0:08.55) | 1000m 0:55.29 (0:10.96) | 800m 0:44.33 (0:10.81) | 600m 0:33.52 (0:10.85) | 400m 0:22.67 (0:11.16) | 200m 0:11.51 (0:11.51) | | Last 600m 0:33.52 | |
|-----------------|-----|------------------|---------|---------------------|--------------------|---------------------------------|-------------------------------|------------------------------|------------------------------|------------------------------|------------------------------|---------|----------------------|---------------------------|
| Rank | TAE | Horse/Jockey | Barrier | Top Speed [km/h] | Fastest Section | | | | | | | Margin | | Distance Travelled [m] |
| 1 | 3 | AVOLONTE | 2 | 68.7 | 0:08.79 | 1:03.84 [1] | 0:55.05 [6] | 0:44.06 [4] | 0:33.18 [5] | 0:22.38 [4] | 0:11.31 [4] | 1:03.84 | 0:33.18 | |
| | | Justin Huxtable | | 1000m | Overall | (0:08.79) | (0:10.99) | (0:10.88) | (0:10.80) | (0:11.07) | (0:11.31) | | | |
| 2 | 5 | WUDDACUDDASHUDDA | 5 | 68.5 | 0:08.55 | 1:03.86 [2] | 0:55.31 [1] | 0:44.35 [1] | 0:33.48 [1] | 0:22.62 [1] | 0:11.53 [2] | 0.1L | 0:33.48 | +0 |
| | | Luke Dittman | | 600m | Overall | (0:08.55) | (0:10.96) | (0:10.87) | (0:10.86) | (0:11.09) | (0:11.53) | | | |
| 3 | 4 | THE KEWESS | 1 | 67.5 | 0:08.72 | 1:03.89 [3] | 0:55.17 [5] | 0:44.01 [5] | 0:33.29 [3] | 0:22.46 [3] | 0:11.49 [1] | 0.3L | 0:33.29 | -7 |
| | | Robbie Fradd | | 800m | Overall | (0:08.72) | (0:11.16) | (0:10.72) | (0:10.83) | (0:10.97) | (0:11.49) | | | |
| 4 | 2 | WRITTLE | 6 | 67.7 | 0:08.62 | 1:04.32 [4] | 0:55.70 [3] | 0:44.63 [3] | 0:33.81 [4] | 0:22.96 [5] | 0:11.90 [3] | 2.6L | 0:33.81 | -2 |
| | | Ryan Wiggins | | 800m | Overall | (0:08.62) | (0:11.07) | (0:10.82) | (0:10.85) | (0:11.06) | (0:11.90) | | | |
| 5 | 1 | SIESTA KEY | 4 | 67.9 | 0:08.57 | 1:04.42 [5] | 0:55.85 [2] | 0:44.83 [2] | 0:34.10 [2] | 0:23.25 [2] | 0:12.02 [5] | 3.1L | 0:34.10 | -9 |
| | | Anthony Allen | | 800m | Overall | (0:08.57) | (0:11.02) | (0:10.73) | (0:10.85) | (0:11.23) | (0:12.02) | | | |
| 6 | 8 | ALL STARS | 8 | 68.0 | 0:08.71 | 1:04.48 [6] | 0:55.77 [4] | 0:44.54 [6] | 0:33.73 [6] | 0:22.75 [6] | 0:11.60 [7] | 3.3L | 0:33.73 | +0 |
| | | Corey Bayliss | | 800m | Overall | (0:08.71) | (0:11.23) | (0:10.81) | (0:10.98) | (0:11.15) | (0:11.60) | | | |
| 7 | 6 | CABSAV | 7 | 68.0 | 0:08.81 | 1:04.57 [7] | 0:55.76 [8] | 0:44.55 [7] | 0:33.80 [7] | 0:22.95 [7] | 0:11.73 [8] | 3.8L | 0:33.80 | -4 |
| | | Micheal Hellyer | | 800m | Overall | (0:08.81) | (0:11.21) | (0:10.75) | (0:10.85) | (0:11.22) | (0:11.73) | | | |
| 8 | 7 | PALAZZO SPIRIT | 9 | 68.0 | 0:08.83 | 1:04.70 [8] | 0:55.87 [7] | 0:44.59 [8] | 0:33.67 [8] | 0:22.84 [8] | 0:11.89 [6] | 4.6L | 0:33.67 | +0 |
| | | Lani Allen | | 800m | Overall | (0:08.83) | (0:11.28) | (0:10.92) | (0:10.83) | (0:10.95) | (0:11.89) | | | |

Scratched: Bumrah (#9)

Report Created: Sat 10 December 2022 17:52 GMT (Note: Timing is based on position data)

- [] Ranking at each section and finish
- -:--- No data available at this section

NA No data available

SCN Saddle cloth number

DNF Did not finish

DNT Did not track



Page 1/9

| Horse/Jockey Name | Avolonte | | | | | | |
|--------------------------------|-------------------|--|--|--|--|--|--|
| Final Rank | 1 | | | | | | |
| Fastest Section Time (Section) | 0:08.79 (Overall) | | | | | | |
| Top Speed [km/h] (Section) | 68.7 (1000m) | | | | | | |
| Race State | Finished | | | | | | |

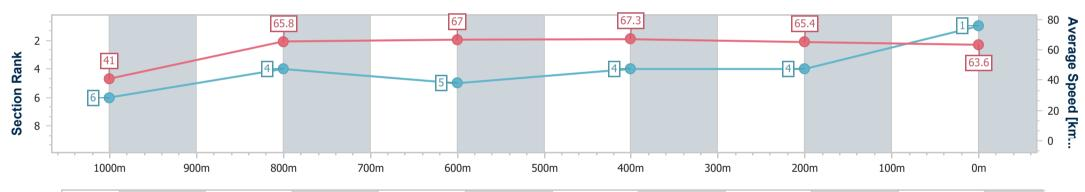
Race 5: CSR GYPROCK Class 5 Handicap - 1100m 10 December 2022 - 14:49

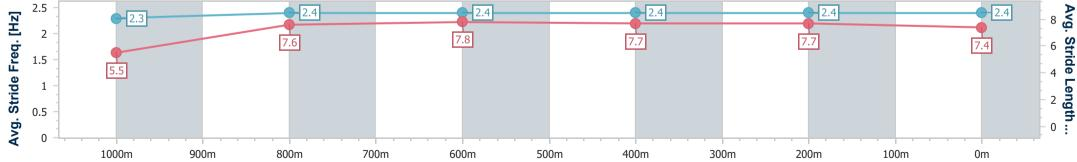


Track Rating: Good 4, Weather: Overcast, Rail Position: +3m1800-350m +3mC/way

| Section | Overall | 1000m | 800m | 600m | 400m | 200m | | | | |
|------------------------|--------------------------|--------------------------|--------------------------|--------------------------|--------------------------|--------------------------|--|--|--|--|
| Section Times | 1:03.84 [1] (0:08.79) | 0:55.05 [6] (0:10.99) | 0:44.06 [4] (0:10.88) | 0:33.18 [5] (0:10.80) | 0:22.38 [4] (0:11.07) | 0:11.31 [4] (0:11.31) | | | | |
| Average Speed [km/h] | 41.0 | 65.8 | 67.0 | 67.3 | 65.4 | 63.6 | | | | |
| Top Speed [km/h] | 63.2 | 68.7 | 67.6 | 68.7 | 67.1 | 65.7 | | | | |
| Avg. Dist. to Rail [m] | 2.5 | 0.9 | 2.9 | 2.0 | 6.6 | 10.6 | | | | |
| Avg. Stride Freq. [Hz] | 2.3 | 2.4 | 2.4 | 2.4 | 2.4 | 2.4 | | | | |
| Avg. Stride Length [m] | 5.5 | 7.6 | 7.8 | 7.7 | 7.7 | 7.4 | | | | |

RACING





Report Created: Sat 10 December 2022 17:52 GMT+10

[] Ranking at each section and finish

-:--- No data available at this section

NA No data available



Page 2/9

| Wuddacuddashudda |
|-------------------|
| 2 |
| 0:08.55 (Overall) |
| 68.5 (600m) |
| Finished |
| |

Race 5: CSR GYPROCK Class 5 Handicap - 1100m 10 December 2022 - 14:49



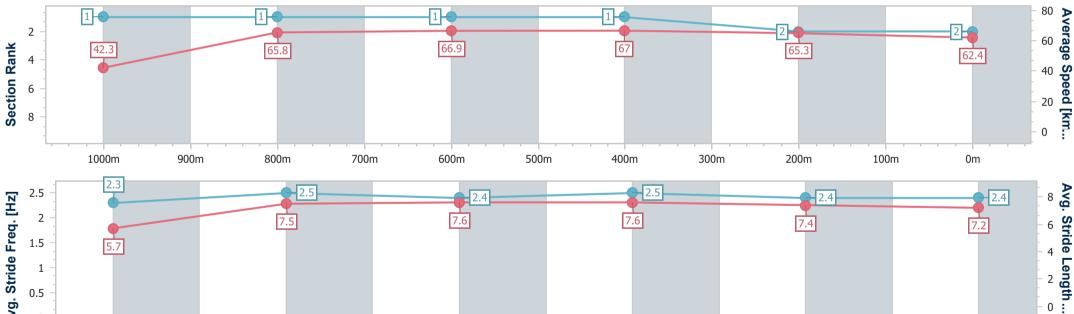
Page 3/9

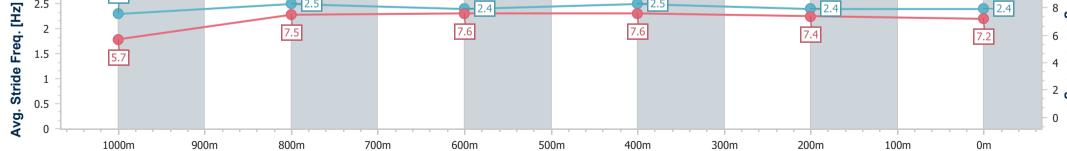
TRIPLESDATA

Track Rating: Good 4, Weather: Overcast, Rail Position: +3m1800-350m +3mC/way

data processed by

| Section | Overall | 1000m | 800m | 600m | 400m | 200m | | | | |
|------------------------|--------------------------|--------------------------|--------------------------|--------------------------|--------------------------|--------------------------|--|--|--|--|
| Section Times | 1:03.86 [2] (0:08.55) | 0:55.31 [1] (0:10.96) | 0:44.35 [1] (0:10.87) | 0:33.48 [1] (0:10.86) | 0:22.62 [1] (0:11.09) | 0:11.53 [2] (0:11.53) | | | | |
| Average Speed [km/h] | 42.3 | 65.8 | 66.9 | 67.0 | 65.3 | 62.4 | | | | |
| Top Speed [km/h] | 63.4 | 67.8 | 68.1 | 68.5 | 66.5 | 64.8 | | | | |
| Avg. Dist. to Rail [m] | 4.7 | 0.8 | 2.4 | 2.2 | 6.7 | 10.7 | | | | |
| Avg. Stride Freq. [Hz] | 2.3 | 2.5 | 2.4 | 2.5 | 2.4 | 2.4 | | | | |
| Avg. Stride Length [m] | 5.7 | 7.5 | 7.6 | 7.6 | 7.4 | 7.2 | | | | |





Report Created: Sat 10 December 2022 17:52 GMT+10

[] Ranking at each section and finish

No data available at this section $\{a_i^*\}_{i=1,\dots,n-1}$

No data available NA

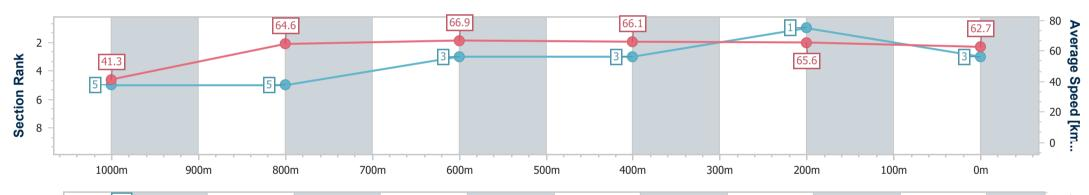
| Horse/Jockey Name | The Kewess |
|--------------------------------|-------------------|
| Final Rank | 3 |
| Fastest Section Time (Section) | 0:08.72 (Overall) |
| Top Speed [km/h] (Section) | 67.5 (800m) |
| Race State | Finished |

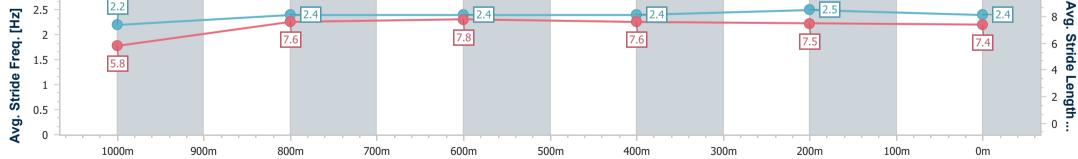
Race 5: CSR GYPROCK Class 5 Handicap - 1100m 10 December 2022 - 14:49



Track Rating: Good 4, Weather: Overcast, Rail Position: +3m1800-350m +3mC/way

| Section | Overall | 1000m | 800m | 600m | 400m | 200m | | | | |
|------------------------|--------------------------|--------------------------|--------------------------|--------------------------|--------------------------|--------------------------|--|--|--|--|
| Section Times | 1:03.89 [3] (0:08.72) | 0:55.17 [5] (0:11.16) | 0:44.01 [5] (0:10.72) | 0:33.29 [3] (0:10.83) | 0:22.46 [3] (0:10.97) | 0:11.49 [1] (0:11.49) | | | | |
| Average Speed [km/h] | 41.3 | 64.6 | 66.9 | 66.1 | 65.6 | 62.7 | | | | |
| Top Speed [km/h] | 63.8 | 66.7 | 67.5 | 67.2 | 66.3 | 65.1 | | | | |
| Avg. Dist. to Rail [m] | 2.2 | 0.3 | 0.7 | 1.0 | 3.5 | 7.5 | | | | |
| Avg. Stride Freq. [Hz] | 2.2 | 2.4 | 2.4 | 2.4 | 2.5 | 2.4 | | | | |
| Avg. Stride Length [m] | 5.8 | 7.6 | 7.8 | 7.6 | 7.5 | 7.4 | | | | |





Report Created: Sat 10 December 2022 17:52 GMT+10

[] Ranking at each section and finish

-:--- No data available at this section

NA No data available



Page 4/9

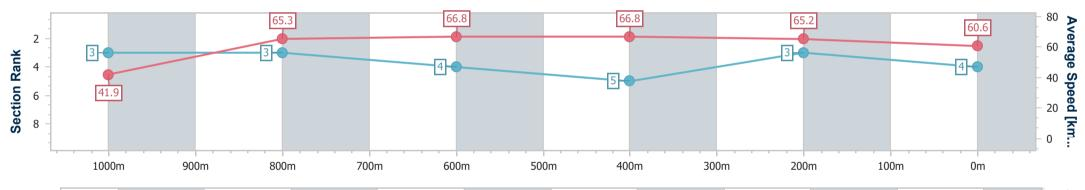
| Horse/Jockey Name | Writtle | | | | | | |
|--------------------------------|-------------------|--|--|--|--|--|--|
| Final Rank | 4 | | | | | | |
| Fastest Section Time (Section) | 0:08.62 (Overall) | | | | | | |
| Top Speed [km/h] (Section) | 67.7 (800m) | | | | | | |
| Race State | Finished | | | | | | |

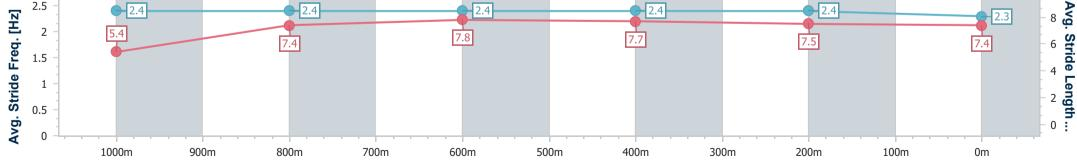
Race 5: CSR GYPROCK Class 5 Handicap - 1100m 10 December 2022 - 14:49



Track Rating: Good 4, Weather: Overcast, Rail Position: +3m1800-350m +3mC/way

| Section | Overall | 1000m | 800m | 600m | 400m | 200m | | | | |
|------------------------|--------------------------|--------------------------|--------------------------|--------------------------|--------------------------|--------------------------|--|--|--|--|
| Section Times | 1:04.32 [4] (0:08.62) | 0:55.70 [3] (0:11.07) | 0:44.63 [3] (0:10.82) | 0:33.81 [4] (0:10.85) | 0:22.96 [5] (0:11.06) | 0:11.90 [3] (0:11.90) | | | | |
| Average Speed [km/h] | 41.9 | 65.3 | 66.8 | 66.8 | 65.2 | 60.6 | | | | |
| Top Speed [km/h] | 64.4 | 67.6 | 67.7 | 67.4 | 66.3 | 64.8 | | | | |
| Avg. Dist. to Rail [m] | 5.8 | 0.7 | 1.1 | 1.2 | 6.2 | 11.7 | | | | |
| Avg. Stride Freq. [Hz] | 2.4 | 2.4 | 2.4 | 2.4 | 2.4 | 2.3 | | | | |
| Avg. Stride Length [m] | 5.4 | 7.4 | 7.8 | 7.7 | 7.5 | 7.4 | | | | |





Report Created: Sat 10 December 2022 17:52 GMT+10

[] Ranking at each section and finish

-:--- No data available at this section

NA No data available



Page 5/9

| Horse/Jockey Name | Siesta Key |
|--------------------------------|-------------------|
| Final Rank | 5 |
| Fastest Section Time (Section) | 0:08.57 (Overall) |
| Top Speed [km/h] (Section) | 67.9 (800m) |
| Race State | Finished |

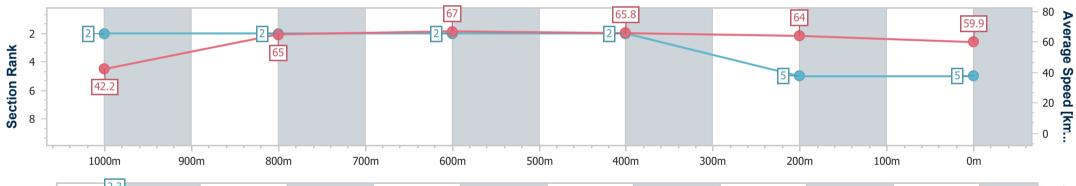
Race 5: CSR GYPROCK Class 5 Handicap - 1100m 10 December 2022 - 14:49

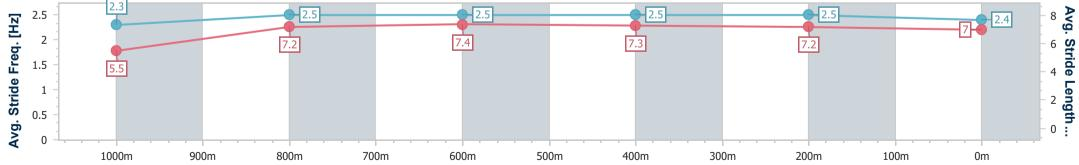


Track Rating: Good 4, Weather: Overcast, Rail Position: +3m1800-350m +3mC/way

| Section | Overall | 1000m | 800m | 600m | 400m | 200m | | | |
|------------------------|--------------------------|--------------------------|--------------------------|--------------------------|--------------------------|--------------------------|--|--|--|
| Section Times | 1:04.42 [5] (0:08.57) | 0:55.85 [2] (0:11.02) | 0:44.83 [2] (0:10.73) | 0:34.10 [2] (0:10.85) | 0:23.25 [2] (0:11.23) | 0:12.02 [5] (0:12.02) | | | |
| Average Speed [km/h] | 42.2 | 65.0 | 67.0 | 65.8 | 64.0 | 59.9 | | | |
| Top Speed [km/h] | 62.5 | 65.5 | 67.9 | 66.1 | 65.6 | 61.5 | | | |
| Avg. Dist. to Rail [m] | 3.5 | 0.7 | 0.4 | 1.5 | 3.4 | 7.8 | | | |
| Avg. Stride Freq. [Hz] | 2.3 | 2.5 | 2.5 | 2.5 | 2.5 | 2.4 | | | |
| Avg. Stride Length [m] | 5.5 | 7.2 | 7.4 | 7.3 | 7.2 | 7.0 | | | |

RACING





Report Created: Sat 10 December 2022 17:52 GMT+10

[] Ranking at each section and finish

-:--- No data available at this section

NA No data available



Page 6/9

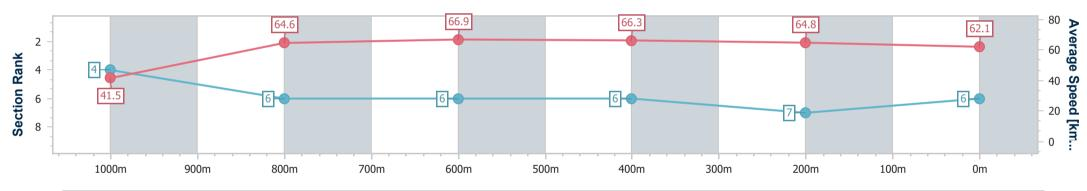
| Horse/Jockey Name | All Stars |
|--------------------------------|-------------------|
| Final Rank | 6 |
| Fastest Section Time (Section) | 0:08.71 (Overall) |
| Top Speed [km/h] (Section) | 68.0 (800m) |
| Race State | Finished |

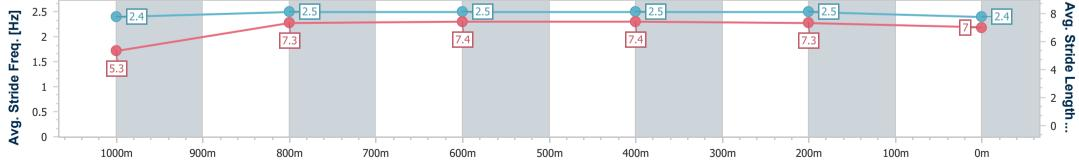
Race 5: CSR GYPROCK Class 5 Handicap - 1100m 10 December 2022 - 14:49



Track Rating: Good 4, Weather: Overcast, Rail Position: +3m1800-350m +3mC/way

| Section | Overall | 1000m | 800m | 600m | 400m | 200m | | | | |
|------------------------|--------------------------|--------------------------|--------------------------|--------------------------|--------------------------|--------------------------|--|--|--|--|
| Section Times | 1:04.48 [6] (0:08.71) | 0:55.77 [4] (0:11.23) | 0:44.54 [6] (0:10.81) | 0:33.73 [6] (0:10.98) | 0:22.75 [6] (0:11.15) | 0:11.60 [7] (0:11.60) | | | | |
| Average Speed [km/h] | 41.5 | 64.6 | 66.9 | 66.3 | 64.8 | 62.1 | | | | |
| Top Speed [km/h] | 62.0 | 66.6 | 68.0 | 67.4 | 65.7 | 64.4 | | | | |
| Avg. Dist. to Rail [m] | 7.5 | 1.4 | 1.2 | 2.1 | 6.7 | 10.0 | | | | |
| Avg. Stride Freq. [Hz] | 2.4 | 2.5 | 2.5 | 2.5 | 2.5 | 2.4 | | | | |
| Avg. Stride Length [m] | 5.3 | 7.3 | 7.4 | 7.4 | 7.3 | 7.0 | | | | |





Report Created: Sat 10 December 2022 17:52 GMT+10

[] Ranking at each section and finish

-:--- No data available at this section

NA No data available



Page 7/9

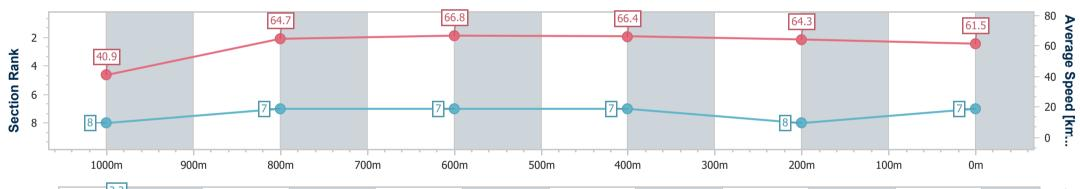
| Horse/Jockey Name | Cabsav |
|--------------------------------|-------------------|
| Final Rank | 7 |
| Fastest Section Time (Section) | 0:08.81 (Overall) |
| Top Speed [km/h] (Section) | 68.0 (800m) |
| Race State | Finished |

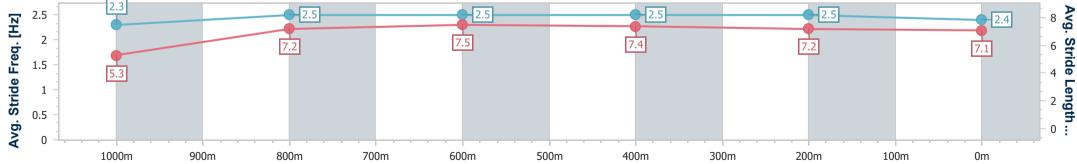
Race 5: CSR GYPROCK Class 5 Handicap - 1100m 10 December 2022 - 14:49



Track Rating: Good 4, Weather: Overcast, Rail Position: +3m1800-350m +3mC/way

| Section | Overall | 1000m | 800m | 600m | 400m | 200m | | | | |
|------------------------|--------------------------|--------------------------|--------------------------|--------------------------|--------------------------|--------------------------|--|--|--|--|
| Section Times | 1:04.57 [7] (0:08.81) | 0:55.76 [8] (0:11.21) | 0:44.55 [7] (0:10.75) | 0:33.80 [7] (0:10.85) | 0:22.95 [7] (0:11.22) | 0:11.73 [8] (0:11.73) | | | | |
| Average Speed [km/h] | 40.9 | 64.7 | 66.8 | 66.4 | 64.3 | 61.5 | | | | |
| Top Speed [km/h] | 64.9 | 66.5 | 68.0 | 67.9 | 66.2 | 64.7 | | | | |
| Avg. Dist. to Rail [m] | 6.6 | 1.4 | 0.3 | 0.3 | 4.9 | 7.6 | | | | |
| Avg. Stride Freq. [Hz] | 2.3 | 2.5 | 2.5 | 2.5 | 2.5 | 2.4 | | | | |
| Avg. Stride Length [m] | 5.3 | 7.2 | 7.5 | 7.4 | 7.2 | 7.1 | | | | |





Report Created: Sat 10 December 2022 17:52 GMT+10

[] Ranking at each section and finish

-:--- No data available at this section

NA No data available



Page 8/9

| Horse/Jockey Name | Palazzo Spirit |
|--------------------------------|-------------------|
| Final Rank | 8 |
| Fastest Section Time (Section) | 0:08.83 (Overall) |
| Top Speed [km/h] (Section) | 68.0 (800m) |
| Race State | Finished |

Race 5: CSR GYPROCK Class 5 Handicap - 1100m 10 December 2022 - 14:49



Page 9/9

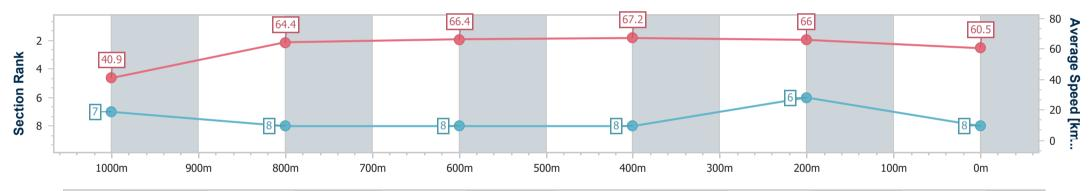
TRIPLESDATA

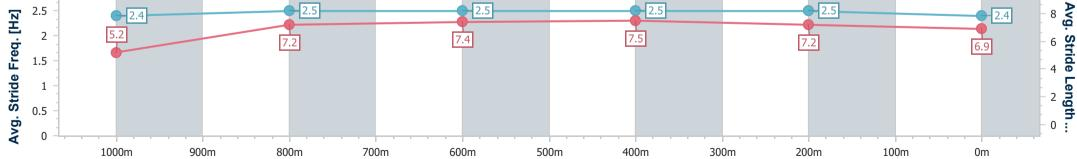
Track Rating: Good 4, Weather: Overcast, Rail Position: +3m1800-350m +3mC/way

data processed by

(1)

| Section | Overall | 1000m | 800m | 600m | 400m | 200m | | | | |
|------------------------|--------------------------|--------------------------|--------------------------|--------------------------|--------------------------|--------------------------|--|--|--|--|
| Section Times | 1:04.70 [8] (0:08.83) | 0:55.87 [7] (0:11.28) | 0:44.59 [8] (0:10.92) | 0:33.67 [8] (0:10.83) | 0:22.84 [8] (0:10.95) | 0:11.89 [6] (0:11.89) | | | | |
| Average Speed [km/h] | 40.9 | 64.4 | 66.4 | 67.2 | 66.0 | 60.5 | | | | |
| Top Speed [km/h] | 62.2 | 65.9 | 68.0 | 68.0 | 67.2 | 64.4 | | | | |
| Avg. Dist. to Rail [m] | 8.3 | 1.7 | 2.4 | 1.8 | 6.9 | 11.2 | | | | |
| Avg. Stride Freq. [Hz] | 2.4 | 2.5 | 2.5 | 2.5 | 2.5 | 2.4 | | | | |
| Avg. Stride Length [m] | 5.2 | 7.2 | 7.4 | 7.5 | 7.2 | 6.9 | | | | |





Report Created: Sat 10 December 2022 17:52 GMT+10

[] Ranking at each section and finish

-:--- No data available at this section

NA No data available