

# Race 2: WISHLIST RATINGS BAND 0 - 58 Handicap - 1200m



06 January 2023 - 18:08

Track Rating: Good 4, Weather: Fine, Rail Position: +5m Entire Course

Section Field		3				Overall 1:12.29 (0:13.70)	1000m 0:58.59 (0:11.34)	800m 0:47.25 (0:12.06)	600m 0:35.19 (0:12.05)	400m 0:23.14 (0:11.47)	200m 0:11.67 (0:11.67)		Last 600m 0:35.19	
Rank	TAB	B Horse/Jockey	Barrier	Top Speed [km/h]	Fastest Section							Margin		Distance Travelled [m]
1	10	MISS WALLFLOWER	10	66.3	0:11.10	1:12.29 [1]	0:57.94 [7]	0:46.53 [7]	0:34.48 [7]	0:22.77 [5]	0:11.67 [1]	1:12.29	0:34.48	
		Sean Cormack		400m	400m	(0:14.35)	(0:11.41)	(0:12.05)	(0:11.71)	(0:11.10)	(0:11.67)			
2	4	SMASHINGPLATES	9	67.5	0:11.43	1:12.42 [2]	0:58.72 [1]	0:47.29 [2]	0:35.32 [2]	0:23.27 [2]	0:11.79 [2]	0.13L	0:35.32	-6
		Tiffani Brooker		1000m	1000m	(0:13.70)	(0:11.43)	(0:11.97)	(0:12.05)	(0:11.48)	(0:11.79)			
3	1	TIME TO TESTIFY	1	64.5	0:11.41	1:12.83 [3]	0:58.68 [6]	0:47.27 [5]	0:35.32 [4]	0:23.26 [6]	0:11.76 [7]	0.54L	0:35.32	-3
		Matthew Powell		1000m	1000m	(0:14.15)	(0:11.41)	(0:11.95)	(0:12.06)	(0:11.50)	(0:11.76)			
4	11	CLAUDIUS	3	65.1	0:11.31	1:12.83 [4]	0:58.33 [8]	0:47.02 [8]	0:35.05 [8]	0:23.17 [8]	0:11.84 [8]	0.54L	0:35.05	-8
		Georgina Cartwright		1000m	1000m	(0:14.50)	(0:11.31)	(0:11.97)	(0:11.88)	(0:11.33)	(0:11.84)			
5	12	ZATTASTAR	2	65.3	0:11.27	1:12.87 [5]	0:58.86 [5]	0:47.31 [6]	0:35.18 [6]	0:23.33 [7]	0:12.06 [4]	0.58L	0:35.18	+0
		Samantha Collett		400m	400m	(0:14.01)	(0:11.55)	(0:12.13)	(0:11.85)	(0:11.27)	(0:12.06)			
6	7	CAPITAL GIRL	14	65.4	0:11.23	1:12.98 [6]	0:58.11 [10]	0:46.56 [10]	0:34.95 [9]	0:23.06 [9]	0:11.83 [9]	0.69L	0:34.95	+2
		Adin Thompson		1000m	400m	(0:14.87)	(0:11.55)	(0:11.61)	(0:11.89)	(0:11.23)	(0:11.83)			
7	6	ZOUVALU	11	66.6	0:11.18	1:13.08 [7]	0:59.22 [3]	0:48.04 [1]	0:35.96 [1]	0:23.87 [1]	0:12.28 [3]	0.79L	0:35.96	+3
		Ben Thompson		1000m	1000m	(0:13.86)	(0:11.18)	(0:12.08)	(0:12.09)	(0:11.59)	(0:12.28)			
8	3	NORTHERN MELODY	7	64.7	0:11.57	1:13.31 [8]	0:59.39 [4]	0:47.82 [4]	0:35.70 [5]	0:23.99 [3]	0:12.33 [5]	1.02L	0:35.70	-4
		James Orman		1000m	1000m	(0:13.92)	(0:11.57)	(0:12.12)	(0:11.71)	(0:11.66)	(0:12.33)			
9	14	KALLIE	5	65.3	0:11.57	1:13.34 [9]	0:59.50 [2]	0:47.93 [3]	0:35.98 [3]	0:24.00 [4]	0:12.33 [6]	1.05L	0:35.98	-5
		Melea Castle		1000m	1000m	(0:13.84)	(0:11.57)	(0:11.95)	(0:11.98)	(0:11.67)	(0:12.33)			
10	8	PRETTY FLASH	4	64.9	0:11.32	1:13.61 [10]	0:58.98 [9]	0:47.37 [9]	0:35.56 [10]	0:23.55 [10]	0:12.23 [10]	1.32L	0:35.56	+1
		Kyle Wilson-Taylor		400m	400m	(0:14.63)	(0:11.61)	(0:11.81)	(0:12.01)	(0:11.32)	(0:12.23)			

Scratched: Fire Kirin (#2), Thunder Moon (#5), That's A Miracle (#9), Devillain (#13)

Report Created: Fri 6 January 2023 18:22 GMT+10 (Note: Timing is based on position data)

[] Ranking at each section and finish .:-..- No data available at this section

NA No data available

SCN Saddle cloth number
DNF Did not finish

**DNT** Did not finish



Page 1/11



Horse/Jockey Name	Miss Wallflower
Final Rank	1
Fastest Section Time (Section)	0:11.10 (400m)
Top Speed [km/h] (Section)	66.3 (400m)
Race State	Finished



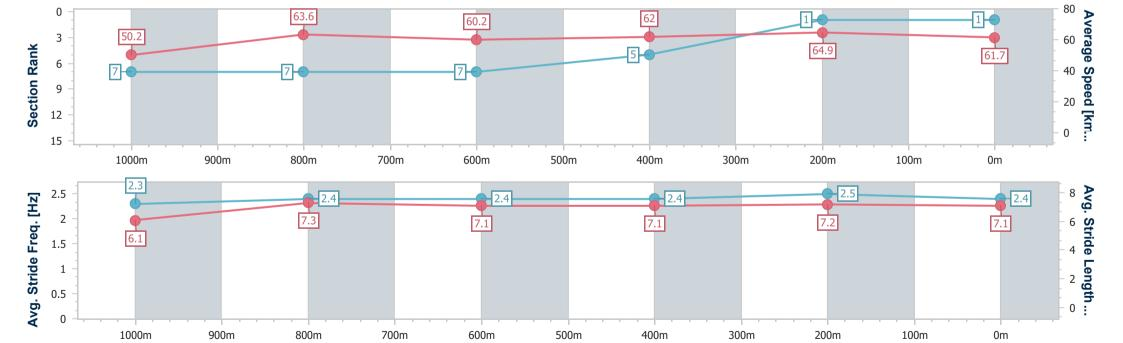
Race 2: WISHLIST RATINGS BAND 0 - 58 Handicap - 1200m



06 January 2023 - 18:08

Track Rating: Good 4, Weather: Fine, Rail Position: +5m Entire

Section	Overall	1000m	800m	600m	400m	200m
Section Times	1:12.29 [1] (0:14.35)	0:57.94 [7] (0:11.41)	0:46.53 [7] (0:12.05)	0:34.48 [7] (0:11.71)	0:22.77 [5] (0:11.10)	0:11.67 [1] (0:11.67)
Average Speed [km/h]	50.2	63.6	60.2	62.0	64.9	61.7
Top Speed [km/h]	64.3	64.6	62.5	65.2	66.3	63.6
Avg. Dist. to Rail [m]	6.6	2.8	1.3	1.4	5.7	4.7
Avg. Stride Freq. [Hz]	2.3	2.4	2.4	2.4	2.5	2.4
Avg. Stride Length [m]	6.1	7.3	7.1	7.1	7.2	7.1



Report Created: Fri 6 January 2023 18:22 GMT+10

[] Ranking at each section and finish

-:--- No data available at this section

NA No data available



Page 2/11



Horse/Jockey Name	Smashingplates
Final Rank	2
Fastest Section Time (Section)	0:11.43 (1000m)
Top Speed [km/h] (Section)	67.5 (1000m)
Race State	Finished



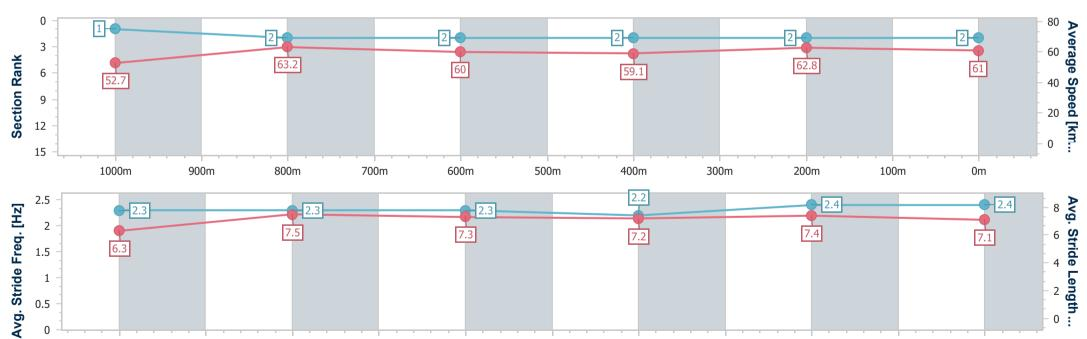
Race 2: WISHLIST RATINGS BAND 0 - 58 Handicap - 1200m



06 January 2023 - 18:08

Track Rating: Good 4, Weather: Fine, Rail Position: +5m Entire

	Section	Overall	1000m	800m	600m	400m	200m
	Section Times	1:12.42 [2] (0:13.70)	0:58.72 [1] (0:11.43)	0:47.29 [2] (0:11.97)	0:35.32 [2] (0:12.05)	0:23.27 [2] (0:11.48)	0:11.79 [2] (0:11.79)
A	Average Speed [km/h]	52.7	63.2	60.0	59.1	62.8	61.0
	Top Speed [km/h]	67.1	67.5	62.8	60.4	64.3	63.8
	Avg. Dist. to Rail [m]	6.3	1.9	0.4	1.6	1.0	0.4
	Avg. Stride Freq. [Hz]	2.3	2.3	2.3	2.2	2.4	2.4
A	Nvg. Stride Length [m]	6.3	7.5	7.3	7.2	7.4	7.1



500m

400m

300m

200m

Report Created: Fri 6 January 2023 18:22 GMT+10

900m

800m

700m

600m

Ranking at each section and finish []

No data available at this section -0----

1000m

NA No data available

0



0m



Horse/Jockey Name	Time To Testify
Final Rank	3
Fastest Section Time (Section)	0:11.41 (1000m)
Top Speed [km/h] (Section)	64.5 (1000m)
Race State	Finished



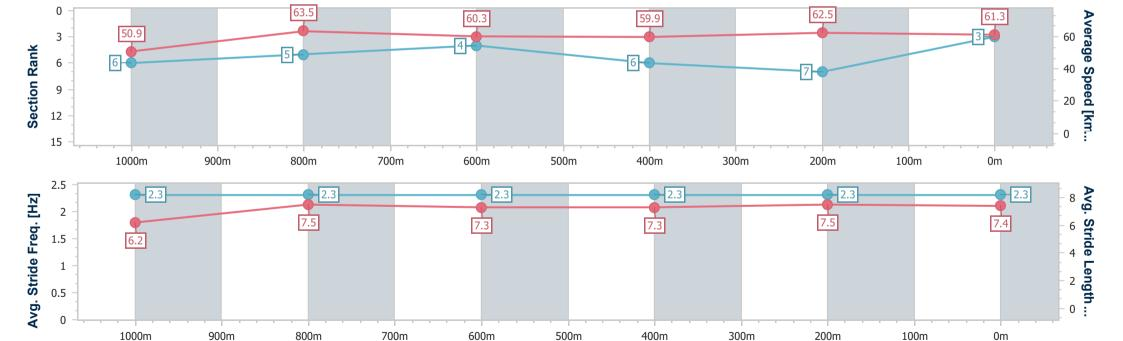
Race 2: WISHLIST RATINGS BAND 0 - 58 Handicap - 1200m



06 January 2023 - 18:08

Track Rating: Good 4, Weather: Fine, Rail Position: +5m Entire

Section	Overall	1000m	800m	600m	400m	200m			
Section Times	1:12.83 [3] (0:14.15)	0:58.68 [6] (0:11.41)	0:47.27 [5] (0:11.95)	0:35.32 [4] (0:12.06)	0:23.26 [6] (0:11.50)	0:11.76 [7] (0:11.76)			
Average Speed [km/h]	50.9	63.5	60.3	59.9	62.5	61.3			
Top Speed [km/h]	63.9	64.5	61.5	61.6	63.8	62.8			
Avg. Dist. to Rail [m]	2.4	1.5	0.6	0.3	2.2	5.6			
Avg. Stride Freq. [Hz]	2.3	2.3	2.3	2.3	2.3	2.3			
Avg. Stride Length [m]	6.2	7.5	7.3	7.3	7.5	7.4			



Report Created: Fri 6 January 2023 18:22 GMT+10

[] Ranking at each section and finish

-:--- No data available at this section

NA No data available



Page 4/11



Horse/Jockey Name	Claudius
Final Rank	4
Fastest Section Time (Section)	0:11.31 (1000m)
Top Speed [km/h] (Section)	65.1 (1000m)
Race State	Finished

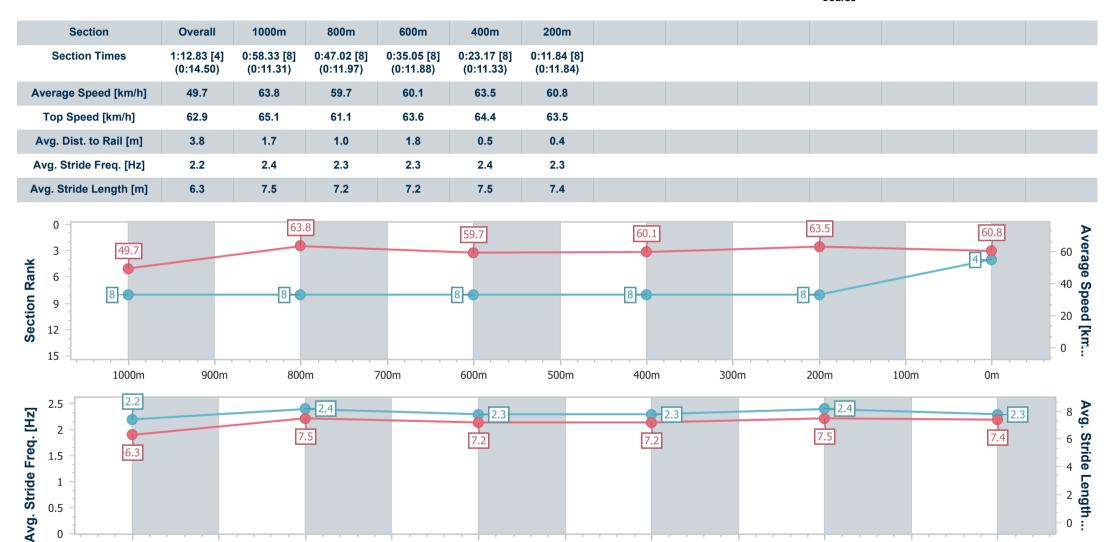


Race 2: WISHLIST RATINGS BAND 0 - 58 Handicap - 1200m



06 January 2023 - 18:08

Track Rating: Good 4, Weather: Fine, Rail Position: +5m Entire Course



500m

400m

300m

200m

Report Created: Fri 6 January 2023 18:22 GMT+10

900m

800m

700m

600m

[] Ranking at each section and finish

:--.- No data available at this section

1000m

NA No data available



0m

Page 5/11



Horse/Jockey Name	Zattastar						
Final Rank	5						
Fastest Section Time (Section)	0:11.27 (400m)						
Top Speed [km/h] (Section)	65.3 (400m)						
Race State	Finished						

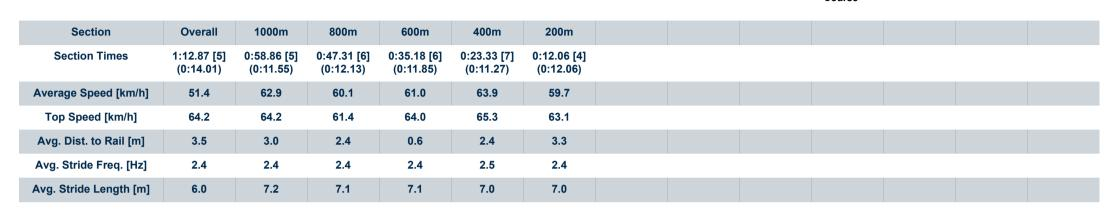


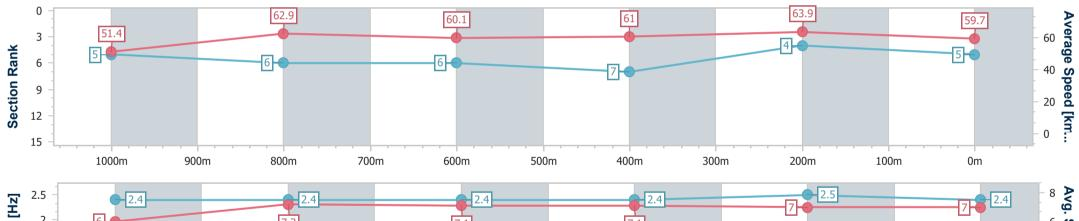
Race 2: WISHLIST RATINGS BAND 0 - 58 Handicap - 1200m

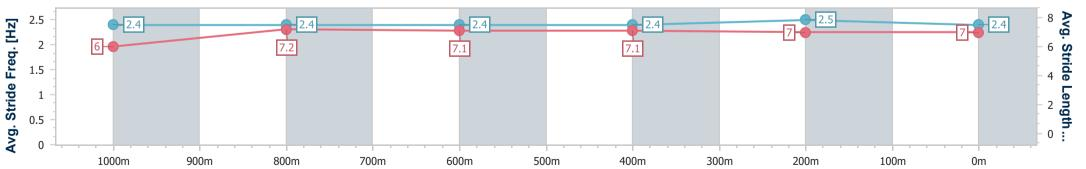


06 January 2023 - 18:08

Track Rating: Good 4, Weather: Fine, Rail Position: +5m Entire Course







Report Created: Fri 6 January 2023 18:22 GMT+10

[] Ranking at each section and finish

-:---- No data available at this section

NA No data available



Page 6/11



# Horse/Jockey Name Capital Girl Final Rank 6 Fastest Section Time (Section) Top Speed [km/h] (Section) 65.4 (1000m) Race State Finished



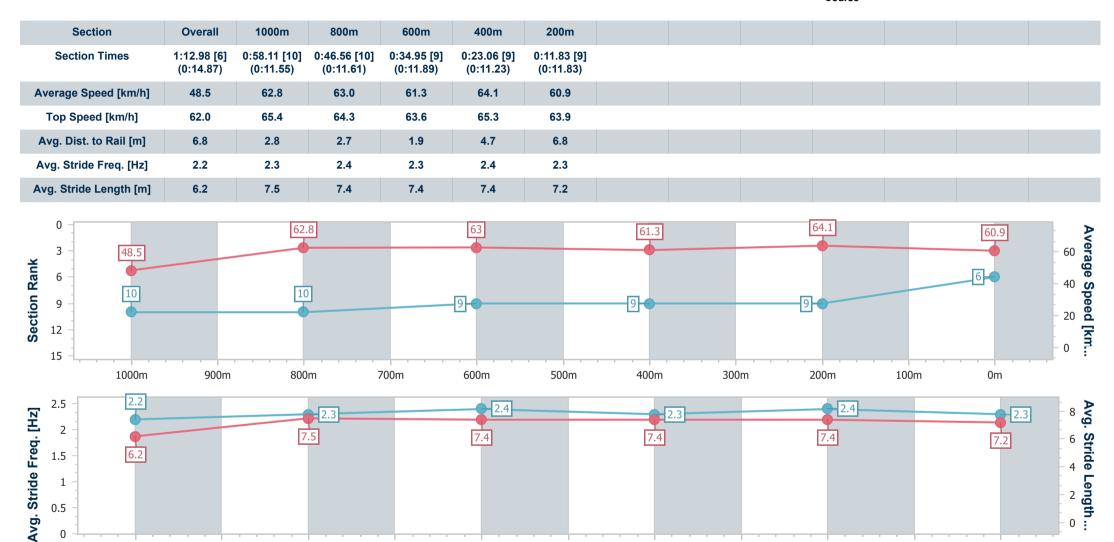
### **Sunshine Coast QLD Professional**

Race 2: WISHLIST RATINGS BAND 0 - 58 Handicap - 1200m



06 January 2023 - 18:08

Track Rating: Good 4, Weather: Fine, Rail Position: +5m Entire Course



500m

400m

300m

200m

Report Created: Fri 6 January 2023 18:22 GMT+10

900m

800m

700m

600m

[] Ranking at each section and finish

-:--- No data available at this section

1000m

NA No data available



0m



Horse/Jockey Name	Zouvalu						
Final Rank	7						
Fastest Section Time (Section)	0:11.18 (1000m)						
Top Speed [km/h] (Section)	66.6 (1000m)						
Race State	Finished						



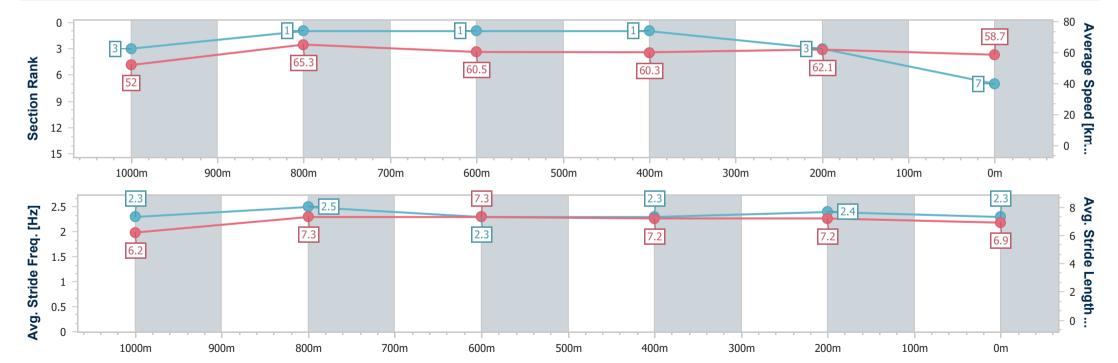
Race 2: WISHLIST RATINGS BAND 0 - 58 Handicap - 1200m



06 January 2023 - 18:08

Track Rating: Good 4, Weather: Fine, Rail Position: +5m Entire

Section	Overall	1000m	800m	600m	400m	200m				
Section Times	1:13.08 [7] (0:13.86)	0:59.22 [3] (0:11.18)	0:48.04 [1] (0:12.08)	0:35.96 [1] (0:12.09)	0:23.87 [1] (0:11.59)	0:12.28 [3] (0:12.28)				
Average Speed [km/h]	52.0	65.3	60.5	60.3	62.1	58.7				
Top Speed [km/h]	65.5	66.6	64.1	62.4	62.9	61.3				
Avg. Dist. to Rail [m]	8.7	4.5	3.1	1.9	1.4	1.8				
Avg. Stride Freq. [Hz]	2.3	2.5	2.3	2.3	2.4	2.3				
Avg. Stride Length [m]	6.2	7.3	7.3	7.2	7.2	6.9				



Report Created: Fri 6 January 2023 18:22 GMT+10

[] Ranking at each section and finish

-:--- No data available at this section

NA No data available





Horse/Jockey Name	Northern Melody
Final Rank	8
Fastest Section Time (Section)	0:11.57 (1000m)
Top Speed [km/h] (Section)	64.7 (1000m)
Race State	Finished



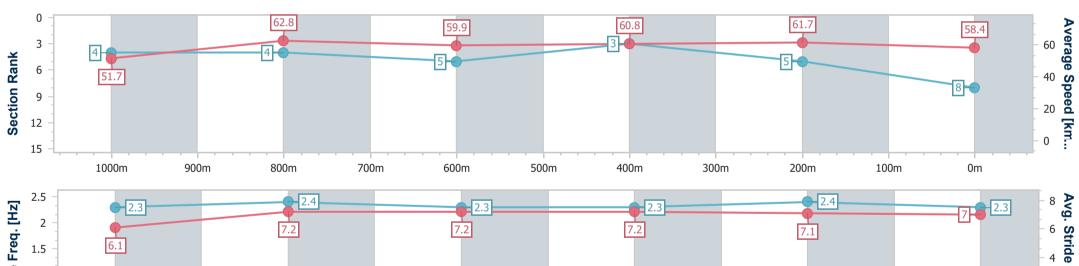
Race 2: WISHLIST RATINGS BAND 0 - 58 Handicap - 1200m

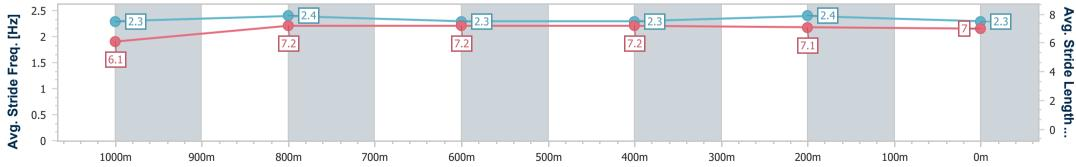


06 January 2023 - 18:08

Track Rating: Good 4, Weather: Fine, Rail Position: +5m Entire

Section	Overall	1000m	800m	600m	400m	200m
Section Times	1:13.31 [8] (0:13.92)	0:59.39 [4] (0:11.57)	0:47.82 [4] (0:12.12)	0:35.70 [5] (0:11.71)	0:23.99 [3] (0:11.66)	0:12.33 [5] (0:12.33)
Average Speed [km/h]	51.7	62.8	59.9	60.8	61.7	58.4
Top Speed [km/h]	63.4	64.7	61.4	62.4	63.0	61.3
Avg. Dist. to Rail [m]	5.4	3.3	1.7	1.9	1.0	2.5
Avg. Stride Freq. [Hz]	2.3	2.4	2.3	2.3	2.4	2.3
Avg. Stride Length [m]	6.1	7.2	7.2	7.2	7.1	7.0





Report Created: Fri 6 January 2023 18:22 GMT+10

[] Ranking at each section and finish

-:--- No data available at this section

NA No data available



Page 9/11



Horse/Jockey Name	Kallie		
Final Rank	9		
Fastest Section Time (Section)	0:11.57 (1000m)		
Top Speed [km/h] (Section)	65.3 (1000m)		
Race State	Finished		

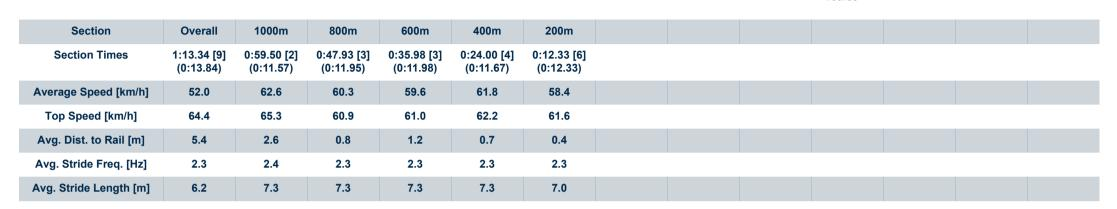


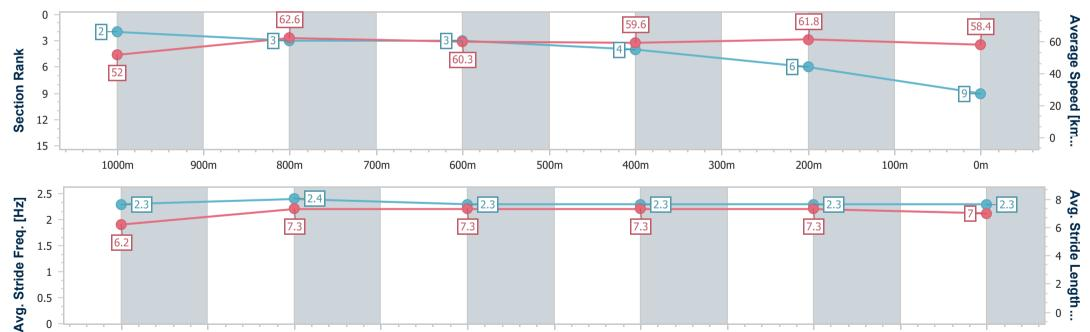
Race 2: WISHLIST RATINGS BAND 0 - 58 Handicap - 1200m



06 January 2023 - 18:08

Track Rating: Good 4, Weather: Fine, Rail Position: +5m Entire Course





500m

400m

300m

200m

Report Created: Fri 6 January 2023 18:22 GMT+10

900m

800m

700m

600m

[] Ranking at each section and finish

No data available at this section

1000m

NA No data available

0



0m

100m

Page 10/11



# Horse/Jockey Name Pretty Flash Final Rank 10 Fastest Section Time (Section) 0:11.32 (400m) Top Speed [km/h] (Section) 64.9 (400m) Race State Finished



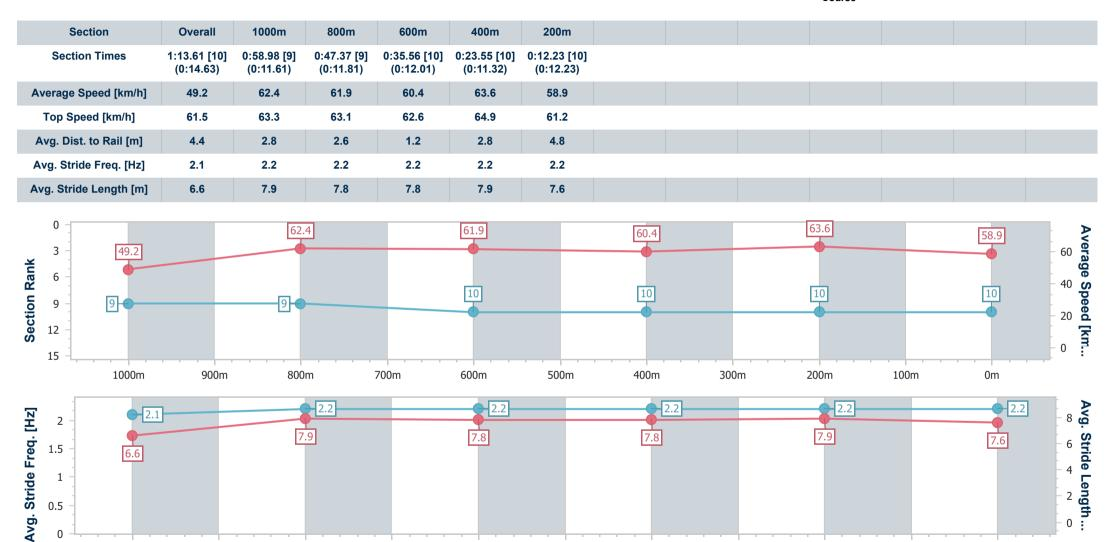
### **Sunshine Coast QLD Professional**

Race 2: WISHLIST RATINGS BAND 0 - 58 Handicap - 1200m



06 January 2023 - 18:08

Track Rating: Good 4, Weather: Fine, Rail Position: +5m Entire Course



500m

400m

300m

200m

Report Created: Fri 6 January 2023 18:22 GMT+10

900m

800m

700m

600m

[] Ranking at each section and finish

-:--- No data available at this section

1000m

NA No data available



0m