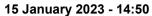


Sunshine Coast QLD Professional Race 5: PELICAN WATERS GOLF CLUB QTIS Three-Year-Old BENCHMARK 62 Handicap - 1000m





Track Rating: Good 4, Weather: Overcast, Rail Position: +7m

Section Field		S				Overall 0:58.32 (0:13.02)	800m 0:45.30 (0:10.51)	600m 0:34.79 (0:11.03)	400m 0:23.76 (0:11.31)	200m 0:12.45 (0:12.45)		Last 600m 0:34.79	
Rank	TAI	3 Horse/Jockey	Barrier	Top Speed [km/h]	Fastest Section						Margin		Distance Travelled [m]
1	1	SPOOKY SPIRIT	8	70.5	0:10.61	0:58.32 [1]	0:44.82 [5]	0:34.21 [4]	0:23.17 [5]	0:12.09 [4]	0:58.32	0:34.21	
		Yvette Lewis		800m	800m	(0:13.50)	(0:10.61)	(0:11.04)	(0:11.08)	(0:12.09)			
2	5	DEB'S ELLIE	6	70.4	0:10.51	0:58.39 [2]	0:45.37 [1]	0:34.86 [2]	0:23.74 [2]	0:12.52 [2]	0.3L	0:34.86	-1
		Isabella Rabjones		800m	800m	(0:13.02)	(0:10.51)	(0:11.12)	(0:11.22)	(0:12.52)			
2	8	THE MISSIONARY	5	68.2	0:10.79	0:58.39 [2]	0:44.73 [6]	0:33.94 [6]	0:22.88 [7]	0:11.83 [6]	0.3L	0:33.94	-3
		Tiffani Brooker		800m	800m	(0:13.66)	(0:10.79)	(0:11.06)	(0:11.05)	(0:11.83)			
4	10	GOBLIN' DE QUO	3	72.8	0:10.45	0:58.42 [4]	0:45.28 [3]	0:34.83 [1]	0:23.86 [1]	0:12.55 [1]	0.5L	0:34.83	-4
		Anthony Allen		800m	800m	(0:13.14)	(0:10.45)	(0:10.97)	(0:11.31)	(0:12.55)			
5	6	CANNON HILL	7	68.4	0:10.80	0:58.50 [5]	0:44.67 [9]	0:33.87 [9]	0:22.87 [8]	0:11.86 [7]	0.8L	0:33.87	-3
		Larry Cassidy		800m	800m	(0:13.83)	(0:10.80)	(0:11.00)	(0:11.01)	(0:11.86)			
6	7	MONTANA LADY	2	68.0	0:10.81	0:58.52 [6]	0:44.83 [7]	0:34.02 [7]	0:23.05 [6]	0:12.03 [5]	0.9L	0:34.02	-3
		Angela Jones		800m	800m	(0:13.69)	(0:10.81)	(0:10.97)	(0:11.02)	(0:12.03)			
7	4	PRIMED FOR VICTORY	1	70.6	0:10.75	0:58.58 [7]	0:45.16 [4]	0:34.41 [5]	0:23.62 [3]	0:12.52 [3]	1.1L	0:34.41	-5
		Boris Thornton		800m	800m	(0:13.42)	(0:10.75)	(0:10.79)	(0:11.10)	(0:12.52)			
8	3	NEVER BEEN BETTER	10	68.4	0:10.76	0:59.06 [8]	0:45.03 [10]	0:34.27 [10]	0:23.28 [10]	0:12.25 [10]	3.9L	0:34.27	-3
		Ryan Wiggins		800m	800m	(0:14.03)	(0:10.76)	(0:10.99)	(0:11.03)	(0:12.25)			
9	9	CASROCK	9	69.3	0:10.81	0:59.07 [9]	0:45.34 [8]	0:34.53 [8]	0:23.52 [9]	0:12.46 [9]	4L	0:34.53	-1
		Kyle Wilson-Taylor		800m	800m	(0:13.73)	(0:10.81)	(0:11.01)	(0:11.06)	(0:12.46)			
10	2	BETTER WINSOME	4	70.5	0:10.61	0:59.73 [10]	0:46.70 [2]	0:36.09 [3]	0:24.71 [4]	0:13.13 [8]	7.8L	0:36.09	-3
		Georgina Cartwright		800m	800m	(0:13.03)	(0:10.61)	(0:11.38)	(0:11.58)	(0:13.13)			

Report Created: Sun 15 January 2023 15:32 GMT+ (Note: Timing is based on position data)

- [] Ranking at each section and finish
- -:--- No data available at this section

NA No data available

SCN Saddle cloth number

DNF Did not finish

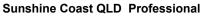
DNT Did not track



Page 1/11

Т

Horse/Jockey Name	Spooky Spirit
Final Rank	1
Fastest Section Time (Section)	0:10.61 (800m)
Top Speed [km/h] (Section)	70.5 (800m)
Race State	Finished



Race 5: PELICAN WATERS GOLF CLUB QTIS Three-Year-Old BENCHMARK 62 Handicap - 1000m



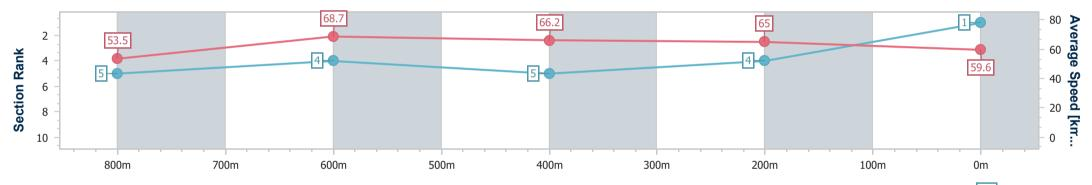
Page 2/11

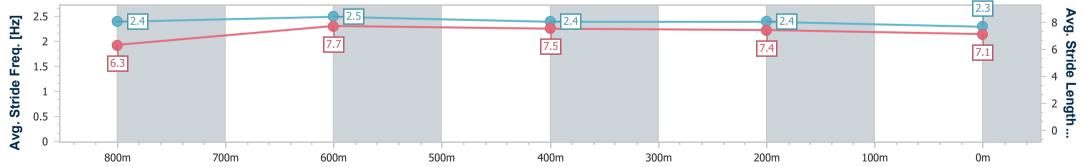
TRIPLESDATA

15 January 2023 - 14:50 Track Rating: Good 4, Weather: Overcast, Rail Position: +7m

data processed by

Section	Overall	800m	600m	400m	200m				
Section Times	0:58.32 [1] (0:13.50)	0:44.82 [5] (0:10.61)	0:34.21 [4] (0:11.04)	0:23.17 [5] (0:11.08)	0:12.09 [4] (0:12.09)				
Average Speed [km/h]	53.5	68.7	66.2	65.0	59.6				
Top Speed [km/h]	70.0	70.5	68.0	66.4	65.2				
Avg. Dist. to Rail [m]	6.8	3.5	2.6	2.3	2.9				
Avg. Stride Freq. [Hz]	2.4	2.5	2.4	2.4	2.3				
Avg. Stride Length [m]	6.3	7.7	7.5	7.4	7.1				





Report Created: Sun 15 January 2023 15:32 GMT+10

[] Ranking at each section and finish

-:--- No data available at this section

NA No data available

Horse/Jockey Name	The Missionary
Final Rank	2
Fastest Section Time (Section)	0:10.79 (800m)
Top Speed [km/h] (Section)	68.2 (800m)
Race State	Finished



Sunshine Coast QLD Professional

Race 5: PELICAN WATERS GOLF CLUB QTIS Three-Year-Old C BENCHMARK 62 Handicap - 1000m



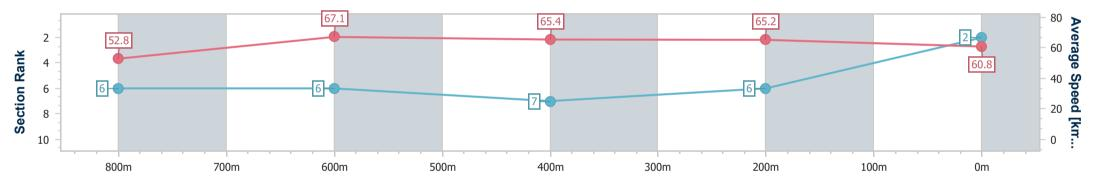
Page 3/11

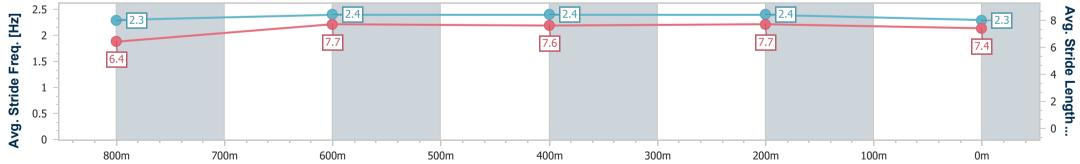
TRIPLESDATA

15 January 2023 - 14:50 Track Rating: Good 4, Weather: Overcast, Rail Position: +7m

data processed by

Section	Overall	800m	600m	400m	200m				
Section Times	0:58.39 [2] (0:13.66)	0:44.73 [6] (0:10.79)	0:33.94 [6] (0:11.06)	0:22.88 [7] (0:11.05)	0:11.83 [6] (0:11.83)				
Average Speed [km/h]	52.8	67.1	65.4	65.2	60.8				
Top Speed [km/h]	68.0	68.2	66.9	66.5	63.3				
Avg. Dist. to Rail [m]	4.7	2.0	1.1	1.3	3.0				
Avg. Stride Freq. [Hz]	2.3	2.4	2.4	2.4	2.3				
Avg. Stride Length [m]	6.4	7.7	7.6	7.7	7.4				





Report Created: Sun 15 January 2023 15:32 GMT+10

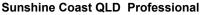
Ranking at each section and finish []

No data available at this section -0----

'	

Т

Horse/Jockey Name	Deb's Ellie
Final Rank	2
Fastest Section Time (Section)	0:10.51 (800m)
Top Speed [km/h] (Section)	70.4 (800m)
Race State	Finished



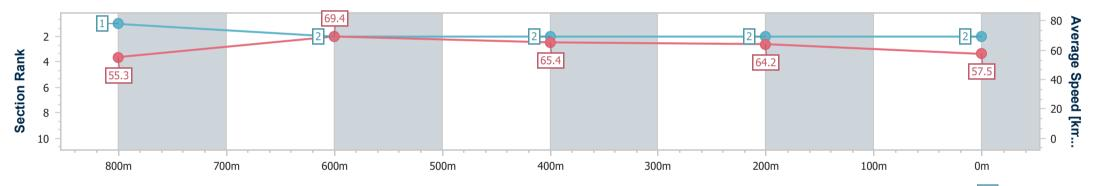
Race 5: PELICAN WATERS GOLF CLUB QTIS Three-Year-Old BENCHMARK 62 Handicap - 1000m

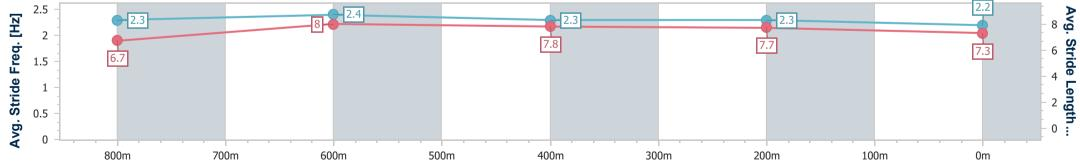


15 January 2023 - 14:50 Track Rating: Good 4, Weather: Overcast, Rail Position: +7m

	Section	Overall	800m	600m	400m	200m
Se	ection Times	0:58.39 [2] (0:13.02)	0:45.37 [1] (0:10.51)	0:34.86 [2] (0:11.12)	0:23.74 [2] (0:11.22)	0:12.52 [2] (0:12.52)
Avera	ge Speed [km/h]	55.3	69.4	65.4	64.2	57.5
Тор	o Speed [km/h]	70.3	70.4	66.6	65.9	61.8
Avg.	Dist. to Rail [m]	6.6	3.3	2.0	1.6	2.0
Avg. S	Stride Freq. [Hz]	2.3	2.4	2.3	2.3	2.2
Avg. S	Stride Length [m]	6.7	8.0	7.8	7.7	7.3

RACING





Report Created: Sun 15 January 2023 15:32 GMT+10

[] Ranking at each section and finish

-:--- No data available at this section

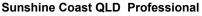
NA No data available



Page 4/11

'	

Horse/Jockey Name	Goblin' De Quo
Final Rank	4
Fastest Section Time (Section)	0:10.45 (800m)
Top Speed [km/h] (Section)	72.8 (800m)
Race State	Finished



Race 5: PELICAN WATERS GOLF CLUB QTIS Three-Year-Old BENCHMARK 62 Handicap - 1000m



Page 5/11

TRIPLESDATA

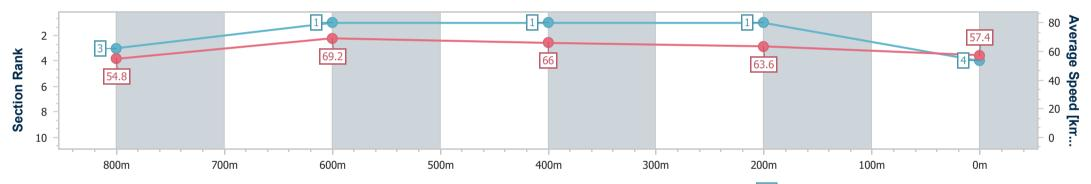
15 January 2023 - 14:50 Track Rating: Good 4, Weather: Overcast, Rail Position: +7m

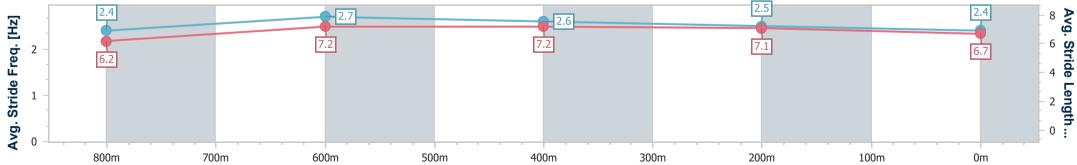
data processed by

(1)

Section	Overall	800m	600m	400m	200m
 Section Times	0:58.42 [4] (0:13.14)	0:45.28 [3] (0:10.45)	0:34.83 [1] (0:10.97)	0:23.86 [1] (0:11.31)	0:12.55 [1] (0:12.55)
Average Speed [km/h]	54.8	69.2	66.0	63.6	57.4
Top Speed [km/h]	71.8	72.8	67.8	66.2	61.3
Avg. Dist. to Rail [m]	3.4	1.3	0.9	0.7	0.9
Avg. Stride Freq. [Hz]	2.4	2.7	2.6	2.5	2.4
Avg. Stride Length [m]	6.2	7.2	7.2	7.1	6.7

RACING





Report Created: Sun 15 January 2023 15:32 GMT+10

Ranking at each section and finish []

No data available at this section -0----

'	

Horse/Jockey Name	Cannon Hill
Final Rank	5
Fastest Section Time (Section)	0:10.80 (800m)
Top Speed [km/h] (Section)	68.4 (800m)
Race State	Finished

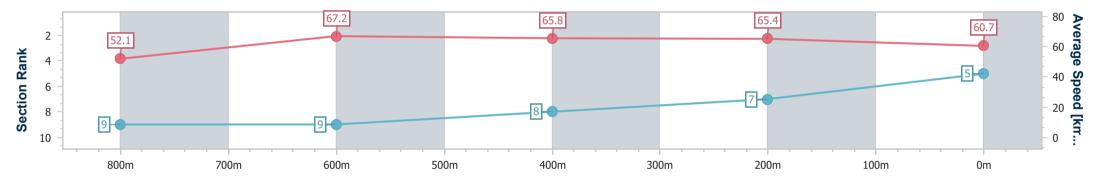


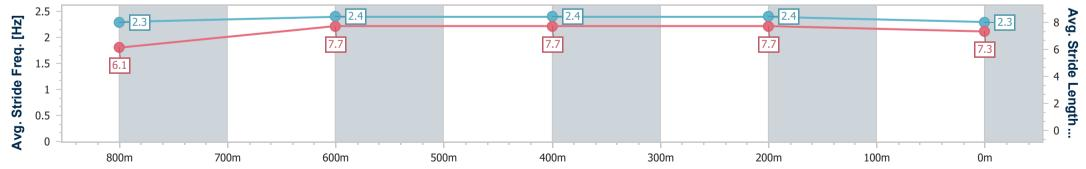
Race 5: PELICAN WATERS GOLF CLUB QTIS Three-Year-Old BENCHMARK 62 Handicap - 1000m



15 January 2023 - 14:50 Track Rating: Good 4, Weather: Overcast, Rail Position: +7m

Section	Overall	800m	600m	400m	200m				
Section Times	0:58.50 [5] (0:13.83)	0:44.67 [9] (0:10.80)	0:33.87 [9] (0:11.00)	0:22.87 [8] (0:11.01)	0:11.86 [7] (0:11.86)				
Average Speed [km/h]	52.1	67.2	65.8	65.4	60.7				
Top Speed [km/h]	68.0	68.4	67.2	66.9	63.8				
Avg. Dist. to Rail [m]	5.6	1.9	1.1	0.3	0.3				
Avg. Stride Freq. [Hz]	2.3	2.4	2.4	2.4	2.3				
Avg. Stride Length [m]	6.1	7.7	7.7	7.7	7.3				





Report Created: Sun 15 January 2023 15:32 GMT+10

Ranking at each section and finish []

No data available at this section -0----

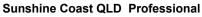
No data available NA

TRIPLESDATA data processed by

Page 6/11

Т

Horse/Jockey Name	Montana Lady
Final Rank	6
Fastest Section Time (Section)	0:10.81 (800m)
Top Speed [km/h] (Section)	68.0 (800m)
Race State	Finished



Race 5: PELICAN WATERS GOLF CLUB QTIS Three-Year-Old BENCHMARK 62 Handicap - 1000m



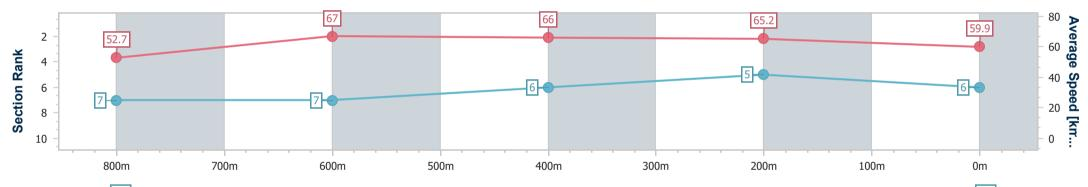
Page 7/11

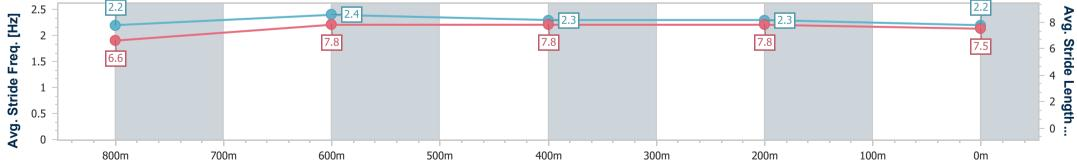
TRIPLESDATA

15 January 2023 - 14:50 Track Rating: Good 4, Weather: Overcast, Rail Position: +7m

data processed by

	Section	Overall	800m	600m	400m	200m
	Section Times	0:58.52 [6] (0:13.69)	0:44.83 [7] (0:10.81)	0:34.02 [7] (0:10.97)	0:23.05 [6] (0:11.02)	0:12.03 [5] (0:12.03)
A	verage Speed [km/h]	52.7	67.0	66.0	65.2	59.9
	Top Speed [km/h]	67.9	68.0	67.2	66.6	64.1
1	vg. Dist. to Rail [m]	3.2	1.7	1.1	1.0	1.6
A	vg. Stride Freq. [Hz]	2.2	2.4	2.3	2.3	2.2
Α	vg. Stride Length [m]	6.6	7.8	7.8	7.8	7.5





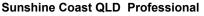
Report Created: Sun 15 January 2023 15:32 GMT+10

[] Ranking at each section and finish

-:--- No data available at this section

NA No data available

Horse/Jockey Name	Primed For Victory
Final Rank	7
Fastest Section Time (Section)	0:10.75 (800m)
Top Speed [km/h] (Section)	70.6 (800m)
Race State	Finished



Race 5: PELICAN WATERS GOLF CLUB QTIS Three-Year-Old BENCHMARK 62 Handicap - 1000m



Page 8/11

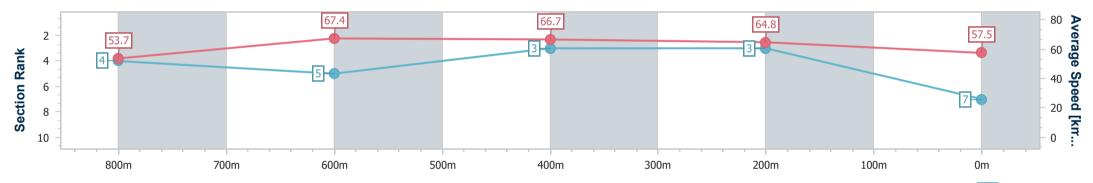
TRIPLESDATA

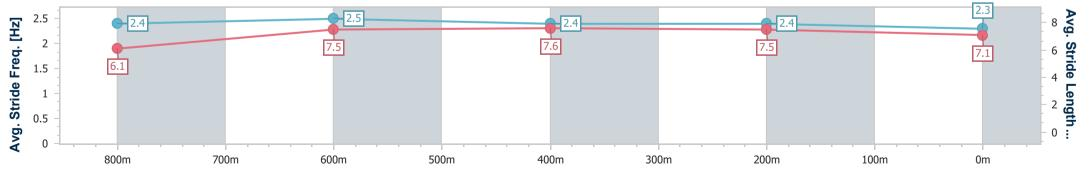
15 January 2023 - 14:50 Track Rating: Good 4, Weather: Overcast, Rail Position: +7m

data processed by

Section	Overall	800m	600m	400m	200m				
Section Times	0:58.58 [7] (0:13.42)	0:45.16 [4] (0:10.75)	0:34.41 [5] (0:10.79)	0:23.62 [3] (0:11.10)	0:12.52 [3] (0:12.52)				
Average Speed [km/h]	53.7	67.4	66.7	64.8	57.5				
Top Speed [km/h]	70.5	70.6	68.4	67.6	62.4				
Avg. Dist. to Rail [m]	1.9	1.6	0.4	0.8	2.2				
Avg. Stride Freq. [Hz]	2.4	2.5	2.4	2.4	2.3				
Avg. Stride Length [m]	6.1	7.5	7.6	7.5	7.1				

RACING





Report Created: Sun 15 January 2023 15:32 GMT+10

Ranking at each section and finish []

No data available at this section -0----

Horse/Jockey Name	Never Been Better
Final Rank	8
Fastest Section Time (Section)	0:10.76 (800m)
Top Speed [km/h] (Section)	68.4 (800m)
Race State	Finished



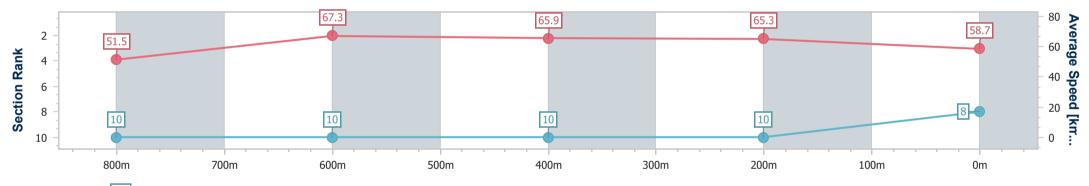
Sunshine Coast QLD Professional

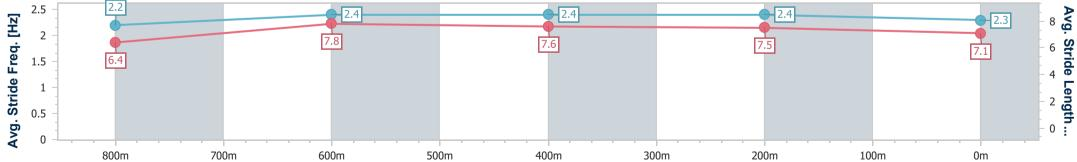
Race 5: PELICAN WATERS GOLF CLUB QTIS Three-Year-Old C BENCHMARK 62 Handicap - 1000m



15 January 2023 - 14:50 Track Rating: Good 4, Weather: Overcast, Rail Position: +7m

Section	Overall	800m	600m	400m	200m				
Section Times	0:59.06 [8] (0:14.03)	0:45.03 [10] (0:10.76)	0:34.27 [10] (0:10.99)	0:23.28 [10] (0:11.03)	0:12.25 [10] (0:12.25)				
Average Speed [km/h]	51.5	67.3	65.9	65.3	58.7				
Top Speed [km/h]	67.3	68.4	66.9	66.2	62.1				
Avg. Dist. to Rail [m]	8.0	1.6	1.3	2.6	5.9				
Avg. Stride Freq. [Hz]	2.2	2.4	2.4	2.4	2.3				
Avg. Stride Length [m]	6.4	7.8	7.6	7.5	7.1				





Report Created: Sun 15 January 2023 15:32 GMT+10

[] Ranking at each section and finish

No data available at this section -0----

NA No data available

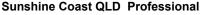


Page 9/11

E

Т

Casrock
9
0:10.81 (800m)
69.3 (800m)
Finished



Race 5: PELICAN WATERS GOLF CLUB QTIS Three-Year-Old BENCHMARK 62 Handicap - 1000m



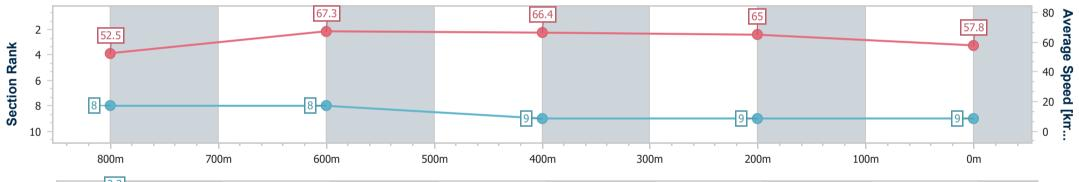
Page 10/11

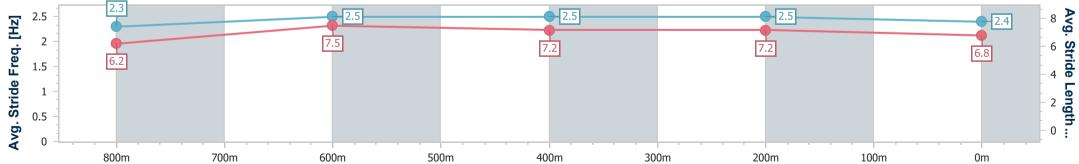
TRIPLESDATA

data processed by

15 January 2023 - 14:50 Track Rating: Good 4, Weather: Overcast, Rail Position: +7m

Section	Overall	800m	600m	400m	200m
Section Times	0:59.07 [9] (0:13.73)	0:45.34 [8] (0:10.81)	0:34.53 [8] (0:11.01)	0:23.52 [9] (0:11.06)	0:12.46 [9] (0:12.46)
Average Speed [km/h]	52.5	67.3	66.4	65.0	57.8
Top Speed [km/h]	68.2	69.3	67.8	67.4	61.6
Avg. Dist. to Rail [m]	7.0	2.5	2.5	3.7	4.9
Avg. Stride Freq. [Hz]	2.3	2.5	2.5	2.5	2.4
Avg. Stride Length [m]	6.2	7.5	7.2	7.2	6.8






Report Created: Sun 15 January 2023 15:32 GMT+10

[] Ranking at each section and finish

-:--- No data available at this section

NA No data available

Horse/Jockey Name	Better Winsome						
Final Rank	10						
Fastest Section Time (Section)	0:10.61 (800m)						
Top Speed [km/h] (Section)	70.5 (800m)						
Race State	Finished						



Race 5: PELICAN WATERS GOLF CLUB QTIS Three-Year-Old BENCHMARK 62 Handicap - 1000m 15 January 2023 - 14:50



Page 11/11

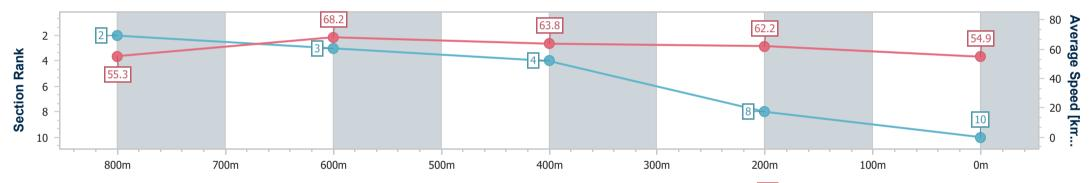
TRIPLESDATA

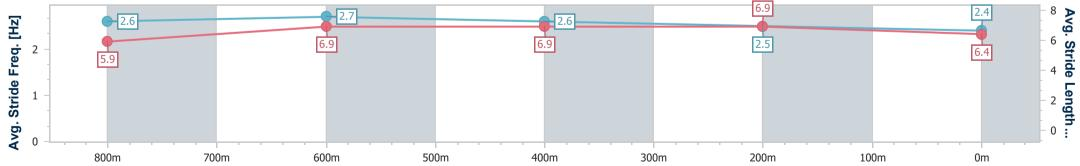
Track Rating: Good 4, Weather: Overcast, Rail Position: +7m

data processed by

(71)

Section	Overall	800m	600m	400m	200m				
Section Times	0:59.73 [10] (0:13.03)	0:46.70 [2] (0:10.61)	0:36.09 [3] (0:11.38)	0:24.71 [4] (0:11.58)	0:13.13 [8] (0:13.13)				
Average Speed [km/h]	55.3	68.2	63.8	62.2	54.9				
Top Speed [km/h]	70.0	70.5	67.8	64.2	59.9				
Avg. Dist. to Rail [m]	4.0	1.7	1.4	1.7	2.3				
Avg. Stride Freq. [Hz]	2.6	2.7	2.6	2.5	2.4				
Avg. Stride Length [m]	5.9	6.9	6.9	6.9	6.4				





Report Created: Sun 15 January 2023 15:32 GMT+10

Ranking at each section and finish []

No data available at this section -0----