



Track Rating: Soft 5, Weather: Overcast, Rail Position: +9m

Secti Field		S				Overall 1:18.98 (0:08.03)	1200m 1:10.95 (0:11.41)	1000m 0:59.54 (0:11.76)	800m 0:47.78 (0:11.84)	600m 0:35.94 (0:12.05)	400m 0:23.89 (0:11.64)	Last 600m 0:35.94	
Rank	TAE	3 Horse/Jockey	Barrier	Top Speed [km/h]	Fastest Section								Distance Travelled [m]
1	12	WHISTLING SPIRIT	2	63.8	0:08.06	1:18.98 [1]	1:10.92 [3]	0:59.37 [3]	0:47.52 [4]	0:35.66 [3]	0:23.69 [2]	0:35.66	
		Justin Huxtable		400m	Overall	(0:08.06)	(0:11.55)	(0:11.85)	(0:11.86)	(0:11.97)	(0:11.44)		
2	1	FASTLING	6	63.9	0:08.53	1:19.17 [2]	1:10.64 [8]	0:58.94 [10]	0:47.13 [11]	0:35.06 [10]	0:23.33 [9]	0:35.06	+1
		Kyle Wilson-Taylor		400m	Overall	(0:08.53)	(0:11.70)	(0:11.81)	(0:12.07)	(0:11.73)	(0:11.43)		
3	13	POSSOVER	9	63.8	0:08.25	1:19.27 [3]	1:11.02 [6]	0:59.21 [8]	0:47.44 [8]	0:35.42 [7]	0:23.58 [7]	0:35.42	+3
		Nathan Thomas		600m	Overall	(0:08.25)	(0:11.81)	(0:11.77)	(0:12.02)	(0:11.84)	(0:11.64)		
4	6	ENTERPRISE JEWEL	15	64.0	0:08.05	1:19.55 [4]	1:11.50 [2]	1:00.01 [2]	0:48.25 [2]	0:36.22 [4]	0:24.24 [3]	0:36.22	+1
		Ben Thompson		1200m	Overall	(0:08.05)	(0:11.49)	(0:11.76)	(0:12.03)	(0:11.98)	(0:11.72)		
5	5	WITHOUT SHAME	3	64.0	0:08.27	1:19.73 [5]	1:11.46 [7]	0:59.92 [4]	0:48.20 [5]	0:36.08 [6]	0:24.10 [6]	0:36.08	-1
		Les Tilley		1200m	Overall	(0:08.27)	(0:11.54)	(0:11.72)	(0:12.12)	(0:11.98)	(0:11.65)		
6	3	UNLIKELYOCCURRENCE	7	64.5	0:08.77	1:19.84 [6]	1:11.07 [12]	0:59.44 [12]	0:47.69 [12]	0:35.57 [12]	0:23.85 [10]	0:35.57	+5
		Nikita Beriman		600m	Overall	(0:08.77)	(0:11.63)	(0:11.75)	(0:12.12)	(0:11.72)	(0:11.46)		
7	10	HELL OF A PRINCE	1	62.8	0:08.23	1:19.89 [7]	1:11.66 [5]	1:00.03 [5]	0:48.18 [6]	0:36.33 [5]	0:24.37 [5]	0:36.33	-2
		Craig Robertson		1200m	Overall	(0:08.23)	(0:11.63)	(0:11.85)	(0:11.85)	(0:11.96)	(0:11.87)		
8	8	OUT BACK BOOM	18	64.6	0:08.79	1:19.92 [8]	1:11.13 [13]	0:59.52 [11]	0:47.89 [10]	0:35.74 [11]	0:23.74 [11]	0:35.74	+4
		Stephanie Thornton		400m	Overall	(0:08.79)	(0:11.61)	(0:11.63)	(0:12.15)	(0:12.00)	(0:11.45)		
9	16	AMBER BLONDE	4	63.3	0:08.54	1:20.09 [9]	1:11.55 [10]	0:59.94 [9]	0:48.12 [9]	0:36.20 [8]	0:24.34 [8]	0:36.20	-1
		Samantha Collett		1200m	Overall	(0:08.54)	(0:11.61)	(0:11.82)	(0:11.92)	(0:11.86)	(0:11.81)		
10	7	EXPENSIVE TO KEEP	13	64.6	0:08.54	1:20.20 [10]	1:11.66 [9]	0:59.71 [13]	0:47.78 [13]	0:35.56 [13]	0:23.54 [13]	0:35.56	+0
		Yvette Lewis		400m	Overall	(0:08.54)	(0:11.95)	(0:11.93)	(0:12.22)	(0:12.02)	(0:11.36)		

Scratched: Vain Fox (#4), Sunset Soiree (#11), Master Red (#2), In Great Nic (#14), Zeeluck (#18)

Report Created: Fri 20 January 2023 20:54 GMT+1 (Note: Timing is based on position data)

- [] Ranking at each section and finish
- -:--.- No data available at this section

NA No data available

SCN Saddle cloth number DNF Did not finish

Did Hot III is

DNT Did not track







Track Rating: Soft 5, Weather: Overcast, Rail Position: +9m

Sectio Field		5				Overall 1:18.98 (0:08.03)	1200m 1:10.95 (0:11.41)	1000m 0:59.54 (0:11.76)	800m 0:47.78 (0:11.84)	600m 0:35.94 (0:12.05)	400m 0:23.89 (0:11.64)	Last 600m 0:35.94	
Rank	TAE	B Horse/Jockey	Barrier	Top Speed [km/h]	Fastest Section								Distance Travelled [m]
11	9	BOOM RANGA	12	64.9	0:08.03	1:20.34 [11]	1:12.31 [1]	1:00.90 [1]	0:49.14 [1]	0:37.30 [1]	0:25.25 [1]	0:37.30	-2
		Georgina Cartwright		1200m	Overall	(0:08.03)	(0:11.41)	(0:11.76)	(0:11.84)	(0:12.05)	(0:12.05)		
12	15	FEDERAL AGENT	14	65.8	0:08.69	1:20.46 [12]	1:11.77 [11]	1:00.57 [7]	0:49.16 [3]	0:37.22 [2]	0:25.09 [4]	0:37.22	+2
		Tiffani Brooker		1200m	Overall	(0:08.69)	(0:11.20)	(0:11.41)	(0:11.94)	(0:12.13)	(0:12.08)		
13	17	DIVENIRE	5	63.7	0:08.21	1:20.88 [13]	1:12.67 [4]	1:00.99 [6]	0:49.13 [7]	0:36.88 [9]	0:24.60 [12]	0:36.88	+5
		Elione Chaves		600m	Overall	(0:08.21)	(0:11.68)	(0:11.86)	(0:12.25)	(0:12.28)	(0:11.74)		

Scratched: Vain Fox (#4), Sunset Soiree (#11), Master Red (#2), In Great Nic (#14), Zeeluck (#18)

Report Created: Fri 20 January 2023 20:54 GMT+1 (Note: Timing is based on position data)

- [] Ranking at each section and finish
- -:--- No data available at this section

NA No data available

SCN Saddle cloth number DNF Did not finish

DNT Did not track



Page 2/17





Track Rating: Soft 5, Weather: Overcast, Rail Position: +9m

Section Field		S				200m 0:12.25 (0:12.25)			Last 600m 0:35.94	
Rank	TAI	3 Horse/Jockey	Barrier	Top Speed [km/h]	Fastest Section		Margin			Distance Travelled [m]
1	12	WHISTLING SPIRIT	2	63.8	0:08.06	0:12.25 [1]	1:18.98		0:35.66	
		Justin Huxtable		400m	Overall	(0:12.25)				
2	1	FASTLING	6	63.9	0:08.53	0:11.90 [4]	1L		0:35.06	+1
		Kyle Wilson-Taylor		400m	Overall	(0:11.90)				
3	13	POSSOVER	9	63.8	0:08.25	0:11.94 [6]	1.5L		0:35.42	+3
		Nathan Thomas		600m	Overall	(0:11.94)				
4	6	ENTERPRISE JEWEL	15	64.0	0:08.05	0:12.52 [2]	3L		0:36.22	+1
		Ben Thompson		1200m	Overall	(0:12.52)				
5	5	WITHOUT SHAME	3	64.0	0:08.27	0:12.45 [5]	4L		0:36.08	-1
		Les Tilley		1200m	Overall	(0:12.45)				
6	3	UNLIKELYOCCURRENCE	7	64.5	0:08.77	0:12.39 [8]	4.5L		0:35.57	+5
		Nikita Beriman		600m	Overall	(0:12.39)				
7	10	HELL OF A PRINCE	1	62.8	0:08.23	0:12.50 [7]	4.7L		0:36.33	-2
		Craig Robertson		1200m	Overall	(0:12.50)				
8	8	OUT BACK BOOM	18	64.6	0:08.79	0:12.29 [11]	4.9L		0:35.74	+4
		Stephanie Thornton		400m	Overall	(0:12.29)				
9	16	AMBER BLONDE	4	63.3	0:08.54	0:12.53 [10]	5.7L		0:36.20	-1
		Samantha Collett		1200m	Overall	(0:12.53)				
10	7	EXPENSIVE TO KEEP	13	64.6	0:08.54	0:12.18 [13]	6.2L		0:35.56	+0
		Yvette Lewis		400m	Overall	(0:12.18)				

Scratched: Vain Fox (#4), Sunset Soiree (#11), Master Red (#2), In Great Nic (#14), Zeeluck (#18)

Report Created: Fri 20 January 2023 20:54 GMT+1 (Note: Timing is based on position data)

- [] Ranking at each section and finish
- -:--- No data available at this section

NA No data available

SCN Saddle cloth number DNF Did not finish

DNT Did not track



Page 3/17





Track Rating: Soft 5, Weather: Overcast, Rail Position: +9m

Section Field		s				200m 0:12.25 (0:12.25)			Last 600m 0:35.94	
Rank	ТА	B Horse/Jockey	Barrier	Top Speed [km/h]	Fastest Section		Margin			Distance Travelled [m]
11	9	BOOM RANGA	12	64.9	0:08.03	0:13.20 [3]	7L		0:37.30	-2
		Georgina Cartwright		1200m	Overall	(0:13.20)				
12	15	FEDERAL AGENT	14	65.8	0:08.69	0:13.01 [9]	7.5L		0:37.22	+2
		Tiffani Brooker		1200m	Overall	(0:13.01)				
13	17	DIVENIRE	5	63.7	0:08.21	0:12.86 [12]	9.8L		0:36.88	+5
		Elione Chaves		600m	Overall	(0:12.86)				

Scratched: Vain Fox (#4), Sunset Soiree (#11), Master Red (#2), In Great Nic (#14), Zeeluck (#18)

Report Created: Fri 20 January 2023 20:54 GMT+1 (Note: Timing is based on position data)

- [] Ranking at each section and finish
- -:--- No data available at this section

NA No data available

SCN Saddle cloth number DNF Did not finish

DNT Did not track



Page 4/17

'	

Horse/Jockey Name	Whistling Spirit
Final Rank	1
Fastest Section Time (Section)	0:08.06 (Overall)
Top Speed [km/h] (Section)	63.8 (400m)
Race State	Finished

Race 7: MOBECA INTERNAL LININGS & PARTITIONS BENCHMARK 58 Handicap - 1300m



Page 5/17

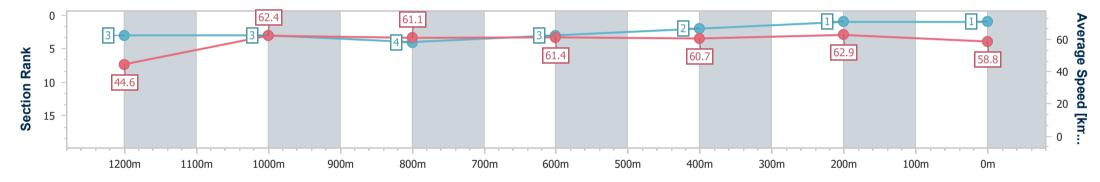
TRIPLESDATA

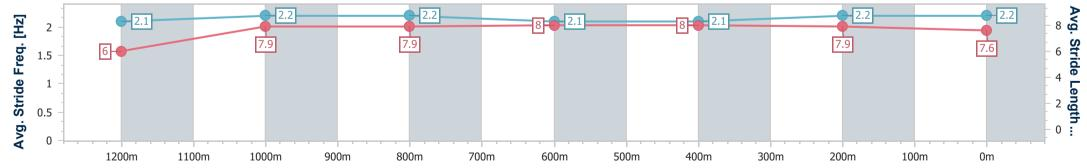
20 January 2023 - 20:31 Track Rating: Soft 5, Weather: Overcast, Rail Position: +9m

data processed by

Section	Overall	1200m	1000m	800m	600m	400m	200m
Section Times	1:18.98 [1] (0:08.06)	1:10.92 [3] (0:11.55)	0:59.37 [3] (0:11.85)	0:47.52 [4] (0:11.86)	0:35.66 [3] (0:11.97)	0:23.69 [2] (0:11.44)	0:12.25 [1] (0:12.25)
Average Speed [km/h]	44.6	62.4	61.1	61.4	60.7	62.9	58.8
Top Speed [km/h]	60.7	63.3	62.4	62.3	61.9	63.8	61.7
Avg. Dist. to Rail [m]	5.0	3.1	2.1	2.0	1.1	2.8	3.5
Avg. Stride Freq. [Hz]	2.1	2.2	2.2	2.1	2.1	2.2	2.2
Avg. Stride Length [m]	6.0	7.9	7.9	8.0	8.0	7.9	7.6

RACING





Report Created: Fri 20 January 2023 20:54 GMT+10

[] Ranking at each section and finish

-:--- No data available at this section

1	

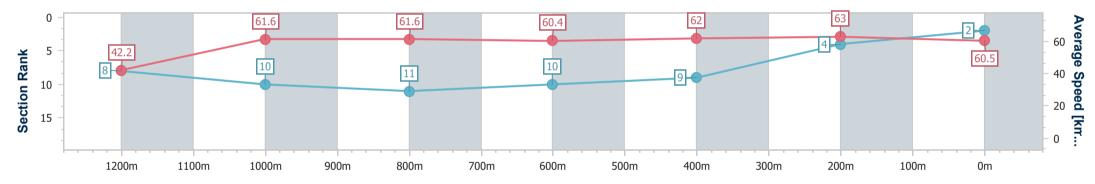
Horse/Jockey Name	Fastling
Final Rank	2
Fastest Section Time (Section)	0:08.53 (Overall)
Top Speed [km/h] (Section)	63.9 (400m)
Race State	Finished

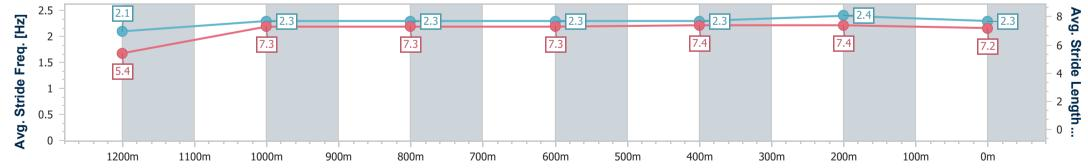
Race 7: MOBECA INTERNAL LININGS & PARTITIONS BENCHMARK 58 Handicap - 1300m 20 January 2023 - 20:31



Track Rating: Soft 5, Weather: Overcast, Rail Position: +9m

Section	Overall	1200m	1000m	800m	600m	400m	200m			
Section Times	1:19.17 [2] (0:08.53)	1:10.64 [8] (0:11.70)	0:58.94 [10] (0:11.81)	0:47.13 [11] (0:12.07)	0:35.06 [10] (0:11.73)	0:23.33 [9] (0:11.43)	0:11.90 [4] (0:11.90)			
Average Speed [km/h]	42.2	61.6	61.6	60.4	62.0	63.0	60.5			
Top Speed [km/h]	59.0	62.8	62.5	61.6	63.1	63.9	62.9			
Avg. Dist. to Rail [m]	6.9	3.6	3.2	2.1	1.7	2.9	1.8			
Avg. Stride Freq. [Hz]	2.1	2.3	2.3	2.3	2.3	2.4	2.3			
Avg. Stride Length [m]	5.4	7.3	7.3	7.3	7.4	7.4	7.2			





Report Created: Fri 20 January 2023 20:54 GMT+10

[] Ranking at each section and finish

-:--- No data available at this section

NA No data available



Page 6/17

T			
---	--	--	--

Horse/Jockey Name	Possover
Final Rank	3
Fastest Section Time (Section)	0:08.25 (Overall)
Top Speed [km/h] (Section)	63.8 (600m)
Race State	Finished

Race 7: MOBECA INTERNAL LININGS & PARTITIONS BENCHMARK 58 Handicap - 1300m 20 January 2023 - 20:31

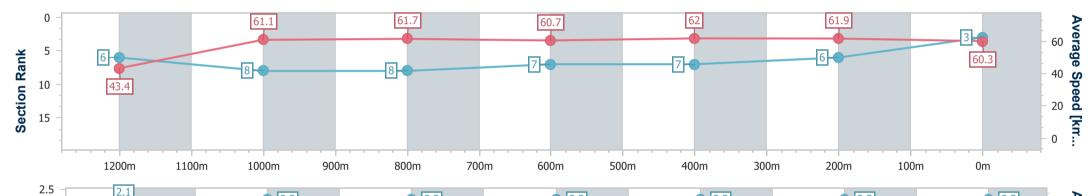


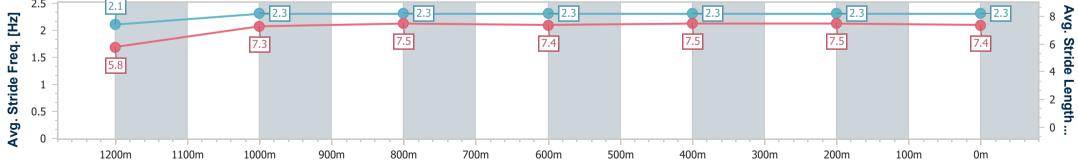
Page 7/17

data processed by

Track Rating: Soft 5, Weather: Overcast, Rail Position: +9m

Section	Overall	1200m	1000m	800m	600m	400m	200m		
Section Times	1:19.27 [3] (0:08.25)	1:11.02 [6] (0:11.81)	0:59.21 [8] (0:11.77)	0:47.44 [8] (0:12.02)	0:35.42 [7] (0:11.84)	0:23.58 [7] (0:11.64)	0:11.94 [6] (0:11.94)		
Average Speed [km/h]	43.4	61.1	61.7	60.7	62.0	61.9	60.3		
Top Speed [km/h]	58.1	63.2	63.7	62.7	63.8	62.4	61.9		
Avg. Dist. to Rail [m]	8.6	5.8	3.2	2.4	3.3	5.4	6.5		
Avg. Stride Freq. [Hz]	2.1	2.3	2.3	2.3	2.3	2.3	2.3		
Avg. Stride Length [m]	5.8	7.3	7.5	7.4	7.5	7.5	7.4		





Report Created: Fri 20 January 2023 20:54 GMT+10

[] Ranking at each section and finish

-:--- No data available at this section

Horse/Jockey Name	Enterprise Jewel	1	
Final Rank	4		Sunshine Coast QLD Profes
Fastest Section Time (Section)	0:08.05 (Overall)	U	Race 7: MOBECA INTERNAL LININGS & BENCHMARK 58 Handicap - 13
Top Speed [km/h] (Section)	64.0 (1200m)		20 January 2023 - 20:31
Race State	Finished		Track Rating: Soft 5, Weather: Overcast, Ra

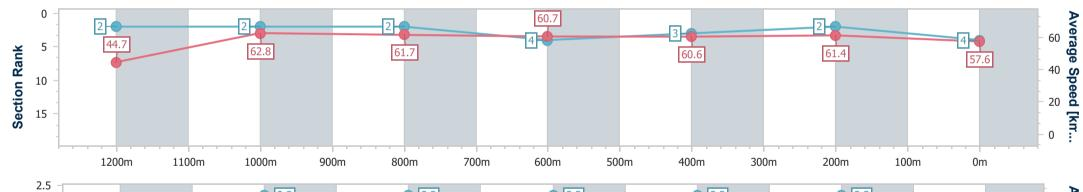
QLD Professional

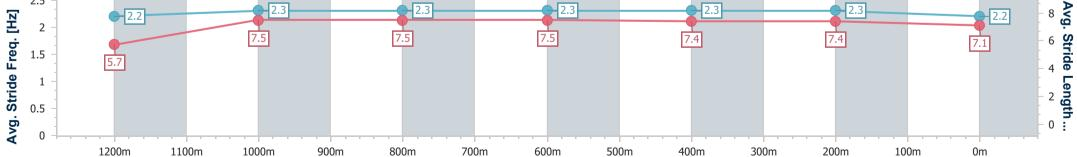
AL LININGS & PARTITIONS Handicap - 1300m



Overcast, Rail Position: +9m

Section	Overall	1200m	1000m	800m	600m	400m	200m	
Section Times	1:19.55 [4] (0:08.05)	1:11.50 [2] (0:11.49)	1:00.01 [2] (0:11.76)	0:48.25 [2] (0:12.03)	0:36.22 [4] (0:11.98)	0:24.24 [3] (0:11.72)	0:12.52 [2] (0:12.52)	
Average Speed [km/h]	44.7	62.8	61.7	60.7	60.6	61.4	57.6	
Top Speed [km/h]	60.6	64.0	63.0	61.5	61.9	62.1	60.0	
Avg. Dist. to Rail [m]	11.9	5.7	3.0	2.3	1.5	2.7	3.3	
Avg. Stride Freq. [Hz]	2.2	2.3	2.3	2.3	2.3	2.3	2.2	
Avg. Stride Length [m]	5.7	7.5	7.5	7.5	7.4	7.4	7.1	





Report Created: Fri 20 January 2023 20:54 GMT+10

Ranking at each section and finish 11

No data available at this section -0----

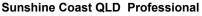
NA No data available



Page 8/17

Но
Fin
Fas
То
Ra

lorse/Jockey Name	Without Shame
inal Rank	5
astest Section Time (Section)	0:08.27 (Overall)
op Speed [km/h] (Section)	64.0 (1200m)
Race State	Finished





Page 9/17

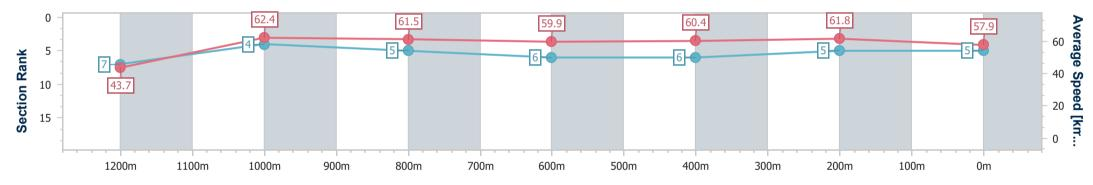
TRIPLESDATA

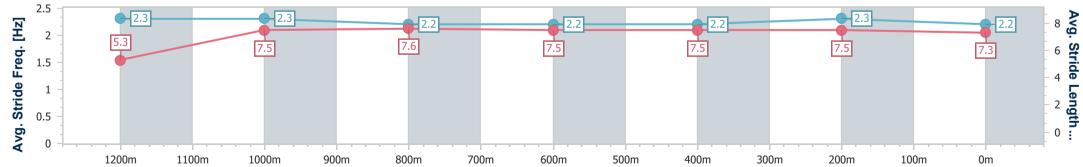
20 January 2023 - 20:31 Track Rating: Soft 5, Weather: Overcast, Rail Position: +9m

data processed by

Section	Overall	1200m	1000m	800m	600m	400m	200m			
Section Times	1:19.73 [5] (0:08.27)	1:11.46 [7] (0:11.54)	0:59.92 [4] (0:11.72)	0:48.20 [5] (0:12.12)	0:36.08 [6] (0:11.98)	0:24.10 [6] (0:11.65)	0:12.45 [5] (0:12.45)			
Average Speed [km/h]	43.7	62.4	61.5	59.9	60.4	61.8	57.9			
Top Speed [km/h]	61.6	64.0	63.2	61.1	62.5	62.9	61.3			
Avg. Dist. to Rail [m]	3.4	2.4	1.4	1.5	0.9	3.2	4.6			
Avg. Stride Freq. [Hz]	2.3	2.3	2.2	2.2	2.2	2.3	2.2			
Avg. Stride Length [m]	5.3	7.5	7.6	7.5	7.5	7.5	7.3			

RACING





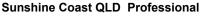
Report Created: Fri 20 January 2023 20:54 GMT+10

[] Ranking at each section and finish

-:--- No data available at this section

Horse/Jockey Name
Final Rank
Fastest Section Time (Section)
Top Speed [km/h] (Section)
Race State

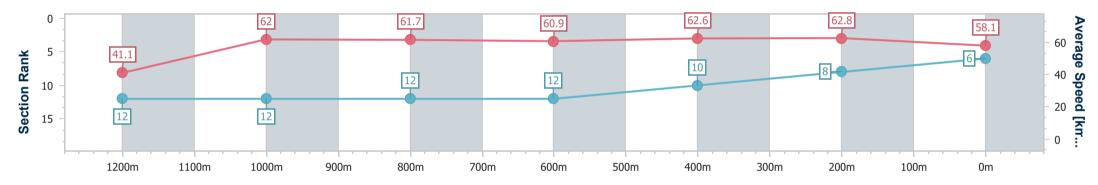
rse/Jockey Name	Unlikelyoccurrence
nal Rank	6
stest Section Time (Section)	0:08.77 (Overall)
p Speed [km/h] (Section)	64.5 (600m)
ce State	Finished

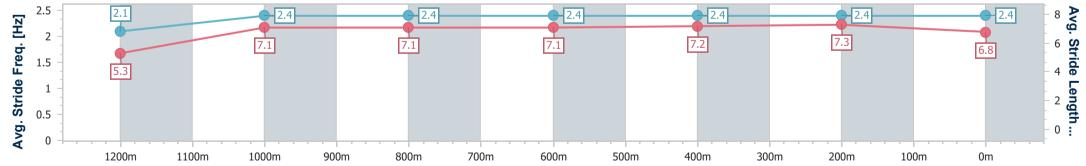




20 January 2023 - 20:31 Track Rating: Soft 5, Weather: Overcast, Rail Position: +9m

Section	Overall	1200m	1000m	800m	600m	400m	200m			
Section Times	1:19.84 [6] (0:08.77)	1:11.07 [12] (0:11.63)	0:59.44 [12] (0:11.75)	0:47.69 [12] (0:12.12)	0:35.57 [12] (0:11.72)	0:23.85 [10] (0:11.46)	0:12.39 [8] (0:12.39)			
Average Speed [km/h]	41.1	62.0	61.7	60.9	62.6	62.8	58.1			
Top Speed [km/h]	59.0	63.9	63.6	62.7	64.5	63.7	61.0			
Avg. Dist. to Rail [m]	7.7	3.4	2.5	4.4	3.2	1.5	0.7			
Avg. Stride Freq. [Hz]	2.1	2.4	2.4	2.4	2.4	2.4	2.4			
Avg. Stride Length [m]	5.3	7.1	7.1	7.1	7.2	7.3	6.8			





Report Created: Fri 20 January 2023 20:54 GMT+10

Ranking at each section and finish []

No data available at this section -0----

No data available NA

data processed by

Page 10/17

1	

Horse/Jockey Name	Hell Of A Prince
Final Rank	7
Fastest Section Time (Section)	0:08.23 (Overall)
Top Speed [km/h] (Section)	62.8 (1200m)
Race State	Finished

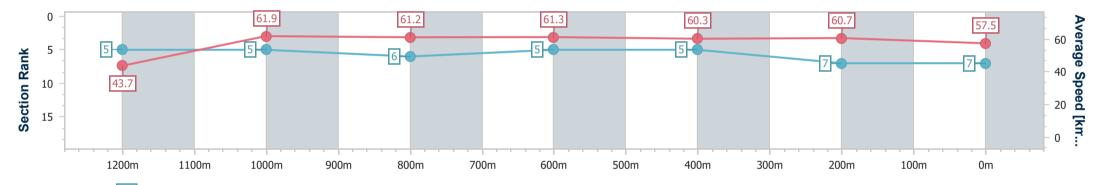
Race 7: MOBECA INTERNAL LININGS & PARTITIONS BENCHMARK 58 Handicap - 1300m 20 January 2023 - 20:31

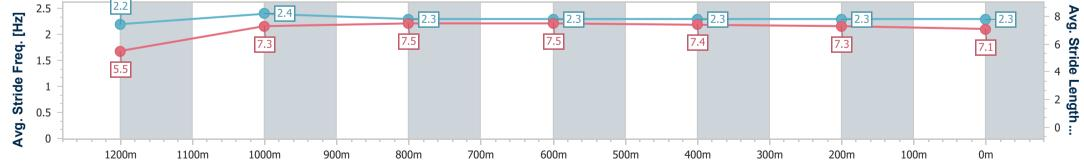


Track Rating: Soft 5, Weather: Overcast, Rail Position: +9m

Section	Overall	1200m	1000m	800m	600m	400m	200m		
Section Times	1:19.89 [7] (0:08.23)	1:11.66 [5] (0:11.63)	1:00.03 [5] (0:11.85)	0:48.18 [6] (0:11.85)	0:36.33 [5] (0:11.96)	0:24.37 [5] (0:11.87)	0:12.50 [7] (0:12.50)		
Average Speed [km/h]	43.7	61.9	61.2	61.3	60.3	60.7	57.5		
Top Speed [km/h]	59.7	62.8	62.0	62.2	62.1	61.9	59.6		
Avg. Dist. to Rail [m]	3.3	2.9	2.1	1.2	0.7	0.7	1.5		
Avg. Stride Freq. [Hz]	2.2	2.4	2.3	2.3	2.3	2.3	2.3		
Avg. Stride Length [m]	5.5	7.3	7.5	7.5	7.4	7.3	7.1		

RACING





Report Created: Fri 20 January 2023 20:54 GMT+10

[] Ranking at each section and finish

-:--- No data available at this section

NA No data available



Page 11/17

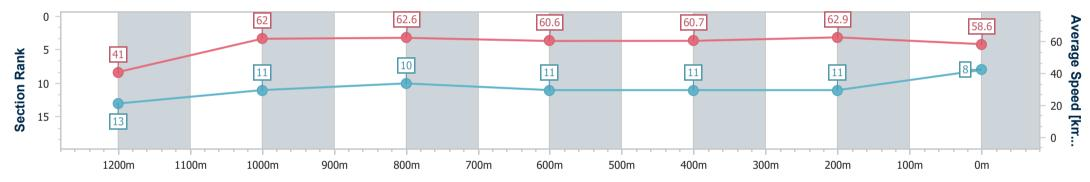
	Horse/Jockey Name	Out Back Boom		
	Final Rank	8	0	
	Fastest Section Time (Section)	0:08.79 (Overall)		Ra
	Top Speed [km/h] (Section)	64.6 (400m)	QUEENSLAND	
	Race State	Finished		Trac

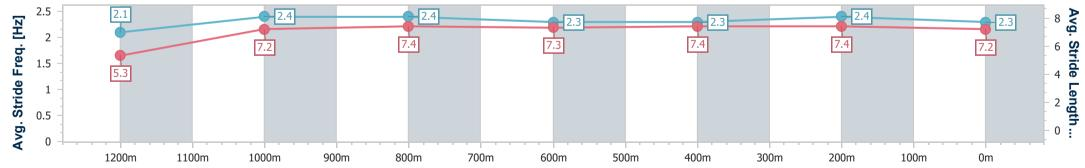
Race 7: MOBECA INTERNAL LININGS & PARTITIONS BENCHMARK 58 Handicap - 1300m 20 January 2023 - 20:31



Track Rating: Soft 5, Weather: Overcast, Rail Position: +9m

Section	Overall	1200m	1000m	800m	600m	400m	200m	
Section Times	1:19.92 [8] (0:08.79)	1:11.13 [13] (0:11.61)	0:59.52 [11] (0:11.63)	0:47.89 [10] (0:12.15)	0:35.74 [11] (0:12.00)	0:23.74 [11] (0:11.45)	0:12.29 [11] (0:12.29)	
Average Speed [km/h]	41.0	62.0	62.6	60.6	60.7	62.9	58.6	
Top Speed [km/h]	58.4	64.0	63.8	62.7	62.6	64.6	61.5	
Avg. Dist. to Rail [m]	12.8	7.4	4.1	3.8	2.4	4.8	5.5	
Avg. Stride Freq. [Hz]	2.1	2.4	2.4	2.3	2.3	2.4	2.3	
Avg. Stride Length [m]	5.3	7.2	7.4	7.3	7.4	7.4	7.2	





Report Created: Fri 20 January 2023 20:54 GMT+10

[] Ranking at each section and finish

-:--- No data available at this section

NA No data available



Page 12/17

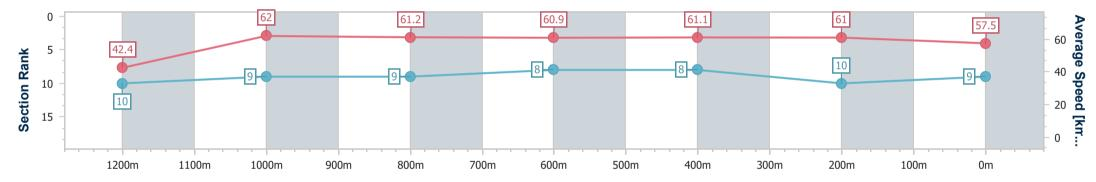
Horse/Jockey Name	Amber Blonde
Final Rank	9
Fastest Section Time (Section)	0:08.54 (Overall)
Top Speed [km/h] (Section)	63.3 (1200m)
Race State	Finished

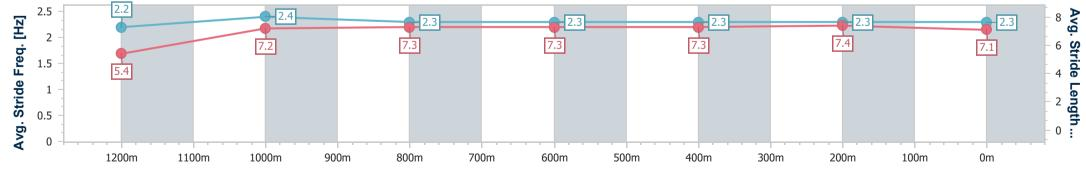
Race 7: MOBECA INTERNAL LININGS & PARTITIONS BENCHMARK 58 Handicap - 1300m 20 January 2023 - 20:31



Track Rating: Soft 5, Weather: Overcast, Rail Position: +9m

Section	Overall	1200m	1000m	800m	600m	400m	200m			
Section Times	1:20.09 [9] (0:08.54)	1:11.55 [10] (0:11.61)	0:59.94 [9] (0:11.82)	0:48.12 [9] (0:11.92)	0:36.20 [8] (0:11.86)	0:24.34 [8] (0:11.81)	0:12.53 [10] (0:12.53)			
Average Speed [km/h]	42.4	62.0	61.2	60.9	61.1	61.0	57.5			
Top Speed [km/h]	60.5	63.3	62.2	63.1	63.1	62.5	59.1			
Avg. Dist. to Rail [m]	4.5	1.7	1.6	1.4	1.1	2.0	2.6			
Avg. Stride Freq. [Hz]	2.2	2.4	2.3	2.3	2.3	2.3	2.3			
Avg. Stride Length [m]	5.4	7.2	7.3	7.3	7.3	7.4	7.1			





Report Created: Fri 20 January 2023 20:54 GMT+10

[] Ranking at each section and finish

-:--- No data available at this section


NA No data available



Page 13/17

Horse/Jock
Final Rank
Fastest Sec
Top Speed
Race State

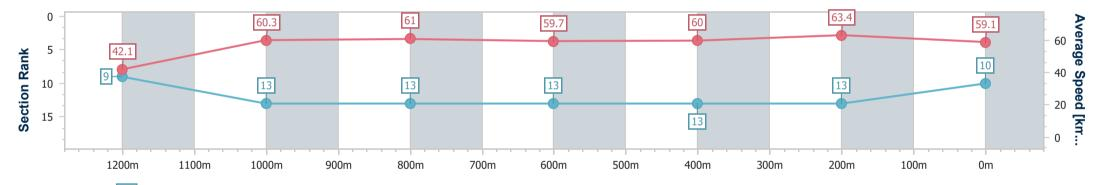
orse/Jockey Name	Expensive To Keep
nal Rank	10
estest Section Time (Section)	0:08.54 (Overall)
op Speed [km/h] (Section)	64.6 (400m)
ace State	Finished

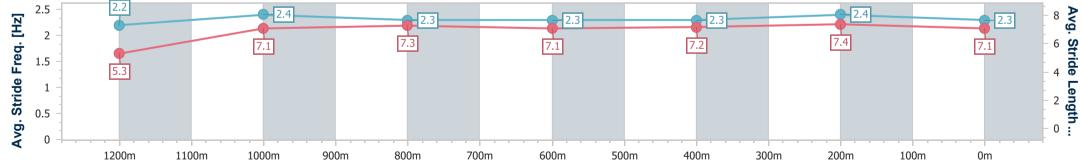




20 January 2023 - 20:31 Track Rating: Soft 5, Weather: Overcast, Rail Position: +9m

Section	Overall	1200m	1000m	800m	600m	400m	200m		
Section Times	1:20.20 [10] (0:08.54)	1:11.66 [9] (0:11.95)	0:59.71 [13] (0:11.93)	0:47.78 [13] (0:12.22)	0:35.56 [13] (0:12.02)	0:23.54 [13] (0:11.36)	0:12.18 [13] (0:12.18)		
Average Speed [km/h]	42.1	60.3	61.0	59.7	60.0	63.4	59.1		
Top Speed [km/h]	56.2	62.3	62.8	61.5	60.7	64.6	61.2		
Avg. Dist. to Rail [m]	10.7	4.8	3.4	2.3	0.6	0.7	4.2		
Avg. Stride Freq. [Hz]	2.2	2.4	2.3	2.3	2.3	2.4	2.3		
Avg. Stride Length [m]	5.3	7.1	7.3	7.1	7.2	7.4	7.1		





Report Created: Fri 20 January 2023 20:54 GMT+10

[] Ranking at each section and finish

-:--- No data available at this section

NA No data available



Page 14/17

	Horse/Jockey Name	Boom Ranga	
	Final Rank	11	0
	Fastest Section Time (Section)	0:08.03 (Overall)	
	Top Speed [km/h] (Section)	64.9 (1200m)	
	Race State	Finished	

Race 7: MOBECA INTERNAL LININGS & PARTITIONS BENCHMARK 58 Handicap - 1300m 20 January 2023 - 20:31



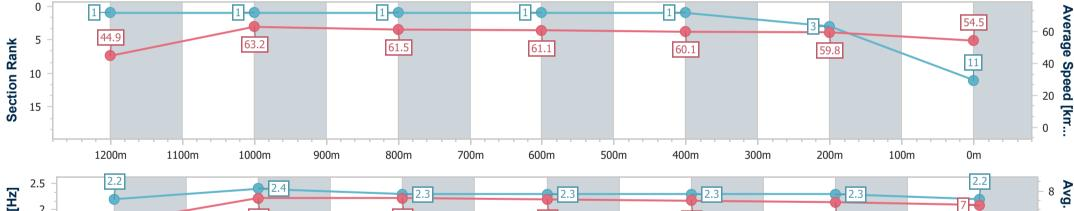
Page 15/17

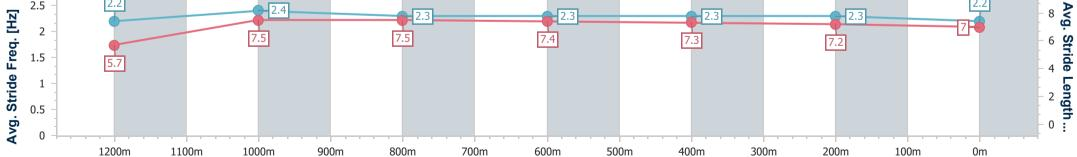
TRIPLESDATA

Track Rating: Soft 5, Weather: Overcast, Rail Position: +9m

data processed by

Section	Overall	1200m	1000m	800m	600m	400m	200m
Section Times	1:20.34 [11] (0:08.03)	1:12.31 [1] (0:11.41)	1:00.90 [1] (0:11.76)	0:49.14 [1] (0:11.84)	0:37.30 [1] (0:12.05)	0:25.25 [1] (0:12.05)	0:13.20 [3] (0:13.20)
Average Speed [km/h]	44.9	63.2	61.5	61.1	60.1	59.8	54.5
Top Speed [km/h]	62.8	64.9	63.6	62.0	60.7	60.8	57.8
Avg. Dist. to Rail [m]	10.0	4.7	1.8	1.2	0.8	0.4	0.3
Avg. Stride Freq. [Hz]	2.2	2.4	2.3	2.3	2.3	2.3	2.2
Avg. Stride Length [m]	5.7	7.5	7.5	7.4	7.3	7.2	7.0






Report Created: Fri 20 January 2023 20:54 GMT+10

[] Ranking at each section and finish

-:--- No data available at this section

		Horse/Jockey Name	Fede
(.		Final Rank	12
	Fastest Section Time (Section)	0:08.0	
	Top Speed [km/h] (Section)	65.8 (
	Race State	Finis	

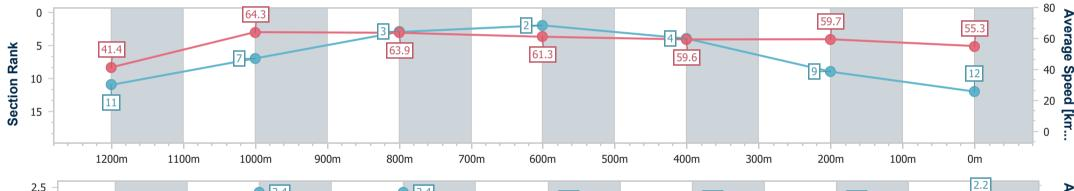
e/Jockey Name	Federal Agent
Rank	12
est Section Time (Section)	0:08.69 (Overall)
Speed [km/h] (Section)	65.8 (1200m)
State	Finished

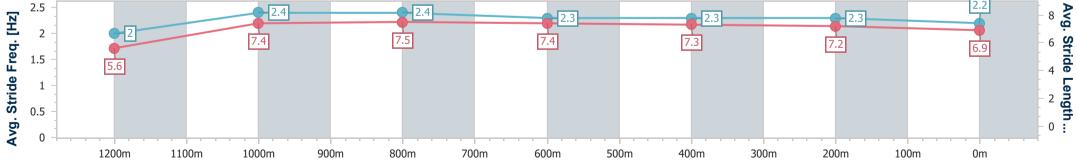




20 January 2023 - 20:31 Track Rating: Soft 5, Weather: Overcast, Rail Position: +9m

Section	Overall	1200m	1000m	800m	600m	400m	200m
Section Times	1:20.46 [12] (0:08.69)	1:11.77 [11] (0:11.20)	1:00.57 [7] (0:11.41)	0:49.16 [3] (0:11.94)	0:37.22 [2] (0:12.13)	0:25.09 [4] (0:12.08)	0:13.01 [9] (0:13.01)
Average Speed [km/h]	41.4	64.3	63.9	61.3	59.6	59.7	55.3
Top Speed [km/h]	60.9	65.8	65.2	63.1	61.0	60.3	58.4
Avg. Dist. to Rail [m]	11.3	8.7	5.4	2.8	0.9	2.1	3.3
Avg. Stride Freq. [Hz]	2.0	2.4	2.4	2.3	2.3	2.3	2.2
Avg. Stride Length [m]	5.6	7.4	7.5	7.4	7.3	7.2	6.9





Report Created: Fri 20 January 2023 20:54 GMT+10

Ranking at each section and finish []

No data available at this section -0----

NA No data available



Page 16/17

1	

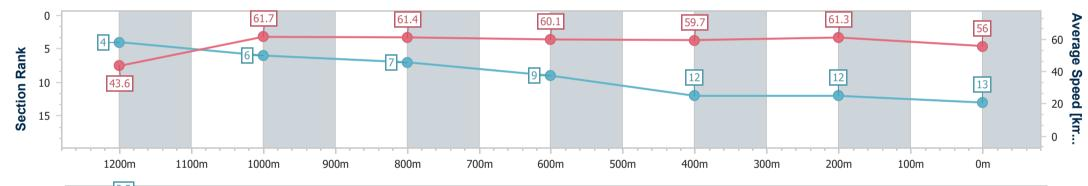
Horse/Jockey Name	Divenire
Final Rank	13
Fastest Section Time (Section)	0:08.21 (Overall)
Top Speed [km/h] (Section)	63.7 (600m)
Race State	Finished

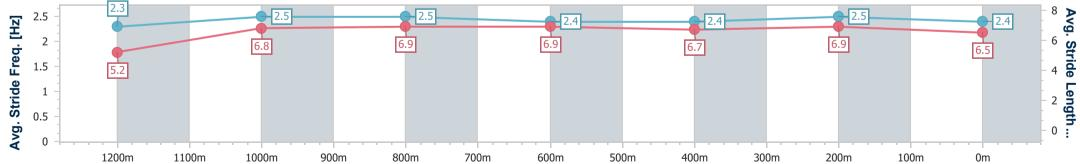
Race 7: MOBECA INTERNAL LININGS & PARTITIONS BENCHMARK 58 Handicap - 1300m 20 January 2023 - 20:31



Track Rating: Soft 5, Weather: Overcast, Rail Position: +9m

Section	Overall	1200m	1000m	800m	600m	400m	200m			
Section Times	1:20.88 [13] (0:08.21)	1:12.67 [4] (0:11.68)	1:00.99 [6] (0:11.86)	0:49.13 [7] (0:12.25)	0:36.88 [9] (0:12.28)	0:24.60 [12] (0:11.74)	0:12.86 [12] (0:12.86)			
Average Speed [km/h]	43.6	61.7	61.4	60.1	59.7	61.3	56.0			
Top Speed [km/h]	59.1	62.8	62.3	61.7	63.7	63.0	60.5			
Avg. Dist. to Rail [m]	6.7	5.1	4.1	3.9	2.9	5.0	5.3			
Avg. Stride Freq. [Hz]	2.3	2.5	2.5	2.4	2.4	2.5	2.4			
Avg. Stride Length [m]	5.2	6.8	6.9	6.9	6.7	6.9	6.5			





Report Created: Fri 20 January 2023 20:54 GMT+10

[] Ranking at each section and finish

-:--- No data available at this section

NA No data available



Page 17/17