

# Race 1: RACECOURSE VILLAGE QTIS Two-Year-Old Handicap - 1050m



21 January 2023 - 12:06

Track Rating: Good 4, Weather: Fine, Rail Position: +2.5m Entire Course

Section Field		5				Overall 1:01.27 (0:05.09)	1000m 0:56.18 (0:11.03)	800m 0:45.15 (0:11.27)	600m 0:33.88 (0:11.86)	400m 0:22.02 (0:10.94)	200m 0:11.08 (0:11.08)		Last 600m 0:33.88	
Rank	TAB	B Horse/Jockey	Barrier	Top Speed [km/h]	Fastest Section							Margin		Distance Travelled [m]
1	7	PARTY FOR TWO	6	69.9	0:05.09	1:01.27 [1]	0:56.18 [1]	0:45.15 [1]	0:33.88 [1]	0:22.02 [1]	0:11.08 [1]	1:01.27	0:33.88	
		Nikita Beriman		400m	Overall	(0:05.09)	(0:11.03)	(0:11.27)	(0:11.86)	(0:10.94)	(0:11.08)			
2	9	FIVE STAR VIXEN	12	69.3	0:05.26	1:01.71 [2]	0:56.45 [6]	0:44.98 [6]	0:33.72 [6]	0:22.05 [5]	0:11.14 [5]	2.57L	0:33.72	+2
		Andrew Mallyon		400m	Overall	(0:05.26)	(0:11.47)	(0:11.26)	(0:11.67)	(0:10.91)	(0:11.14)			
3	1	QUASIMOTO	2	68.6	0:05.21	1:01.84 [3]	0:56.63 [5]	0:45.14 [5]	0:33.72 [5]	0:21.95 [6]	0:11.18 [3]	3.36L	0:33.72	+1
		Ryan Maloney		400m	Overall	(0:05.21)	(0:11.49)	(0:11.42)	(0:11.77)	(0:10.77)	(0:11.18)			
4	12	SURREAL ASCOT	11	68.1	0:05.16	1:01.94 [4]	0:56.78 [3]	0:45.65 [2]	0:34.33 [2]	0:22.52 [2]	0:11.39 [2]	3.92L	0:34.33	+4
		Jaden Lloyd		1000m	Overall	(0:05.16)	(0:11.13)	(0:11.32)	(0:11.81)	(0:11.13)	(0:11.39)			
5	3	BEDAUB	14	69.5	0:05.40	1:02.09 [5]	0:56.69 [8]	0:45.28 [7]	0:33.93 [7]	0:22.03 [7]	0:11.26 [7]	4.81L	0:33.93	+0
		Ben Thompson		400m	Overall	(0:05.40)	(0:11.41)	(0:11.35)	(0:11.90)	(0:10.77)	(0:11.26)			
6	13	ASHIGARU	5	67.8	0:05.15	1:02.37 [6]	0:57.22 [2]	0:45.89 [3]	0:34.43 [4]	0:22.62 [4]	0:11.59 [6]	6.45L	0:34.43	+1
		Samantha Collett		400m	Overall	(0:05.15)	(0:11.33)	(0:11.46)	(0:11.81)	(0:11.03)	(0:11.59)			
7	4	ROTHAFELLA	9	67.6	0:05.20	1:02.63 [7]	0:57.43 [4]	0:46.04 [4]	0:34.69 [3]	0:22.93 [3]	0:11.90 [4]	8.01L	0:34.69	+3
		James Orman		1000m	Overall	(0:05.20)	(0:11.39)	(0:11.35)	(0:11.76)	(0:11.03)	(0:11.90)			
8	10	JACK'S BOOM	13	67.2	0:05.39	1:02.88 [8]	0:57.49 [7]	0:45.81 [8]	0:34.48 [8]	0:22.54 [8]	0:11.62 [8]	9.47L	0:34.48	+6
		Tegan Harrison		400m	Overall	(0:05.39)	(0:11.68)	(0:11.33)	(0:11.94)	(0:10.92)	(0:11.62)			

Scratched: Worx (#2), Viking Valour (#5), Brave Agenda (#6), Admonish (#8), Miss Emma (#11), Tengun Ready (#14)

Report Created: Sat 21 January 2023 12:28 GMT+1 (Note: Timing is based on position data)

[] Ranking at each section and finish .:-..- No data available at this section

SCN Saddle cloth number
DNF Did not finish

DNT Did not finish





Horse/Jockey Name	Party For Two
Final Rank	1
Fastest Section Time (Section)	0:05.09 (Overall)
Top Speed [km/h] (Section)	69.9 (400m)
Race State	Finished



Race 1: RACECOURSE VILLAGE QTIS Two-Year-Old Handicap - 1050m

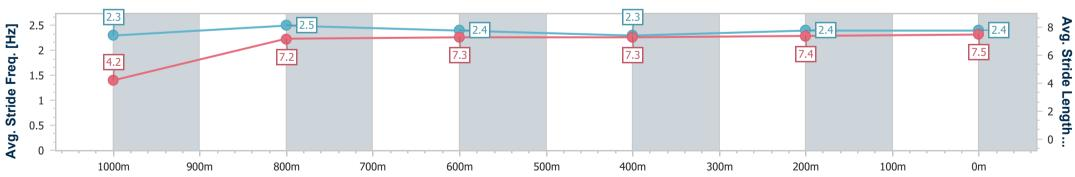


21 January 2023 - 12:06

BRISBANE RACING CLUB

Track Rating: Good 4, Weather: Fine, Rail Position: +2.5m Entire Course

									Course			
Section	Overall	1000m	800m	600m	400m	200m						
Section Times	1:01.27 [1] (0:05.09)	0:56.18 [1] (0:11.03)	0:45.15 [1] (0:11.27)	0:33.88 [1] (0:11.86)	0:22.02 [1] (0:10.94)	0:11.08 [1] (0:11.08)						
Average Speed [km/h]	35.6	65.3	63.7	61.0	65.8	65.0						
Top Speed [km/h]	58.9	67.8	65.9	62.0	69.9	67.5						
Avg. Dist. to Rail [m]	4.1	1.3	0.9	0.9	0.4	2.7						
vg. Stride Freq. [Hz]	2.3	2.5	2.4	2.3	2.4	2.4						
vg. Stride Length [m]	4.2	7.2	7.3	7.3	7.4	7.5						
0 3 6 9 12		65	3		63.7		61		65.8		65	- 6
1000m	900m	800	)m	700m	600m	500m	400m	300m	200m	100m	0m	
2.5			25				2.3					-



Report Created: Sat 21 January 2023 12:28 GMT+10

[] Ranking at each section and finish

-:--- No data available at this section

NA No data available





Horse/Jockey Name	Five Star Vixen
Final Rank	2
Fastest Section Time (Section)	0:05.26 (Overall)
Top Speed [km/h] (Section)	69.3 (400m)
Race State	Finished



Race 1: RACECOURSE VILLAGE QTIS Two-Year-Old Handicap - 1050m

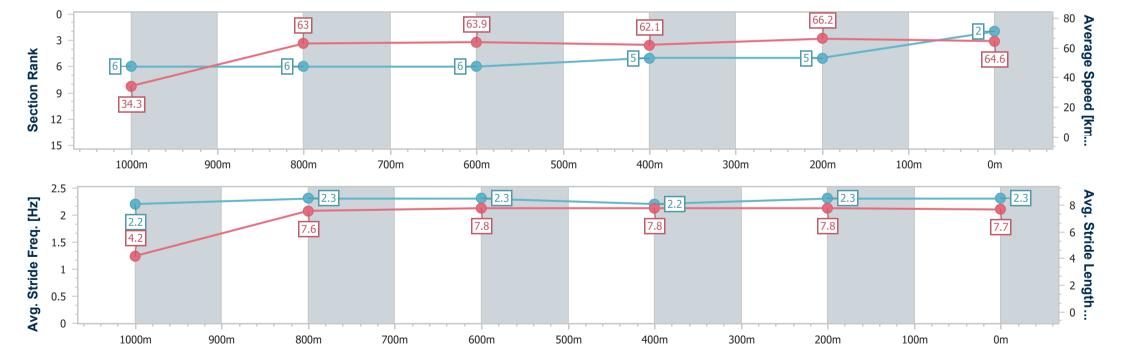


21 January 2023 - 12:06

BRISBANE
RACING CLUB

Track Rating: Good 4, Weather: Fine, Rail Position: +2.5m Entire Course

Section	Overall	1000m	800m	600m	400m	200m				
Section Times	1:01.71 [2] (0:05.26)	0:56.45 [6] (0:11.47)	0:44.98 [6] (0:11.26)	0:33.72 [6] (0:11.67)	0:22.05 [5] (0:10.91)	0:11.14 [5] (0:11.14)				
Average Speed [km/h]	34.3	63.0	63.9	62.1	66.2	64.6				
Top Speed [km/h]	56.4	64.9	65.4	63.9	69.3	67.8				
Avg. Dist. to Rail [m]	7.1	3.3	0.4	0.9	3.1	3.2				
Avg. Stride Freq. [Hz]	2.2	2.3	2.3	2.2	2.3	2.3				
Avg. Stride Length [m]	4.2	7.6	7.8	7.8	7.8	7.7				



Report Created: Sat 21 January 2023 12:28 GMT+10

[] Ranking at each section and finish

-:--- No data available at this section

NA No data available



Page 3/9



Horse/Jockey Name	Quasimoto
Final Rank	3
Fastest Section Time (Section)	0:05.21 (Overall)
Top Speed [km/h] (Section)	68.6 (400m)
Race State	Finished



Race 1: RACECOURSE VILLAGE QTIS Two-Year-Old Handicap - 1050m

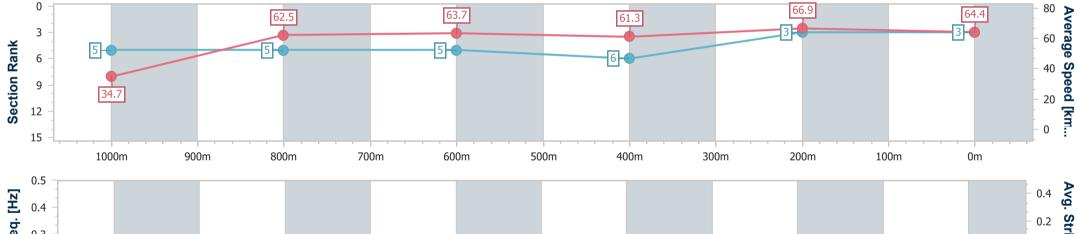


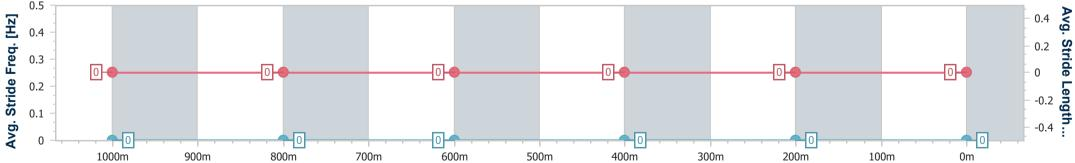
21 January 2023 - 12:06

BRISBANE RACING CLUB

Track Rating: Good 4, Weather: Fine, Rail Position: +2.5m Entire Course

Section	Overall	1000m	800m	600m	400m	200m				
Section Times	1:01.84 [3] (0:05.21)	0:56.63 [5] (0:11.49)	0:45.14 [5] (0:11.42)	0:33.72 [5] (0:11.77)	0:21.95 [6] (0:10.77)	0:11.18 [3] (0:11.18)				
Average Speed [km/h]	34.7	62.5	63.7	61.3	66.9	64.4				
Top Speed [km/h]	58.2	64.0	66.2	64.4	68.6	66.9			·	
Avg. Dist. to Rail [m]	2.2	0.6	1.8	0.9	1.1	0.5				
Avg. Stride Freq. [Hz]					,-				'	
Avg. Stride Length [m]		,-		,-	,-	,-				





Report Created: Sat 21 January 2023 12:28 GMT+10

[] Ranking at each section and finish

-:--- No data available at this section

NA No data available





Horse/Jockey Name	Surreal Ascot
Final Rank	4
Fastest Section Time (Section)	0:05.16 (Overall)
Top Speed [km/h] (Section)	68.1 (1000m)
Race State	Finished



Race 1: RACECOURSE VILLAGE QTIS Two-Year-Old Handicap - 1050m

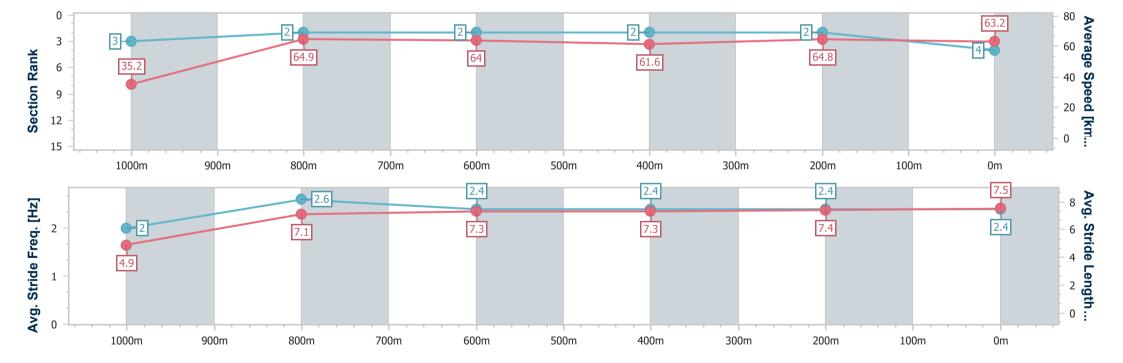


21 January 2023 - 12:06

BRISBANE
RACING CLUB

Track Rating: Good 4, Weather: Fine, Rail Position: +2.5m Entire Course

Section	Overall	1000m	800m	600m	400m	200m				
Section Times	1:01.94 [4] (0:05.16)	0:56.78 [3] (0:11.13)	0:45.65 [2] (0:11.32)	0:34.33 [2] (0:11.81)	0:22.52 [2] (0:11.13)	0:11.39 [2] (0:11.39)				
Average Speed [km/h]	35.2	64.9	64.0	61.6	64.8	63.2				
Top Speed [km/h]	57.5	68.1	67.7	63.0	67.2	65.7				
Avg. Dist. to Rail [m]	8.0	3.6	0.9	1.7	1.5	1.4				
Avg. Stride Freq. [Hz]	2.0	2.6	2.4	2.4	2.4	2.4				
Avg. Stride Length [m]	4.9	7.1	7.3	7.3	7.4	7.5				



Report Created: Sat 21 January 2023 12:28 GMT+10

[] Ranking at each section and finish

-:--- No data available at this section

NA No data available



Page 5/9



Horse/Jockey Name	Bedaub					
Final Rank	5					
Fastest Section Time (Section)	0:05.40 (Overall)					
Top Speed [km/h] (Section)	69.5 (400m)					
Race State	Finished					



Race 1: RACECOURSE VILLAGE QTIS Two-Year-Old Handicap - 1050m

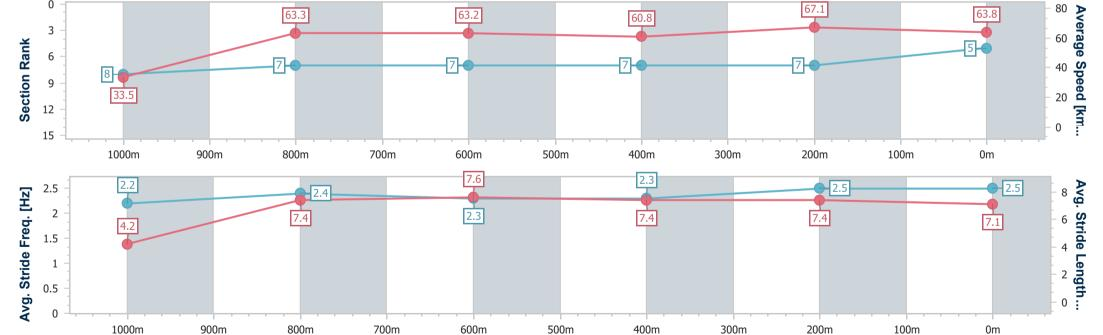


21 January 2023 - 12:06

BRISBANE RACING CLUB

Track Rating: Good 4, Weather: Fine, Rail Position: +2.5m Entire Course

Section	Overall	1000m	800m	600m	400m	200m
Section Times	1:02.09 [5] (0:05.40)	0:56.69 [8] (0:11.41)	0:45.28 [7] (0:11.35)	0:33.93 [7] (0:11.90)	0:22.03 [7] (0:10.77)	0:11.26 [7] (0:11.26)
Average Speed [km/h]	33.5	63.3	63.2	60.8	67.1	63.8
Top Speed [km/h]	55.2	66.2	64.1	62.2	69.5	68.3
Avg. Dist. to Rail [m]	9.6	3.6	1.1	0.9	3.7	4.4
Avg. Stride Freq. [Hz]	2.2	2.4	2.3	2.3	2.5	2.5
Avg. Stride Length [m]	4.2	7.4	7.6	7.4	7.4	7.1



Report Created: Sat 21 January 2023 12:28 GMT+10

[] Ranking at each section and finish

-:--- No data available at this section

NA No data available



Page 6/9



Horse/Jockey Name	Ashigaru						
Final Rank	6						
Fastest Section Time (Section)	0:05.15 (Overall)						
Top Speed [km/h] (Section)	67.8 (400m)						
Race State	Finished						



Race 1: RACECOURSE VILLAGE QTIS Two-Year-Old Handicap - 1050m

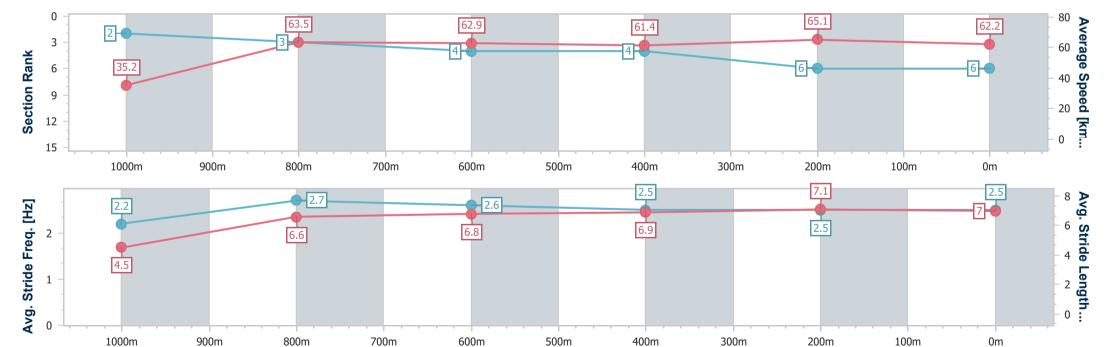


21 January 2023 - 12:06

BRISBANE
RACING CLUB

Track Rating: Good 4, Weather: Fine, Rail Position: +2.5m Entire Course

	Section	Overall	1000m	800m	600m	400m	200m
	Section Times	1:02.37 [6] (0:05.15)	0:57.22 [2] (0:11.33)	0:45.89 [3] (0:11.46)	0:34.43 [4] (0:11.81)	0:22.62 [4] (0:11.03)	0:11.59 [6] (0:11.59)
Av	erage Speed [km/h]	35.2	63.5	62.9	61.4	65.1	62.2
•	Top Speed [km/h]	58.8	65.4	66.2	63.0	67.8	64.7
A	vg. Dist. to Rail [m]	3.2	0.8	0.5	1.1	0.4	0.2
A۱	/g. Stride Freq. [Hz]	2.2	2.7	2.6	2.5	2.5	2.5
Av	g. Stride Length [m]	4.5	6.6	6.8	6.9	7.1	7.0



Report Created: Sat 21 January 2023 12:28 GMT+10

[] Ranking at each section and finish

-:--- No data available at this section

NA No data available





Horse/Jockey Name	Rothafella
Final Rank	7
Fastest Section Time (Section)	0:05.20 (Overall)
Top Speed [km/h] (Section)	67.6 (1000m)
Race State	Finished



Race 1: RACECOURSE VILLAGE QTIS Two-Year-Old Handicap - 1050m

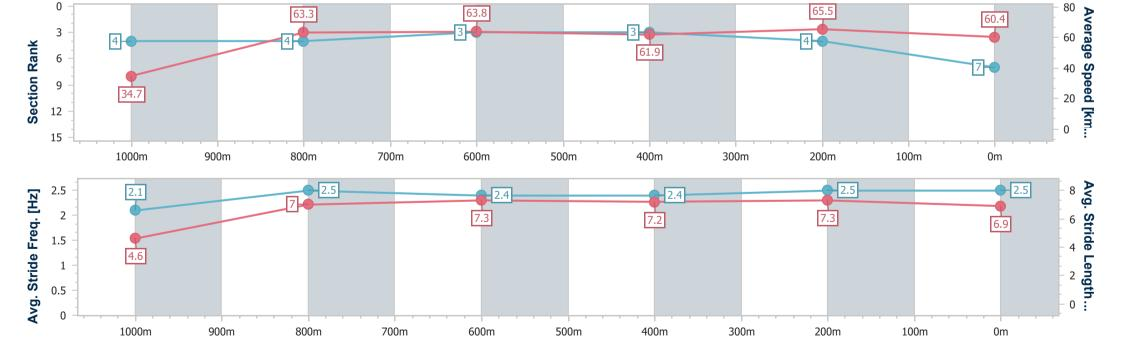


21 January 2023 - 12:06

BRISBANE RACING CLUB

Track Rating: Good 4, Weather: Fine, Rail Position: +2.5m Entire Course

Section	Overall	1000m	800m	600m	400m	200m				
Section Times	1:02.63 [7] (0:05.20)	0:57.43 [4] (0:11.39)	0:46.04 [4] (0:11.35)	0:34.69 [3] (0:11.76)	0:22.93 [3] (0:11.03)	0:11.90 [4] (0:11.90)				
Average Speed [km/h]	34.7	63.3	63.8	61.9	65.5	60.4				
Top Speed [km/h]	58.2	67.6	67.2	64.1	67.4	64.4				
Avg. Dist. to Rail [m]	4.9	1.1	1.5	1.9	2.8	2.7				
Avg. Stride Freq. [Hz]	2.1	2.5	2.4	2.4	2.5	2.5				
Avg. Stride Length [m]	4.6	7.0	7.3	7.2	7.3	6.9				



Report Created: Sat 21 January 2023 12:28 GMT+10

[] Ranking at each section and finish

-:--- No data available at this section

NA No data available



Page 8/9



Horse/Jockey Name	Jack's Boom					
Final Rank	8					
Fastest Section Time (Section)	0:05.39 (Overall)					
Top Speed [km/h] (Section)	67.2 (400m)					
Race State	Finished					



Race 1: RACECOURSE VILLAGE QTIS Two-Year-Old Handicap - 1050m



21 January 2023 - 12:06

BRISBANE RACING CLUB

Track Rating: Good 4, Weather: Fine, Rail Position: +2.5m Entire Course

Section	Overall	1000m	800m	600m	400m	200m						
Section Times	1:02.88 [8] (0:05.39)	0:57.49 [7] (0:11.68)	0:45.81 [8] (0:11.33)	0:34.48 [8] (0:11.94)	0:22.54 [8] (0:10.92)	0:11.62 [8] (0:11.62)						
Average Speed [km/h]	33.5	61.9	64.3	61.4	66.1	61.9						
Top Speed [km/h]	52.4	65.9	66.7	63.9	67.2	66.8						
Avg. Dist. to Rail [m]	8.6	2.6	2.7	3.1	1.3	0.6						
Avg. Stride Freq. [Hz]	2.0	2.4	2.4	2.4	2.5	2.4						
Avg. Stride Length [m]	4.6	7.1	7.3	7.2	7.3	7.3						
Oection Rank  3 - 7 - 7 - 7 - 7 - 7 - 7 - 7 - 7 - 7 -		8			8		61.4		66.1		61.9	Average Speed [km
1000m	900m	800	,,,,,,,,,,,,,,,,,,,,,,,,,,,,,,,,,,,,,,,	700m	600m	500m	400m	300m	200m	100m	0m	
2.5 - 2 - 2 - 2 - 2 - 2 - 2 - 2 - 2 - 2 -		7	2.4		7.3		7.2		7.3		7.3	Avg. Stride Length

500m

400m

300m

200m

Report Created: Sat 21 January 2023 12:28 GMT+10

900m

800m

700m

600m

[] Ranking at each section and finish

-:--- No data available at this section

1000m

NA No data available



0m

Page 9/9

100m