

Race 9: GALLOPERS SPORTS CLUB BENCHMARK 85 Handicap - 1110m

21 January 2023 - 17:13



Track Rating: Good 3, Weather: Fine, Rail Position: +2.5m Entire Course

Section Field		i				Overall 1:03.22 (0:08.54)	1000m 0:54.68 (0:10.30)	800m 0:44.38 (0:10.53)	600m 0:33.85 (0:10.91)	400m 0:22.94 (0:11.10)	200m 0:11.84 (0:11.84)		Last 600m 0:33.85	
Rank	TAE	Horse/Jockey	Barrier	Top Speed [km/h]	Fastest Section							Margin		Distance Travelled [m]
1	4	FIFTEEN ROUNDS	12	69.6	0:09.11	1:03.22 [1]	0:54.11 [11]	0:43.55 [10]	0:32.94 [8]	0:22.12 [6]	0:11.24 [5]	1:03.22	0:32.94	
		James Orman		1000m	Overall	(0:09.11)	(0:10.56)	(0:10.61)	(0:10.82)	(0:10.88)	(0:11.24)			
2	9	ACROBATIC	5	70.4	0:08.90	1:03.39 [2]	0:54.49 [8]	0:44.05 [6]	0:33.35 [6]	0:22.34 [4]	0:11.48 [2]	0.98L	0:33.35	-1
		Justin Huxtable		1000m	Overall	(0:08.90)	(0:10.44)	(0:10.70)	(0:11.01)	(0:10.86)	(0:11.48)			
3	7	MAJESTIC SHOT	9	68.4	0:08.91	1:03.44 [3]	0:54.53 [10]	0:43.79 [9]	0:32.96 [11]	0:22.05 [11]	0:11.26 [9]	1.29L	0:32.96	-1
		Brodie Loy		1000m	Overall	(0:08.91)	(0:10.74)	(0:10.83)	(0:10.91)	(0:10.79)	(0:11.26)			
4	8	ORBISYN	3	70.9	0:08.54	1:03.77 [4]	0:55.23 [2]	0:44.93 [1]	0:34.40 [1]	0:23.49 [1]	0:12.39 [1]	3.23L	0:34.40	-2
		Jim Byrne		1000m	Overall	(0:08.54)	(0:10.30)	(0:10.53)	(0:10.91)	(0:11.10)	(0:12.39)			
5	18	BARISTASISTA	6	68.6	0:08.88	1:03.91 [5]	0:55.03 [9]	0:44.30 [11]	0:33.63 [9]	0:22.72 [9]	0:11.70 [11]	4.07L	0:33.63	-1
		Samantha Collett		800m	Overall	(0:08.88)	(0:10.73)	(0:10.67)	(0:10.91)	(0:11.02)	(0:11.70)			
6	1	THE BIG GOODBYE	8	69.8	0:08.59	1:03.93 [6]	0:55.34 [1]	0:44.87 [2]	0:34.19 [2]	0:22.99 [2]	0:11.94 [3]	4.15L	0:34.19	+2
		Jaden Lloyd		1000m	Overall	(0:08.59)	(0:10.47)	(0:10.68)	(0:11.20)	(0:11.05)	(0:11.94)			
7	10	MAGIC CHARLEE	18	69.5	0:09.32	1:03.99 [7]	0:54.67 [12]	0:44.00 [12]	0:33.34 [12]	0:22.57 [10]	0:11.78 [8]	4.54L	0:33.34	+1
		Justin Stanley		800m	Overall	(0:09.32)	(0:10.67)	(0:10.66)	(0:10.77)	(0:10.79)	(0:11.78)			
8	15	MISS BARTY	4	69.8	0:08.63	1:04.00 [8]	0:55.37 [6]	0:44.96 [3]	0:34.24 [3]	0:23.13 [3]	0:12.05 [4]	4.59L	0:34.24	-1
		Melea Castle		1000m	Overall	(0:08.63)	(0:10.41)	(0:10.72)	(0:11.11)	(0:11.08)	(0:12.05)			
9	12	GLORIOUS RUBY	7	69.1	0:08.58	1:04.12 [9]	0:55.54 [5]	0:44.83 [7]	0:33.90 [7]	0:22.96 [8]	0:12.03 [7]	5.32L	0:33.90	+3
		Kyle Wilson-Taylor		800m	Overall	(0:08.58)	(0:10.71)	(0:10.93)	(0:10.94)	(0:10.93)	(0:12.03)			
10	6	DRAGON MISS	2	68.8	0:08.60	1:04.19 [10]	0:55.59 [3]	0:44.96 [5]	0:34.26 [5]	0:22.99 [7]	0:11.85 [10]	5.73L	0:34.26	+3
		Georgina Cartwright		1000m	Overall	(0:08.60)	(0:10.63)	(0:10.70)	(0:11.27)	(0:11.14)	(0:11.85)			

Scratched: Mo's Crown (#2), Rubiquitous (#3), Five Oxford (#11), Stellar Power (#13), Princess Bojack (#14), Stellar Magic (#16)

Report Created: Sat 21 January 2023 17:33 GMT+1 (Note: Timing is based on position data)

- [] Ranking at each section and finish
- -:--.-- No data available at this section
- NA No data available

- SCN Saddle cloth number
- **DNF** Did not finish
- **DNT** Did not track



Page 1/14



Race 9: GALLOPERS SPORTS CLUB BENCHMARK 85 Handicap - 1110m

21 January 2023 - 17:13



Track Rating: Good 3, Weather: Fine, Rail Position: +2.5m Entire Course

Sectio Field		5				Overall 1:03.22 (0:08.54)	1000m 0:54.68 (0:10.30)	800m 0:44.38 (0:10.53)	600m 0:33.85 (0:10.91)	400m 0:22.94 (0:11.10)	200m 0:11.84 (0:11.84)		Last 600m 0:33.85	
Rank	TAB	B Horse/Jockey	Barrier	Top Speed [km/h]	Fastest Section							Margin		Distance Travelled [m]
11	5	PIZONIE	1	69.6	0:08.62	1:04.23 [11]	0:55.61 [4]	0:45.09 [4]	0:34.35 [4]	0:23.21 [5]	0:12.12 [6]	5.95L	0:34.35	+0
		Angela Jones		1000m	Overall	(0:08.62)	(0:10.52)	(0:10.74)	(0:11.14)	(0:11.09)	(0:12.12)			
12	17	LUSKIN HERO	10	69.8	0:08.80	1:04.26 [12]	0:55.46 [7]	0:44.80 [8]	0:33.85 [10]	0:22.85 [12]	0:11.91 [12]	6.12L	0:33.85	+4
		Ben Thompson		1000m	Overall	(0:08.80)	(0:10.66)	(0:10.95)	(0:11.00)	(0:10.94)	(0:11.91)			

Scratched: Mo's Crown (#2), Rubiquitous (#3), Five Oxford (#11), Stellar Power (#13), Princess Bojack (#14), Stellar Magic (#16)

Report Created: Sat 21 January 2023 17:33 GMT+1 (Note: Timing is based on position data)

- [] Ranking at each section and finish
- -:--- No data available at this section

NA No data available

SCNSaddle cloth numberDNFDid not finish

DNT Did not track



Page 2/14

Horse/Jockey Name	Fifteen Rounds
Final Rank	1
Fastest Section Time (Section)	0:09.11 (Overall)
Top Speed [km/h] (Section)	69.6 (1000m)
Race State	Finished



Doomben QLD Professional

Race 9: GALLOPERS SPORTS CLUB BENCHMARK 85

Handicap - 1110m 21 January 2023 - 17:13

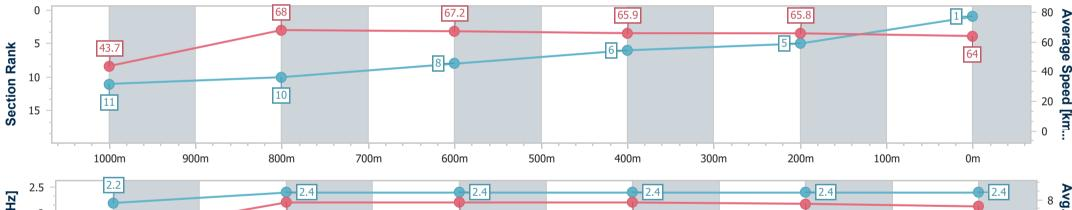


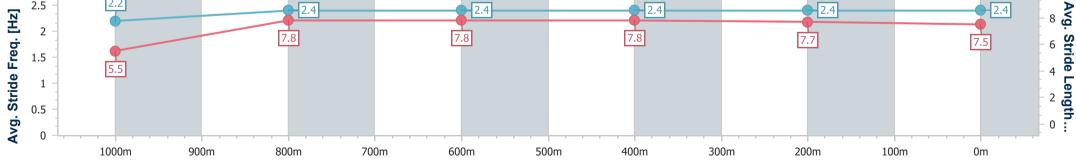
Page 3/14

data processed by

Track Rating: Good 3, Weather: Fine, Rail Position: +2.5m Entire Course

Section	Overall	1000m	800m	600m	400m	200m				
Section Times	1:03.22 [1] (0:09.11)	0:54.11 [11] (0:10.56)	0:43.55 [10] (0:10.61)	0:32.94 [8] (0:10.82)	0:22.12 [6] (0:10.88)	0:11.24 [5] (0:11.24)				
Average Speed [km/h]	43.7	68.0	67.2	65.9	65.8	64.0				
Top Speed [km/h]	65.3	69.6	68.0	67.8	67.6	66.0				
Avg. Dist. to Rail [m]	8.3	0.8	1.7	1.9	1.6	0.8				
Avg. Stride Freq. [Hz]	2.2	2.4	2.4	2.4	2.4	2.4				
Avg. Stride Length [m]	5.5	7.8	7.8	7.8	7.7	7.5				





Report Created: Sat 21 January 2023 17:33 GMT+10

Ranking at each section and finish []

No data available at this section $\{a_i^*\}_{i=1,\dots,n-1}$

No data available NA

Horse/Jockey Name	Acrobatic
Final Rank	2
Fastest Section Time (Section)	0:08.90 (Overall)
Top Speed [km/h] (Section)	70.4 (1000m)
Race State	Finished

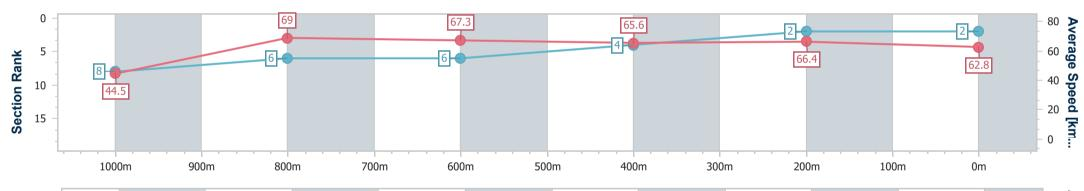


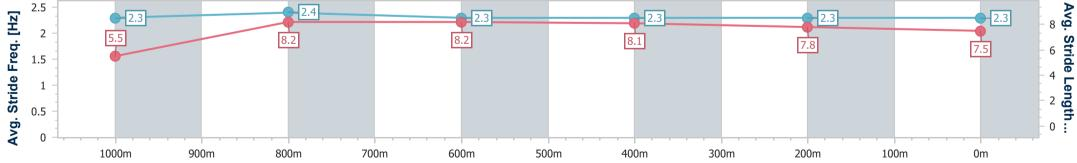
Race 9: GALLOPERS SPORTS CLUB BENCHMARK 85 Handicap - 1110m 21 January 2023 - 17:13



Track Rating: Good 3, Weather: Fine, Rail Position: +2.5m Entire F Course

Section	Overall	1000m	800m	600m	400m	200m				
Section Times	1:03.39 [2] (0:08.90)	0:54.49 [8] (0:10.44)	0:44.05 [6] (0:10.70)	0:33.35 [6] (0:11.01)	0:22.34 [4] (0:10.86)	0:11.48 [2] (0:11.48)				
Average Speed [km/h]	44.5	69.0	67.3	65.6	66.4	62.8				
Top Speed [km/h]	66.6	70.4	68.3	67.9	68.2	65.9				
Avg. Dist. to Rail [m]	4.2	0.3	0.3	0.6	1.7	0.7				
Avg. Stride Freq. [Hz]	2.3	2.4	2.3	2.3	2.3	2.3				
Avg. Stride Length [m]	5.5	8.2	8.2	8.1	7.8	7.5				





Report Created: Sat 21 January 2023 17:33 GMT+10

[] Ranking at each section and finish

-:--- No data available at this section

NA No data available



Page 4/14

Horse/Jockey Name	Majestic Shot
Final Rank	3
Fastest Section Time (Section)	0:08.91 (Overall)
Top Speed [km/h] (Section)	68.4 (1000m)
Race State	Finished

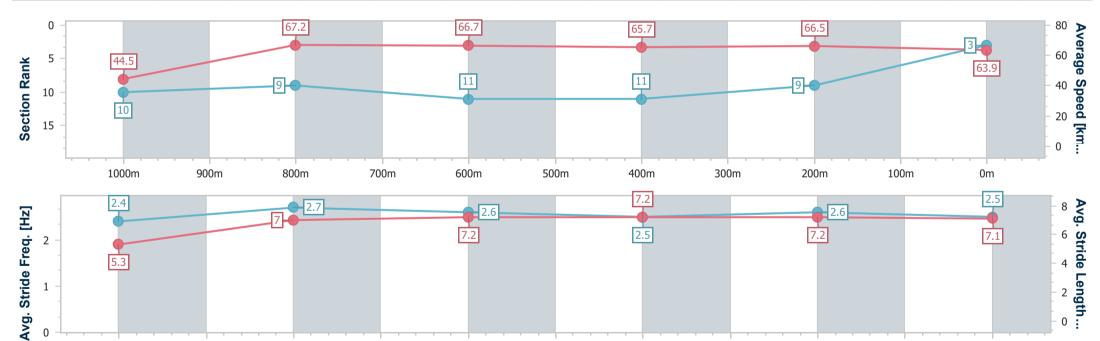


Race 9: GALLOPERS SPORTS CLUB BENCHMARK 85 Handicap - 1110m



21 January 2023 - 17:13 RACING CLUB Track Rating: Good 3, Weather: Fine, Rail Position: +2.5m Entire Course

Section	Overall	1000m	800m	600m	400m	200m				
Section Times	1:03.44 [3] (0:08.91)	0:54.53 [10] (0:10.74)	0:43.79 [9] (0:10.83)	0:32.96 [11] (0:10.91)	0:22.05 [11] (0:10.79)	0:11.26 [9] (0:11.26)				
Average Speed [km/h]	44.5	67.2	66.7	65.7	66.5	63.9				
Top Speed [km/h]	66.9	68.4	67.3	68.0	67.8	66.7				
Avg. Dist. to Rail [m]	6.9	1.1	0.4	0.6	1.1	1.3				
Avg. Stride Freq. [Hz]	2.4	2.7	2.6	2.5	2.6	2.5				
Avg. Stride Length [m]	5.3	7.0	7.2	7.2	7.2	7.1				



0 1000m 900m 800m 700m 600m 500m 400m 300m 200m 100m 0m

Report Created: Sat 21 January 2023 17:33 GMT+10

Ranking at each section and finish []

No data available at this section -0----

No data available NA



Page 5/14

Horse/Jockey Name	Orbisyn
Final Rank	4
Fastest Section Time (Section)	0:08.54 (Overall)
Top Speed [km/h] (Section)	70.9 (1000m)
Race State	Finished

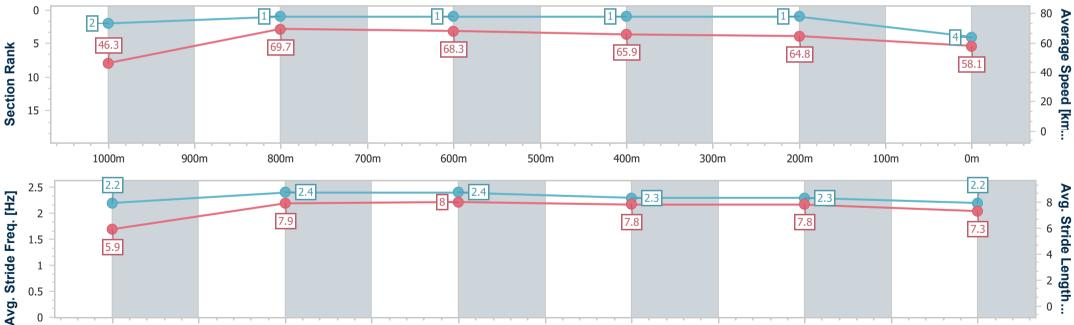


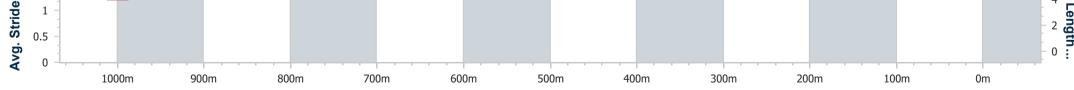
Race 9: GALLOPERS SPORTS CLUB BENCHMARK 85 Handicap - 1110m 21 January 2023 - 17:13



Track Rating: Good 3, Weather: Fine, Rail Position: +2.5m Entire Course

Section	Overall	1000m	800m	600m	400m	200m				
Section Times	1:03.77 [4] (0:08.54)	0:55.23 [2] (0:10.30)	0:44.93 [1] (0:10.53)	0:34.40 [1] (0:10.91)	0:23.49 [1] (0:11.10)	0:12.39 [1] (0:12.39)				
Average Speed [km/h]	46.3	69.7	68.3	65.9	64.8	58.1				
Top Speed [km/h]	67.4	70.9	69.5	67.4	66.4	61.0				
Avg. Dist. to Rail [m]	2.8	0.7	0.4	0.4	1.2	0.7				
Avg. Stride Freq. [Hz]	2.2	2.4	2.4	2.3	2.3	2.2				
Avg. Stride Length [m]	5.9	7.9	8.0	7.8	7.8	7.3				






Report Created: Sat 21 January 2023 17:33 GMT+10

- Ranking at each section and finish []
- No data available at this section -0----
- No data available NA



Page 6/14

Horse/Jockey Name	Baristasista
Final Rank	5
Fastest Section Time (Section)	0:08.88 (Overall)
Top Speed [km/h] (Section)	68.6 (800m)
Race State	Finished



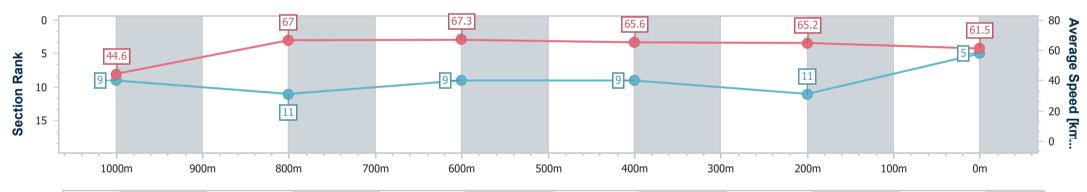
Doomben QLD Professional

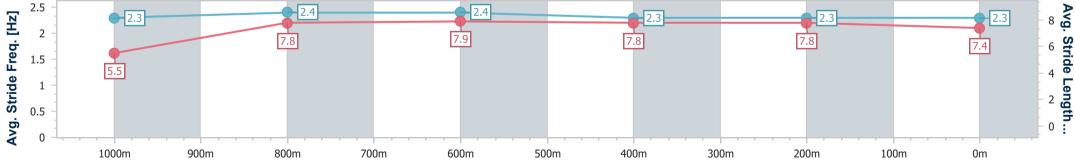
Race 9: GALLOPERS SPORTS CLUB BENCHMARK 85 Handicap - 1110m



21 January 2023 - 17:13 Track Rating: Good 3, Weather: Fine, Rail Position: +2.5m Entire Course

Section	Overall	1000m	800m	600m	400m	200m				
Section Times	1:03.91 [5] (0:08.88)	0:55.03 [9] (0:10.73)	0:44.30 [11] (0:10.67)	0:33.63 [9] (0:10.91)	0:22.72 [9] (0:11.02)	0:11.70 [11] (0:11.70)				
Average Speed [km/h]	44.6	67.0	67.3	65.6	65.2	61.5				
Top Speed [km/h]	65.0	68.4	68.6	68.3	66.4	63.8				
Avg. Dist. to Rail [m]	4.7	0.7	0.8	0.7	1.0	2.5				
Avg. Stride Freq. [Hz]	2.3	2.4	2.4	2.3	2.3	2.3				
Avg. Stride Length [m]	5.5	7.8	7.9	7.8	7.8	7.4				





Report Created: Sat 21 January 2023 17:33 GMT+10

Ranking at each section and finish []

No data available at this section -0----

No data available NA



Page 7/14

Horse/Jockey Name	The Big Goodbye
Final Rank	6
Fastest Section Time (Section)	0:08.59 (Overall)
Top Speed [km/h] (Section)	69.8 (1000m)
Race State	Finished

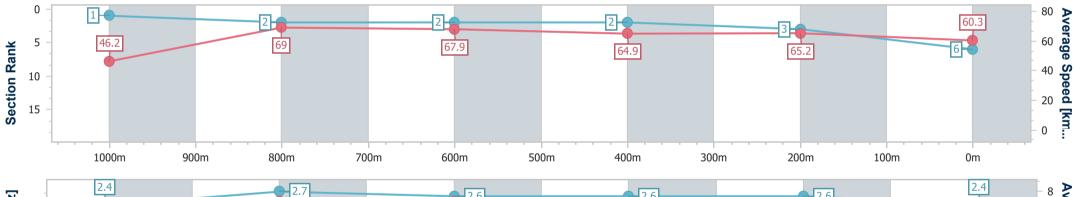


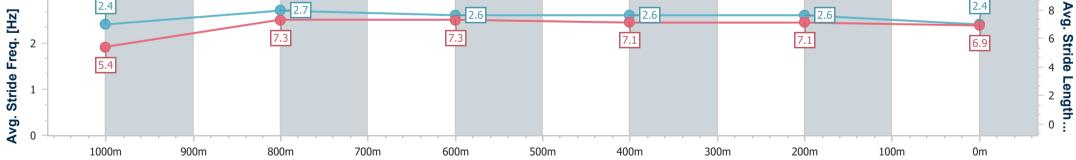
Race 9: GALLOPERS SPORTS CLUB BENCHMARK 85 Handicap - 1110m



21 January 2023 - 17:13 Track Rating: Good 3, Weather: Fine, Rail Position: +2.5m Entire Course

Section	Overall	1000m	800m	600m	400m	200m				
Section Times	1:03.93 [6] (0:08.59)	0:55.34 [1] (0:10.47)	0:44.87 [2] (0:10.68)	0:34.19 [2] (0:11.20)	0:22.99 [2] (0:11.05)	0:11.94 [3] (0:11.94)				
Average Speed [km/h]	46.2	69.0	67.9	64.9	65.2	60.3				
Top Speed [km/h]	66.8	69.8	69.1	67.2	66.6	62.9				
Avg. Dist. to Rail [m]	7.3	2.5	1.5	1.5	0.7	0.2				
Avg. Stride Freq. [Hz]	2.4	2.7	2.6	2.6	2.6	2.4				
Avg. Stride Length [m]	5.4	7.3	7.3	7.1	7.1	6.9				





Report Created: Sat 21 January 2023 17:33 GMT+10

[] Ranking at each section and finish

-:--- No data available at this section

NA No data available



Page 8/14

Horse/Jockey Name	Magic Charlee
Final Rank	7
Fastest Section Time (Section)	0:09.32 (Overall)
Top Speed [km/h] (Section)	69.5 (800m)
Race State	Finished



TAB

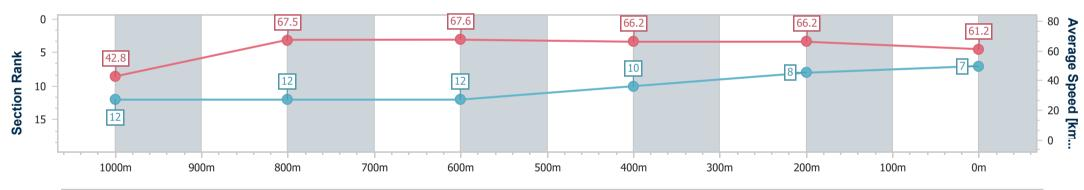
Doomben QLD Professional **Race 9: GALLOPERS SPORTS CLUB BENCHMARK 85**

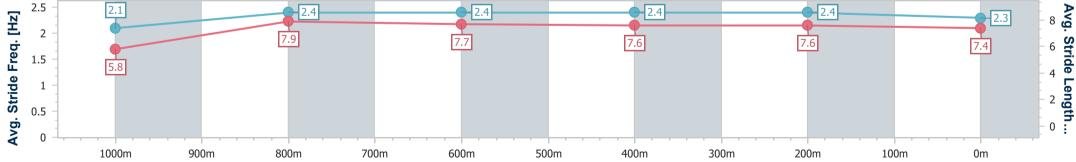
Handicap - 1110m 21 January 2023 - 17:13



Track Rating: Good 3, Weather: Fine, Rail Position: +2.5m Entire Course

Section	Overall	1000m	800m	600m	400m	200m				
Section Times	1:03.99 [7] (0:09.32)	0:54.67 [12] (0:10.67)	0:44.00 [12] (0:10.66)	0:33.34 [12] (0:10.77)	0:22.57 [10] (0:10.79)	0:11.78 [8] (0:11.78)				
Average Speed [km/h]	42.8	67.5	67.6	66.2	66.2	61.2				
Top Speed [km/h]	62.9	69.5	69.5	66.2	66.2	64.8				
Avg. Dist. to Rail [m]	10.6	0.4	0.5	1.8	1.8	1.1				
Avg. Stride Freq. [Hz]	2.1	2.4	2.4	2.4	2.4	2.3				
Avg. Stride Length [m]	5.8	7.9	7.7	7.6	7.6	7.4				





Report Created: Sat 21 January 2023 17:33 GMT+10

Ranking at each section and finish []

No data available at this section $\{a_i^*\}_{i=1,\dots,n-1}$

No data available NA



Page 9/14

Horse/Jockey Name	Miss Barty
Final Rank	8
Fastest Section Time (Section)	0:08.63 (Overall)
Top Speed [km/h] (Section)	69.8 (1000m)
Race State	Finished

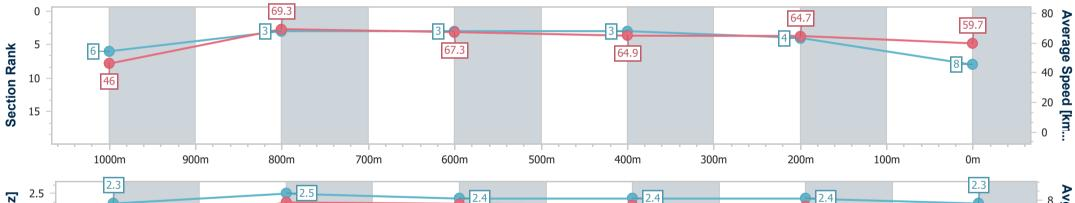


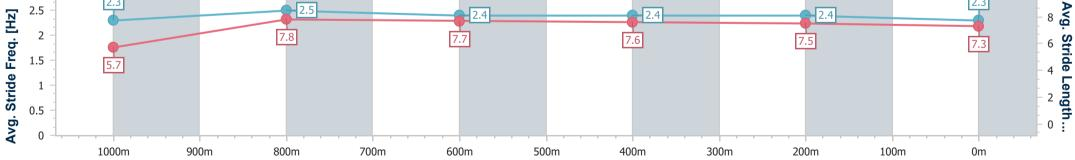
Race 9: GALLOPERS SPORTS CLUB BENCHMARK 85 Handicap - 1110m



21 January 2023 - 17:13 RACING CLUB Track Rating: Good 3, Weather: Fine, Rail Position: +2.5m Entire Course

Section	Overall	1000m	800m	600m	400m	200m				
Section Times	1:04.00 [8] (0:08.63)	0:55.37 [6] (0:10.41)	0:44.96 [3] (0:10.72)	0:34.24 [3] (0:11.11)	0:23.13 [3] (0:11.08)	0:12.05 [4] (0:12.05)				
Average Speed [km/h]	46.0	69.3	67.3	64.9	64.7	59.7				
Top Speed [km/h]	67.8	69.8	67.3	66.5	66.4	62.9				
Avg. Dist. to Rail [m]	3.6	1.5	0.6	0.6	1.1	1.2				
Avg. Stride Freq. [Hz]	2.3	2.5	2.4	2.4	2.4	2.3				
Avg. Stride Length [m]	5.7	7.8	7.7	7.6	7.5	7.3				





Report Created: Sat 21 January 2023 17:33 GMT+10

Ranking at each section and finish []

No data available at this section -0----

No data available NA



Page 10/14

Horse/Jockey Name	Glorious Ruby
Final Rank	9
Fastest Section Time (Section)	0:08.58 (Overall)
Top Speed [km/h] (Section)	69.1 (800m)
Race State	Finished



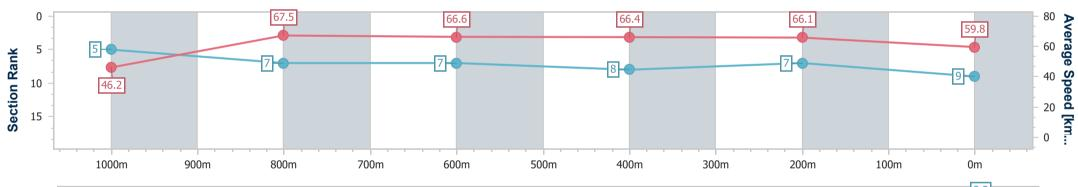
Doomben QLD Professional

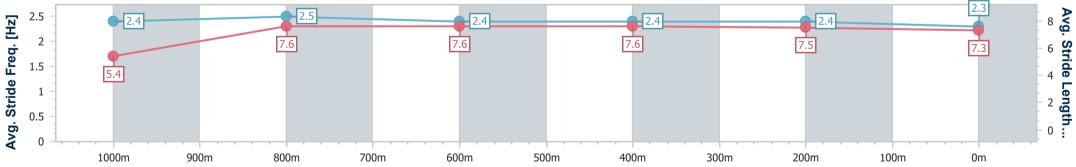
Race 9: GALLOPERS SPORTS CLUB BENCHMARK 85 Handicap - 1110m 21 January 2023 - 17:13



Track Rating: Good 3, Weather: Fine, Rail Position: +2.5m Entire Course

Section	Overall	1000m	800m	600m	400m	200m				
Section Times	1:04.12 [9] (0:08.58)	0:55.54 [5] (0:10.71)	0:44.83 [7] (0:10.93)	0:33.90 [7] (0:10.94)	0:22.96 [8] (0:10.93)	0:12.03 [7] (0:12.03)				
Average Speed [km/h]	46.2	67.5	66.6	66.4	66.1	59.8				
Top Speed [km/h]	66.1	68.9	69.1	67.8	67.4	63.9				
Avg. Dist. to Rail [m]	6.0	1.9	2.0	1.4	2.0	3.7				
Avg. Stride Freq. [Hz]	2.4	2.5	2.4	2.4	2.4	2.3				
Avg. Stride Length [m]	5.4	7.6	7.6	7.6	7.5	7.3				





Report Created: Sat 21 January 2023 17:33 GMT+10

Ranking at each section and finish []

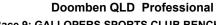
No data available at this section $\{a_i^*\}_{i=1,\dots,n-1}$

No data available NA



Page 11/14

Horse/Jockey Name	Dragon Miss
Final Rank	10
Fastest Section Time (Section)	0:08.60 (Overall)
Top Speed [km/h] (Section)	68.8 (1000m)
Race State	Finished



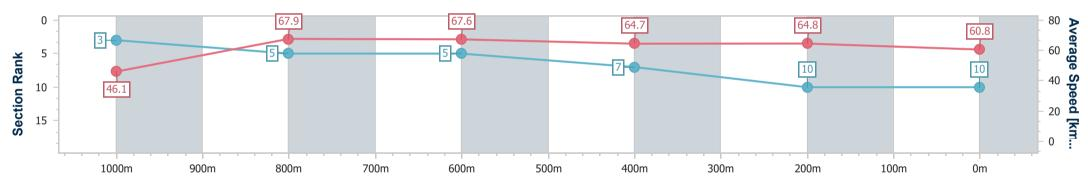
Race 9: GALLOPERS SPORTS CLUB BENCHMARK 85 Handicap - 1110m 21 January 2023 - 17:13

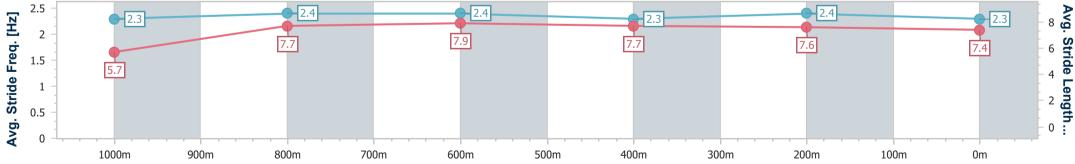


Track Rating: Good 3, Weather: Fine, Rail Position: +2.5m Entire ^{¯ j} Course

Section	Overall	1000m	800m	600m	400m	200m				
Section Times	1:04.19 [10] (0:08.60)	0:55.59 [3] (0:10.63)	0:44.96 [5] (0:10.70)	0:34.26 [5] (0:11.27)	0:22.99 [7] (0:11.14)	0:11.85 [10] (0:11.85)				
Average Speed [km/h]	46.1	67.9	67.6	64.7	64.8	60.8				
Top Speed [km/h]	64.9	68.8	68.6	67.9	66.1	62.9				
Avg. Dist. to Rail [m]	2.3	1.0	1.1	2.1	2.4	2.8				
Avg. Stride Freq. [Hz]	2.3	2.4	2.4	2.3	2.4	2.3				
Avg. Stride Length [m]	5.7	7.7	7.9	7.7	7.6	7.4				

TAB





Report Created: Sat 21 January 2023 17:33 GMT+10

[] Ranking at each section and finish

-:--- No data available at this section

NA No data available



Page 12/14

Pizonie
11
0:08.62 (Overall)
69.6 (1000m)
Finished

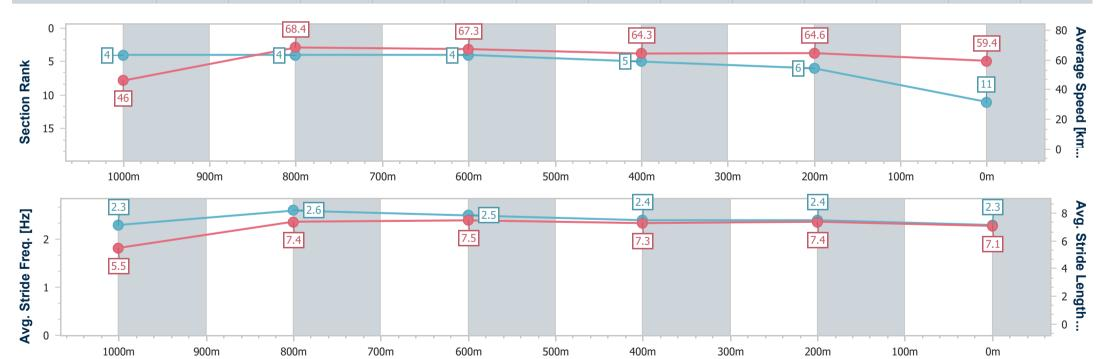


Race 9: GALLOPERS SPORTS CLUB BENCHMARK 85 Handicap - 1110m 21 January 2023 - 17:13



Track Rating: Good 3, Weather: Fine, Rail Position: +2.5m Entire ^R Course

Section	Overall	1000m	800m	600m	400m	200m				
Section Times	1:04.23 [11] (0:08.62)	0:55.61 [4] (0:10.52)	0:45.09 [4] (0:10.74)	0:34.35 [4] (0:11.14)	0:23.21 [5] (0:11.09)	0:12.12 [6] (0:12.12)				
Average Speed [km/h]	46.0	68.4	67.3	64.3	64.6	59.4				
Top Speed [km/h]	66.4	69.6	68.1	68.1	66.3	61.2				
Avg. Dist. to Rail [m]	1.1	0.9	0.4	0.7	2.4	1.1				
Avg. Stride Freq. [Hz]	2.3	2.6	2.5	2.4	2.4	2.3				
Avg. Stride Length [m]	5.5	7.4	7.5	7.3	7.4	7.1				



Report Created: Sat 21 January 2023 17:33 GMT+10

[] Ranking at each section and finish

-:--- No data available at this section

NA No data available



Page 13/14

Horse/Jockey Name	Luskin Hero
Final Rank	12
Fastest Section Time (Section)	0:08.80 (Overall)
Top Speed [km/h] (Section)	69.8 (1000m)
Race State	Finished



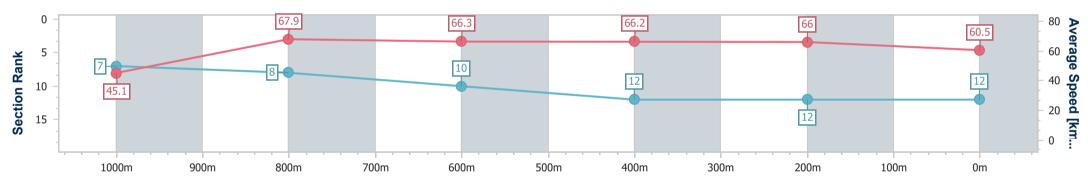
Race 9: GALLOPERS SPORTS CLUB BENCHMARK 85 Handicap - 1110m 21 January 2023 - 17:13

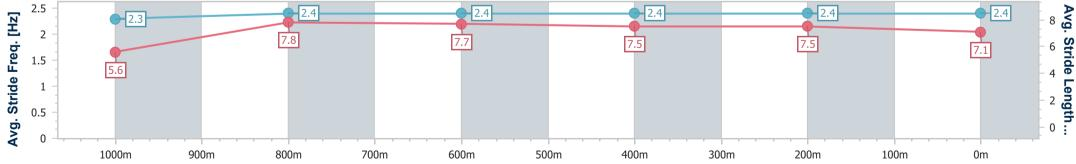


Track Rating: Good 3, Weather: Fine, Rail Position: +2.5m Entire [¯] Course

Section	Overall	1000m	800m	600m	400m	200m				
Section Times	1:04.26 [12] (0:08.80)	0:55.46 [7] (0:10.66)	0:44.80 [8] (0:10.95)	0:33.85 [10] (0:11.00)	0:22.85 [12] (0:10.94)	0:11.91 [12] (0:11.91)				
Average Speed [km/h]	45.1	67.9	66.3	66.2	66.0	60.5				
Top Speed [km/h]	65.0	69.8	68.5	68.0	67.5	64.6				
Avg. Dist. to Rail [m]	9.6	2.8	1.8	2.0	3.1	5.5				
Avg. Stride Freq. [Hz]	2.3	2.4	2.4	2.4	2.4	2.4				
Avg. Stride Length [m]	5.6	7.8	7.7	7.5	7.5	7.1				

TAB





Report Created: Sat 21 January 2023 17:33 GMT+10

[] Ranking at each section and finish

-:--- No data available at this section

NA No data available



Page 14/14