

Eagle Farm QLD Professional Race 3: QTIS JEWEL RACEDAY 18 MARCH QTIS Three-Year-Old Maiden Plate - 1200m 08 February 2023 - 14:14



Track Rating: Good 4, Weather: Fine, Rail Position: +8m Entire

Sectio Field 1		5				Overall 1:10.26 (0:13.47)	1000m 0:56.79 (0:10.71)	800m 0:46.08 (0:11.13)	600m 0:34.95 (0:11.42)	400m 0:23.53 (0:11.38)	200m 0:12.15 (0:12.15)		Last 600m 0:34.95	
Rank	TAE	3 Horse/Jockey	Barrier	Top Speed [km/h]	Fastest Section							Margin		Distance Travelled [m]
1	13	YASMEEN	2	68.4	0:10.81	1:10.26 [1]	0:56.22 [5]	0:45.28 [5]	0:34.47 [4]	0:23.27 [3]	0:12.12 [1]	1:10.26	0:34.47	
		James Orman		800m	800m	(0:14.04)	(0:10.94)	(0:10.81)	(0:11.20)	(0:11.15)	(0:12.12)			
2	6	READY AZZ EVA	5	67.5	0:10.88	1:10.81 [2]	0:56.64 [7]	0:45.70 [7]	0:34.82 [6]	0:23.70 [4]	0:12.28 [3]	3.2L	0:34.82	-2
		Ben Thompson		800m	800m	(0:14.17)	(0:10.94)	(0:10.88)	(0:11.12)	(0:11.42)	(0:12.28)			
3	11	PARTY SPIRIT	6	67.7	0:10.78	1:10.82 [3]	0:57.32 [2]	0:46.54 [2]	0:35.51 [2]	0:24.09 [1]	0:12.71 [2]	3.24L	0:35.51	+3
		Georgina Cartwright		800m	1000m	(0:13.50)	(0:10.78)	(0:11.03)	(0:11.42)	(0:11.38)	(0:12.71)			
4	10	LISAILI	7	67.7	0:10.91	1:11.80 [4]	0:57.65 [6]	0:46.74 [6]	0:35.83 [5]	0:24.44 [6]	0:13.04 [5]	9.05L	0:35.83	+6
		Melea Castle		1000m	1000m	(0:14.15)	(0:10.91)	(0:10.91)	(0:11.39)	(0:11.40)	(0:13.04)			
5	2	BIG SKY COUNTRY	8	68.4	0:10.71	1:11.83 [5]	0:58.36 [1]	0:47.65 [1]	0:36.50 [1]	0:24.93 [2]	0:13.13 [4]	9.19L	0:36.50	+5
		Ryan Maloney		1000m	1000m	(0:13.47)	(0:10.71)	(0:11.15)	(0:11.57)	(0:11.80)	(0:13.13)			
6	4	HULKAMANIA	1	67.3	0:10.85	1:12.85 [6]	0:59.02 [4]	0:48.17 [3]	0:37.15 [3]	0:25.71 [5]	0:13.64 [6]	15.22L	0:37.15	+0
		Elione Chaves		Overall	1000m	(0:13.83)	(0:10.85)	(0:11.02)	(0:11.44)	(0:12.07)	(0:13.64)			
7	8	SHADES OF LOUVRE	11	67.0	0:10.90	1:13.11 [7]	0:58.37 [8]	0:47.47 [8]	0:36.49 [8]	0:25.04 [8]	0:12.92 [8]	16.75L	0:36.49	+1
		Wendy Peel		800m	1000m	(0:14.74)	(0:10.90)	(0:10.98)	(0:11.45)	(0:12.12)	(0:12.92)			
8	3	DOMINANCE	3	67.0	0:11.13	1:13.42 [8]	0:59.67 [3]	0:48.47 [4]	0:37.34 [7]	0:25.49 [7]	0:13.17 [7]	18.53L	0:37.34	+6
		Justin Huxtable		Overall	800m	(0:13.75)	(0:11.20)	(0:11.13)	(0:11.85)	(0:12.32)	(0:13.17)			

Scratched: Bellzen (#1), Naval Trader (#5), Russian Sub (#7), Spirit Of Storm (#12), Suisse Scandal (#9)

Report Created: Wed 8 February 2023 16:23 GMT+ (Note: Timing is based on position data)

- [] Ranking at each section and finish
- -:--- No data available at this section

NA No data available

SCN Saddle cloth number

DNF Did not finish

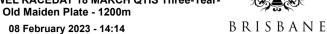
DNT Did not track



Page 1/9

Yasmeen
1
0:10.81 (800m)
68.4 (800m)
Finished

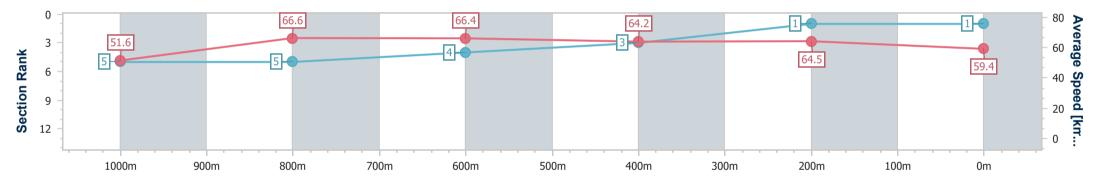


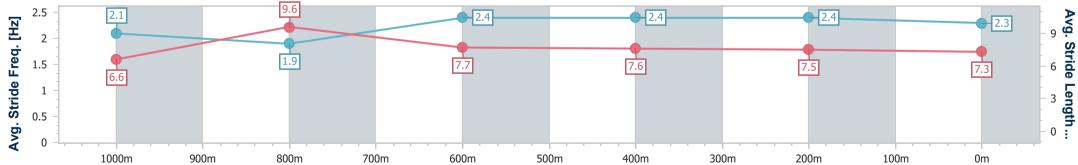


RACING CLUB

Track Rating: Good 4, Weather: Fine, Rail Position: +8m Entire

Section	Overall	1000m	800m	600m	400m	200m				
Section Times	1:10.26 [1 (0:14.04)	0:56.22 [5] (0:10.94)	0:45.28 [5] (0:10.81)	0:34.47 [4] (0:11.20)	0:23.27 [3] (0:11.15)	0:12.12 [1] (0:12.12)				
Average Speed [k	m/h] 51.6	66.6	66.4	64.2	64.5	59.4				
Top Speed [km/	h] 67.3	68.4	68.4	65.8	66.1	62.7				
Avg. Dist. to Rail	[m] 6.5	2.3	0.5	0.4	1.5	1.7				
Avg. Stride Freq.	[Hz] 2.1	1.9	2.4	2.4	2.4	2.3				
Avg. Stride Length	n [m] 6.6	9.6	7.7	7.6	7.5	7.3				





Report Created: Wed 8 February 2023 16:23 GMT+10

[] Ranking at each section and finish

-:--- No data available at this section

NA No data available



Page 2/9

Ready Azz Eva
2
0:10.88 (800m)
67.5 (800m)
Finished

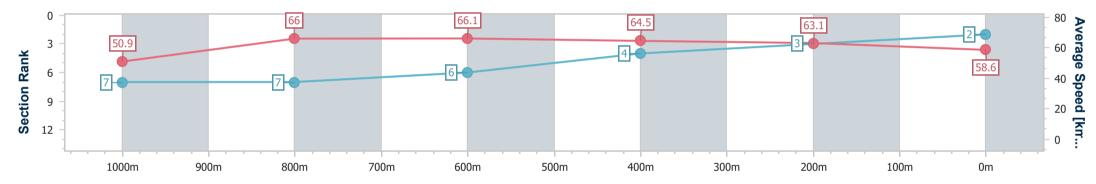


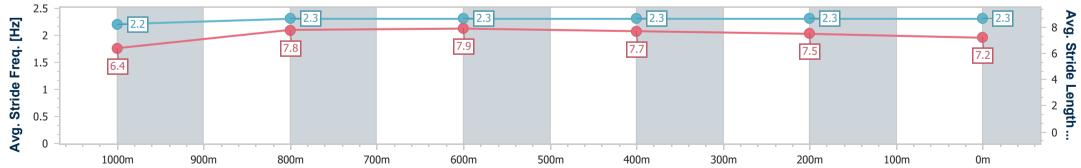
Eagle Farm QLD Professional Race 3: QTIS JEWEL RACEDAY 18 MARCH QTIS Three-Year-Old Maiden Plate - 1200m



08 February 2023 - 14:14 Track Rating: Good 4, Weather: Fine, Rail Position: +8m Entire

Section	Overall	1000m	800m	600m	400m	200m				
Section Times	1:10.81 [2] (0:14.17)	0:56.64 [7] (0:10.94)	0:45.70 [7] (0:10.88)	0:34.82 [6] (0:11.12)	0:23.70 [4] (0:11.42)	0:12.28 [3] (0:12.28)				
Average Speed [km/h]	50.9	66.0	66.1	64.5	63.1	58.6				
Top Speed [km/h]	65.3	67.4	67.5	65.5	64.2	61.7				
Avg. Dist. to Rail [m]	2.3	0.8	0.5	0.6	1.8	3.3				
Avg. Stride Freq. [Hz]	2.2	2.3	2.3	2.3	2.3	2.3				
Avg. Stride Length [m]	6.4	7.8	7.9	7.7	7.5	7.2				





Report Created: Wed 8 February 2023 16:23 GMT+10

[] Ranking at each section and finish

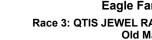
-:--- No data available at this section

NA No data available



Page 3/9

Horse/Jockey Name	Party Spirit
Final Rank	3
Fastest Section Time (Section)	0:10.78 (1000m)
Top Speed [km/h] (Section)	67.7 (800m)
Race State	Finished



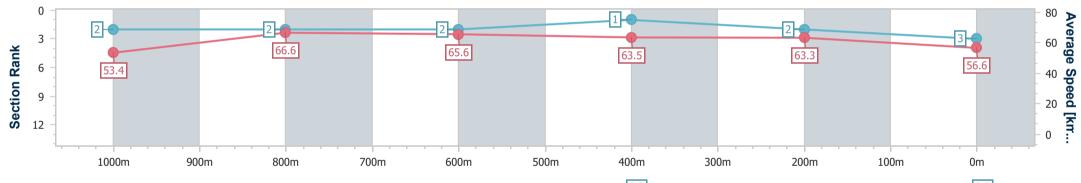
TAB

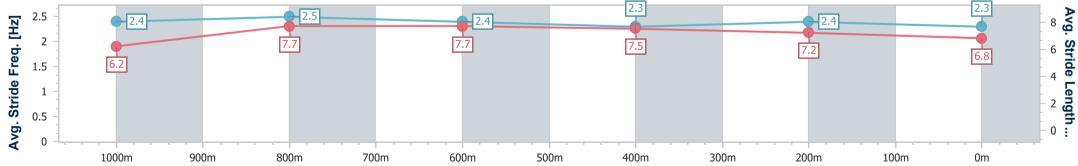
Eagle Farm QLD Professional Race 3: QTIS JEWEL RACEDAY 18 MARCH QTIS Three-Year-Old Maiden Plate - 1200m



08 February 2023 - 14:14 Track Rating: Good 4, Weather: Fine, Rail Position: +8m Entire

Section	Overall	1000m	800m	600m	400m	200m				
Section Times	1:10.82 [3] (0:13.50)	0:57.32 [2] (0:10.78)	0:46.54 [2] (0:11.03)	0:35.51 [2] (0:11.42)	0:24.09 [1] (0:11.38)	0:12.71 [2] (0:12.71)				
Average Speed [km/h]	53.4	66.6	65.6	63.5	63.3	56.6				
Top Speed [km/h]	67.4	67.3	67.7	64.2	65.5	60.5				
Avg. Dist. to Rail [m]	4.5	2.5	1.7	1.0	1.0	0.5				
Avg. Stride Freq. [Hz]	2.4	2.5	2.4	2.3	2.4	2.3				
Avg. Stride Length [m]	6.2	7.7	7.7	7.5	7.2	6.8				





Report Created: Wed 8 February 2023 16:23 GMT+10

[] Ranking at each section and finish

No data available at this section $\{a_i^*\}_{i=1,\dots,n-1}$

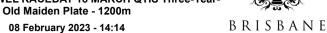
NA No data available



Page 4/9

Horse/Jockey Name	Lisaili
Final Rank	4
Fastest Section Time (Section)	0:10.91 (1000m)
Top Speed [km/h] (Section)	67.7 (1000m)
Race State	Finished

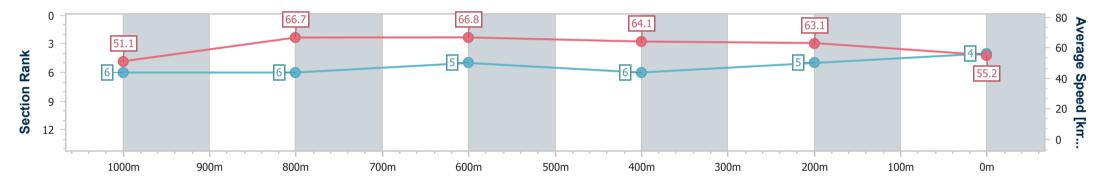


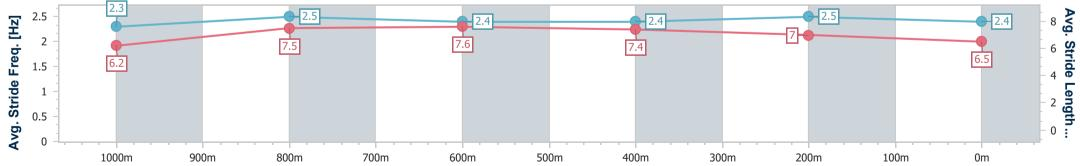


RACING CLUB

Track Rating: Good 4, Weather: Fine, Rail Position: +8m Entire

Section	Overall	1000m	800m	600m	400m	200m				
Section Times	1:11.80 [4] (0:14.15)	0:57.65 [6] (0:10.91)	0:46.74 [6] (0:10.91)	0:35.83 [5] (0:11.39)	0:24.44 [6] (0:11.40)	0:13.04 [5] (0:13.04)				
Average Speed [km/h]	51.1	66.7	66.8	64.1	63.1	55.2				
Top Speed [km/h]	65.0	67.7	67.7	67.0	64.9	60.4				
Avg. Dist. to Rail [m]	4.3	2.6	2.1	3.1	5.9	4.8				
Avg. Stride Freq. [Hz]	2.3	2.5	2.4	2.4	2.5	2.4				
Avg. Stride Length [m]	6.2	7.5	7.6	7.4	7.0	6.5				





Report Created: Wed 8 February 2023 16:23 GMT+10

[] Ranking at each section and finish

-:--- No data available at this section

NA No data available

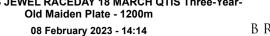


Page 5/9

<u> </u>	

Horse/Jockey Name	Big Sky Country
Final Rank	5
Fastest Section Time (Section)	0:10.71 (1000m)
Top Speed [km/h] (Section)	68.4 (1000m)
Race State	Finished

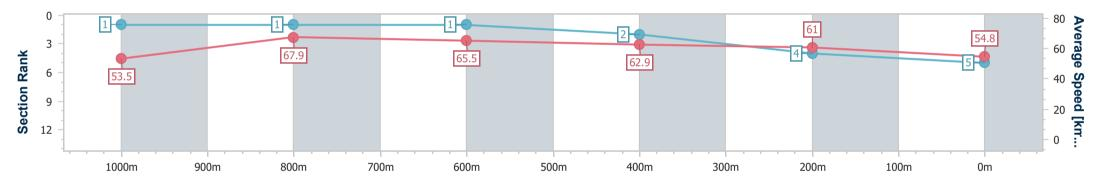


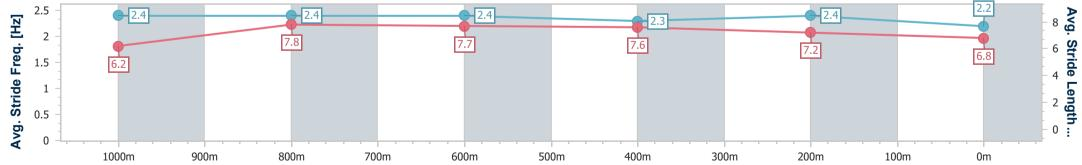




Track Rating: Good 4, Weather: Fine, Rail Position: +8m Entire

Section	Overall	1000m	800m	600m	400m	200m				
Section Times	1:11.83 [5] (0:13.47)	0:58.36 [1] (0:10.71)	0:47.65 [1] (0:11.15)	0:36.50 [1] (0:11.57)	0:24.93 [2] (0:11.80)	0:13.13 [4] (0:13.13)				
Average Speed [km/h]	53.5	67.9	65.5	62.9	61.0	54.8				
Top Speed [km/h]	67.8	68.4	67.0	64.2	63.1	58.0				
Avg. Dist. to Rail [m]	3.8	2.2	3.1	2.2	4.0	3.2				
Avg. Stride Freq. [Hz]	2.4	2.4	2.4	2.3	2.4	2.2				
Avg. Stride Length [m]	6.2	7.8	7.7	7.6	7.2	6.8				





Report Created: Wed 8 February 2023 16:23 GMT+10

[] Ranking at each section and finish

-:--- No data available at this section

NA No data available



Page 6/9

Horse/Jockey Name	Hulkamania
Final Rank	6
Fastest Section Time (Section)	0:10.85 (1000m)
Top Speed [km/h] (Section)	67.3 (Overall)
Race State	Finished

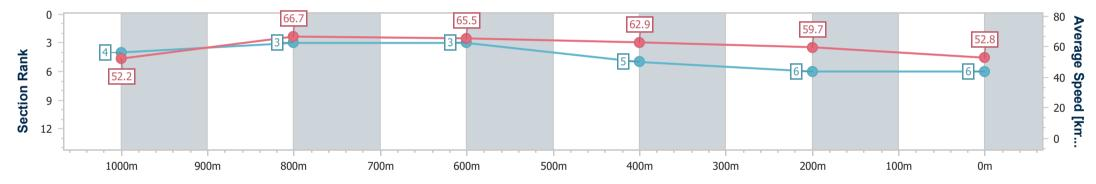


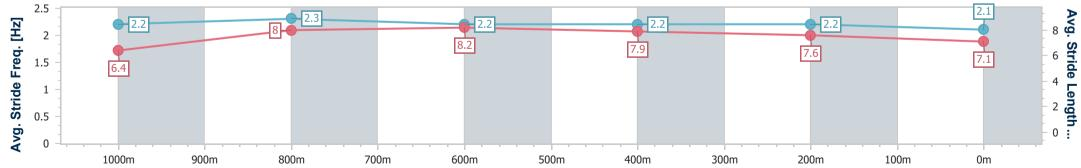
Old Maiden Plate - 1200m 08 February 2023 - 14:14 B R



Track Rating: Good 4, Weather: Fine, Rail Position: +8m Entire

Section	Overall	1000m	800m	600m	400m	200m			
Section Times	1:12.85 [6] (0:13.83)	0:59.02 [4] (0:10.85)	0:48.17 [3] (0:11.02)	0:37.15 [3] (0:11.44)	0:25.71 [5] (0:12.07)	0:13.64 [6] (0:13.64)			
Average Speed [km/h]	52.2	66.7	65.5	62.9	59.7	52.8			
Top Speed [km/h]	67.3	67.3	66.8	64.0	63.0	56.4			
Avg. Dist. to Rail [m]	1.4	1.1	0.5	0.6	2.6	2.4			
Avg. Stride Freq. [Hz]	2.2	2.3	2.2	2.2	2.2	2.1			
Avg. Stride Length [m]	6.4	8.0	8.2	7.9	7.6	7.1			





Report Created: Wed 8 February 2023 16:23 GMT+10

[] Ranking at each section and finish

-:--- No data available at this section

NA No data available

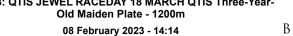


Page 7/9

Horse/Jockey Name	Shades Of Louvre
Final Rank	7
Fastest Section Time (Section)	0:10.90 (1000m)
Top Speed [km/h] (Section)	67.0 (800m)
Race State	Finished



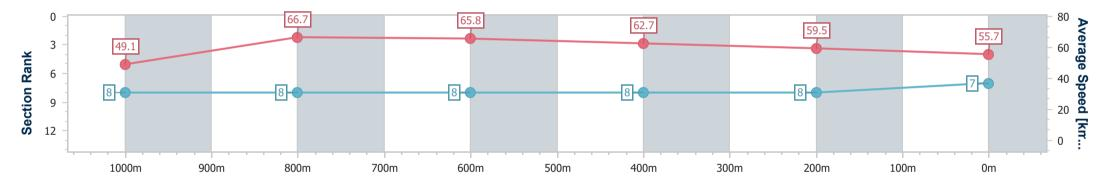
Eagle Farm QLD Professional Race 3: QTIS JEWEL RACEDAY 18 MARCH QTIS Three-Year-

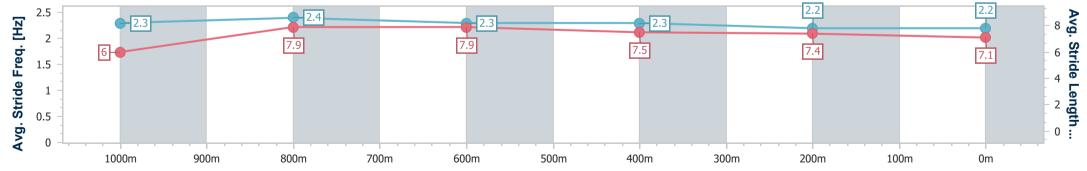




Track Rating: Good 4, Weather: Fine, Rail Position: +8m Entire

Section	Overall	1000m	800m	600m	400m	200m			
Section Times	1:13.11 [7] (0:14.74)	0:58.37 [8] (0:10.90)	0:47.47 [8] (0:10.98)	0:36.49 [8] (0:11.45)	0:25.04 [8] (0:12.12)	0:12.92 [8] (0:12.92)			
Average Speed [km/h]	49.1	66.7	65.8	62.7	59.5	55.7			
Top Speed [km/h]	64.1	67.0	67.0	64.2	61.6	58.0			
Avg. Dist. to Rail [m]	8.8	2.1	0.6	0.6	1.7	1.7			
Avg. Stride Freq. [Hz]	2.3	2.4	2.3	2.3	2.2	2.2			
Avg. Stride Length [m]	6.0	7.9	7.9	7.5	7.4	7.1			





Report Created: Wed 8 February 2023 16:23 GMT+10

[] Ranking at each section and finish

No data available at this section -0----

No data available NA



Page 8/9

Horse/Jockey Name	Dominance
Final Rank	8
Fastest Section Time (Section)	0:11.13 (800m)
Top Speed [km/h] (Section)	67.0 (Overall)
Race State	Finished

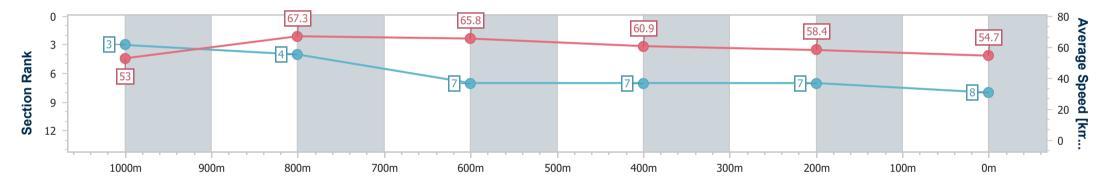


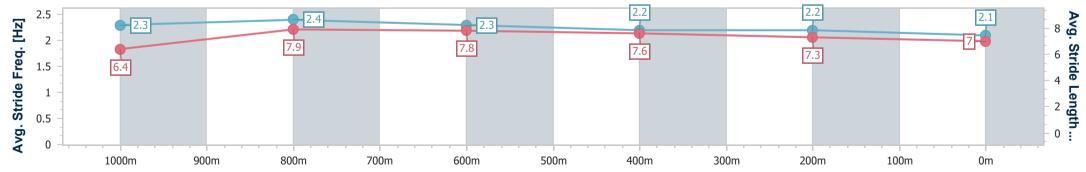
Eagle Farm QLD Professional Race 3: QTIS JEWEL RACEDAY 18 MARCH QTIS Three-Year-Old Maiden Plate - 1200m



08 February 2023 - 14:14 Track Rating: Good 4, Weather: Fine, Rail Position: +8m Entire

Section	Overall	1000m	800m	600m	400m	200m				
Section Times	1:13.42 [8] (0:13.75)	0:59.67 [3] (0:11.20)	0:48.47 [4] (0:11.13)	0:37.34 [7] (0:11.85)	0:25.49 [7] (0:12.32)	0:13.17 [7] (0:13.17)				
Average Speed [km/h]	53.0	67.3	65.8	60.9	58.4	54.7				
Top Speed [km/h]	67.0	66.6	67.0	64.2	59.1	57.6				
Avg. Dist. to Rail [m]	2.0	3.5	3.6	0.6	2.1	3.1				
Avg. Stride Freq. [Hz]	2.3	2.4	2.3	2.2	2.2	2.1				
Avg. Stride Length [m]	6.4	7.9	7.8	7.6	7.3	7.0				





Report Created: Wed 8 February 2023 16:23 GMT+10

[] Ranking at each section and finish

-:--- No data available at this section

NA No data available



Page 9/9