

Race 1: TATTERSALL'S LIFE MEMBERS QTIS Two-Year-Old Handicap -1350m

BRISBANE RACING CLUB

25 February 2023 - 12:02

Track Rating: Good 4, Weather: Fine, Rail Position: +3m Entire Course

Section Field		5				Overall 1:20.16 (0:11.04)	1200m 1:09.12 (0:10.70)	1000m 0:58.42 (0:11.08)	800m 0:47.34 (0:12.04)	600m 0:35.30 (0:12.12)	400m 0:23.18 (0:11.47)	Last 600m 0:35.30	
Rank	TAB	B Horse/Jockey	Barrier	Top Speed [km/h]	Fastest Section								Distance Travelled [m]
1	2	FELIX THE SCAT	1	66.8	0:10.95	1:20.16 [1]	1:08.68 [7]	0:57.73 [7]	0:46.51 [7]	0:34.83 [6]	0:22.93 [5]	0:34.83	
		Mark Du Plessis		1200m	1200m	(0:11.48)	(0:10.95)	(0:11.22)	(0:11.68)	(0:11.90)	(0:11.22)		
2	6	CRIMSON WARNING	7	67.6	0:10.82	1:20.87 [2]	1:09.83 [1]	0:59.01 [3]	0:47.75 [3]	0:35.72 [4]	0:23.66 [4]	0:35.72	+4
		Jim Byrne		1200m	1200m	(0:11.04)	(0:10.82)	(0:11.26)	(0:12.03)	(0:12.06)	(0:11.65)		
3	7	MISHANI MYSTIQUE	6	66.9	0:10.86	1:20.94 [3]	1:09.83 [4]	0:58.97 [4]	0:47.64 [4]	0:35.64 [5]	0:23.65 [6]	0:35.64	+5
		Larry Cassidy		1200m	1200m	(0:11.11)	(0:10.86)	(0:11.33)	(0:12.00)	(0:11.99)	(0:11.55)		
4	5	STORM FORCE TEN	3	68.0	0:10.73	1:20.98 [4]	1:09.94 [2]	0:59.21 [2]	0:48.16 [2]	0:36.12 [2]	0:24.00 [2]	0:36.12	+3
		Andrew Mallyon		1200m	1200m	(0:11.04)	(0:10.73)	(0:11.05)	(0:12.04)	(0:12.12)	(0:11.62)		
5	1	ADELAD	5	67.4	0:10.94	1:21.18 [5]	1:09.64 [8]	0:58.70 [8]	0:47.39 [8]	0:35.52 [8]	0:23.60 [7]	0:35.52	+1
		James Orman		1200m	1200m	(0:11.54)	(0:10.94)	(0:11.31)	(0:11.87)	(0:11.92)	(0:11.49)		
6	3	BEASTICON	4	67.3	0:10.88	1:21.21 [6]	1:10.00 [6]	0:59.12 [6]	0:47.88 [6]	0:36.02 [7]	0:24.03 [8]	0:36.02	+4
		Anthony Allen		1000m	1200m	(0:11.21)	(0:10.88)	(0:11.24)	(0:11.86)	(0:11.99)	(0:11.63)		
7	4	SAXON BRAVE	8	68.5	0:10.65	1:21.79 [7]	1:10.70 [3]	1:00.05 [1]	0:48.95 [1]	0:36.90 [1]	0:24.80 [1]	0:36.90	+2
		Noriyuki Masuda		1200m	1200m	(0:11.09)	(0:10.65)	(0:11.10)	(0:12.05)	(0:12.10)	(0:11.90)		
8	8	O'POLLY	2	67.2	0:10.87	1:22.08 [8]	1:10.89 [5]	1:00.02 [5]	0:48.71 [5]	0:36.98 [3]	0:24.88 [3]	0:36.98	+0
		Angela Jones		1200m	1200m	(0:11.19)	(0:10.87)	(0:11.31)	(0:11.73)	(0:12.10)	(0:11.90)		

Report Created: Sat 25 February 2023 12:49 GMT+ (Note: Timing is based on position data)

[] Ranking at each section and finish No data available at this section

NA

No data available

SCN Saddle cloth number DNF Did not finish DNT Did not track





Race 1: TATTERSALL'S LIFE MEMBERS QTIS Two-Year-Old Handicap - 1350m



25 February 2023 - 12:02

Track Rating: Good 4, Weather: Fine, Rail Position: +3m Entire Course

 Section
 200m
 Last 600m

 Field Times
 0:11.71 (0:11.71)
 0:35.30

Rank	TAE	3 Horse/Jockey	Barrier	Top Speed [km/h]	Fastest Section		Margin		Dis Trave
1	2	FELIX THE SCAT	1	66.8	0:10.95	0:11.71 [1]	1:20.16	0:34.83	
		Mark Du Plessis		1200m	1200m	(0:11.71)			
2	6	CRIMSON WARNING	7	67.6	0:10.82	0:12.01 [3]	4.17L	0:35.72	
		Jim Byrne		1200m	1200m	(0:12.01)			
3	7	MISHANI MYSTIQUE	6	66.9	0:10.86	0:12.10 [4]	4.56L	0:35.64	
		Larry Cassidy		1200m	1200m	(0:12.10)			
4	5	STORM FORCE TEN	3	68.0	0:10.73	0:12.38 [2]	4.84L	0:36.12	
		Andrew Mallyon		1200m	1200m	(0:12.38)			
5	1	ADELAD	5	67.4	0:10.94	0:12.11 [7]	5.99L	0:35.52	
		James Orman		1200m	1200m	(0:12.11)			
6	3	BEASTICON	4	67.3	0:10.88	0:12.40 [8]	6.15L	0:36.02	
		Anthony Allen		1000m	1200m	(0:12.40)			
7	4	SAXON BRAVE	8	68.5	0:10.65	0:12.90 [5]	9.6L	0:36.90	
		Noriyuki Masuda		1200m	1200m	(0:12.90)			
8	8	O'POLLY	2	67.2	0:10.87	0:12.98 [6]	11.28L	0:36.98	
		Angela Jones		1200m	1200m	(0:12.98)			

Report Created: Sat 25 February 2023 12:49 GMT+ (Note: Timing is based on position data)

[] Ranking at each section and finish :--.- No data available at this section

No data available

NA

SCN Saddle cloth number
DNF Did not finish
DNT Did not track





Horse/Jockey Name Felix The Scat Final Rank 1 Fastest Section Time (Section) 0:10.95 (1200m) Top Speed [km/h] (Section) 66.8 (1200m) Race State Finished



Doomben QLD Professional

Race 1: TATTERSALL'S LIFE MEMBERS QTIS Two-Year-Old Handicap - 1350m

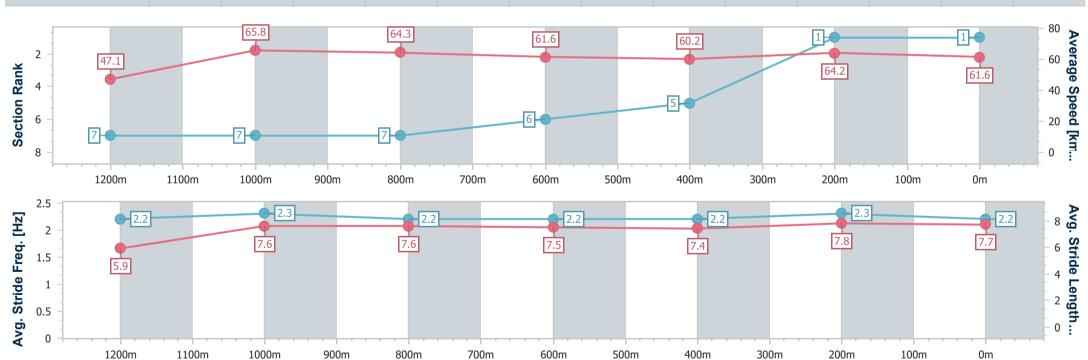


25 February 2023 - 12:02

Track Rating: Good 4, Weather: Fine, Rail Position: +3m Entire Course

RKI	2 B	AN	Ė
RAC	ING	CLU	В

Section	Overall	1200m	1000m	800m	600m	400m	200m
Section Times	1:20.16 [1] (0:11.48)	1:08.68 [7] (0:10.95)	0:57.73 [7] (0:11.22)	0:46.51 [7] (0:11.68)	0:34.83 [6] (0:11.90)	0:22.93 [5] (0:11.22)	0:11.71 [1] (0:11.71)
Average Speed [km/h]	47.1	65.8	64.3	61.6	60.2	64.2	61.6
Top Speed [km/h]	64.0	66.8	66.7	63.8	62.2	65.8	63.3
Avg. Dist. to Rail [m]	1.8	0.7	0.3	0.1	0.7	0.9	0.3
Avg. Stride Freq. [Hz]	2.2	2.3	2.2	2.2	2.2	2.3	2.2
Avg. Stride Length [m]	5.9	7.6	7.6	7.5	7.4	7.8	7.7



Report Created: Sat 25 February 2023 12:49 GMT+10

[] Ranking at each section and finish

-:--- No data available at this section

NA No data available



Page 3/10



Horse/Jockey Name Crimson Warning Final Rank 2 Fastest Section Time (Section) Top Speed [km/h] (Section) Race State Crimson Warning 6 67.6 (1200m) Finished



Doomben QLD Professional

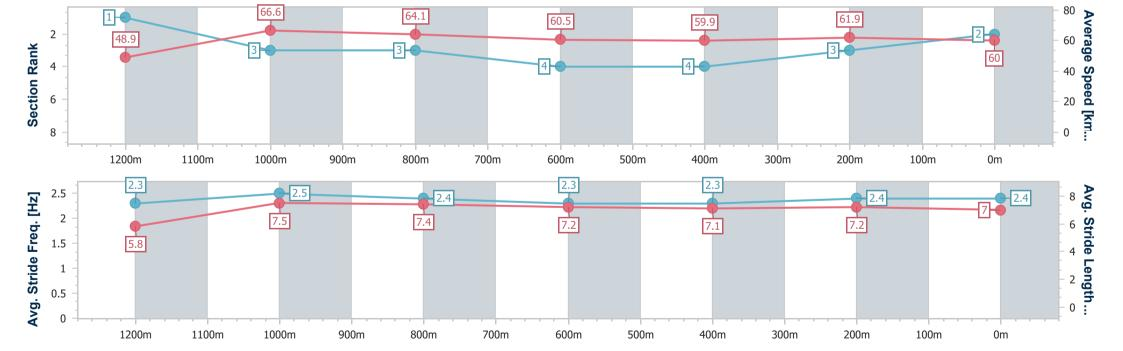
Race 1: TATTERSALL'S LIFE MEMBERS QTIS Two-Year-Old Handicap - 1350m



25 February 2023 - 12:02

Track Rating: Good 4, Weather: Fine, Rail Position: +3m Entire Course

Section	Overall	1200m	1000m	800m	600m	400m	200m
Section Times	1:20.87 [2] (0:11.04)	1:09.83 [1] (0:10.82)	0:59.01 [3] (0:11.26)	0:47.75 [3] (0:12.03)	0:35.72 [4] (0:12.06)	0:23.66 [4] (0:11.65)	0:12.01 [3] (0:12.01)
Average Speed [km/h]	48.9	66.6	64.1	60.5	59.9	61.9	60.0
Top Speed [km/h]	65.2	67.6	65.5	62.2	61.0	63.2	62.8
Avg. Dist. to Rail [m]	6.3	3.3	2.0	1.6	0.6	2.5	1.7
Avg. Stride Freq. [Hz]	2.3	2.5	2.4	2.3	2.3	2.4	2.4
Avg. Stride Length [m]	5.8	7.5	7.4	7.2	7.1	7.2	7.0



Report Created: Sat 25 February 2023 12:49 GMT+10

[] Ranking at each section and finish

-:--- No data available at this section

NA No data available



Page 4/10



Horse/Jockey Name	Mishani Mystique
Final Rank	3
Fastest Section Time (Section)	0:10.86 (1200m)
Top Speed [km/h] (Section)	66.9 (1200m)
Race State	Finished



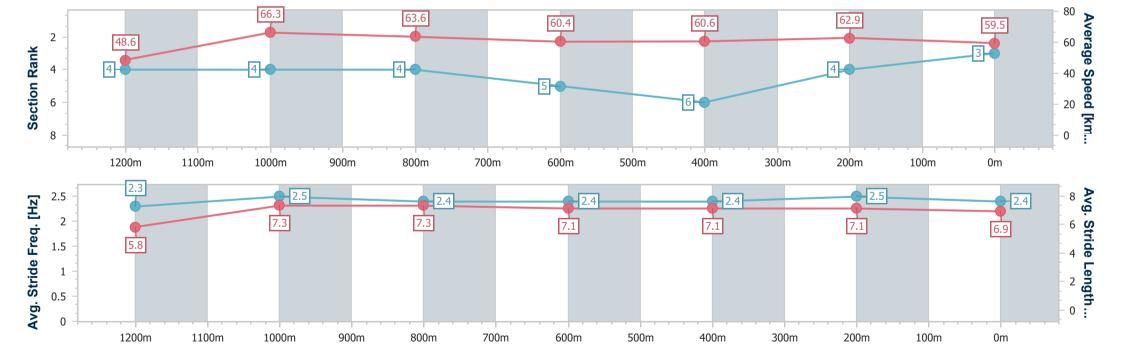
Race 1: TATTERSALL'S LIFE MEMBERS QTIS Two-Year-Old Handicap - 1350m



25 February 2023 - 12:02

Track Rating: Good 4, Weather: Fine, Rail Position: +3m Entire Course

Section	Overall	1200m	1000m	800m	600m	400m	200m	
Section Times	1:20.94 [3] (0:11.11)	1:09.83 [4] (0:10.86)	0:58.97 [4] (0:11.33)	0:47.64 [4] (0:12.00)	0:35.64 [5] (0:11.99)	0:23.65 [6] (0:11.55)	0:12.10 [4] (0:12.10)	
Average Speed [km/h]	48.6	66.3	63.6	60.4	60.6	62.9	59.5	
Top Speed [km/h]	65.2	66.9	66.3	62.9	62.2	63.5	62.1	
Avg. Dist. to Rail [m]	4.6	1.5	0.7	1.4	1.6	5.0	4.3	
Avg. Stride Freq. [Hz]	2.3	2.5	2.4	2.4	2.4	2.5	2.4	
Avg. Stride Length [m]	5.8	7.3	7.3	7.1	7.1	7.1	6.9	



Report Created: Sat 25 February 2023 12:49 GMT+10

[] Ranking at each section and finish

-:--- No data available at this section

NA No data available



Page 5/10



Horse/Jockey Name	Storm Force Ten
Final Rank	4
Fastest Section Time (Section)	0:10.73 (1200m)
Top Speed [km/h] (Section)	68.0 (1200m)
Race State	Finished



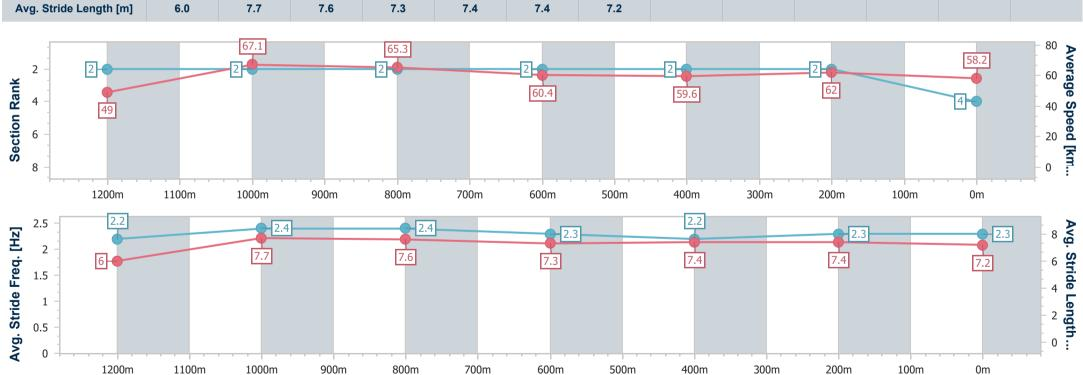
Race 1: TATTERSALL'S LIFE MEMBERS QTIS Two-Year-Old Handicap - 1350m



Track Rating

25 February 2023 - 12:02	BRISBANE
g: Good 4, Weather: Fine, Rail Position: +3m Entire	RACING CLUB
Course	

Section	Overall	1200m	1000m	800m	600m	400m	200m		
Section Times	1:20.98 [4] (0:11.04)	1:09.94 [2] (0:10.73)	0:59.21 [2] (0:11.05)	0:48.16 [2] (0:12.04)	0:36.12 [2] (0:12.12)	0:24.00 [2] (0:11.62)	0:12.38 [2] (0:12.38)		
Average Speed [km/h]	49.0	67.1	65.3	60.4	59.6	62.0	58.2		
Top Speed [km/h]	64.3	68.0	67.8	62.7	61.0	63.6	61.2		
Avg. Dist. to Rail [m]	3.2	1.2	1.3	2.0	0.9	0.4	1.0		
Avg. Stride Freq. [Hz]	2.2	2.4	2.4	2.3	2.2	2.3	2.3		
Avg. Stride Length [m]	6.0	7.7	7.6	7.3	7.4	7.4	7.2		



Report Created: Sat 25 February 2023 12:49 GMT+10

Ranking at each section and finish []

No data available at this section -:----

No data available NA



Page 6/10



Horse/Jockey Name	Adelad
Final Rank	5
Fastest Section Time (Section)	0:10.94 (1200m)
Top Speed [km/h] (Section)	67.4 (1200m)
Race State	Finished



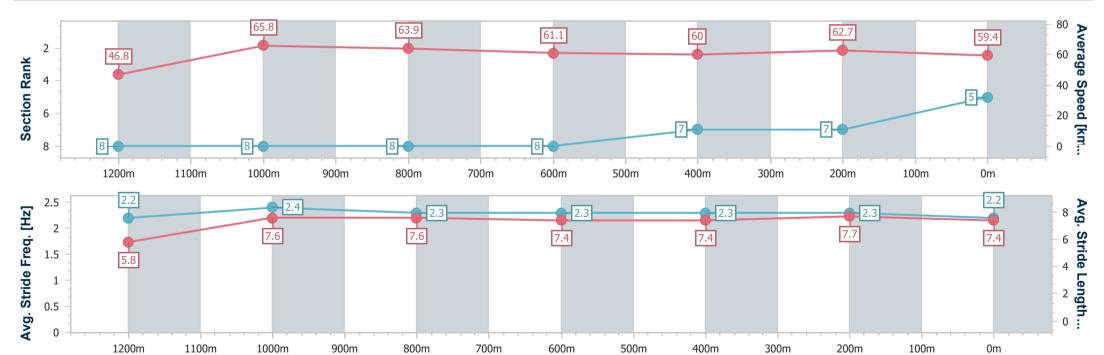
Race 1: TATTERSALL'S LIFE MEMBERS QTIS Two-Year-Old Handicap - 1350m



25 February 2023 - 12:02

Track Rating: Good 4, Weather: Fine, Rail Position: +3m Entire Course

Section	Overall	1200m	1000m	800m	600m	400m	200m			
Section Times	1:21.18 [5] (0:11.54)	1:09.64 [8] (0:10.94)	0:58.70 [8] (0:11.31)	0:47.39 [8] (0:11.87)	0:35.52 [8] (0:11.92)	0:23.60 [7] (0:11.49)	0:12.11 [7] (0:12.11)			
Average Speed [km/h]	46.8	65.8	63.9	61.1	60.0	62.7	59.4			
Top Speed [km/h]	65.2	67.4	67.1	62.3	62.3	63.8	62.3			
Avg. Dist. to Rail [m]	4.1	1.8	1.7	1.1	1.1	1.1	0.9			
Avg. Stride Freq. [Hz]	2.2	2.4	2.3	2.3	2.3	2.3	2.2			
Avg. Stride Length [m]	5.8	7.6	7.6	7.4	7.4	7.7	7.4			



Report Created: Sat 25 February 2023 12:49 GMT+10

[] Ranking at each section and finish

-:--- No data available at this section

NA No data available



Page 7/10



Horse/Jockey Name Beasticon **Final Rank** 6 **Fastest Section Time (Section)** 0:10.88 (1200m) Top Speed [km/h] (Section) 67.3 (1000m) Race State Finished



Doomben QLD Professional

Race 1: TATTERSALL'S LIFE MEMBERS QTIS Two-Year-Old Handicap - 1350m

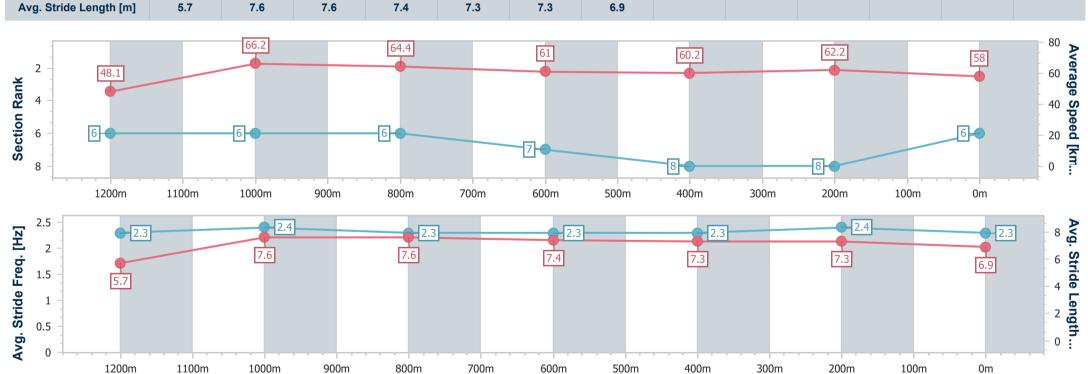


25 Enhruany 2022 42:02

Track R

25 February 2023 - 12:02	DKISDKINE
Rating: Good 4, Weather: Fine, Rail Position: +3m Entire Course	RACING CLUB

Section	Overall	1200m	1000m	800m	600m	400m	200m
Section Times	1:21.21 [6] (0:11.21)	1:10.00 [6] (0:10.88)	0:59.12 [6] (0:11.24)	0:47.88 [6] (0:11.86)	0:36.02 [7] (0:11.99)	0:24.03 [8] (0:11.63)	0:12.40 [8] (0:12.40)
Average Speed [km/h]	48.1	66.2	64.4	61.0	60.2	62.2	58.0
Top Speed [km/h]	64.4	67.0	67.3	63.1	61.9	64.2	63.0
Avg. Dist. to Rail [m]	3.8	1.7	1.9	0.8	0.5	3.5	3.5
Avg. Stride Freq. [Hz]	2.3	2.4	2.3	2.3	2.3	2.4	2.3
Avg. Stride Length [m]	5.7	7.6	7.6	7.4	7.3	7.3	6.9



Report Created: Sat 25 February 2023 12:49 GMT+10

[] Ranking at each section and finish

No data available at this section -0----

NA No data available



Page 8/10



Horse/Jockey Name	Saxon Brave
Final Rank	7
Fastest Section Time (Section)	0:10.65 (1200m)
Top Speed [km/h] (Section)	68.5 (1200m)
Race State	Finished



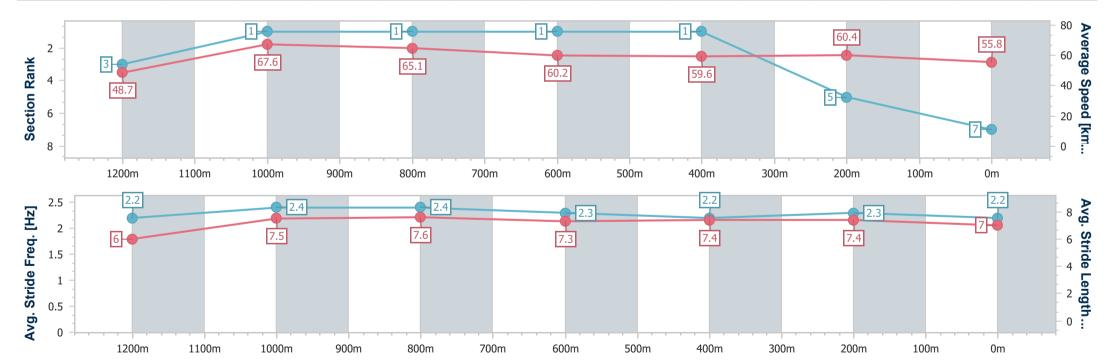
Race 1: TATTERSALL'S LIFE MEMBERS QTIS Two-Year-Old Handicap - 1350m



25 February 2023 - 12:02

Track Rating: Good 4, Weather: Fine, Rail Position: +3m Entire Course

Section	Overall	1200m	1000m	800m	600m	400m	200m
Section Times	1:21.79 [7] (0:11.09)	1:10.70 [3] (0:10.65)	1:00.05 [1] (0:11.10)	0:48.95 [1] (0:12.05)	0:36.90 [1] (0:12.10)	0:24.80 [1] (0:11.90)	0:12.90 [5] (0:12.90)
Average Speed [km/h]	48.7	67.6	65.1	60.2	59.6	60.4	55.8
Top Speed [km/h]	65.7	68.5	68.1	61.8	60.1	61.3	59.3
Avg. Dist. to Rail [m]	8.3	4.4	2.0	1.3	0.4	0.4	0.5
Avg. Stride Freq. [Hz]	2.2	2.4	2.4	2.3	2.2	2.3	2.2
Avg. Stride Length [m]	6.0	7.5	7.6	7.3	7.4	7.4	7.0



Report Created: Sat 25 February 2023 12:49 GMT+10

[] Ranking at each section and finish

-:--- No data available at this section

NA No data available



Page 9/10



Horse/Jockey Name O'polly Final Rank 8 Fastest Section Time (Section) Top Speed [km/h] (Section) Race State O'polly 67.2 (1200m) Finished



Doomben QLD Professional

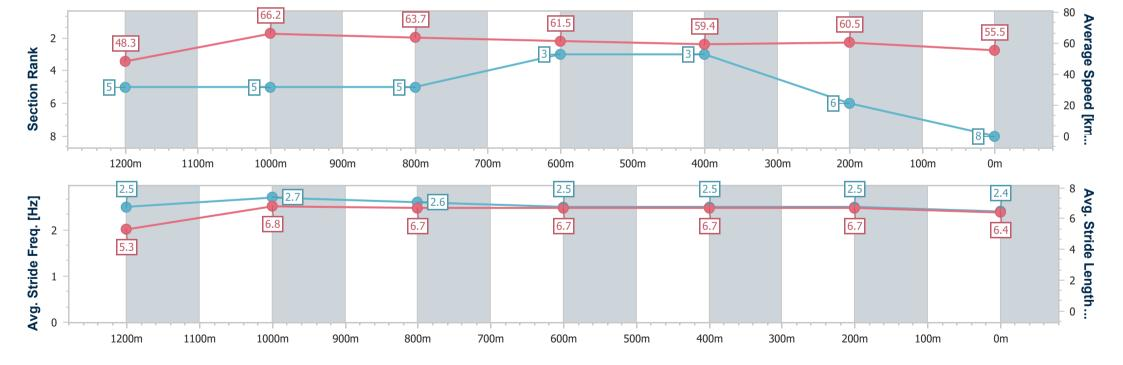
Race 1: TATTERSALL'S LIFE MEMBERS QTIS Two-Year-Old Handicap - 1350m



25 February 2023 - 12:02

Track Rating: Good 4, Weather: Fine, Rail Position: +3m Entire Course

Section	Overall	1200m	1000m	800m	600m	400m	200m			
Section Times	1:22.08 [8] (0:11.19)	1:10.89 [5] (0:10.87)	1:00.02 [5] (0:11.31)	0:48.71 [5] (0:11.73)	0:36.98 [3] (0:12.10)	0:24.88 [3] (0:11.90)	0:12.98 [6] (0:12.98)			
Average Speed [km/h]	48.3	66.2	63.7	61.5	59.4	60.5	55.5			
Top Speed [km/h]	65.6	67.2	66.4	64.4	60.6	61.6	58.7			
Avg. Dist. to Rail [m]	2.4	1.3	0.4	0.3	0.5	0.2	0.3			
Avg. Stride Freq. [Hz]	2.5	2.7	2.6	2.5	2.5	2.5	2.4			
Avg. Stride Length [m]	5.3	6.8	6.7	6.7	6.7	6.7	6.4			



Report Created: Sat 25 February 2023 12:49 GMT+10

[] Ranking at each section and finish

-:--- No data available at this section

NA No data available



Page 10/10