

Race 8: TAB QTIS Three-Year-Old Class 2 Handicap - 1200m

26 February 2023 - 16:51



Track Rating: Soft 5, Weather: Fine, Rail Position: +9m Entire Course

Section Field		5				Overall 1:11.66 (0:13.31)	1000m 0:58.35 (0:11.35)	800m 0:47.00 (0:11.91)	600m 0:35.09 (0:11.78)	400m 0:23.31 (0:11.50)	200m 0:11.81 (0:11.81)		Last 600m 0:35.09	
Rank	TAE	3 Horse/Jockey	Barrier	Top Speed [km/h]	Fastest Section							Margin		Distance Travelled [m]
1	9	ALTAR BOY	1	68.7	0:11.23	1:11.66 [1]	0:57.82 [7]	0:46.59 [6]	0:34.65 [6]	0:22.98 [7]	0:11.69 [3]	1:11.66	0:34.65	
		Ryan Maloney		1000m	1000m	(0:13.84)	(0:11.23)	(0:11.94)	(0:11.67)	(0:11.29)	(0:11.69)			
2	6	BROOKHAVEN	16	66.1	0:11.02	1:11.69 [2]	0:57.46 [11]	0:46.03 [11]	0:34.13 [10]	0:22.62 [9]	0:11.60 [7]	0.1L	0:34.13	-1
		Justin Huxtable		400m	400m	(0:14.23)	(0:11.43)	(0:11.90)	(0:11.51)	(0:11.02)	(0:11.60)			
3	7	DEALING'S DONE	3	65.2	0:11.25	1:11.76 [3]	0:57.77 [10]	0:46.39 [8]	0:34.45 [8]	0:22.94 [8]	0:11.69 [6]	0.4L	0:34.45	-1
		Nikita Beriman		Overall	400m	(0:13.99)	(0:11.38)	(0:11.94)	(0:11.51)	(0:11.25)	(0:11.69)			
4	10	SIMPLY BETTER	5	65.8	0:11.39	1:12.24 [4]	0:58.79 [4]	0:47.40 [5]	0:35.48 [3]	0:23.78 [3]	0:12.34 [2]	3.2L	0:35.48	+0
		Kyle Wilson-Taylor		Overall	1000m	(0:13.45)	(0:11.39)	(0:11.92)	(0:11.70)	(0:11.44)	(0:12.34)			
5	4	MAJORELLE	9	67.3	0:11.30	1:12.30 [5]	0:58.92 [2]	0:47.62 [2]	0:35.68 [2]	0:23.88 [2]	0:12.29 [5]	3.4L	0:35.68	-3
		Jag Guthmann-Chester		Overall	1000m	(0:13.38)	(0:11.30)	(0:11.94)	(0:11.80)	(0:11.59)	(0:12.29)			
6	2	HEROIC SON	18	66.3	0:11.17	1:12.34 [6]	0:58.01 [12]	0:46.38 [12]	0:34.45 [12]	0:23.03 [12]	0:11.86 [10]	3.6L	0:34.45	+1
		Adin Thompson		400m	400m	(0:14.33)	(0:11.63)	(0:11.93)	(0:11.42)	(0:11.17)	(0:11.86)			
7	14	LOST MEDIA	8	67.6	0:11.27	1:12.41 [7]	0:58.61 [6]	0:47.29 [7]	0:35.39 [7]	0:23.83 [4]	0:12.56 [1]	3.9L	0:35.39	+0
		Tegan Harrison		Overall	400m	(0:13.80)	(0:11.32)	(0:11.90)	(0:11.56)	(0:11.27)	(0:12.56)			
8	5	BINDING	13	65.2	0:11.28	1:12.60 [8]	0:58.75 [8]	0:47.00 [10]	0:34.97 [11]	0:23.43 [11]	0:12.15 [9]	4.9L	0:34.97	+3
		Boris Thornton		400m	400m	(0:13.85)	(0:11.75)	(0:12.03)	(0:11.54)	(0:11.28)	(0:12.15)			
9	12	MENARI MAGIC	15	67.5	0:11.16	1:12.91 [9]	0:59.30 [5]	0:48.14 [3]	0:36.14 [4]	0:24.26 [6]	0:12.60 [8]	6.7L	0:36.14	+4
		Georgina Cartwright		Overall	1000m	(0:13.61)	(0:11.16)	(0:12.00)	(0:11.88)	(0:11.66)	(0:12.60)			
10	8	FIRE KIRIN	10	67.5	0:11.35	1:13.13 [10]	0:59.82 [1]	0:48.47 [1]	0:36.56 [1]	0:24.78 [1]	0:13.15 [4]	8L	0:36.56	+6
		Sean Cormack		Overall	1000m	(0:13.31)	(0:11.35)	(0:11.91)	(0:11.78)	(0:11.63)	(0:13.15)			

Scratched: Corfe Castle (#1), Cripps Tonite (#3), Minks Star (#11), Kernel Boom (#15), Better Explain (#16), Parisian Lady (#18), National Interest (#19), Sheriff Of London (#20)

Report Created: Sun 26 February 2023 17:20 GMT (Note: Timing is based on position data)

- [] Ranking at each section and finish
- -:--- No data available at this section
- NA No data available

- SCN Saddle cloth number DNF Did not finish
 - NT Did not find
- **DNT** Did not track



Page 1/14



Race 8: TAB QTIS Three-Year-Old Class 2 Handicap - 1200m

26 February 2023 - 16:51



Track Rating: Soft 5, Weather: Fine, Rail Position: +9m Entire Course

Section Field		5				Overall 1:11.66 (0:13.31)	1000m 0:58.35 (0:11.35)	800m 0:47.00 (0:11.91)	600m 0:35.09 (0:11.78)	400m 0:23.31 (0:11.50)	200m 0:11.81 (0:11.81)		Last 600m 0:35.09	
Rank	TAE	3 Horse/Jockey	Barrier	Top Speed [km/h]	Fastest Section							Margin		Distance Travelled [m]
11	13	QUEEN'S SECRET	2	65.6	0:11.55	1:13.45 [11]	0:59.58 [9]	0:48.02 [9]	0:35.99 [9]	0:24.30 [10]	0:12.75 [12]	9.8L	0:35.99	+2
		Bailey Wheeler		Overall	400m	(0:13.87)	(0:11.56)	(0:12.03)	(0:11.69)	(0:11.55)	(0:12.75)			
12	17	MISHANI MISTRESS	4	66.0	0:11.44	1:13.94 [12]	1:00.54 [3]	0:49.10 [4]	0:37.10 [5]	0:25.36 [5]	0:13.37 [11]	12.6L	0:37.10	-2
		Montanna Savva		Overall	1000m	(0:13.40)	(0:11.44)	(0:12.00)	(0:11.74)	(0:11.99)	(0:13.37)			

Scratched: Corfe Castle (#1), Cripps Tonite (#3), Minks Star (#11), Kernel Boom (#15), Better Explain (#16), Parisian Lady (#18), National Interest (#19), Sheriff Of London (#20)

Report Created: Sun 26 February 2023 17:20 GMT (Note: Timing is based on position data)

- [] Ranking at each section and finish
- No data available at this section -0-----

NA No data available SCN Saddle cloth number DNF Did not finish

DNT

Did not track



Page 2/14

Horse/Jockey Name	Altar Boy
Final Rank	1
Fastest Section Time (Section)	0:11.23 (1000m)
Top Speed [km/h] (Section)	68.7 (1000m)
Race State	Finished

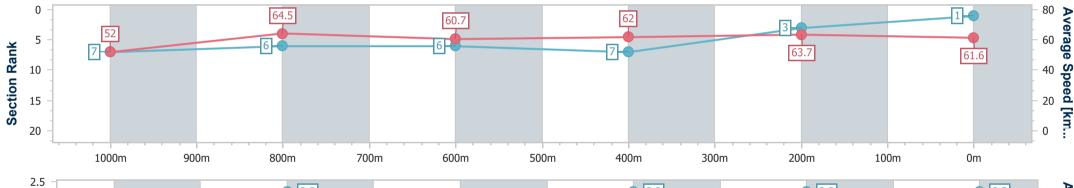
Race 8: TAB QTIS Three-Year-Old Class 2 Handicap - 1200m

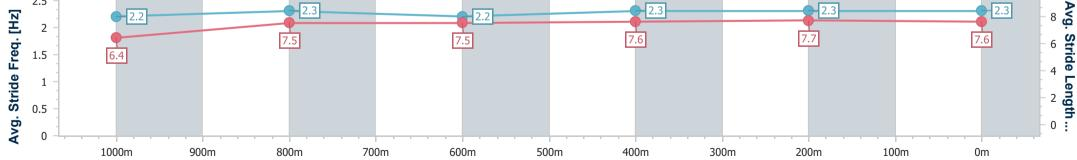


26 February 2023 - 16:51 Track Rating: Soft 5, Weather: Fine, Rail Position: +9m Entire Course

Section	Overall	1000m	800m	600m	400m	200m				
Section Times	1:11.66 [1] (0:13.84)	0:57.82 [7] (0:11.23)	0:46.59 [6] (0:11.94)	0:34.65 [6] (0:11.67)	0:22.98 [7] (0:11.29)	0:11.69 [3] (0:11.69)				
Average Speed [km/h]	52.0	64.5	60.7	62.0	63.7	61.6				
Top Speed [km/h]	65.8	68.7	61.4	63.6	64.2	63.0				
Avg. Dist. to Rail [m]	1.5	2.0	1.1	0.7	1.5	1.0				
Avg. Stride Freq. [Hz]	2.2	2.3	2.2	2.3	2.3	2.3				
Avg. Stride Length [m]	6.4	7.5	7.5	7.6	7.7	7.6				

RACING





Report Created: Sun 26 February 2023 17:20 GMT+10

[] Ranking at each section and finish

-:--- No data available at this section

NA No data available



Page 3/14

Horse/Jockey Name	Brookhaven
Final Rank	2
Fastest Section Time (Section)	0:11.02 (400m)
Top Speed [km/h] (Section)	66.1 (400m)
Race State	Finished

Race 8: TAB QTIS Three-Year-Old Class 2 Handicap - 1200m



Page 4/14

TRIPLESDATA

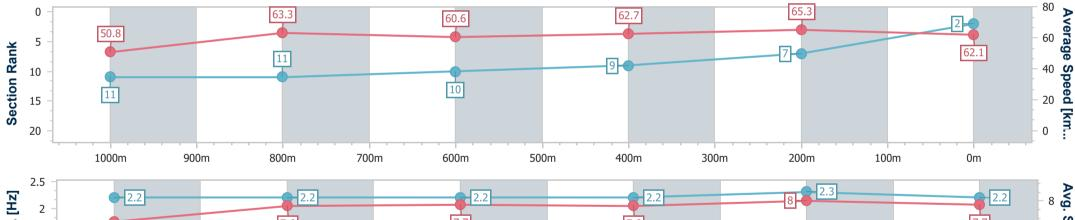
26 February 2023 - 16:51 Track Rating: Soft 5, Weather: Fine, Rail Position: +9m Entire Course

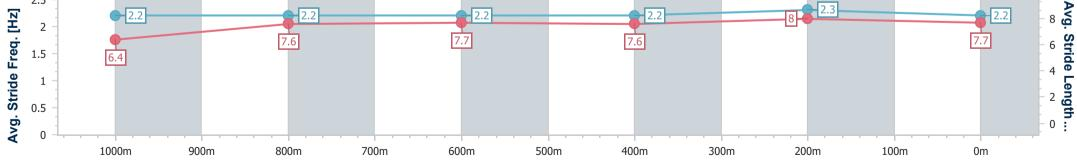
data processed by

(1)

Section	Overall	1000m	800m	600m	400m	200m				
Section Times	1:11.69 [2] (0:14.23)	0:57.46 [11] (0:11.43)	0:46.03 [11] (0:11.90)	0:34.13 [10] (0:11.51)	0:22.62 [9] (0:11.02)	0:11.60 [7] (0:11.60)				
Average Speed [km/h]	50.8	63.3	60.6	62.7	65.3	62.1				
Top Speed [km/h]	66.0	66.0	62.2	65.6	66.1	63.7				
Avg. Dist. to Rail [m]	7.4	1.9	0.6	0.5	3.4	2.5				
Avg. Stride Freq. [Hz]	2.2	2.2	2.2	2.2	2.3	2.2				
Avg. Stride Length [m]	6.4	7.6	7.7	7.6	8.0	7.7				

RACING





Report Created: Sun 26 February 2023 17:20 GMT+10

[] Ranking at each section and finish

-:--- No data available at this section

NA No data available

Horse/Jockey Name	Dealing's Done
Final Rank	3
Fastest Section Time (Section)	0:11.25 (400m)
Top Speed [km/h] (Section)	65.2 (Overall)
Race State	Finished

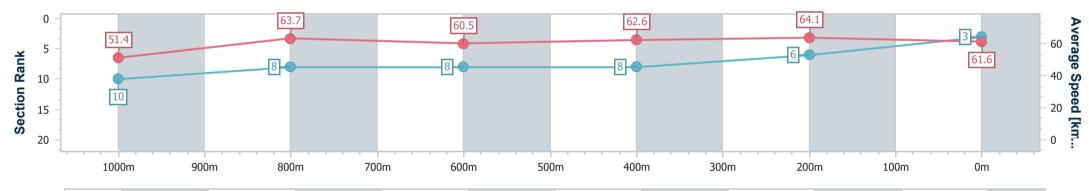
Race 8: TAB QTIS Three-Year-Old Class 2 Handicap - 1200m

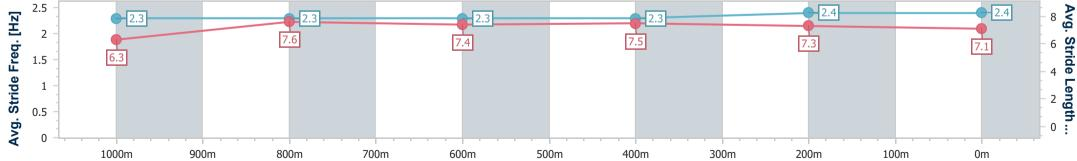


26 February 2023 - 16:51 Track Rating: Soft 5, Weather: Fine, Rail Position: +9m Entire Course

Section	Overall	1000m	800m	600m	400m	200m			
Section Times	1:11.76 [3] (0:13.99)	0:57.77 [10] (0:11.38)	0:46.39 [8] (0:11.94)	0:34.45 [8] (0:11.51)	0:22.94 [8] (0:11.25)	0:11.69 [6] (0:11.69)			
Average Speed [km/h]	51.4	63.7	60.5	62.6	64.1	61.6			
Top Speed [km/h]	65.2	65.2	61.8	63.2	64.5	64.4			
Avg. Dist. to Rail [m]	3.7	2.0	0.5	0.2	0.5	0.3			
Avg. Stride Freq. [Hz]	2.3	2.3	2.3	2.3	2.4	2.4			
Avg. Stride Length [m]	6.3	7.6	7.4	7.5	7.3	7.1			

RACING





Report Created: Sun 26 February 2023 17:20 GMT+10

[] Ranking at each section and finish

-:--- No data available at this section

NA No data available



Page 5/14

Horse/Jockey Name	Simply Better
Final Rank	4
Fastest Section Time (Section)	0:11.39 (1000m)
Top Speed [km/h] (Section)	65.8 (Overall)
Race State	Finished

Race 8: TAB QTIS Three-Year-Old Class 2 Handicap - 1200m



Page 6/14

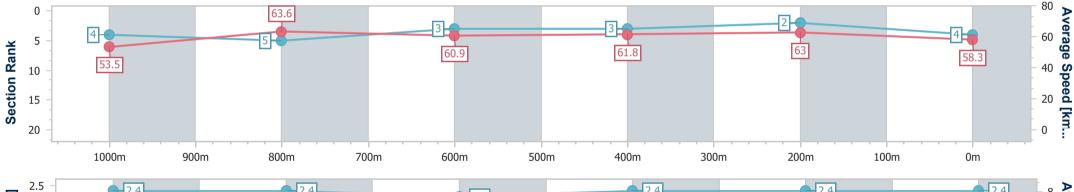
TRIPLESDATA

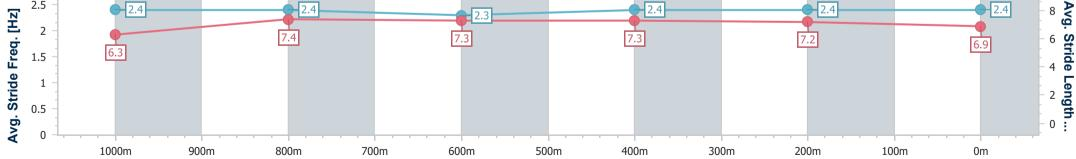
26 February 2023 - 16:51 Track Rating: Soft 5, Weather: Fine, Rail Position: +9m Entire Course

data processed by

Section	Overall	1000m	800m	600m	400m	200m				
Section Times	1:12.24 [4] (0:13.45)	0:58.79 [4] (0:11.39)	0:47.40 [5] (0:11.92)	0:35.48 [3] (0:11.70)	0:23.78 [3] (0:11.44)	0:12.34 [2] (0:12.34)				
Average Speed [km/h]	53.5	63.6	60.9	61.8	63.0	58.3				
Top Speed [km/h]	65.8	65.5	62.3	63.3	64.5	62.4				
Avg. Dist. to Rail [m]	4.8	2.0	1.4	1.1	4.4	4.9				
Avg. Stride Freq. [Hz]	2.4	2.4	2.3	2.4	2.4	2.4				
Avg. Stride Length [m]	6.3	7.4	7.3	7.3	7.2	6.9				

RACING





Report Created: Sun 26 February 2023 17:20 GMT+10

[] Ranking at each section and finish

-:--- No data available at this section

NA No data available

Horse/Jockey Name	Majorelle
Final Rank	5
Fastest Section Time (Section)	0:11.30 (1000m)
Top Speed [km/h] (Section)	67.3 (Overall)
Race State	Finished

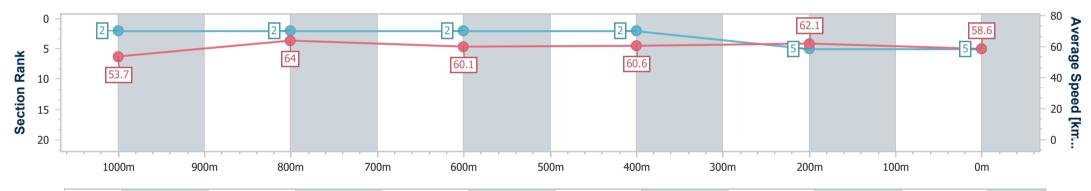
Race 8: TAB QTIS Three-Year-Old Class 2 Handicap - 1200m

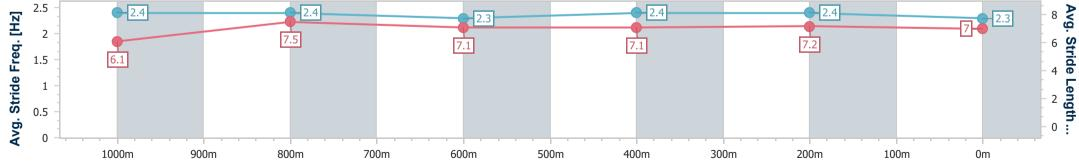


26 February 2023 - 16:51 Track Rating: Soft 5, Weather: Fine, Rail Position: +9m Entire Course

Section	Overall	1000m	800m	600m	400m	200m				
Section Times	1:12.30 [5] (0:13.38)	0:58.92 [2] (0:11.30)	0:47.62 [2] (0:11.94)	0:35.68 [2] (0:11.80)	0:23.88 [2] (0:11.59)	0:12.29 [5] (0:12.29)				
Average Speed [km/h]	53.7	64.0	60.1	60.6	62.1	58.6				
Top Speed [km/h]	67.3	67.1	61.0	61.6	63.8	60.5				
Avg. Dist. to Rail [m]	6.7	1.7	0.7	1.2	0.9	2.1				
Avg. Stride Freq. [Hz]	2.4	2.4	2.3	2.4	2.4	2.3				
Avg. Stride Length [m]	6.1	7.5	7.1	7.1	7.2	7.0				

RACING





Report Created: Sun 26 February 2023 17:20 GMT+10

[] Ranking at each section and finish

-:--- No data available at this section

NA No data available



Page 7/14

Horse/Jockey Name	Heroic Son
Final Rank	6
Fastest Section Time (Section)	0:11.17 (400m)
Top Speed [km/h] (Section)	66.3 (400m)
Race State	Finished
Top Speed [km/h] (Section)	66.3 (400m)

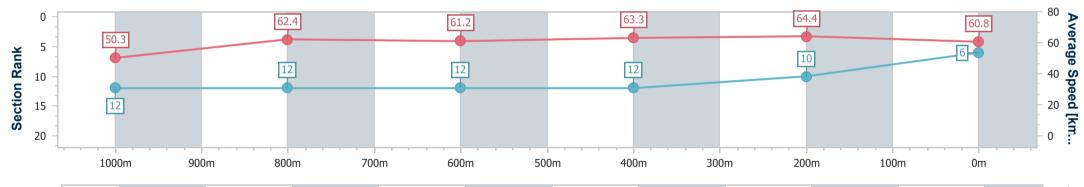
Race 8: TAB QTIS Three-Year-Old Class 2 Handicap - 1200m

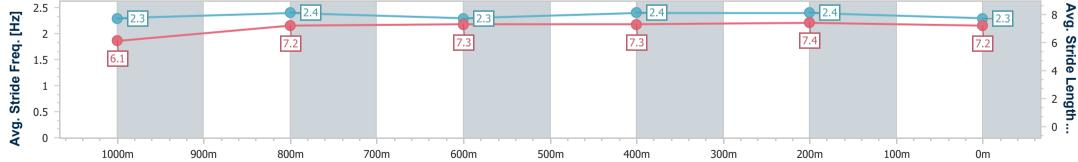


26 February 2023 - 16:51 Track Rating: Soft 5, Weather: Fine, Rail Position: +9m Entire Course

	Section	Overall	1000m	800m	600m	400m	200m			
	Section Times	1:12.34 [6] (0:14.33)	0:58.01 [12] (0:11.63)	0:46.38 [12] (0:11.93)	0:34.45 [12] (0:11.42)	0:23.03 [12] (0:11.17)	0:11.86 [10] (0:11.86)			
Ave	erage Speed [km/h]	50.3	62.4	61.2	63.3	64.4	60.8			
1	Гор Speed [km/h]	63.3	64.5	62.5	65.0	66.3	62.7			
Av	/g. Dist. to Rail [m]	8.6	2.8	2.2	0.8	1.9	1.1			
Av	g. Stride Freq. [Hz]	2.3	2.4	2.3	2.4	2.4	2.3			
Avg	g. Stride Length [m]	6.1	7.2	7.3	7.3	7.4	7.2			

RACING





Report Created: Sun 26 February 2023 17:20 GMT+10

[] Ranking at each section and finish

-:--- No data available at this section

NA No data available



Page 8/14

Horse/Jockey Name	Lost Media
Final Rank	7
Fastest Section Time (Section)	0:11.27 (400m)
Top Speed [km/h] (Section)	67.6 (Overall)
Race State	Finished

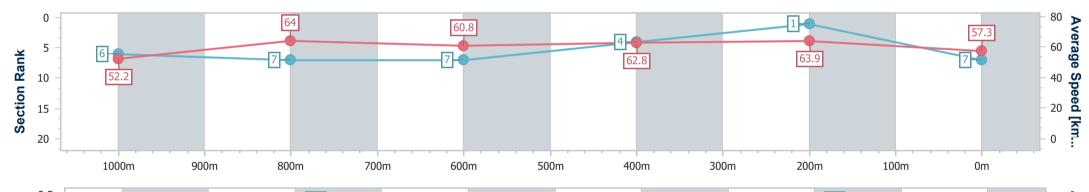
Race 8: TAB QTIS Three-Year-Old Class 2 Handicap - 1200m

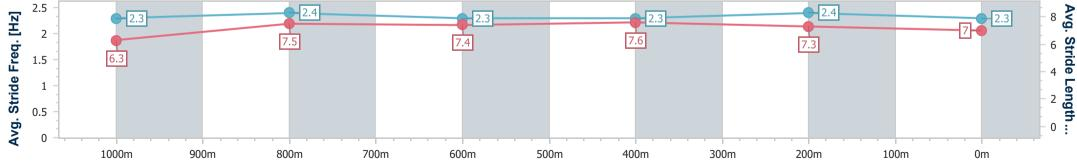


26 February 2023 - 16:51 Track Rating: Soft 5, Weather: Fine, Rail Position: +9m Entire Course

Section	Overall	1000m	800m	600m	400m	200m			
Section Times	1:12.41 [7] (0:13.80)	0:58.61 [6] (0:11.32)	0:47.29 [7] (0:11.90)	0:35.39 [7] (0:11.56)	0:23.83 [4] (0:11.27)	0:12.56 [1] (0:12.56)			
Average Speed [km/h]	52.2	64.0	60.8	62.8	63.9	57.3			
Top Speed [km/h]	67.6	65.7	62.0	64.1	65.8	61.4			
Avg. Dist. to Rail [m]	6.2	2.5	0.8	1.4	6.5	5.5			
Avg. Stride Freq. [Hz]	2.3	2.4	2.3	2.3	2.4	2.3			
Avg. Stride Length [m]	6.3	7.5	7.4	7.6	7.3	7.0			

RACING





Report Created: Sun 26 February 2023 17:20 GMT+10

[] Ranking at each section and finish

-:--- No data available at this section

NA No data available



Page 9/14

Horse/Jockey Name	Binding
Final Rank	8
Fastest Section Time (Section)	0:11.28 (400m)
Top Speed [km/h] (Section)	65.2 (400m)
Race State	Finished

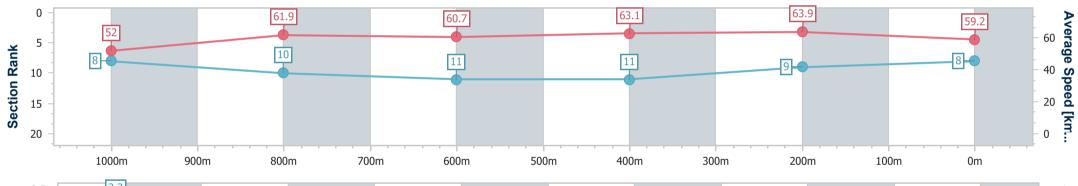
Race 8: TAB QTIS Three-Year-Old Class 2 Handicap - 1200m

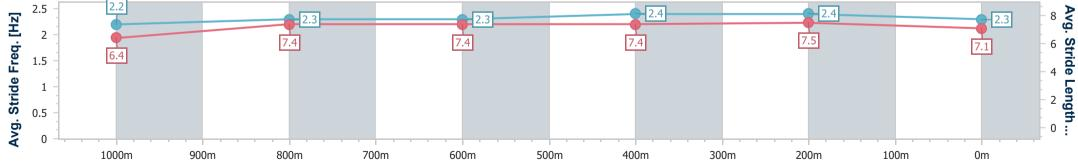


26 February 2023 - 16:51 Track Rating: Soft 5, Weather: Fine, Rail Position: +9m Entire Course

Section	Overall	1000m	800m	600m	400m	200m
Section Times	1:12.60 [8] (0:13.85)	0:58.75 [8] (0:11.75)	0:47.00 [10] (0:12.03)	0:34.97 [11] (0:11.54)	0:23.43 [11] (0:11.28)	0:12.15 [9] (0:12.15)
Average Speed [km/h]	52.0	61.9	60.7	63.1	63.9	59.2
Top Speed [km/h]	64.6	62.7	61.9	64.7	65.2	62.5
Avg. Dist. to Rail [m]	8.3	3.3	2.6	2.1	5.3	6.2
Avg. Stride Freq. [Hz]	2.2	2.3	2.3	2.4	2.4	2.3
Avg. Stride Length [m]	6.4	7.4	7.4	7.4	7.5	7.1

RACING





Report Created: Sun 26 February 2023 17:20 GMT+10

[] Ranking at each section and finish

-:--- No data available at this section

NA No data available



Page 10/14

Horse/Jockey Name	Menari Magic
Final Rank	9
Fastest Section Time (Section)	0:11.16 (1000m)
Top Speed [km/h] (Section)	67.5 (Overall)
Race State	Finished

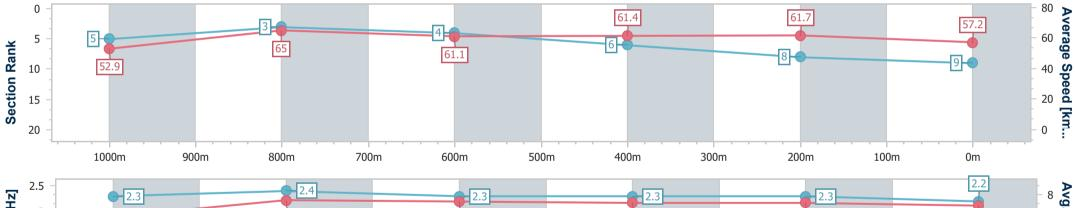
Race 8: TAB QTIS Three-Year-Old Class 2 Handicap - 1200m

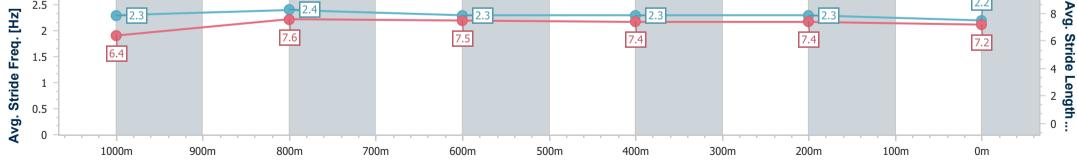


26 February 2023 - 16:51 Track Rating: Soft 5, Weather: Fine, Rail Position: +9m Entire Course

Section	Overall	1000m	800m	600m	400m	200m				
Section Times	1:12.91 [9] (0:13.61)	0:59.30 [5] (0:11.16)	0:48.14 [3] (0:12.00)	0:36.14 [4] (0:11.88)	0:24.26 [6] (0:11.66)	0:12.60 [8] (0:12.60)				
Average Speed [km/h]	52.9	65.0	61.1	61.4	61.7	57.2				
Top Speed [km/h]	67.5	67.2	62.4	62.3	63.2	59.8				
Avg. Dist. to Rail [m]	9.3	3.2	3.0	2.5	4.2	3.1				
Avg. Stride Freq. [Hz]	2.3	2.4	2.3	2.3	2.3	2.2				
Avg. Stride Length [m]	6.4	7.6	7.5	7.4	7.4	7.2				

RACING





Report Created: Sun 26 February 2023 17:20 GMT+10

[] Ranking at each section and finish

-:--- No data available at this section

NA No data available



Page 11/14

Horse/Jockey Name	Fire Kirin
Final Rank	10
Fastest Section Time (Section)	0:11.35 (1000m)
Top Speed [km/h] (Section)	67.5 (Overall)
Race State	Finished

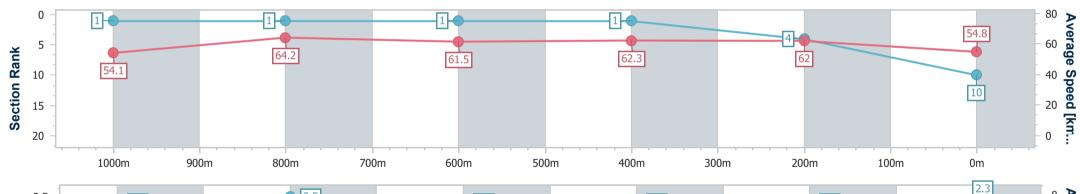
Race 8: TAB QTIS Three-Year-Old Class 2 Handicap - 1200m

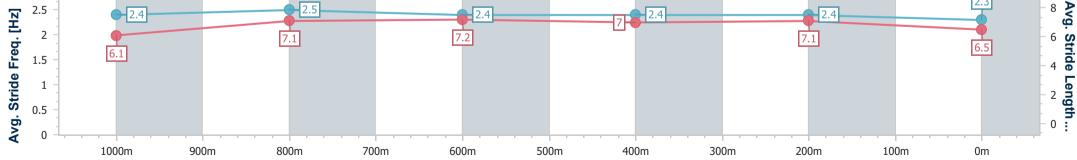


26 February 2023 - 16:51 Track Rating: Soft 5, Weather: Fine, Rail Position: +9m Entire Course

Section	Overall	1000m	800m	600m	400m	200m				
Section Times	1:13.13 [10] (0:13.31)	0:59.82 [1] (0:11.35)	0:48.47 [1] (0:11.91)	0:36.56 [1] (0:11.78)	0:24.78 [1] (0:11.63)	0:13.15 [4] (0:13.15)				
Average Speed [km/h]	54.1	64.2	61.5	62.3	62.0	54.8				
Top Speed [km/h]	67.5	67.5	62.5	63.4	63.2	60.3				
Avg. Dist. to Rail [m]	7.5	4.1	3.2	3.4	5.9	4.5				
Avg. Stride Freq. [Hz]	2.4	2.5	2.4	2.4	2.4	2.3				
Avg. Stride Length [m]	6.1	7.1	7.2	7.0	7.1	6.5				

RACING





Report Created: Sun 26 February 2023 17:20 GMT+10

[] Ranking at each section and finish

-:--- No data available at this section

NA No data available



Page 12/14

Horse/Jockey Name	Queen's Secret
Final Rank	11
Fastest Section Time (Section)	0:11.55 (400m)
Top Speed [km/h] (Section)	65.6 (Overall)
Race State	Finished

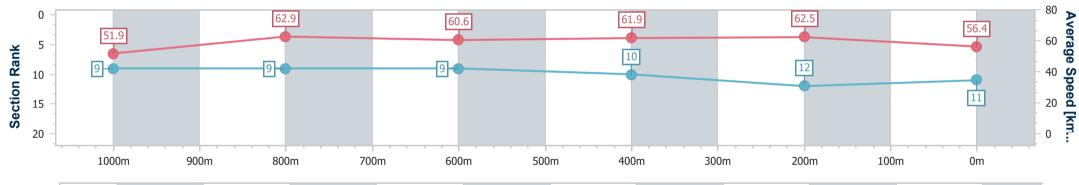
Race 8: TAB QTIS Three-Year-Old Class 2 Handicap - 1200m

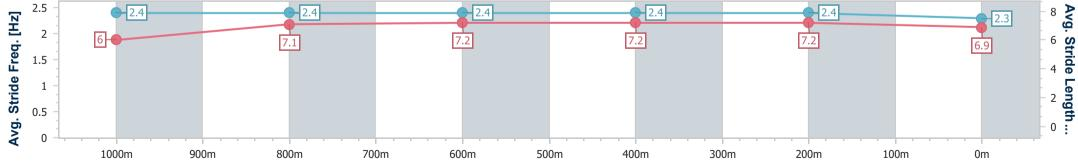


26 February 2023 - 16:51 Track Rating: Soft 5, Weather: Fine, Rail Position: +9m Entire Course

Section	Overall	1000m	800m	600m	400m	200m				
Section Times	1:13.45 [11] (0:13.87)	0:59.58 [9] (0:11.56)	0:48.02 [9] (0:12.03)	0:35.99 [9] (0:11.69)	0:24.30 [10] (0:11.55)	0:12.75 [12] (0:12.75)				
Average Speed [km/h]	51.9	62.9	60.6	61.9	62.5	56.4				
Top Speed [km/h]	65.6	65.4	61.6	63.4	63.3	60.8				
Avg. Dist. to Rail [m]	4.2	3.3	2.0	1.3	3.5	2.7				
Avg. Stride Freq. [Hz]	2.4	2.4	2.4	2.4	2.4	2.3				
Avg. Stride Length [m]	6.0	7.1	7.2	7.2	7.2	6.9				

RACING





Report Created: Sun 26 February 2023 17:20 GMT+10

[] Ranking at each section and finish

-:--- No data available at this section

NA No data available



Page 13/14

Horse/Jockey Name	Mishani Mistress					
Final Rank	12					
Fastest Section Time (Section)	0:11.44 (1000m)					
Top Speed [km/h] (Section)	66.0 (Overall)					
Race State	Finished					

Sunshine Coast QLD Professional

Race 8: TAB QTIS Three-Year-Old Class 2 Handicap - 1200m

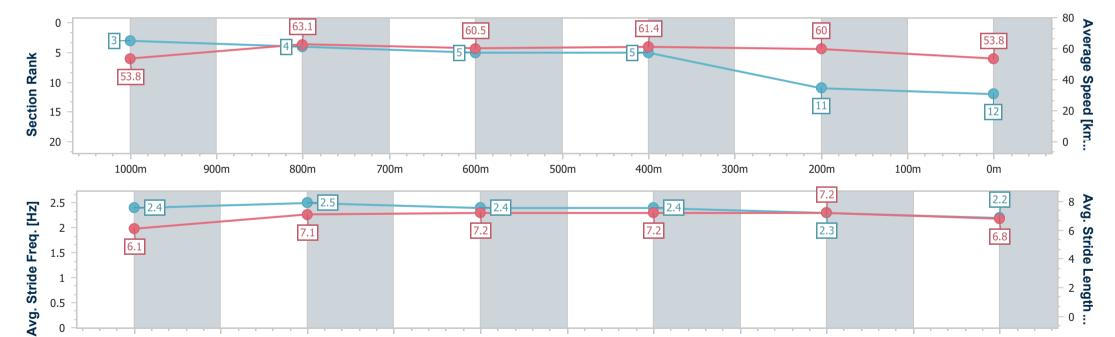


26 February 2023 - 16:51 Track Rating: Soft 5, Weather: Fine, Rail Position: +9m Entire Course

200m

Section	Overall	1000m	800m	600m	400m	200m				
Section Times	1:13.94 [12] (0:13.40)	1:00.54 [3] (0:11.44)	0:49.10 [4] (0:12.00)	0:37.10 [5] (0:11.74)	0:25.36 [5] (0:11.99)	0:13.37 [11] (0:13.37)				
Average Speed [km/h]	53.8	63.1	60.5	61.4	60.0	53.8				
Top Speed [km/h]	66.0	65.3	61.4	62.0	61.9	58.0				
Avg. Dist. to Rail [m]	4.1	1.6	1.2	0.4	0.2	0.9				
Avg. Stride Freq. [Hz]	2.4	2.5	2.4	2.4	2.3	2.2				
Avg. Stride Length [m]	6.1	7.1	7.2	7.2	7.2	6.8				

RACING



0 1000m 900m 800m 700m 400m 300m 600m 500m

Report Created: Sun 26 February 2023 17:20 GMT+10

Ranking at each section and finish []

No data available at this section -0----

NA No data available

0.5



0m

Page 14/14

100m