

Race 5: FOLLOWMONT TRANSPORT QTIS JEWEL PRELUDE 2YO Colts & Geldings Plate - 1000m

04 March 2023 - 14:38



Track Rating: Good 4, Weather: Fine, Rail Position: +4m Entire Course

Section Field		5				Overall 0:59.12 (0:13.83)	800m 0:45.29 (0:10.94)	600m 0:34.35 (0:10.91)	400m 0:23.44 (0:11.31)	200m 0:12.13 (0:12.13)		Last 600m 0:34.35	
Rank	TAE	Horse/Jockey	Barrier	Top Speed [km/h]	Fastest Section						Margin		Distance Travelled [m]
1	8	SPIN DOCTOR	8	67.8	0:10.86	0:59.12 [1]	0:44.84 [6]	0:33.67 [8]	0:22.81 [7]	0:11.95 [3]	0:59.12	0:33.67	
		Brodie Loy		400m	600m	(0:14.28)	(0:11.17)	(0:10.86)	(0:10.86)	(0:11.95)			
2	12	ZELGARIA	9	68.2	0:10.82	0:59.19 [2]	0:44.88 [7]	0:33.75 [7]	0:22.93 [5]	0:12.00 [4]	0.4L	0:33.75	-2
		Ashley Morgan		400m	600m	(0:14.31)	(0:11.13)	(0:10.82)	(0:10.93)	(0:12.00)			
3	10	TOP FUN	3	68.1	0:10.82	0:59.25 [3]	0:44.86 [8]	0:33.83 [6]	0:22.54 [11]	0:11.72 [7]	0.74L	0:33.83	-4
		Angela Jones		400m	400m	(0:14.39)	(0:11.03)	(0:11.29)	(0:10.82)	(0:11.72)			
4	4	MISHANI RAIDER	10	68.1	0:10.83	0:59.26 [4]	0:44.74 [10]	0:33.73 [9]	0:22.83 [8]	0:12.00 [5]	0.8L	0:33.73	+2
		Kyle Wilson-Taylor		400m	400m	(0:14.52)	(0:11.01)	(0:10.90)	(0:10.83)	(0:12.00)			
5	9	SPIRIT OF BRODIE	13	68.4	0:10.78	0:59.46 [5]	0:45.31 [4]	0:34.53 [3]	0:23.63 [2]	0:12.47 [1]	2L	0:34.53	+3
		Nikita Beriman		800m	800m	(0:14.15)	(0:10.78)	(0:10.90)	(0:11.16)	(0:12.47)			
6	13	ALL VALOUR	5	66.9	0:11.02	0:59.85 [6]	0:45.46 [8]	0:34.26 [11]	0:23.24 [10]	0:12.00 [10]	4.27L	0:34.26	-3
		Taylor Marshall		800m	600m	(0:14.39)	(0:11.20)	(0:11.02)	(0:11.24)	(0:12.00)			
7	1	APPROVAL	7	67.3	0:10.99	1:00.10 [7]	0:46.01 [3]	0:34.87 [5]	0:23.88 [4]	0:12.75 [6]	5.75L	0:34.87	+2
		Jim Byrne		400m	600m	(0:14.09)	(0:11.14)	(0:10.99)	(0:11.13)	(0:12.75)			
8	5	MISTER MODERATION	6	66.9	0:10.89	1:00.17 [8]	0:46.01 [5]	0:35.12 [4]	0:23.90 [6]	0:12.51 [9]	6.17L	0:35.12	-5
		Ben Thompson		800m	800m	(0:14.16)	(0:10.89)	(0:11.22)	(0:11.39)	(0:12.51)			
9	6	NOBLE INTENT	4	68.0	0:11.00	1:00.34 [9]	0:45.80 [11]	0:34.80 [10]	0:23.79 [9]	0:12.71 [8]	7.17L	0:34.80	-1
		Boris Thornton		400m	800m	(0:14.54)	(0:11.00)	(0:11.01)	(0:11.08)	(0:12.71)			
10	2	I AM THOR	1	67.4	0:10.90	1:00.41 [10]	0:46.54 [2]	0:35.64 [1]	0:24.73 [1]	0:13.35 [2]	7.57L	0:35.64	-5
		Justin Huxtable		800m	800m	(0:13.87)	(0:10.90)	(0:10.91)	(0:11.38)	(0:13.35)			

Scratched: Mishani Gangster (#3), Tricketeer (#11)

Report Created: Sat 4 March 2023 15:14 GMT+10 (Note: Timing is based on position data)

[] Ranking at each section and finish No data available at this section

No data available

NA

SCN DNF Did not finish DNT Did not track

Saddle cloth number



Page 1/13



Race 5: FOLLOWMONT TRANSPORT QTIS JEWEL PRELUDE 2YO Colts & Geldings Plate - 1000m

04 March 2023 - 14:38



Track Rating: Good 4, Weather: Fine, Rail Position: +4m Entire Course

Section Field		;				Overall 0:59.12 (0:13.83)	800m 0:45.29 (0:10.94)	600m 0:34.35 (0:10.91)	400m 0:23.44 (0:11.31)	200m 0:12.13 (0:12.13)		Last 600m 0:34.35	
Rank	TAB	Horse/Jockey	Barrier	Top Speed [km/h]	Fastest Section						Margin		Distance Travelled [m]
11	7	PRINCE TOBY	2	66.5	0:11.01	1:02.18 [11]	0:48.35 [1]	0:37.34 [2]	0:26.01 [3]	0:14.15 [11]	17.95L	0:37.34	-3
		Tegan Harrison		800m	800m	(0:13.83)	(0:11.01)	(0:11.33)	(0:11.86)	(0:14.15)			

Scratched: Mishani Gangster (#3), Tricketeer (#11)



Page 2/13

NA



Horse/Jockey Name	Spin Doctor
Final Rank	1
Fastest Section Time (Section)	0:10.86 (600m)
Top Speed [km/h] (Section)	67.8 (400m)
Race State	Finished



300m

200m

Eagle Farm QLD Professional

Race 5: FOLLOWMONT TRANSPORT QTIS JEWEL PRELUDE 2YO Colts & Geldings Plate - 1000m



04 March 2023 - 14:38

Track Rating: Good 4, Weather: Fine, Rail Position: +4m Entire Course

Section	Overall	800m	600m	400m	200m							
Section Times	0:59.12 [1] (0:14.28)	0:44.84 [6] (0:11.17)	0:33.67 [8] (0:10.86)	0:22.81 [7] (0:10.86)	0:11.95 [3] (0:11.95)							
Average Speed [km/h]	50.9	65.1	66.3	66.3	60.3							
Top Speed [km/h]	63.8	66.4	67.1	67.8	64.6							
Avg. Dist. to Rail [m]	6.1	1.9	0.7	5.0	8.3							
Avg. Stride Freq. [Hz]	2.1	2.4	2.4	2.5	2.4							
Avg. Stride Length [m]	6.9	7.5	7.5	7.5	7.0							
0			65.1			7			3		60.3	80 Average Speed [km
800m	70	00m	600m	50	00m	400m	300)m	200m	100m	0m	
2.5 - 6.9 2.1 2.1 2.1 2.1 2.1 2.1 2.1 2.1 2.1 2.1 2.1 2.1 2.1 2.1 2.1 2.1 2.1 2.1 2.1 2.1 2.1 2.1 2.1 2.1 2.1 2.1 2.1 2.1 2.1 2.1 2.1 2.1 2.1 2.1 2.1 2.1 2.1 2.1 2.1 2.1 2.1 2.1 2.1 2.1 2.1 2.1 2.1 2.1 2.1 2.1 2.1 2.1 2.1 2.1 2.1 2.1 2.1 2.1 2.1 2.1 2.1 2.1 2.1 2.1 2.1 2.1 2.1 2.1 2.1 2.1 2.1 2.1 2.1 2.1 2.1 2.1 2.1 2.1 2.1 2.1 2.1 2.1 2.1 2.1 2.1 2.1 2.1 2.1 2.1 2.1 2.1 2.1 2.1 2.1 2.1 2.1 2.1 2.1 2.1 2.1 2.1 2.1 2.1 2.1 2.1 2.1 2.1 2.1 2.1 2.1 2.1 2.1 2.1 2.1 2.1 2.1 2.1 2.1 2.1 2.1 2.1 2.1 2.1 2.1 2.1 2.1 2.1 2.1 2.1 2.1 2.1 2.1 2.1 2.1 2.1 2.1 2.1 2.1 2.1 2.1 2.1 2.1 2.1 2.1 2.1 2.1 2.1 2.1 2.1 2.1 2.1 2.1 2.1 2.1 2.1 2.1 2.1 2.1 2.1 2.1 2.1 2.1 2.1 2.1 2.1 2.1 2.1 2.1 2.1 2.1 2.1 2.1 2.1 2.1 2.1 2.1 2.1 2.1 2.1 2.1 2.1 2.1 2.1 2.1 2.1 2.1 2.1 2.1 2.1 2.1 2.1 2.1 2.1 2.1 2.1 2.1 2.1 2.1 2.1 2.1 2.1 2.1 2.1 2.1 2.1 2.1 2.1 2.1 2.1 2.1 2.1 2.1 2.1 2.1 2.1 2.1 2.1 2.1 2.1 2.1 2.1 2.1 2.1 2.1 2.1 2.1 2.1 2.1 2.1 2.1 2.1 2.1 2.1 2.1 2.1 2.1 2.1 2.1 2.1 2.1 2.1 2.1 2.1 2.1 2.1 2.1 2.1 2.1 2.1 2.1 2.1 2.1 2.1 2.1 2.1 2.1 2.1 2.1 2.1 2.1 2.1 2.1 2.1 2.1 2.1 2.1 2.1 2.1 2.1 2.1 2.1 2.1 2.1 2.1 2.1 2.1 2.1 2.1 2.1 2.1 2.1 2.1 2.1 2.1 2.1 2.1 2.1 2.1 2.1 2.1 2.1 2.1 2.1 2.1 2.1 2.1 2.1 2.1 2.1 2.1 2.1 2.1 2.1 2.1 2.1 2.1 2.1 2.1 2.1 2.1 2.1 2.1 2.1 2.1 2.1 2.1 2.1 2.1 2.1 2.1 2.1 2.1 2.1 2.1 2.1 2.1 2.1 2.1 2.1 2.1 2.1 2.1 2.1 2.1 2.1 2.1 2.1 2.1 2.1			7.5			7.5			7.5		7	2.4 8 9 Stride Length

400m

Report Created: Sat 4 March 2023 15:14 GMT+10

700m

600m

500m

[] Ranking at each section and finish

-:--- No data available at this section

800m

NA No data available



0m

100m

Page 3/13



Horse/Jockey Name	Zelgaria
Final Rank	2
Fastest Section Time (Section)	0:10.82 (600m)
Top Speed [km/h] (Section)	68.2 (400m)
Race State	Finished



300m

200m

Eagle Farm QLD Professional

Race 5: FOLLOWMONT TRANSPORT QTIS JEWEL PRELUDE 2YO Colts & Geldings Plate - 1000m

BRISBANE RACING CLUB

04 March 2023 - 14:38

Track Rating: Good 4, Weather: Fine, Rail Position: +4m Entire Course

Section	Overall	800m	600m	400m	200m								
Section Times	0:59.19 [2] (0:14.31)	0:44.88 [7] (0:11.13)	0:33.75 [7] (0:10.82)	0:22.93 [5] (0:10.93)	0:12.00 [4] (0:12.00)								
Average Speed [km/h]	50.7	64.9	66.2	65.9	60.1								
Top Speed [km/h]	64.6	67.0	67.1	68.2	63.3								
Avg. Dist. to Rail [m]	6.5	0.7	1.0	2.7	3.2								
Avg. Stride Freq. [Hz]	2.4	2.5	2.5	2.4	2.3								
Avg. Stride Length [m]	6.0	7.3	7.4	7.4	7.2								
0 3 3 50.7 Yes 6 9 12 9 12 9 12 9 12 9 12 9 12 9 12 9			7			5			65.9			60.1	80 Average Speed [km
800m 2.5 2.5 1.5 0.5 0.5		00m	600m		00m	400m	30	00m	200m	100	m	0m 2.3 7.2	Avg. Stride Length

400m

Report Created: Sat 4 March 2023 15:14 GMT+10

700m

600m

500m

[] Ranking at each section and finish

-:--- No data available at this section

800m

NA No data available



0m

Page 4/13



Horse/Jockey Name	Top Fun
Final Rank	3
Fastest Section Time (Section)	0:10.82 (400m)
Top Speed [km/h] (Section)	68.1 (400m)
Pace State	Finished



Race 5: FOLLOWMONT TRANSPORT QTIS JEWEL PRELUDE 2YO Colts & Geldings Plate - 1000m



04 March 2023 - 14:38

Track Rating: Good 4, Weather: Fine, Rail Position: +4m Entire Course

Section	Overall	800m	600m	400m	200m								
Section Times	0:59.25 [3] (0:14.39)	0:44.86 [8] (0:11.03)	0:33.83 [6] (0:11.29)	0:22.54 [11] (0:10.82)	0:11.72 [7] (0:11.72)								
Average Speed [km/h]	50.2	65.3	63.6	66.6	61.5								
Top Speed [km/h]	64.9	66.9	66.1	68.1	64.6								
Avg. Dist. to Rail [m]	1.9	0.3	0.5	1.4	1.2								
Avg. Stride Freq. [Hz]	2.4	2.6	2.5	2.5	2.5								
Avg. Stride Length [m]	6.0	7.0	6.9	7.1	6.9								
Section Rank 6 9 12			65.3			63.6			7			61.5	80 Average Speed [km
800m	70	00m	600m	50	00m	400m	300)m	200m	10	0m	0m	
Stride Freq. [Hz]			7 2.6			6.9			7.1			6.9	Avg. Stride Length

400m

300m

200m

Report Created: Sat 4 March 2023 15:14 GMT+10

700m

600m

500m

[] Ranking at each section and finish

-:--- No data available at this section

800m

NA No data available



0m

100m

Page 5/13



Horse/Jockey Name	Mishani Raider
Final Rank	4
Fastest Section Time (Section)	0:10.83 (400m)
Top Speed [km/h] (Section)	68.1 (400m)
Pace State	Finished



Race 5: FOLLOWMONT TRANSPORT QTIS JEWEL PRELUDE 2YO Colts & Geldings Plate - 1000m



04 March 2023 - 14:38

Track Rating: Good 4, Weather: Fine, Rail Position: +4m Entire Course

Section	Overall	800m	600m	400m	200m							
Section Times	0:59.26 [4] (0:14.52)	0:44.74 [10] (0:11.01)	0:33.73 [9] (0:10.90)	0:22.83 [8] (0:10.83)	0:12.00 [5] (0:12.00)							
Average Speed [km/h]	50.2	66.0	66.6	66.5	59.9							
Top Speed [km/h]	65.8	66.7	67.7	68.1	63.7							
Avg. Dist. to Rail [m]	7.9	2.2	1.6	7.3	9.6							
Avg. Stride Freq. [Hz]	2.1	2.3	2.3	2.4	2.3							
Avg. Stride Length [m]	6.6	7.8	7.8	7.7	7.3							
0			9			8			5		4	80 Average Speed [km
800m	70	00m	600m	50	00m	400m	30	00m	200m	100m	0m	
2.5 2.1 2.1 2.1 2.1 2.1 2.1 2.1 2.1 2.1 2.1 2.1 2.1 2.1 2.1 2.1 2.1 2.1 2.1 2.1 2.1 2.1 2.1 2.1 2.1 2.1 2.1 2.1 2.1 2.1 2.1 2.1 2.1 2.1 2.1 2.1 2.1 2.1 2.1 2.1 2.1 2.1 2.1 2.1 2.1 2.1 2.1 2.1 2.1 2.1 2.1 2.1 2.1 2.1 2.1 2.1 2.1 2.1 2.1 2.1 2.1 2.1 2.1 2.1 2.1 2.1 2.1 2.1 2.1 2.1 2.1 2.1 2.1 2.1 2.1 2.1 2.1 2.1 2.1 2.1 2.1 2.1 2.1 2.1 2.1 2.1 2.1 2.1 2.1 2.1 2.1 2.1 2.1 2.1 2.1 2.1 2.1 2.1 2.1 2.1 2.1 2.1 2.1 2.1 2.1 2.1 2.1 2.1 2.1 2.1 2.1 2.1 2.1 2.1 2.1 2.1 2.1 2.1 2.1 2.1 2.1 2.1 2.1 2.1 2.1 2.1 2.1 2.1 2.1 2.1 2.1 2.1 2.1 2.1 2.1 2.1 2.1 2.1 2.1 2.1 2.1 2.1 2.1 2.1 2.1 2.1 2.1 2.1 2.1 2.1 2.1 2.1 2.1 2.1 2.1 2.1 2.1 2.1 2.1 2.1 2.1 2.1 2.1 2.1 2.1 2.1 2.1 2.1 2.1 2.1 2.1 2.1 2.1 2.1 2.1 2.1 2.1 2.1 2.1 2.1 2.1 2.1 2.1 2.1 2.1 2.1 2.1 2.1 2.1 2.1 2.1 2.1 2.1 2.1 2.1 2.1 2.1 2.1 2.1 2.1 2.1 2.1 2.1 2.1 2.1 2.1 2.1 2.1 2.1 2.1 2.1 2.1 2.1 2.1 2.1 2.1 2.1 2.1 2.1 2.1 2.1 2.1 2.1 2.1 2.1 2.1 2.1 2.1 2.1 2.1 2.1 2.1 2.1 2.1 2.1 2.1 2.1 2.1 2.1 2.1 2.1 2.1 2.1 2.1 2.1 2.1 2.1 2.1 2.1 2.1 2.1 2.1 2.1 2.1 2.1 2.1 2.1 2.1 2.1 2.1 2.1 2.1 2.1 2.1 2.1 2.1 2.1 2.1 2.1 2.1 2.1 2.1 2.1 2.1 2.1 2.1 2.1 2.1 2.1 2.1 2.1 2.1 2.1 2.1 2.1 2.1 2.1 2.1 2.1 2.1 2.1 2.1 2.1 2.1 2.1 2.1 2.1 2.1 2.1 2.1 2.1 2.1 2.1 2.1 2.1 2.1 2.1 2.1 2.1 2.1 2.1 2.1 2.1 2.1 2.1 2.1 2.1 2.1 2.1 2.1 2.1 2.1 2.1 2.1 2.1 2.1 2.1 2.1 2.1 2.1 2.1 2.1 2.1 2.1 2.1 2.1 2.1 2.1 2.1 2.1 2.1			7.8			7.8			7.7		7.3	8 6 4 Length

400m

300m

200m

Report Created: Sat 4 March 2023 15:14 GMT+10

700m

600m

500m

[] Ranking at each section and finish

-:--- No data available at this section

800m

NA No data available



0m

Page 6/13



Horse/Jockey Name	Spirit Of Brodie
Final Rank	5
Fastest Section Time (Section)	0:10.78 (800m)
Top Speed [km/h] (Section)	68.4 (800m)
Race State	Finished



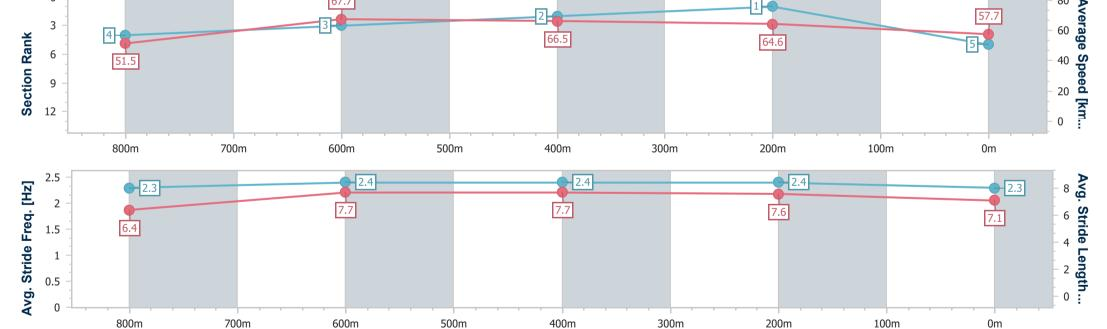
Race 5: FOLLOWMONT TRANSPORT QTIS JEWEL PRELUDE 2YO Colts & Geldings Plate - 1000m



04 March 2023 - 14:38

Track Rating: Good 4, Weather: Fine, Rail Position: +4m Entire Course

Section	Overall	800m	600m	400m	200m				
Section Times	0:59.46 [5] (0:14.15)	0:45.31 [4] (0:10.78)	0:34.53 [3] (0:10.90)	0:23.63 [2] (0:11.16)	0:12.47 [1] (0:12.47)				
Average Speed [km/h]	51.5	67.7	66.5	64.6	57.7				
Top Speed [km/h]	68.3	68.4	67.9	67.1	61.6				
Avg. Dist. to Rail [m]	9.5	2.8	1.5	4.5	6.7				
Avg. Stride Freq. [Hz]	2.3	2.4	2.4	2.4	2.3				
Avg. Stride Length [m]	6.4	7.7	7.7	7.6	7.1				



Report Created: Sat 4 March 2023 15:14 GMT+10

[] Ranking at each section and finish

-:--- No data available at this section

NA No data available



Page 7/13



Horse/Jockey Name	All Valour
Final Rank	6
Fastest Section Time (Section)	0:11.02 (600m)
Top Speed [km/h] (Section)	66.9 (800m)
Pace State	Finished



300m

200m

Eagle Farm QLD Professional

Race 5: FOLLOWMONT TRANSPORT QTIS JEWEL PRELUDE 2YO Colts & Geldings Plate - 1000m



04 March 2023 - 14:38

Track Rating: Good 4, Weather: Fine, Rail Position: +4m Entire Course

Section	Overall	800m	600m	400m	200m								
Section Times	0:59.85 [6] (0:14.39)	0:45.46 [8] (0:11.20)	0:34.26 [11] (0:11.02)	0:23.24 [10] (0:11.24)	0:12.00 [10] (0:12.00)			·					
Average Speed [km/h]	50.3	64.6	64.9	64.1	60.0								
Top Speed [km/h]	65.2	66.9	65.2	65.4	62.8								
Avg. Dist. to Rail [m]	4.0	1.0	1.5	2.6	4.1								
Avg. Stride Freq. [Hz]	2.3	2.4	2.4	2.4	2.4								
Avg. Stride Length [m]	6.1	7.3	7.4	7.4	7.1								
0			11			10			10			60	80 Average Speed [km
800m	70	00m	600m	50	00m	400m	300r	n	200m	100)m	0m	
2.5 - 2.3 - 2.3 - 2.3 - 2.3 - 2.3 - 2.3 - 2.3 - 2.3 - 2.3 - 2.3 - 2.3 - 2.3 - 2.3 - 2.3 - 2.3 - 2.3 - 2.3 - 2.3 - 2.3 - 2.3 - 2.3 - 2.3 - 2.3 - 2.3 - 2.3 - 2.3 - 2.3 - 2.3 - 2.3 - 2.3 - 2.3 - 2.3 - 2.3 - 2.3 - 2.3 - 2.3 - 2.3 - 2.3 - 2.3 - 2.3 - 2.3 - 2.3 - 2.3 - 2.3 - 2.3 - 2.3 - 2.3 - 2.3 - 2.3 - 2.3 - 2.3 - 2.3 - 2.3 - 2.3 - 2.3 - 2.3 - 2.3 - 2.3 - 2.3 - 2.3 - 2.3 - 2.3 - 2.3 - 2.3 - 2.3 - 2.3 - 2.3 - 2.3 - 2.3 - 2.3 - 2.3 - 2.3 - 2.3 - 2.3 - 2.3 - 2.3 - 2.3 - 2.3 - 2.3 - 2.3 - 2.3 - 2.3 - 2.3 - 2.3 - 2.3 - 2.3 - 2.3 - 2.3 - 2.3 - 2.3 - 2.3 - 2.3 - 2.3 - 2.3 - 2.3 - 2.3 - 2.3 - 2.3 - 2.3 - 2.3 - 2.3 - 2.3 - 2.3 - 2.3 - 2.3 - 2.3 - 2.3 - 2.3 - 2.3 - 2.3 - 2.3 - 2.3 - 2.3 - 2.3 - 2.3 - 2.3 - 2.3 - 2.3 - 2.3 - 2.3 - 2.3 - 2.3 - 2.3 - 2.3 - 2.3 - 2.3 - 2.3 - 2.3 - 2.3 - 2.3 - 2.3 - 2.3 - 2.3 - 2.3 - 2.3 - 2.3 - 2.3 - 2.3 - 2.3 - 2.3 - 2.3 - 2.3 - 2.3 - 2.3 - 2.3 - 2.3 - 2.3 - 2.3 - 2.3 - 2.3 - 2.3 - 2.3 - 2.3 - 2.3 - 2.3 - 2.3 - 2.3 - 2.3 - 2.3 - 2.3 - 2.3 - 2.3 - 2.3 - 2.3 - 2.3 - 2.3 - 2.3 - 2.3 - 2.3 - 2.3 - 2.3 - 2.3 - 2.3 - 2.3 - 2.3 - 2.3 - 2.3 - 2.3 - 2.3 - 2.3 - 2.3 - 2.3 - 2.3 - 2.3 - 2.3 - 2.3 - 2.3 - 2.3 - 2.3 - 2.3 - 2.3 - 2.3 - 2.3 - 2.3 - 2.3 - 2.3 - 2.3 - 2.3 - 2.3 - 2.3 - 2.3 - 2.3 - 2.3 - 2.3 - 2.3 - 2.3 - 2.3 - 2.3 - 2.3 - 2.3 - 2.3 - 2.3 - 2.3 - 2.3 - 2.3 - 2.3 - 2.3 - 2.3 - 2.3 - 2.3 - 2.3 - 2.3 - 2.3 - 2.3 - 2.3 - 2.3 - 2.3 - 2.3 - 2.3 - 2.3 - 2.3 - 2.3 - 2.3 - 2.3 - 2.3 - 2.3 - 2.3 - 2.3 - 2.3 - 2.3 - 2.3 - 2.3 - 2.3 - 2.3 - 2.3 - 2.3 - 2.3 - 2.3 - 2.3 - 2.3 - 2.3 - 2.3 - 2.3 - 2.3 - 2.3 - 2.3 - 2.3 - 2.3 - 2.3 - 2.3 - 2.3 - 2.3 - 2.3 - 2.3 - 2.3 - 2.3 - 2.3 - 2.3 - 2.3 - 2.3 - 2.3 - 2.3 - 2.3 - 2.3 - 2.3 - 2.3 - 2.3 - 2.3 - 2.3 - 2.3 - 2.3 - 2.3 - 2.3 - 2.3 - 2.3 - 2.3 - 2.3 - 2.3 - 2.3 - 2.3 - 2.3 - 2.3 - 2.3 - 2.3 - 2.3 - 2.3 - 2.3 - 2.3 - 2.3 - 2.3 - 2.3 - 2.3 - 2.3 - 2.3 - 2.3 - 2.3 - 2.3 - 2.3 - 2.3 - 2.3 - 2.3 - 2.3 - 2.3 - 2.3 - 2.3 - 2.3 - 2.3 - 2.3 - 2.3 - 2.3 - 2.3 - 2.3 - 2.3 - 2.3 - 2.3 - 2.3 - 2.3 - 2.3 - 2.3 - 2.3 - 2.3 - 2.3 - 2.3 - 2.3 - 2.3 - 2.3 - 2.3 - 2.3 - 2.3 - 2.3 -			7.3			7.4			7.4			7.1	8 6 4 2 0

400m

Report Created: Sat 4 March 2023 15:14 GMT+10

700m

600m

500m

[] Ranking at each section and finish

-:--- No data available at this section

800m

NA No data available



0m

100m

Page 8/13



Horse/Jockey Name	Approval
Final Rank	7
Fastest Section Time (Section)	0:10.99 (600m)
Top Speed [km/h] (Section)	67.3 (400m)
Pace State	Finished



Race 5: FOLLOWMONT TRANSPORT QTIS JEWEL PRELUDE 2YO Colts & Geldings Plate - 1000m



04 March 2023 - 14:38

Track Rating: Good 4, Weather: Fine, Rail Position: +4m Entire Course

Section	Overall	800m	600m	400m	200m								
Section Times	1:00.10 [7] (0:14.09)	0:46.01 [3] (0:11.14)	0:34.87 [5] (0:10.99)	0:23.88 [4] (0:11.13)	0:12.75 [6] (0:12.75)								
Average Speed [km/h]	51.5	65.4	66.1	64.7	56.5								
Top Speed [km/h]	64.7	67.1	66.7	67.3	60.8								
Avg. Dist. to Rail [m]	5.6	2.5	1.5	3.9	5.5								
Avg. Stride Freq. [Hz]	2.2	2.3	2.3	2.3	2.1								
Avg. Stride Length [m]	6.6	7.8	8.0	7.7	7.4								
Section Rank 3 3 12			5			4			64.7			7	80 Average Speed [km
800m	70	00m	600m	50	00m	400m	30	00m	200m	100r	m	0m	
2.5 2.2 2.2 2.2 2.2 2.2 2.2 2.2 2.2 2.2 2.2 2.2 2.2 2.2 2.2 2.2 2.2 2.2 2.2 2.2 2.2 2.2 2.2 2.2 2.2 2.2 2.2 2.2 2.2 2.2 2.2 2.2 2.2 2.2 2.2 2.2 2.2 2.2 2.2 2.2 2.2 2.2 2.2 2.2 2.2 2.2 2.2 2.2 2.2 2.2 2.2 2.2 2.2 2.2 2.2 2.2 2.2 2.2 2.2 2.2 2.2 2.2 2.2 2.2 2.2 2.2 2.2 2.2 2.2 2.2 2.2 2.2 2.2 2.2 2.2 2.2 2.2 2.2 2.2 2.2 2.2 2.2 2.2 2.2 2.2 2.2 2.2 2.2 2.2 2.2 2.2 2.2 2.2 2.2 2.2 2.2 2.2 2.2 2.2 2.2 2.2 2.2 2.2 2.2 2.2 2.2 2.2 2.2 2.2 2.2 2.2 2.2 2.2 2.2 2.2 2.2 2.2 2.2 2.2 2.2 2.2 2.2 2.2 2.2 2.2 2.2 2.2 2.2 2.2 2.2 2.2 2.2 2.2 2.2 2.2 2.2 2.2 2.2 2.2 2.2 2.2 2.2 2.2 2.2 2.2 2.2 2.2 2.2 2.2 2.2 2.2 2.2 2.2 2.2 2.2 2.2 2.2 2.2 2.2 2.2 2.2 2.2 2.2 2.2 2.2 2.2 2.2 2.2 2.2 2.2 2.2 2.2 2.2 2.2 2.2 2.2 2.2 2.2 2.2 2.2 2.2 2.2 2.2 2.2 2.2 2.2 2.2 2.2 2.2 2.2 2.2 2.2 2.2 2.2 2.2 2.2 2.2 2.2 2.2 2.2 2.2 2.2 2.2 2.2 2.2 2.2 2.2 2.2 2.2 2.2 2.2 2.2 2.2 2.2 2.2 2.2 2.2 2.2 2.2 2.2 2.2 2.2 2.2 2.2 2.2 2.2 2.2 2.2 2.2 2.2 2.2 2.2 2.2 2.2 2.2 2.2 2.2 2.2 2.2 2.2 2.2 2.2 2.2 2.2 2.2 2.2 2.2 2.2 2.2 2.2 2.2 2.2 2.2 2.2 2.2 2.2 2.2 2.2 2.2 2.2 2.2 2.2 2.2 2.2 2.2 2.2 2.2 2.2 2.2 2.2 2.2 2.2 2.2 2.2 2.2 2.2 2.2 2.2 2.2 2.2 2.2 2.2 2.2 2.2 2.2 2.2 2.2 2.2 2.2 2.2 2.2 2.2 2.2 2.2 2.2 2.2 2.2 2.2 2.2 2.2 2.2 2.2 2.2 2.2 2.2 2.2 2.2 2.2 2.2 2.2 2.2 2.2 2.2 2.2 2.2 2.2 2.2 2.2 2.2 2.2 2.2 2.2 2.2 2.2 2.2 2.2 2.2 2.2 2.2 2.2 2.2 2.2 2.2 2.2 2.2 2.2 2.2 2.2 2.2 2.2 2.2			7.8]		8 2.3			7.7			7.4	Avg. Stride Length

400m

300m

200m

Report Created: Sat 4 March 2023 15:14 GMT+10

700m

600m

500m

[] Ranking at each section and finish

-:--- No data available at this section

800m

NA No data available



0m

100m

Page 9/13



Horse/Jockey Name	Mister Moderation
Final Rank	8
Fastest Section Time (Section)	0:10.89 (800m)
Top Speed [km/h] (Section)	66.9 (800m)
Race State	Finished



Race 5: FOLLOWMONT TRANSPORT QTIS JEWEL PRELUDE 2YO Colts & Geldings Plate - 1000m



04 March 2023 - 14:38

Track Rating: Good 4, Weather: Fine, Rail Position: +4m Entire Course

Section	Overall	800m	600m	400m	200m							
Section Times	1:00.17 [8] (0:14.16)	0:46.01 [5] (0:10.89)	0:35.12 [4] (0:11.22)	0:23.90 [6] (0:11.39)	0:12.51 [9] (0:12.51)							
Average Speed [km/h]	51.0	66.0	63.7	63.2	57.6							
Top Speed [km/h]	66.5	66.9	65.6	64.8	60.6							
Avg. Dist. to Rail [m]	4.0	0.5	1.4	0.5	1.9							
Avg. Stride Freq. [Hz]	2.3	2.4	2.3	2.3	2.2							
Avg. Stride Length [m]	6.2	7.8	7.6	7.5	7.2							
O			4			63.7			63.2		57.6	Average Speed [km
800m	70	00m	600m	50	00m	400m	30	0m	200m	100m	0m	
2.5 - 2.3 Print Pr			7.8			7.6			7.5		7.2	Avg. Stride Length

400m

300m

200m

Report Created: Sat 4 March 2023 15:14 GMT+10

700m

600m

500m

[] Ranking at each section and finish

-:--- No data available at this section

800m

NA No data available



0m

Page 10/13



Horse/Jockey Name	Noble Intent
Final Rank	9
Fastest Section Time (Section)	0:11.00 (800m)
Top Speed [km/h] (Section)	68.0 (400m)
Pace State	Finished



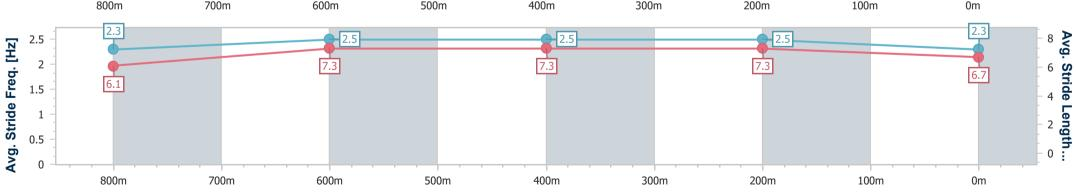
Race 5: FOLLOWMONT TRANSPORT QTIS JEWEL PRELUDE 2YO Colts & Geldings Plate - 1000m



04 March 2023 - 14:38

Track Rating: Good 4, Weather: Fine, Rail Position: +4m Entire Course

Section	Overall	800m	600m	400m	200m								
Section Times	1:00.34 [9] (0:14.54)	0:45.80 [11] (0:11.00)	0:34.80 [10] (0:11.01)	0:23.79 [9] (0:11.08)	0:12.71 [8] (0:12.71)								
Average Speed [km/h]	49.8	65.8	65.7	65.0	56.6								
Top Speed [km/h]	65.8	66.0	67.5	68.0	61.8								
Avg. Dist. to Rail [m]	4.4	1.2	1.3	3.9	6.5								
Avg. Stride Freq. [Hz]	2.3	2.5	2.5	2.5	2.3								
Avg. Stride Length [m]	6.1	7.3	7.3	7.3	6.7								
0			10			65.7			65 8			56.6	- 80 Average Speed [km
800m	7(00m	600m	50)0m	400m	3	00m	200m	10	0m	0m	



Report Created: Sat 4 March 2023 15:14 GMT+10

[] Ranking at each section and finish

-:--- No data available at this section

NA No data available





Horse/Jockey Name	I Am Thor
Final Rank	10
Fastest Section Time (Section)	0:10.90 (800m)
Top Speed [km/h] (Section)	67.4 (800m)
Pace State	Finished



Race 5: FOLLOWMONT TRANSPORT QTIS JEWEL PRELUDE 2YO Colts & Geldings Plate - 1000m



04 March 2023 - 14:38

Track Rating: Good 4, Weather: Fine, Rail Position: +4m Entire Course

Section Section Times	Overall 1:00.41 [10] (0:13.87)	800m 0:46.54 [2] (0:10.90)	600m 0:35.64 [1] (0:10.91)	400m 0:24.73 [1] (0:11.38)	200m 0:13.35 [2] (0:13.35)								
Average Speed [km/h]	51.9	66.0	65.7	63.3	53.9								
Top Speed [km/h]	65.6	67.4	66.2	66.5	59.5								
Avg. Dist. to Rail [m]	1.4	0.5	1.2	0.7	0.8								
Avg. Stride Freq. [Hz]	2.4	2.6	2.3	2.5	2.4								
Avg. Stride Length [m]	6.1	7.0	8.0	7.0	6.4								
Section Rank 9 12 12			66			65.7			63.3			53.9	80 Average Speed [km
800m	70	00m	600m	50	00m	400m	30	00m	200m	100)m	0m	
2.4 Pride Freq. [HZ]			7 2.6			2.3			7 2.5			6.4	Avg. Stride Length

400m

300m

200m

Report Created: Sat 4 March 2023 15:14 GMT+10

700m

600m

500m

[] Ranking at each section and finish

-:--- No data available at this section

800m

NA No data available



0m

Page 12/13



Horse/Jockey Name	Prince Toby
Final Rank	11
Fastest Section Time (Section)	0:11.01 (800m)
Top Speed [km/h] (Section)	66.5 (800m)
Race State	Finished



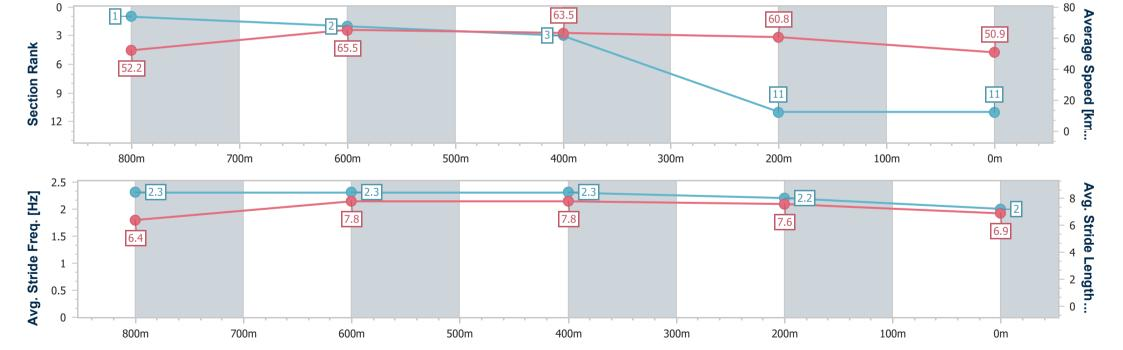
Race 5: FOLLOWMONT TRANSPORT QTIS JEWEL PRELUDE 2YO Colts & Geldings Plate - 1000m



04 March 2023 - 14:38

Track Rating: Good 4, Weather: Fine, Rail Position: +4m Entire Course

Section	Overall	800m	600m	400m	200m
Section Times	1:02.18 [11] (0:13.83)	0:48.35 [1] (0:11.01)	0:37.34 [2] (0:11.33)	0:26.01 [3] (0:11.86)	0:14.15 [11] (0:14.15)
Average Speed [km/h]	52.2	65.5	63.5	60.8	50.9
Top Speed [km/h]	65.7	66.5	64.8	62.2	57.4
Avg. Dist. to Rail [m]	2.4	0.6	0.4	1.7	0.8
Avg. Stride Freq. [Hz]	2.3	2.3	2.3	2.2	2.0
Avg. Stride Length [m]	6.4	7.8	7.8	7.6	6.9



Report Created: Sat 4 March 2023 15:14 GMT+10

[] Ranking at each section and finish

-:--- No data available at this section

NA No data available



Page 13/13