

Race 5: MOUNT FRANKLIN BENCHMARK 70 Handicap (4YO only QTIS bonuses applicable) - 1200m

15 March 2023 - 14:49



Track Rating: Good 4, Weather: Fine, Rail Position: + 9.5m Entire Course.

| Section Field | | s | | | | Overall 1:11.40 (0:13.54) | 1000m 0:57.86 (0:11.23) | 800m 0:46.63 (0:11.46) | 600m 0:35.17 (0:11.36) | 400m 0:23.81 (0:11.38) | 200m 0:12.43 (0:12.43) | | Last 600m 0:35.17 | |
|---------------|-----|--------------------|---------|---------------------|--------------------|---------------------------------|-------------------------------|------------------------------|------------------------------|------------------------------|------------------------------|---------|----------------------|---------------------------|
| Rank | TAE | 3 Horse/Jockey | Barrier | Top Speed [km/h] | Fastest Section | | | | | | | Margin | | Distance Travelled [m] |
| 1 | 11 | KOKOPO KITTY | 1 | 66.5 | 0:11.07 | 1:11.40 [1] | 0:57.05 [6] | 0:45.88 [6] | 0:34.54 [6] | 0:23.32 [6] | 0:12.25 [3] | 1:11.40 | 0:34.54 | |
| | | Tiffani Brooker | | 400m | 400m | (0:14.35) | (0:11.17) | (0:11.34) | (0:11.22) | (0:11.07) | (0:12.25) | | | |
| 2 | 6 | ADONISEA | 11 | 67.1 | 0:10.97 | 1:11.42 [2] | 0:56.77 [9] | 0:45.51 [9] | 0:34.19 [9] | 0:22.99 [8] | 0:12.02 [6] | 0.13L | 0:34.19 | +2 |
| | | Taylor Marshall | | 400m | 400m | (0:14.65) | (0:11.26) | (0:11.32) | (0:11.20) | (0:10.97) | (0:12.02) | | | |
| 3 | 8 | BOHO BEAUTY | 8 | 66.1 | 0:11.23 | 1:11.53 [3] | 0:57.88 [2] | 0:46.65 [2] | 0:35.15 [2] | 0:23.88 [2] | 0:12.56 [2] | 0.77L | 0:35.15 | +6 |
| | | Ryan Maloney | | 1000m | 1000m | (0:13.65) | (0:11.23) | (0:11.50) | (0:11.27) | (0:11.32) | (0:12.56) | | | |
| 4 | 2 | BEAN DANCING | 3 | 66.0 | 0:11.15 | 1:11.70 [4] | 0:57.35 [7] | 0:45.99 [7] | 0:34.58 [8] | 0:23.25 [9] | 0:12.10 [9] | 1.78L | 0:34.58 | +3 |
| | | Melea Castle | | 400m | 400m | (0:14.35) | (0:11.36) | (0:11.41) | (0:11.33) | (0:11.15) | (0:12.10) | | | |
| 5 | 3 | BORN A WARRIOR | 5 | 65.8 | 0:11.16 | 1:11.75 [5] | 0:56.97 [10] | 0:45.68 [10] | 0:34.34 [10] | 0:23.13 [10] | 0:11.97 [10] | 2.07L | 0:34.34 | +3 |
| | | James Orman | | 400m | 400m | (0:14.78) | (0:11.29) | (0:11.34) | (0:11.21) | (0:11.16) | (0:11.97) | | | |
| 6 | 5 | SCHILLER BAY | 2 | 65.9 | 0:11.20 | 1:11.76 [6] | 0:57.70 [5] | 0:46.50 [5] | 0:35.21 [3] | 0:23.88 [3] | 0:12.50 [5] | 2.11L | 0:35.21 | +2 |
| | | Cejay Graham | | 1000m | 1000m | (0:14.06) | (0:11.20) | (0:11.29) | (0:11.33) | (0:11.38) | (0:12.50) | | | |
| 7 | 10 | LUCIFER'S REWARD | 6 | 66.2 | 0:11.23 | 1:11.82 [7] | 0:58.01 [3] | 0:46.63 [3] | 0:35.28 [4] | 0:23.95 [4] | 0:12.72 [4] | 2.47L | 0:35.28 | +2 |
| | | Adin Thompson | | 400m | 400m | (0:13.81) | (0:11.38) | (0:11.35) | (0:11.33) | (0:11.23) | (0:12.72) | | | |
| 8 | 4 | NISHIKORI | 9 | 66.6 | 0:11.15 | 1:12.09 [8] | 0:57.47 [8] | 0:46.26 [8] | 0:35.00 [7] | 0:23.85 [7] | 0:12.63 [8] | 4.03L | 0:35.00 | -3 |
| | | Brodie Loy | | 400m | 600m | (0:14.62) | (0:11.21) | (0:11.26) | (0:11.15) | (0:11.22) | (0:12.63) | | | |
| 9 | 7 | HIGHLAND SON | 4 | 65.9 | 0:11.26 | 1:12.14 [9] | 0:58.22 [4] | 0:46.96 [4] | 0:35.51 [5] | 0:24.20 [5] | 0:12.85 [7] | 4.33L | 0:35.51 | +4 |
| | | Ben Thompson | | 1000m | 1000m | (0:13.92) | (0:11.26) | (0:11.45) | (0:11.31) | (0:11.35) | (0:12.85) | | | |
| 10 | 9 | SHADOW MISSION | 10 | 66.0 | 0:11.23 | 1:12.22 [10] | 0:58.68 [1] | 0:47.45 [1] | 0:35.99 [1] | 0:24.63 [1] | 0:13.23 [1] | 4.83L | 0:35.99 | +1 |
| | | Kyle Wilson-Taylor | | 1000m | 1000m | (0:13.54) | (0:11.23) | (0:11.46) | (0:11.36) | (0:11.40) | (0:13.23) | | | |

Scratched: Checkers (#1)

NA

Report Created: Wed 15 March 2023 15:00 GMT+1 (Note: Timing is based on position data)

[] Ranking at each section and finish .:-..- No data available at this section

No data available

SCN Saddle cloth number
DNF Did not finish

DNF Did not finish

DNT Did not track



Page 1/11



| Horse/Jockey Name | Kokopo Kitty |
|--------------------------------|----------------|
| Final Rank | 1 |
| Fastest Section Time (Section) | 0:11.07 (400m) |
| Top Speed [km/h] (Section) | 66.5 (400m) |
| Paca State | Finished |



Race 5: MOUNT FRANKLIN BENCHMARK 70 Handicap (4YO only QTIS bonuses applicable) - 1200m



15 March 2023 - 14:49

RACING CLUB Track Rating: Good 4, Weather: Fine, Rail Position: + 9.5m Entire Course.



Report Created: Wed 15 March 2023 15:00 GMT+10

[] Ranking at each section and finish

No data available at this section -:----

NA No data available





| Horse/Jockey Name | Adonisea |
|--------------------------------|----------------|
| Final Rank | 2 |
| Fastest Section Time (Section) | 0:10.97 (400m) |
| Top Speed [km/h] (Section) | 67.1 (400m) |
| Pace State | Finished |



Race 5: MOUNT FRANKLIN BENCHMARK 70 Handicap (4YO only QTIS bonuses applicable) - 1200m



RACING CLUB

15 March 2023 - 14:49

Track Rating: Good 4, Weather: Fine, Rail Position: + 9.5m Entire Course.

| Sec | ction | Overall | 1000m | 800m | 600m | 400m | 200m | | | | | | |
|---|----------------|--------------------------|--------------------------|--------------------------|--------------------------|--------------------------|--------------------------|--------------------|------|--------------------|------|----|----------------------|
| Sectio | on Times | 1:11.42 [2] (0:14.65) | 0:56.77 [9] (0:11.26) | 0:45.51 [9] (0:11.32) | 0:34.19 [9] (0:11.20) | 0:22.99 [8] (0:10.97) | 0:12.02 [6] (0:12.02) | | | | | | |
| Average S | Speed [km/h] | 49.3 | 64.5 | 64.2 | 64.8 | 65.6 | 60.0 | | | | | | |
| Top Spe | eed [km/h] | 63.5 | 65.9 | 65.1 | 66.9 | 67.1 | 63.1 | | | | | | |
| Avg. Dist. | t. to Rail [m] | 5.4 | 1.9 | 2.0 | 1.6 | 3.2 | 3.4 | | | | | | |
| Avg. Strid | de Freq. [Hz] | 2.2 | 2.4 | 2.3 | 2.3 | 2.4 | 2.3 | | | | | | |
| Avg. Stride | e Length [m] | 6.3 | 7.6 | 7.6 | 7.7 | 7.5 | 7.2 | | | | | | |
| Section Rank | 49.3 | | 9 | | | 9 | | 64.8 | | 65.6 | | 60 | 80 Average Speed [km |
| 2.5 - 1.5 - 0.5 - | 1000m | 900m | 800 | 2.4 | 700m | 600m 2.3 7.6 | 500m | 400m 2.3 7.7 | 300m | 200m 2.4 7.5 | 100m | 0m | Avg. Stride Length |

500m

400m

300m

200m

Report Created: Wed 15 March 2023 15:00 GMT+10

900m

800m

700m

600m

[] Ranking at each section and finish

-:--- No data available at this section

1000m

NA No data available



0m

100m



| Horse/Jockey Name | Boho Beauty |
|--------------------------------|-----------------|
| Final Rank | 3 |
| Fastest Section Time (Section) | 0:11.23 (1000m) |
| Top Speed [km/h] (Section) | 66.1 (1000m) |
| Race State | Finished |



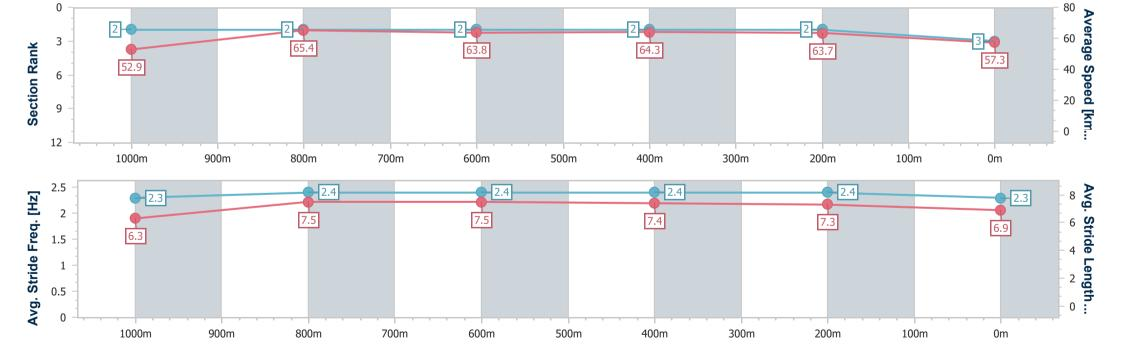
Race 5: MOUNT FRANKLIN BENCHMARK 70 Handicap (4YO only QTIS bonuses applicable) - 1200m

BRISBANE RACING CLUB

15 March 2023 - 14:49

Track Rating: Good 4, Weather: Fine, Rail Position: + 9.5m Entire Course.

| Section | Overall | 1000m | 800m | 600m | 400m | 200m |
|------------------------|--------------------------|--------------------------|--------------------------|--------------------------|--------------------------|--------------------------|
| Section Times | 1:11.53 [3] (0:13.65) | 0:57.88 [2] (0:11.23) | 0:46.65 [2] (0:11.50) | 0:35.15 [2] (0:11.27) | 0:23.88 [2] (0:11.32) | 0:12.56 [2] (0:12.56) |
| Average Speed [km/h] | 52.9 | 65.4 | 63.8 | 64.3 | 63.7 | 57.3 |
| Top Speed [km/h] | 64.9 | 66.1 | 64.5 | 65.0 | 65.4 | 61.4 |
| Avg. Dist. to Rail [m] | 3.8 | 4.5 | 4.1 | 1.3 | 1.1 | 1.3 |
| Avg. Stride Freq. [Hz] | 2.3 | 2.4 | 2.4 | 2.4 | 2.4 | 2.3 |
| Avg. Stride Length [m] | 6.3 | 7.5 | 7.5 | 7.4 | 7.3 | 6.9 |



Report Created: Wed 15 March 2023 15:00 GMT+10

[] Ranking at each section and finish

No data available at this section -0----

No data available NA



Page 4/11



| Horse/Jockey Name | Bean Dancing |
|--------------------------------|----------------|
| Final Rank | 4 |
| Fastest Section Time (Section) | 0:11.15 (400m) |
| Top Speed [km/h] (Section) | 66.0 (400m) |
| Race State | Finished |



Race 5: MOUNT FRANKLIN BENCHMARK 70 Handicap (4YO only QTIS bonuses applicable) - 1200m

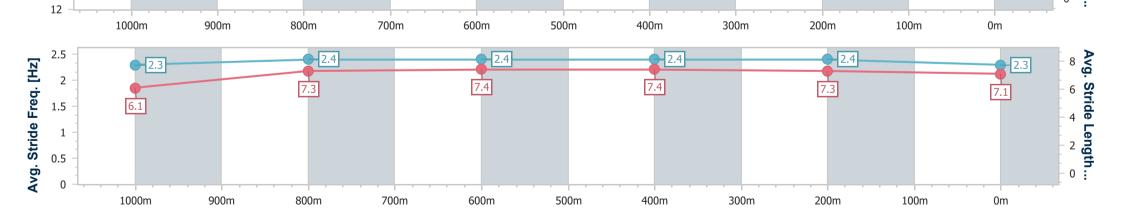


RACING CLUB

15 March 2023 - 14:49

Track Rating: Good 4, Weather: Fine, Rail Position: + 9.5m Entire Course.

| Section | Overall | 1000m | 800m | 600m | 400m | 200m | | | | | |
|----------------------------|--------------------------|--------------------------|--------------------------|--------------------------|--------------------------|--------------------------|----|---|------|------|----------------------------|
| Section Times | 1:11.70 [4] (0:14.35) | 0:57.35 [7] (0:11.36) | 0:45.99 [7] (0:11.41) | 0:34.58 [8] (0:11.33) | 0:23.25 [9] (0:11.15) | 0:12.10 [9] (0:12.10) | | | | | |
| Average Speed [km/h] | 50.4 | 64.0 | 63.9 | 64.0 | 64.6 | 59.5 | | | | | |
| Top Speed [km/h] | 63.4 | 65.1 | 64.9 | 65.3 | 66.0 | 63.2 | | | | | |
| Avg. Dist. to Rail [m] | 2.1 | 2.3 | 2.6 | 1.6 | 4.2 | 0.8 | | | | | |
| Avg. Stride Freq. [Hz] | 2.3 | 2.4 | 2.4 | 2.4 | 2.4 | 2.3 | | | | | |
| Avg. Stride Length [m] | 6.1 | 7.3 | 7.4 | 7.4 | 7.3 | 7.1 | | | | | |
| 3 - 50.4 3 - 7 9 - 9 | | 7 | | | 63.9 | | 64 | 9 | 64.6 | 59.5 | 80 Average Speed [km. 20 0 |



Report Created: Wed 15 March 2023 15:00 GMT+10

[] Ranking at each section and finish

-:--- No data available at this section

NA No data available



Page 5/11



| Horse/Jockey Name | Born A Warrior |
|--------------------------------|----------------|
| Final Rank | 5 |
| Fastest Section Time (Section) | 0:11.16 (400m) |
| Top Speed [km/h] (Section) | 65.8 (400m) |
| Race State | Finished |



Race 5: MOUNT FRANKLIN BENCHMARK 70 Handicap (4YO only QTIS bonuses applicable) - 1200m



15 March 2023 - 14:49

Track Rating: Good 4, Weather: Fine, Rail Position: + 9.5m Entire RACING CLUB Course.

300m

200m

| Section | Overall | 1000m | 800m | 600m | 400m | 200m | | | | | | |
|---|--------------------------|---------------------------|---------------------------|---------------------------|---------------------------|---------------------------|------------|------|------------|------|-----------|----------------------|
| Section Times | 1:11.75 [5] (0:14.78) | 0:56.97 [10] (0:11.29) | 0:45.68 [10] (0:11.34) | 0:34.34 [10] (0:11.21) | 0:23.13 [10] (0:11.16) | 0:11.97 [10] (0:11.97) | | | | | | |
| Average Speed [km/h] | 48.8 | 64.6 | 64.1 | 65.0 | 64.5 | 60.2 | | | | | | |
| Top Speed [km/h] | 62.9 | 65.5 | 65.2 | 65.7 | 65.8 | 62.8 | | | | | | |
| Avg. Dist. to Rail [m] | 2.4 | 2.6 | 1.8 | 2.5 | 5.8 | 5.3 | | | | | | |
| Avg. Stride Freq. [Hz] | 2.2 | 2.4 | 2.3 | 2.4 | 2.4 | 2.4 | | | | | | |
| Avg. Stride Length [m] | 6.1 | 7.3 | 7.5 | 7.6 | 7.4 | 7.1 | | | | | | |
| 0 3 48.8 9 1000m | 900m | 800 | | 700m | 64.1 10 600m | 500m | 10 400m | 300m | 10 200m | 100m | 60.2 5 | 80 Average Speed [km |
| 2.5 2.2 | | 7 | .3 | | 7.5 | | 7.6 | | 7.4 | | 7.1 | 8 6 4 Length |

500m

400m

Report Created: Wed 15 March 2023 15:00 GMT+10

900m

800m

700m

600m

[] Ranking at each section and finish

-:--- No data available at this section

1000m

NA No data available



0m

100m



| Horse/Jockey Name | Schiller Bay |
|--------------------------------|-----------------|
| Final Rank | 6 |
| Fastest Section Time (Section) | 0:11.20 (1000m) |
| Top Speed [km/h] (Section) | 65.9 (1000m) |
| Race State | Finished |



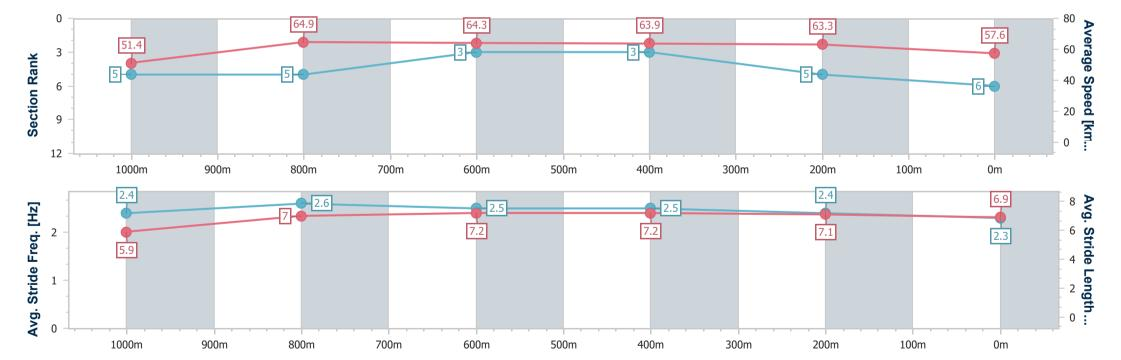
Race 5: MOUNT FRANKLIN BENCHMARK 70 Handicap (4YO only QTIS bonuses applicable) - 1200m



15 March 2023 - 14:49

Track Rating: Good 4, Weather: Fine, Rail Position: + 9.5m Entire Course.

| Section | Overall | 1000m | 800m | 600m | 400m | 200m | | | | |
|------------------------|--------------------------|--------------------------|--------------------------|--------------------------|--------------------------|--------------------------|---|---|--|--|
| Section Times | 1:11.76 [6] (0:14.06) | 0:57.70 [5] (0:11.20) | 0:46.50 [5] (0:11.29) | 0:35.21 [3] (0:11.33) | 0:23.88 [3] (0:11.38) | 0:12.50 [5] (0:12.50) | | ' | | |
| Average Speed [km/h] | 51.4 | 64.9 | 64.3 | 63.9 | 63.3 | 57.6 | | | | |
| Top Speed [km/h] | 65.0 | 65.9 | 65.0 | 65.2 | 64.7 | 61.1 | · | | | |
| Avg. Dist. to Rail [m] | 0.9 | 2.2 | 2.0 | 1.4 | 1.2 | 1.3 | | | | |
| Avg. Stride Freq. [Hz] | 2.4 | 2.6 | 2.5 | 2.5 | 2.4 | 2.3 | | | | |
| Avg. Stride Length [m] | 5.9 | 7.0 | 7.2 | 7.2 | 7.1 | 6.9 | | | | |



Report Created: Wed 15 March 2023 15:00 GMT+10

[] Ranking at each section and finish

-:--- No data available at this section

NA No data available





| Horse/Jockey Name | Lucifer's Reward |
|--------------------------------|------------------|
| Final Rank | 7 |
| Fastest Section Time (Section) | 0:11.23 (400m) |
| Top Speed [km/h] (Section) | 66.2 (400m) |
| Race State | Finished |



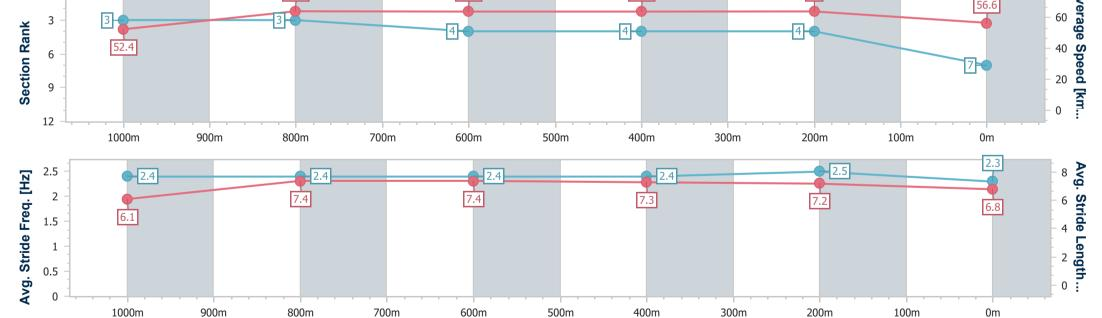
Race 5: MOUNT FRANKLIN BENCHMARK 70 Handicap (4YO only QTIS bonuses applicable) - 1200m



15 March 2023 - 14:49

Track Rating: Good 4, Weather: Fine, Rail Position: + 9.5m Entire Course.

| Section | Overall | 1000m | 800m | 600m | 400m | 200m | | | |
|------------------------|--------------------------|--------------------------|--------------------------|--------------------------|--------------------------|--------------------------|--|--|--|
| Section Times | 1:11.82 [7] (0:13.81) | 0:58.01 [3] (0:11.38) | 0:46.63 [3] (0:11.35) | 0:35.28 [4] (0:11.33) | 0:23.95 [4] (0:11.23) | 0:12.72 [4] (0:12.72) | | | |
| Average Speed [km/h] | 52.4 | 64.1 | 63.9 | 63.9 | 64.0 | 56.6 | | | |
| Top Speed [km/h] | 66.2 | 65.7 | 64.7 | 65.1 | 66.2 | 59.7 | | | |
| Avg. Dist. to Rail [m] | 4.4 | 2.9 | 2.1 | 0.8 | 1.3 | 1.6 | | | |
| Avg. Stride Freq. [Hz] | 2.4 | 2.4 | 2.4 | 2.4 | 2.5 | 2.3 | | | |
| Avg. Stride Length [m] | 6.1 | 7.4 | 7.4 | 7.3 | 7.2 | 6.8 | | | |



Report Created: Wed 15 March 2023 15:00 GMT+10

[] Ranking at each section and finish

-:--- No data available at this section

NA No data available



Page 8/11



| Horse/Jockey Name | Nishikori |
|--------------------------------|----------------|
| Final Rank | 8 |
| Fastest Section Time (Section) | 0:11.15 (600m) |
| Top Speed [km/h] (Section) | 66.6 (400m) |
| Race State | Finished |

700m

800m

600m



400m

300m

200m

Eagle Farm QLD Professional

Race 5: MOUNT FRANKLIN BENCHMARK 70 Handicap (4YO only QTIS bonuses applicable) - 1200m



15 March 2023 - 14:49

Course.

Track Rating: Good 4, Weather: Fine, Rail Position: + 9.5m Entire RACING CLUB

| e | Section | Overall | 1000m | 800m | 600m | 400m | 200m | | | | | | |
|---|-----------------|--------------------------|--------------------------|--------------------------|--------------------------|--------------------------|--------------------------|-----------|--------|-----------|--------|----------|----------------------|
| | ion Times | 1:12.09 [8] (0:14.62) | 0:57.47 [8] (0:11.21) | 0:46.26 [8] (0:11.26) | 0:35.00 [7] (0:11.15) | 0:23.85 [7] (0:11.22) | 0:12.63 [8] (0:12.63) | | | | | | |
| Average | Speed [km/h] | 49.4 | 64.5 | 64.1 | 64.3 | 64.2 | 57.0 | | | | | | |
| Top Sp | peed [km/h] | 63.2 | 65.7 | 65.1 | 66.2 | 66.6 | 62.0 | | | | | | |
| Avg. Dis | st. to Rail [m] | 3.7 | 1.0 | 0.4 | 0.8 | 1.5 | 1.2 | | | | | | |
| Avg. Stri | ide Freq. [Hz] | 2.1 | 2.3 | 2.3 | 2.3 | 2.4 | 2.2 | | | | | | |
| Avg. Stri | ide Length [m] | 6.5 | 7.6 | 7.7 | 7.6 | 7.6 | 7.3 | | | | | | |
| Section Rank 3 6 9 12 | 1000m | 900m | 800 | | 700m | 64.1 7 | 500m | 64.3 7 | 300m | 64.2 8 | 100m | 57 0m | 80 Average Speed [km |
| Avg. Stride Freq. [Hz] 1.5 - 1 0.5 - 0 0 | 2.1 | 900111 | | 2.3 | 700111 | 7.7 | 300111 | 7.6 | 300111 | 7.6 | 100111 | 7.3 | Avg. Stride Length |

500m

Report Created: Wed 15 March 2023 15:00 GMT+10

900m

[] Ranking at each section and finish

No data available at this section -:----

1000m

NA No data available



0m

100m



| Horse/Jockey Name | Highland Son | |
|--------------------------------|-----------------|--|
| Final Rank | 9 | |
| Fastest Section Time (Section) | 0:11.26 (1000m) | |
| Top Speed [km/h] (Section) | 65.9 (1000m) | |
| Paca State | Finished | |



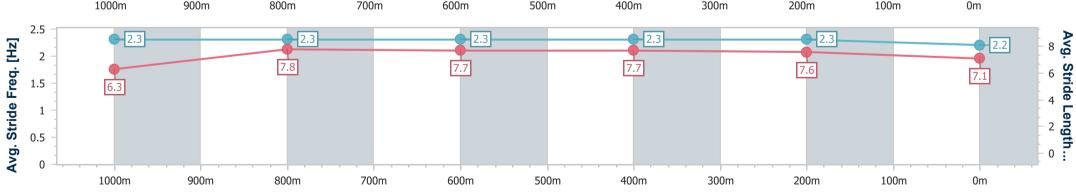
Race 5: MOUNT FRANKLIN BENCHMARK 70 Handicap (4YO only QTIS bonuses applicable) - 1200m



15 March 2023 - 14:49

RACING CLUB Track Rating: Good 4, Weather: Fine, Rail Position: + 9.5m Entire

| | | | | | | | Course. |
|---------------------------------|--------------------------|--------------------------|--------------------------|--------------------------|--------------------------|--------------------------|---|
| Section | Overall | 1000m | 800m | 600m | 400m | 200m | |
| Section Times | 1:12.14 [9] (0:13.92) | 0:58.22 [4] (0:11.26) | 0:46.96 [4] (0:11.45) | 0:35.51 [5] (0:11.31) | 0:24.20 [5] (0:11.35) | 0:12.85 [7] (0:12.85) | |
| Average Speed [km/h] | 51.9 | 64.9 | 63.9 | 64.1 | 63.4 | 56.0 | |
| Top Speed [km/h] | 64.0 | 65.9 | 65.2 | 64.7 | 65.1 | 61.1 | |
| Avg. Dist. to Rail [m] | 2.1 | 3.0 | 3.5 | 1.4 | 1.1 | 0.8 | |
| Avg. Stride Freq. [Hz] | 2.3 | 2.3 | 2.3 | 2.3 | 2.3 | 2.2 | |
| Avg. Stride Length [m] | 6.3 | 7.8 | 7.7 | 7.7 | 7.6 | 7.1 | |
| Section Rank 3 4 51.9 9 12 | 222 | 4 | , , , , | | 63.9 | | 64.1 63.4 60 Speed km 200 km |
| 1000m 2.5 2.5 2.3 | 900m | 800 | m 2.3 | 700m | 600m | 500m | 400m 300m 200m 100m 0m 2.3 2.3 2.3 7.7 7.6 7.1 6 III |



Report Created: Wed 15 March 2023 15:00 GMT+10

[] Ranking at each section and finish

No data available at this section -:----

No data available NA



Page 10/11



| Horse/Jockey Name | Shadow Mission |
|--------------------------------|-----------------|
| Final Rank | 10 |
| Fastest Section Time (Section) | 0:11.23 (1000m) |
| Top Speed [km/h] (Section) | 66.0 (1000m) |
| Race State | Finished |



Race 5: MOUNT FRANKLIN BENCHMARK 70 Handicap (4YO only QTIS bonuses applicable) - 1200m

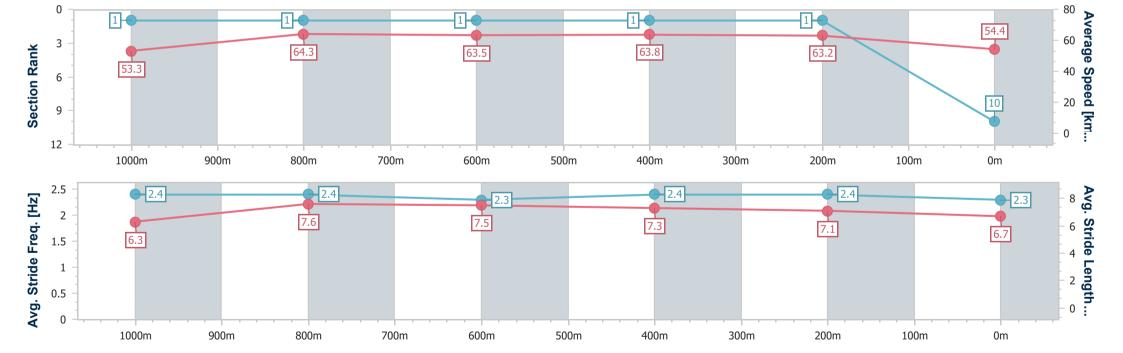


15 March 2023 - 14:49

Track Rating: Good 4, Weather: Fine, Rail Position: + 9.5m Entire Course.

m Entire RACING CLUB

| Section | Overall | 1000m | 800m | 600m | 400m | 200m |
|------------------------|---------------------------|--------------------------|--------------------------|--------------------------|--------------------------|--------------------------|
| Section Times | 1:12.22 [10] (0:13.54) | 0:58.68 [1] (0:11.23) | 0:47.45 [1] (0:11.46) | 0:35.99 [1] (0:11.36) | 0:24.63 [1] (0:11.40) | 0:13.23 [1] (0:13.23) |
| Average Speed [km/h] | 53.3 | 64.3 | 63.5 | 63.8 | 63.2 | 54.4 |
| Top Speed [km/h] | 66.0 | 66.0 | 65.3 | 64.5 | 65.1 | 60.4 |
| Avg. Dist. to Rail [m] | 4.4 | 0.7 | 2.7 | 1.3 | 1.3 | 1.1 |
| Avg. Stride Freq. [Hz] | 2.4 | 2.4 | 2.3 | 2.4 | 2.4 | 2.3 |
| Avg. Stride Length [m | 6.3 | 7.6 | 7.5 | 7.3 | 7.1 | 6.7 |



Report Created: Wed 15 March 2023 15:00 GMT+10

[] Ranking at each section and finish

-:--- No data available at this section

NA No data available



Page 11/11