

Eagle Farm QLD Professional Race 3: RANVET NATIONAL APPRENTICE RACE SERIES Class 1 Plate -1200m 29 March 2023 - 14:09



### Track Rating: Good 4, Weather: Overcast, Rail Position: +7.5m Entire Course

Section Field		5				Overall 1:12.13 (0:13.50)	1000m 0:58.63 (0:11.54)	800m 0:47.09 (0:11.64)	600m 0:35.45 (0:11.49)	400m 0:23.96 (0:11.48)	200m 0:12.48 (0:12.48)		Last 600m 0:35.45	
Rank	TAE	3 Horse/Jockey	Barrier	Top Speed [km/h]	Fastest Section							Margin		Distance Travelled [m]
1	9	O'MISS BEHAVING	5	64.7	0:11.31	1:12.13 [1]	0:58.07 [6]	0:46.65 [4]	0:35.05 [3]	0:23.51 [3]	0:12.20 [2]	1:12.13	0:35.05	
		Jaden Lloyd		1000m	400m	(0:14.06)	(0:11.42)	(0:11.60)	(0:11.54)	(0:11.31)	(0:12.20)			
2	12	SET TO SHINE	9	65.7	0:11.40	1:12.23 [2]	0:58.48 [3]	0:47.08 [2]	0:35.44 [2]	0:23.80 [2]	0:12.30 [3]	0.6L	0:35.44	+1
		Keshaw Dhurun		Overall	1000m	(0:13.75)	(0:11.40)	(0:11.64)	(0:11.64)	(0:11.50)	(0:12.30)			
3	3	CONTROL FREAK	10	67.2	0:11.48	1:12.32 [3]	0:58.82 [1]	0:47.28 [1]	0:35.64 [1]	0:24.15 [1]	0:12.67 [1]	1.16L	0:35.64	-1
		Jake Molloy		Overall	400m	(0:13.50)	(0:11.54)	(0:11.64)	(0:11.49)	(0:11.48)	(0:12.67)			
4	2	BRENTWOOD	11	65.9	0:11.13	1:12.39 [4]	0:58.08 [9]	0:46.74 [8]	0:34.91 [8]	0:23.34 [8]	0:12.21 [6]	1.57L	0:34.91	+5
		Jacob Opperman		400m	400m	(0:14.31)	(0:11.34)	(0:11.83)	(0:11.57)	(0:11.13)	(0:12.21)			
5	8	BIG IMPACT	7	64.8	0:11.37	1:12.44 [5]	0:58.74 [2]	0:47.16 [3]	0:35.41 [4]	0:23.93 [4]	0:12.56 [4]	1.85L	0:35.41	+2
		Angela Jones		400m	400m	(0:13.70)	(0:11.58)	(0:11.75)	(0:11.48)	(0:11.37)	(0:12.56)			
6	11	TAORMINA DUCHESS	4	66.5	0:11.31	1:12.58 [6]	0:58.32 [7]	0:47.01 [6]	0:35.29 [6]	0:23.71 [5]	0:12.39 [5]	2.66L	0:35.29	+7
		Melea Castle		1000m	1000m	(0:14.26)	(0:11.31)	(0:11.72)	(0:11.58)	(0:11.32)	(0:12.39)			
7	6	POINT BREAK	2	64.3	0:11.52	1:12.90 [7]	0:58.90 [4]	0:47.37 [7]	0:35.66 [7]	0:24.06 [6]	0:12.54 [7]	4.56L	0:35.66	-4
		Marnu Potgieter		Overall	400m	(0:14.00)	(0:11.53)	(0:11.71)	(0:11.60)	(0:11.52)	(0:12.54)			
8	7	THE GIRL'S BOY	6	65.7	0:11.46	1:12.92 [8]	0:58.90 [5]	0:47.44 [5]	0:35.67 [5]	0:24.03 [7]	0:12.38 [8]	4.65L	0:35.67	+5
		Celine Gaudray		1000m	1000m	(0:14.02)	(0:11.46)	(0:11.77)	(0:11.64)	(0:11.65)	(0:12.38)			
9	10	POLITE APPLAUSE	1	63.9	0:11.48	1:13.11 [9]	0:58.88 [8]	0:47.40 [9]	0:35.56 [9]	0:24.00 [9]	0:12.27 [9]	5.78L	0:35.56	+2
		Erica Byrne Burke		1000m	1000m	(0:14.23)	(0:11.48)	(0:11.84)	(0:11.56)	(0:11.73)	(0:12.27)			
10	13	DARK ORIGINS	3	64.4	0:11.43	1:14.33 [10]	0:59.76 [10]	0:48.33 [10]	0:36.59 [10]	0:24.86 [10]	0:12.94 [10]	12.99L	0:36.59	+1
		Jade Hampson		1000m	1000m	(0:14.57)	(0:11.43)	(0:11.74)	(0:11.73)	(0:11.92)	(0:12.94)			

Scratched: Bad Education (#1), Jimmy's Dream (#4), Tersane (#5)

Report Created: Wed 29 March 2023 15:04 GMT+1 (Note: Timing is based on position data)

- [] Ranking at each section and finish
- -:--- No data available at this section
- NA No data available

- SCN Saddle cloth number DNF Did not finish
- DINF DIUTIOUTIN
- **DNT** Did not track



Page 1/11

Horse/Jockey Name	O'miss Behaving
Final Rank	1
Fastest Section Time (Section)	0:11.31 (400m)
Top Speed [km/h] (Section)	64.7 (1000m)
Race State	Finished



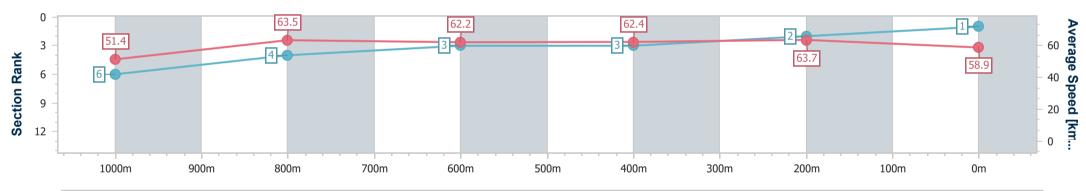
Race 3: RANVET NATIONAL APPRENTICE RACE SERIES Class 1 Plate - 1200m 29 March 2023 - 14:09

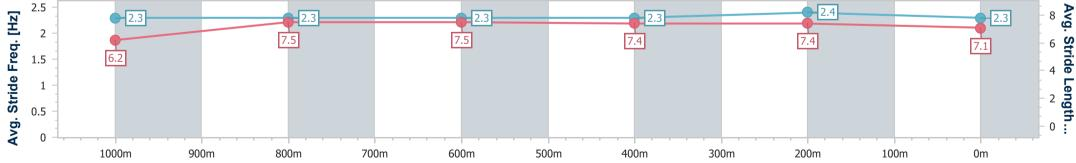


RACING CLUB

Track Rating: Good 4, Weather: Overcast, Rail Position: +7.5m Entire Course

Section	Overall	1000m	800m	600m	400m	200m			
Section Times	1:12.13 [1] (0:14.06)	0:58.07 [6] (0:11.42)	0:46.65 [4] (0:11.60)	0:35.05 [3] (0:11.54)	0:23.51 [3] (0:11.31)	0:12.20 [2] (0:12.20)			
Average Speed [km/h]	51.4	63.5	62.2	62.4	63.7	58.9			
Top Speed [km/h]	63.3	64.7	63.3	64.2	64.7	62.7			
Avg. Dist. to Rail [m]	2.7	1.4	0.5	0.3	2.3	2.5			
Avg. Stride Freq. [Hz]	2.3	2.3	2.3	2.3	2.4	2.3			
Avg. Stride Length [m]	6.2	7.5	7.5	7.4	7.4	7.1			





### Report Created: Wed 29 March 2023 15:04 GMT+10

- [] Ranking at each section and finish
- -:--- No data available at this section
- NA No data available



Page 2/11

Horse/Jockey Name	Set To Shine
Final Rank	2
Fastest Section Time (Section)	0:11.40 (1000m)
Top Speed [km/h] (Section)	65.7 (Overall)
Race State	Finished



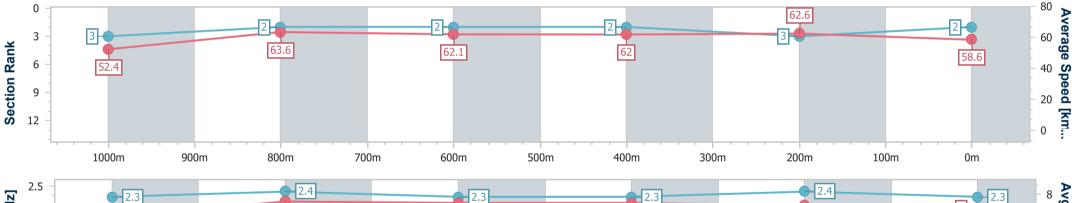
Race 3: RANVET NATIONAL APPRENTICE RACE SERIES Class 1 Plate - 1200m

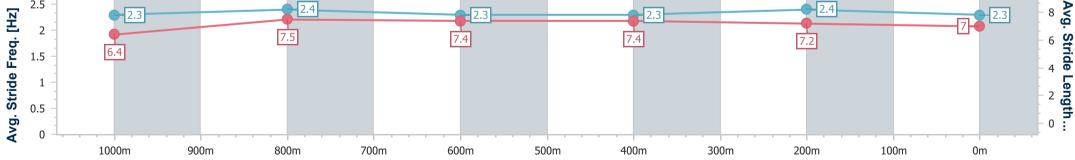


RACING CLUB

29 March 2023 - 14:09 Track Rating: Good 4, Weather: Overcast, Rail Position: +7.5m Entire Course

Section	Overall	1000m	800m	600m	400m	200m				
Section Times	1:12.23 [2] (0:13.75)	0:58.48 [3] (0:11.40)	0:47.08 [2] (0:11.64)	0:35.44 [2] (0:11.64)	0:23.80 [2] (0:11.50)	0:12.30 [3] (0:12.30)				
Average Speed [km/h]	52.4	63.6	62.1	62.0	62.6	58.6				
Top Speed [km/h]	65.7	64.4	63.2	64.0	63.8	61.6				
Avg. Dist. to Rail [m]	5.0	1.4	0.6	0.7	1.4	1.7				
Avg. Stride Freq. [Hz]	2.3	2.4	2.3	2.3	2.4	2.3				
Avg. Stride Length [m]	6.4	7.5	7.4	7.4	7.2	7.0				





#### Report Created: Wed 29 March 2023 15:04 GMT+10

- [] Ranking at each section and finish
- -:--- No data available at this section
- **NA** No data available



Page 3/11

Horse/Jockey Name	Control Freak
Final Rank	3
Fastest Section Time (Section)	0:11.48 (400m)
Top Speed [km/h] (Section)	67.2 (Overall)
Race State	Finished



Eagle Farm QLD Professional

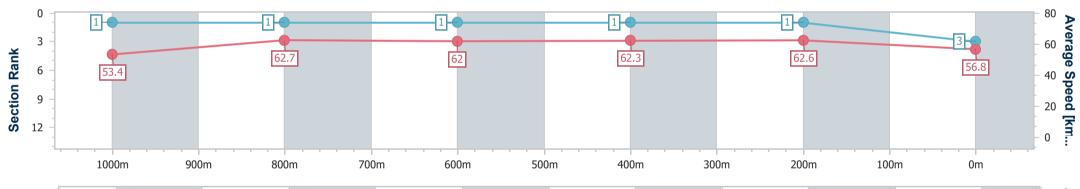
**Race 3: RANVET NATIONAL APPRENTICE RACE SERIES Class** 1 Plate - 1200m

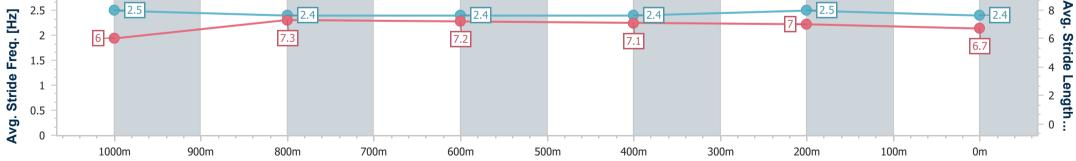


RACING CLUB

29 March 2023 - 14:09 Track Rating: Good 4, Weather: Overcast, Rail Position: +7.5m Entire Course

Section	Overall	1000m	800m	600m	400m	200m			
Section Times	1:12.32 [3] (0:13.50)	0:58.82 [1] (0:11.54)	0:47.28 [1] (0:11.64)	0:35.64 [1] (0:11.49)	0:24.15 [1] (0:11.48)	0:12.67 [1] (0:12.67)			
Average Speed [km/h]	53.4	62.7	62.0	62.3	62.6	56.8			
Top Speed [km/h]	67.2	64.6	63.0	63.4	63.6	60.4			
Avg. Dist. to Rail [m]	6.4	1.2	0.4	1.2	1.7	1.8			
Avg. Stride Freq. [Hz]	2.5	2.4	2.4	2.4	2.5	2.4			
Avg. Stride Length [m]	6.0	7.3	7.2	7.1	7.0	6.7			





# Report Created: Wed 29 March 2023 15:04 GMT+10

[] Ranking at each section and finish

No data available at this section  $\{a_i^*\}_{i=1,\dots,n-1}$ 

No data available NA



Page 4/11

E

Т

Brentwood
4
0:11.13 (400m)
65.9 (400m)
Finished



TAB

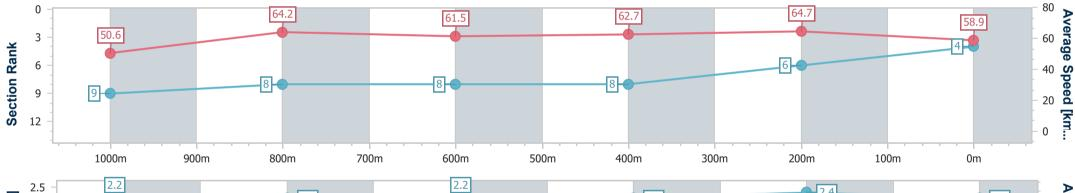
**Race 3: RANVET NATIONAL APPRENTICE RACE SERIES Class** 1 Plate - 1200m

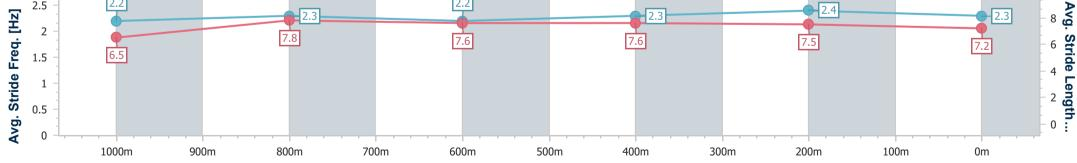


RACING CLUB

29 March 2023 - 14:09 Track Rating: Good 4, Weather: Overcast, Rail Position: +7.5m Entire Course

Section	Overall	1000m	800m	600m	400m	200m				
Section Times	1:12.39 [4] (0:14.31)	0:58.08 [9] (0:11.34)	0:46.74 [8] (0:11.83)	0:34.91 [8] (0:11.57)	0:23.34 [8] (0:11.13)	0:12.21 [6] (0:12.21)				
Average Speed [km/h]	50.6	64.2	61.5	62.7	64.7	58.9				
Top Speed [km/h]	64.8	65.2	63.7	63.7	65.9	62.6				
Avg. Dist. to Rail [m]	5.8	2.4	2.3	1.4	4.1	5.0				
Avg. Stride Freq. [Hz]	2.2	2.3	2.2	2.3	2.4	2.3				
Avg. Stride Length [m]	6.5	7.8	7.6	7.6	7.5	7.2				





Report Created: Wed 29 March 2023 15:04 GMT+10

[] Ranking at each section and finish

No data available at this section  $\{a_i^*\}_{i=1,\dots,n-1}$ 

No data available NA



Page 5/11

Horse/Jockey NameBig ImpactFinal Rank5Fastest Section Time (Section)0:11.37 (400m)Top Speed [km/h] (Section)64.8 (400m)Race StateFinished		
Fastest Section Time (Section)0:11.37 (400m)Top Speed [km/h] (Section)64.8 (400m)	Horse/Jockey Name	Big Impact
Top Speed [km/h] (Section) 64.8 (400m)	Final Rank	5
	Fastest Section Time (Section)	0:11.37 (400m)
Race State Finished	Fop Speed [km/h] (Section)	64.8 (400m)
	Race State	Finished



TAB

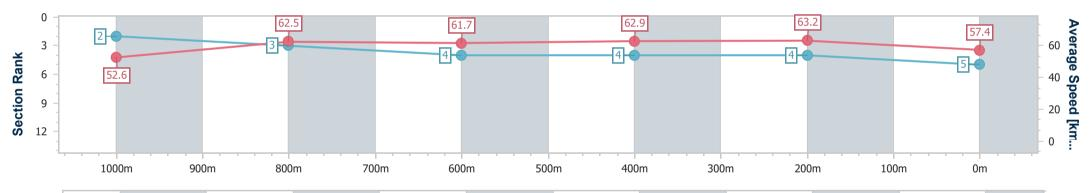
**Race 3: RANVET NATIONAL APPRENTICE RACE SERIES Class** 1 Plate - 1200m

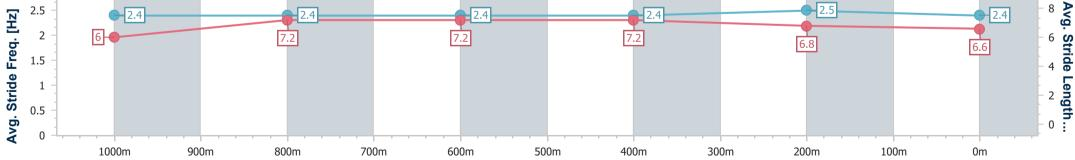


RACING CLUB

29 March 2023 - 14:09 Track Rating: Good 4, Weather: Overcast, Rail Position: +7.5m Entire Course

Section	Overall	1000m	800m	600m	400m	200m				
Section Times	1:12.44 [5] (0:13.70)	0:58.74 [2] (0:11.58)	0:47.16 [3] (0:11.75)	0:35.41 [4] (0:11.48)	0:23.93 [4] (0:11.37)	0:12.56 [4] (0:12.56)				
Average Speed [km/h]	52.6	62.5	61.7	62.9	63.2	57.4				
Top Speed [km/h]	64.2	63.0	62.8	64.4	64.8	60.7				
Avg. Dist. to Rail [m]	3.5	0.9	1.9	0.6	1.2	0.6				
Avg. Stride Freq. [Hz]	2.4	2.4	2.4	2.4	2.5	2.4				
Avg. Stride Length [m]	6.0	7.2	7.2	7.2	6.8	6.6				





### Report Created: Wed 29 March 2023 15:04 GMT+10

- [] Ranking at each section and finish
- No data available at this section  $\{a_i^*\}_{i=1,\dots,n-1}$
- No data available NA



Page 6/11

Horse/Jockey Name	Taormina Duchess
Final Rank	6
Fastest Section Time (Section)	0:11.31 (1000m)
Top Speed [km/h] (Section)	66.5 (1000m)
Race State	Finished



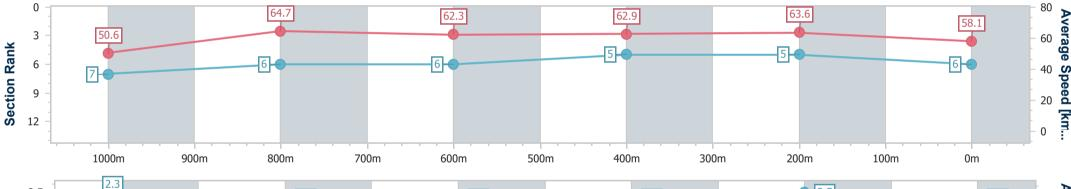
Race 3: RANVET NATIONAL APPRENTICE RACE SERIES Class 1 Plate - 1200m

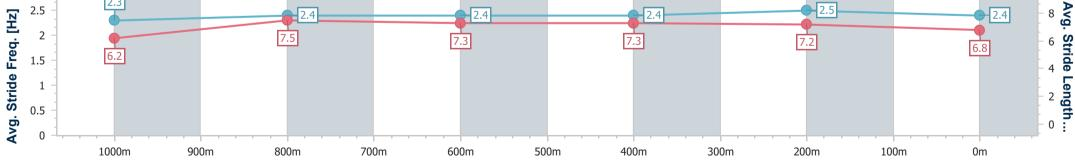


RACING CLUB

29 March 2023 - 14:09 Track Rating: Good 4, Weather: Overcast, Rail Position: +7.5m Entire Course

Section	Overall	1000m	800m	600m	400m	200m				
Section Times	1:12.58 [6] (0:14.26)	0:58.32 [7] (0:11.31)	0:47.01 [6] (0:11.72)	0:35.29 [6] (0:11.58)	0:23.71 [5] (0:11.32)	0:12.39 [5] (0:12.39)				
Average Speed [km/h]	50.6	64.7	62.3	62.9	63.6	58.1				
Top Speed [km/h]	63.8	66.5	64.0	64.1	64.3	61.8				
Avg. Dist. to Rail [m]	2.8	3.2	3.4	2.1	4.4	1.7				
Avg. Stride Freq. [Hz]	2.3	2.4	2.4	2.4	2.5	2.4				
Avg. Stride Length [m]	6.2	7.5	7.3	7.3	7.2	6.8				





Report Created: Wed 29 March 2023 15:04 GMT+10

[] Ranking at each section and finish

-:--- No data available at this section

NA No data available



Page 7/11

Horse/Jockey Name	Point Break
Final Rank	7
Fastest Section Time (Section)	0:11.52 (400m)
Top Speed [km/h] (Section)	64.3 (Overall)
Race State	Finished



TAB

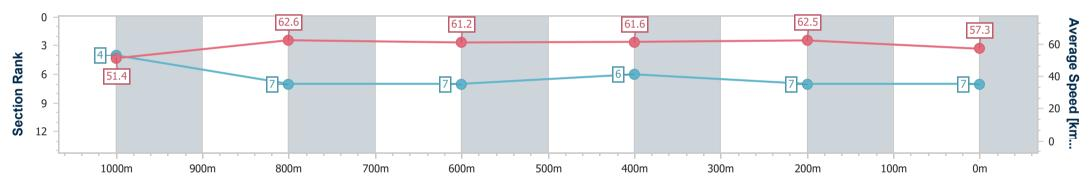
Race 3: RANVET NATIONAL APPRENTICE RACE SERIES Class 1 Plate - 1200m

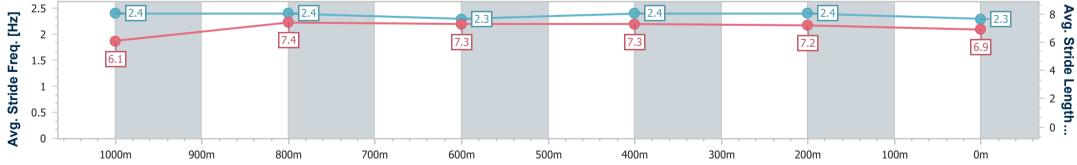


RACING CLUB

29 March 2023 - 14:09 Track Rating: Good 4, Weather: Overcast, Rail Position: +7.5m Entire Course

Section	Overall	1000m	800m	600m	400m	200m				
Section Times	1:12.90 [7] (0:14.00)	0:58.90 [4] (0:11.53)	0:47.37 [7] (0:11.71)	0:35.66 [7] (0:11.60)	0:24.06 [6] (0:11.52)	0:12.54 [7] (0:12.54)				
Average Speed [km/h]	51.4	62.6	61.2	61.6	62.5	57.3				
Top Speed [km/h]	64.3	64.0	62.3	63.2	63.7	60.6				
Avg. Dist. to Rail [m]	0.9	0.5	0.9	1.5	0.8	1.5				
Avg. Stride Freq. [Hz]	2.4	2.4	2.3	2.4	2.4	2.3				
Avg. Stride Length [m]	6.1	7.4	7.3	7.3	7.2	6.9				





# Report Created: Wed 29 March 2023 15:04 GMT+10

- [] Ranking at each section and finish
- -:--- No data available at this section
- NA No data available



Page 8/11

Horse/Jockey Name	The Girl's Boy
Final Rank	8
Fastest Section Time (Section)	0:11.46 (1000m)
Top Speed [km/h] (Section)	65.7 (1000m)
Race State	Finished



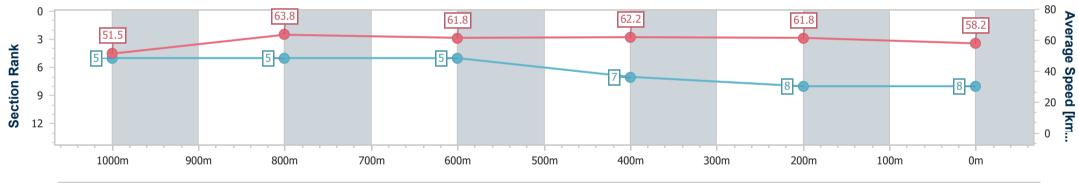
Race 3: RANVET NATIONAL APPRENTICE RACE SERIES Class 1 Plate - 1200m

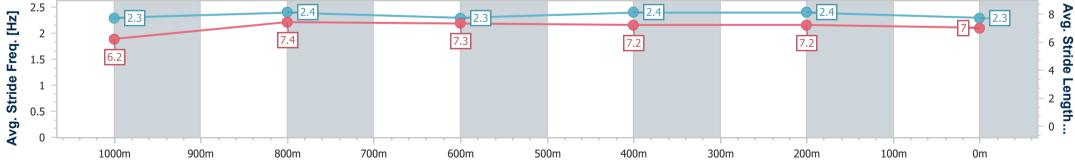


RACING CLUB

29 March 2023 - 14:09 Track Rating: Good 4, Weather: Overcast, Rail Position: +7.5m Entire Course

Section	Overall	1000m	800m	600m	400m	200m
Section Times	1:12.92 [8] (0:14.02)	0:58.90 [5] (0:11.46)	0:47.44 [5] (0:11.77)	0:35.67 [5] (0:11.64)	0:24.03 [7] (0:11.65)	0:12.38 [8] (0:12.38)
Average Speed [km/h]	51.5	63.8	61.8	62.2	61.8	58.2
Top Speed [km/h]	64.8	65.7	63.3	63.4	62.9	60.1
Avg. Dist. to Rail [m]	4.0	3.0	2.4	1.1	1.7	0.3
Avg. Stride Freq. [Hz]	2.3	2.4	2.3	2.4	2.4	2.3
Avg. Stride Length [m]	6.2	7.4	7.3	7.2	7.2	7.0





# Report Created: Wed 29 March 2023 15:04 GMT+10

- [] Ranking at each section and finish
- -:--- No data available at this section
- NA No data available



Page 9/11

Horse/Jockey Name	Polite Applause
Final Rank	9
Fastest Section Time (Section)	0:11.48 (1000m)
Top Speed [km/h] (Section)	63.9 (1000m)
Race State	Finished



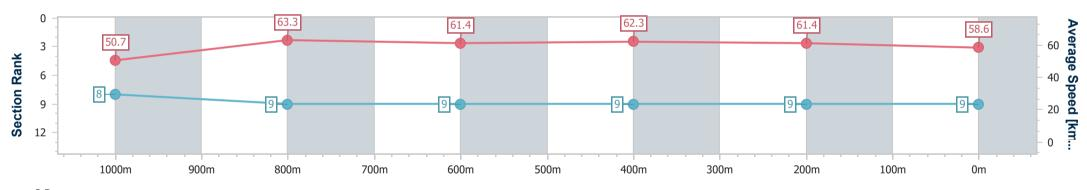
Race 3: RANVET NATIONAL APPRENTICE RACE SERIES Class 1 Plate - 1200m

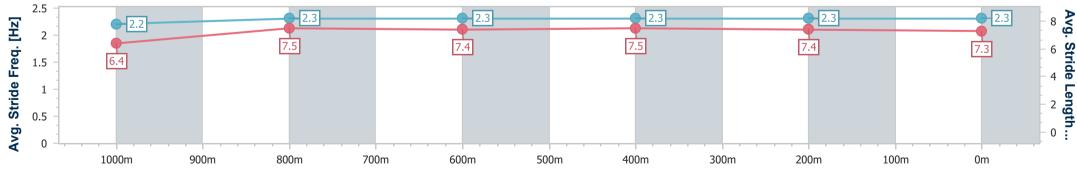


RACING CLUB

29 March 2023 - 14:09 Track Rating: Good 4, Weather: Overcast, Rail Position: +7.5m Entire Course

Section	Overall	1000m	800m	600m	400m	200m				
Section Times	1:13.11 [9] (0:14.23)	0:58.88 [8] (0:11.48)	0:47.40 [9] (0:11.84)	0:35.56 [9] (0:11.56)	0:24.00 [9] (0:11.73)	0:12.27 [9] (0:12.27)				
Average Speed [km/h]	50.7	63.3	61.4	62.3	61.4	58.6				
Top Speed [km/h]	63.8	63.9	63.1	62.8	62.5	60.0				
Avg. Dist. to Rail [m]	1.4	2.1	1.8	0.4	1.5	2.3				
Avg. Stride Freq. [Hz]	2.2	2.3	2.3	2.3	2.3	2.3				
Avg. Stride Length [m]	6.4	7.5	7.4	7.5	7.4	7.3				





Report Created: Wed 29 March 2023 15:04 GMT+10

[] Ranking at each section and finish

-:--- No data available at this section

NA No data available



Page 10/11

Horse/Jockey Name	Dark Origins						
Final Rank	10						
Fastest Section Time (Section)	0:11.43 (1000m)						
Top Speed [km/h] (Section)	64.4 (1000m)						
Race State	Finished						



Eagle Farm QLD Professional

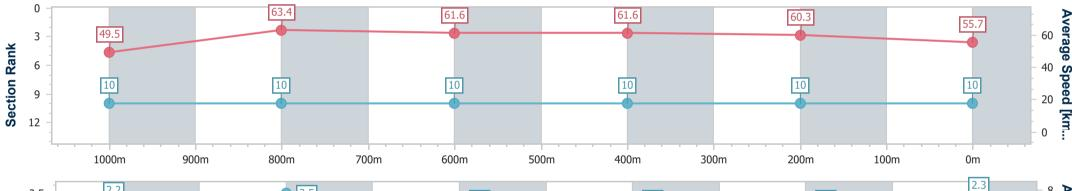
**Race 3: RANVET NATIONAL APPRENTICE RACE SERIES Class** 1 Plate - 1200m 29 March 2023 - 14:09

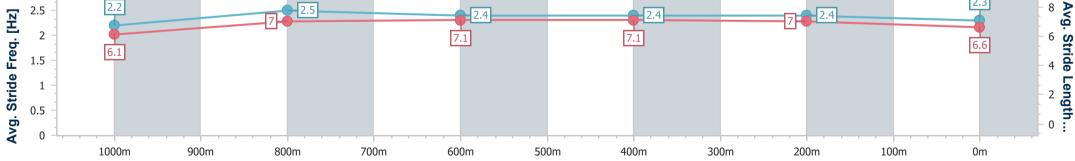


RACING CLUB

Track Rating: Good 4, Weather: Overcast, Rail Position: +7.5m Entire Course

Section	Overall	1000m	800m	600m	400m	200m				
Section Times	1:14.33 [10] (0:14.57)	0:59.76 [10] (0:11.43)	0:48.33 [10] (0:11.74)	0:36.59 [10] (0:11.73)	0:24.86 [10] (0:11.92)	0:12.94 [10] (0:12.94)				
Average Speed [km/h]	49.5	63.4	61.6	61.6	60.3	55.7				
Top Speed [km/h]	63.2	64.4	63.6	62.5	61.5	59.2				
Avg. Dist. to Rail [m]	1.3	1.2	1.0	0.7	1.4	1.9				
Avg. Stride Freq. [Hz]	2.2	2.5	2.4	2.4	2.4	2.3				
Avg. Stride Length [m]	6.1	7.0	7.1	7.1	7.0	6.6				





#### Report Created: Wed 29 March 2023 15:04 GMT+10

[] Ranking at each section and finish

No data available at this section  $\{a_i^*\}_{i=1,\dots,n-1}$ 

No data available NA



Page 11/11