

Sunshine Coast QLD Professional Race 2: HENZELLS AGENCY QTIS Two-Year-Old Fillies Maiden Handicap - 1000m 14 April 2023 - 15:29



Track Rating: Good 4, Weather: Fine, Rail Position: +8m

| Secti Field | | \$ | | | | Overall 0:57.71 (0:12.77) | 800m 0:44.94 (0:10.35) | 600m 0:34.59 (0:11.23) | 400m 0:23.36 (0:11.11) | 200m 0:12.25 (0:12.25) | | Last 600m 0:34.59 | |
|----------------|-----|------------------|---------|---------------------|--------------------|---------------------------------|------------------------------|------------------------------|------------------------------|------------------------------|---------|----------------------|---------------------------|
| Rank | TAE | B Horse/Jockey | Barrier | Top Speed [km/h] | Fastest Section | | | | | | Margin | | Distance Travelled [m] |
| 1 | 11 | TIGER SHARK | 12 | 70.9 | 0:10.35 | 0:57.71 [1] | 0:44.94 [1] | 0:34.59 [1] | 0:23.36 [1] | 0:12.25 [1] | 0:57.71 | 0:34.59 | |
| | | Nikita Beriman | | 800m | 800m | (0:12.77) | (0:10.35) | (0:11.23) | (0:11.11) | (0:12.25) | | | |
| 2 | 3 | RED DEFCON | 7 | 69.6 | 0:10.79 | 0:57.90 [2] | 0:44.46 [11] | 0:33.67 [10] | 0:22.47 [9] | 0:11.68 [4] | 1L | 0:33.67 | -2 |
| | | Samantha Collett | | 800m | 800m | (0:13.44) | (0:10.79) | (0:11.20) | (0:10.79) | (0:11.68) | | | |
| 3 | 5 | ARAMINTA | 4 | 69.3 | 0:10.68 | 0:57.94 [3] | 0:44.67 [7] | 0:33.99 [7] | 0:22.71 [6] | 0:11.70 [2] | 1.2L | 0:33.99 | -2 |
| | | Mark Du Plessis | | 800m | 800m | (0:13.27) | (0:10.68) | (0:11.28) | (0:11.01) | (0:11.70) | | | |
| 4 | 10 | SUPER DAISY | 11 | 69.8 | 0:10.67 | 0:58.70 [4] | 0:45.82 [3] | 0:35.15 [3] | 0:23.97 [3] | 0:12.54 [3] | 5.7L | 0:35.15 | -4 |
| | | Matthew Powell | | Overall | 800m | (0:12.88) | (0:10.67) | (0:11.18) | (0:11.43) | (0:12.54) | | | |
| 5 | 6 | BLACK MINTO | 5 | 69.6 | 0:10.67 | 0:58.72 [5] | 0:45.59 [5] | 0:34.92 [6] | 0:23.52 [8] | 0:12.26 [7] | 5.8L | 0:34.92 | +2 |
| | | Noel Callow | | 800m | 800m | (0:13.13) | (0:10.67) | (0:11.40) | (0:11.26) | (0:12.26) | | | |
| 6 | 12 | WELL RESTED | 3 | 69.6 | 0:10.77 | 0:59.12 [6] | 0:45.83 [8] | 0:35.06 [8] | 0:23.92 [7] | 0:12.54 [8] | 8.1L | 0:35.06 | -6 |
| | | Bailey Wheeler | | 800m | 800m | (0:13.29) | (0:10.77) | (0:11.14) | (0:11.38) | (0:12.54) | | | |
| 7 | 2 | BERTINELLI | 1 | 69.6 | 0:10.50 | 0:59.16 [7] | 0:45.93 [6] | 0:35.43 [4] | 0:24.27 [4] | 0:12.78 [5] | 8.3L | 0:35.43 | -6 |
| | | Brodie Loy | | 800m | 800m | (0:13.23) | (0:10.50) | (0:11.16) | (0:11.49) | (0:12.78) | | | |
| 8 | 9 | ROTH SAYALLOFUS | 9 | 68.0 | 0:10.97 | 0:59.64 [8] | 0:46.08 [12] | 0:35.11 [12] | 0:23.86 [12] | 0:12.54 [10] | 11.1L | 0:35.11 | -2 |
| | | Jim Byrne | | 800m | 800m | (0:13.56) | (0:10.97) | (0:11.25) | (0:11.32) | (0:12.54) | | | |
| 9 | 4 | ARACELI | 2 | 69.7 | 0:10.74 | 0:59.68 [9] | 0:46.61 [4] | 0:35.87 [5] | 0:24.50 [5] | 0:12.93 [9] | 11.3L | 0:35.87 | -2 |
| | | James Orman | | 800m | 800m | (0:13.07) | (0:10.74) | (0:11.37) | (0:11.57) | (0:12.93) | | | |
| 10 | 14 | SIDE SHOW SALLY | 6 | 69.8 | 0:10.46 | 0:59.69 [10] | 0:46.81 [2] | 0:36.35 [2] | 0:24.97 [2] | 0:13.26 [6] | 11.4L | 0:36.35 | -4 |
| | | Michael Cahill | | Overall | 800m | (0:12.88) | (0:10.46) | (0:11.38) | (0:11.71) | (0:13.26) | | | |

Scratched: Abounding (#1), Final Mission (#7), Jealous (#8), Wonderland Star (#13), Mixed Spice (#16), Cyberwars (#17)

Report Created: Fri 14 April 2023 15:58 GMT+10 (Note: Timing is based on position data)

- [] Ranking at each section and finish
- -:--- No data available at this section

NA No data available

SCN Saddle cloth number

DNF Did not finish

DNT Did not track



Page 1/14



Sunshine Coast QLD Professional Race 2: HENZELLS AGENCY QTIS Two-Year-Old Fillies Maiden Handicap - 1000m 14 April 2023 - 15:29



Track Rating: Good 4, Weather: Fine, Rail Position: +8m

| Section Field | on Times | 5 | | | | Overall 0:57.71 (0:12.77) | 800m 0:44.94 (0:10.35) | 600m 0:34.59 (0:11.23) | 400m 0:23.36 (0:11.11) | 200m 0:12.25 (0:12.25) | | Last 600m 0:34.59 | |
|------------------|-------------|-------------------|---------|---------------------|--------------------|---------------------------------|------------------------------|------------------------------|------------------------------|------------------------------|--------|----------------------|---------------------------|
| Rank | TAB | B Horse/Jockey | Barrier | Top Speed [km/h] | Fastest Section | | | | | | Margin | | Distance Travelled [m] |
| 11 | 15 | JACKIEDOWNTHELINE | 13 | 69.2 | 0:10.90 | 1:00.61 [11] | 0:47.31 [10] | 0:36.41 [9] | 0:24.94 [10] | 0:13.36 [11] | 16.7L | 0:36.41 | +1 |
| | | Corey Bayliss | | 800m | 800m | (0:13.30) | (0:10.90) | (0:11.47) | (0:11.58) | (0:13.36) | | | |
| 12 | 18 | MISHANI STAR | 17 | 69.1 | 0:11.03 | 1:00.63 [12] | 0:47.35 [9] | 0:36.32 [11] | 0:24.76 [11] | 0:13.05 [12] | 16.8L | 0:36.32 | +2 |
| | | Cody Collis | | 800m | 800m | (0:13.28) | (0:11.03) | (0:11.56) | (0:11.71) | (0:13.05) | | | |

Scratched: Abounding (#1), Final Mission (#7), Jealous (#8), Wonderland Star (#13), Mixed Spice (#16), Cyberwars (#17)

Report Created: Fri 14 April 2023 15:58 GMT+10 (Note: Timing is based on position data)

[] Ranking at each section and finish

-:--- No data available at this section

NA No data available

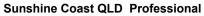
SCNSaddle cloth numberDNFDid not finish

DNT Did not track



Page 2/14

| Horse/Jockey Name | Tiger Shark |
|--------------------------------|----------------|
| Final Rank | 1 |
| Fastest Section Time (Section) | 0:10.35 (800m) |
| Top Speed [km/h] (Section) | 70.9 (800m) |
| Race State | Finished |



Race 2: HENZELLS AGENCY QTIS Two-Year-Old Fillies Maiden Handicap - 1000m 14 April 2023 - 15:29



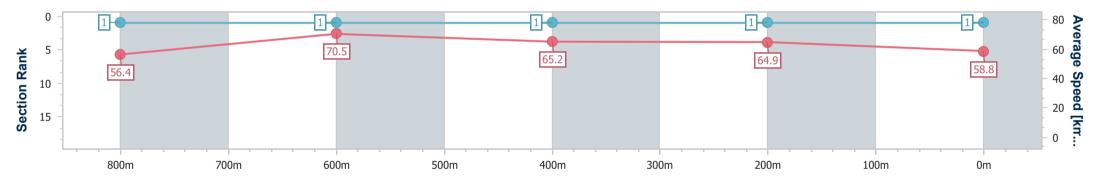
Page 3/14

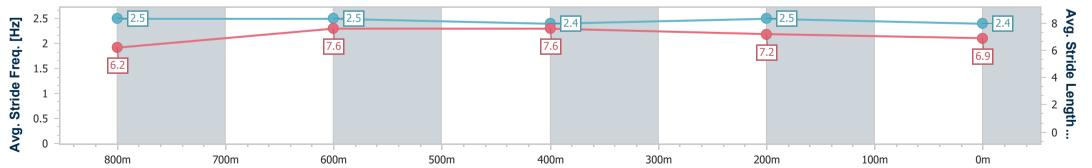
TRIPLESDATA

Track Rating: Good 4, Weather: Fine, Rail Position: +8m

data processed by

| Section | Overall | 800m | 600m | 400m | 200m | | | | |
|------------------------|--------------------------|--------------------------|--------------------------|--------------------------|--------------------------|--|--|--|--|
| Section Times | 0:57.71 [1] (0:12.77) | 0:44.94 [1] (0:10.35) | 0:34.59 [1] (0:11.23) | 0:23.36 [1] (0:11.11) | 0:12.25 [1] (0:12.25) | | | | |
| Average Speed [km/h] | 56.4 | 70.5 | 65.2 | 64.9 | 58.8 | | | | |
| Top Speed [km/h] | 70.2 | 70.9 | 68.8 | 66.3 | 63.8 | | | | |
| Avg. Dist. to Rail [m] | 9.0 | 3.8 | 3.2 | 1.6 | 1.2 | | | | |
| Avg. Stride Freq. [Hz] | 2.5 | 2.5 | 2.4 | 2.5 | 2.4 | | | | |
| Avg. Stride Length [m] | 6.2 | 7.6 | 7.6 | 7.2 | 6.9 | | | | |





Report Created: Fri 14 April 2023 15:58 GMT+10


Ranking at each section and finish []

No data available at this section -0----

| ' | |
|---|--|
| | |

Т

| Horse/Jockey Name | Red Defcon |
|--------------------------------|----------------|
| Final Rank | 2 |
| Fastest Section Time (Section) | 0:10.79 (800m) |
| Top Speed [km/h] (Section) | 69.6 (800m) |
| Race State | Finished |
| | |

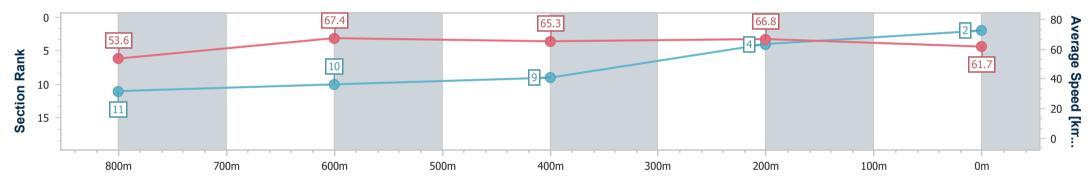


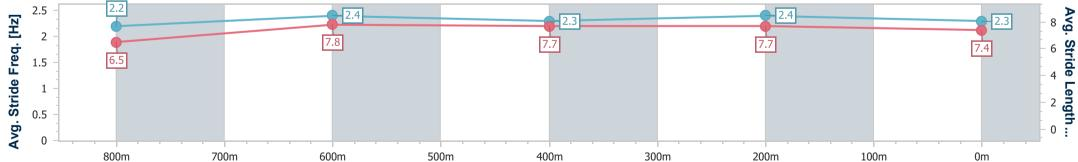
Race 2: HENZELLS AGENCY QTIS Two-Year-Old Fillies Maiden Handicap - 1000m 14 April 2023 - 15:29



Track Rating: Good 4, Weather: Fine, Rail Position: +8m

| Section | Overall | 800m | 600m | 400m | 200m |
|------------------------|--------------------------|---------------------------|---------------------------|--------------------------|--------------------------|
| Section Times | 0:57.90 [2] (0:13.44) | 0:44.46 [11] (0:10.79) | 0:33.67 [10] (0:11.20) | 0:22.47 [9] (0:10.79) | 0:11.68 [4] (0:11.68) |
| Average Speed [km/h] | 53.6 | 67.4 | 65.3 | 66.8 | 61.7 |
| Top Speed [km/h] | 67.4 | 69.6 | 67.0 | 68.0 | 65.1 |
| Avg. Dist. to Rail [m] | 6.9 | 2.5 | 2.8 | 4.9 | 3.4 |
| Avg. Stride Freq. [Hz] | 2.2 | 2.4 | 2.3 | 2.4 | 2.3 |
| Avg. Stride Length [m] | 6.5 | 7.8 | 7.7 | 7.7 | 7.4 |





Report Created: Fri 14 April 2023 15:58 GMT+10

[] Ranking at each section and finish

-:--- No data available at this section

NA No data available



Page 4/14

| Horse/Jockey Name | Araminta |
|--------------------------------|----------------|
| Final Rank | 3 |
| Fastest Section Time (Section) | 0:10.68 (800m) |
| Top Speed [km/h] (Section) | 69.3 (800m) |
| Race State | Finished |



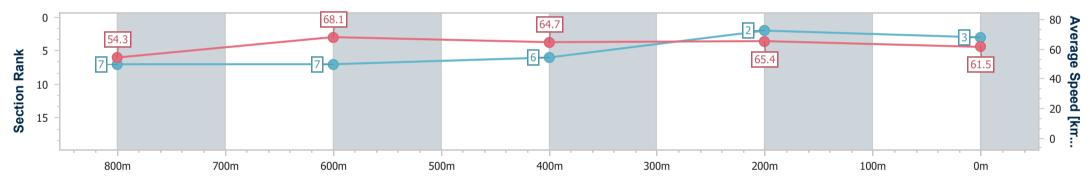
Sunshine Coast QLD Professional

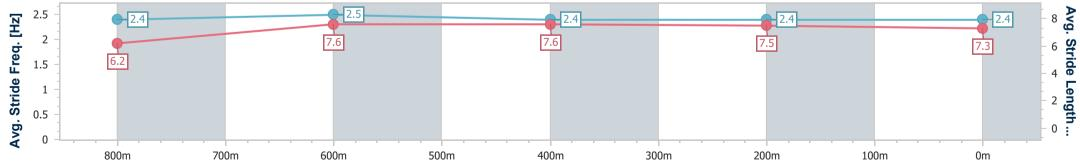
Race 2: HENZELLS AGENCY QTIS Two-Year-Old Fillies Maiden Handicap - 1000m 14 April 2023 - 15:29



Track Rating: Good 4, Weather: Fine, Rail Position: +8m

| Section | Overall | 800m | 600m | 400m | 200m | | | | |
|------------------------|--------------------------|--------------------------|--------------------------|--------------------------|--------------------------|--|--|--|--|
| Section Times | 0:57.94 [3] (0:13.27) | 0:44.67 [7] (0:10.68) | 0:33.99 [7] (0:11.28) | 0:22.71 [6] (0:11.01) | 0:11.70 [2] (0:11.70) | | | | |
| Average Speed [km/h] | 54.3 | 68.1 | 64.7 | 65.4 | 61.5 | | | | |
| Top Speed [km/h] | 68.4 | 69.3 | 66.2 | 66.0 | 63.4 | | | | |
| Avg. Dist. to Rail [m] | 4.8 | 2.7 | 2.1 | 4.0 | 2.8 | | | | |
| Avg. Stride Freq. [Hz] | 2.4 | 2.5 | 2.4 | 2.4 | 2.4 | | | | |
| Avg. Stride Length [m] | 6.2 | 7.6 | 7.6 | 7.5 | 7.3 | | | | |





Report Created: Fri 14 April 2023 15:58 GMT+10

Ranking at each section and finish []

No data available at this section -0----

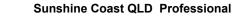
No data available NA



Page 5/14

| Y | |
|---|--|
| | |

| Horse/Jockey Name | Super Daisy |
|--------------------------------|----------------|
| Final Rank | 4 |
| Fastest Section Time (Section) | 0:10.67 (800m) |
| Top Speed [km/h] (Section) | 69.8 (Overall) |
| Race State | Finished |



Race 2: HENZELLS AGENCY QTIS Two-Year-Old Fillies Maiden Handicap - 1000m 14 April 2023 - 15:29



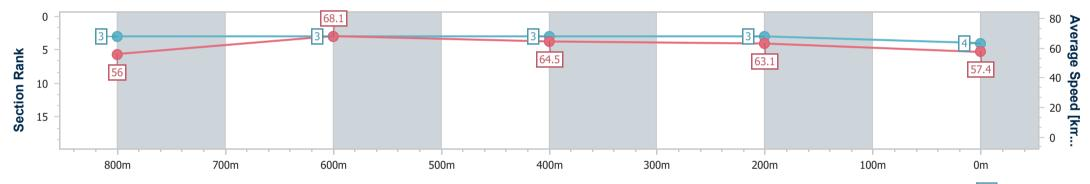
Page 6/14

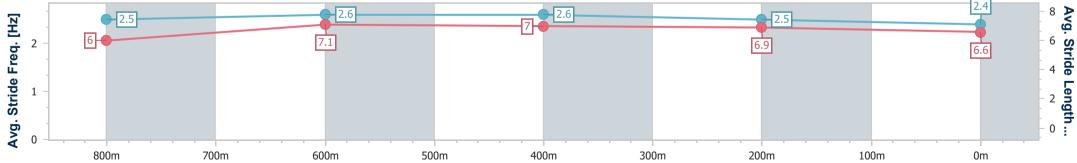
TRIPLESDATA

Track Rating: Good 4, Weather: Fine, Rail Position: +8m

data processed by

| Section | Overall | 800m | 600m | 400m | 200m | | | | |
|------------------------|--------------------------|--------------------------|--------------------------|--------------------------|--------------------------|--|--|--|--|
| Section Times | 0:58.70 [4] (0:12.88) | 0:45.82 [3] (0:10.67) | 0:35.15 [3] (0:11.18) | 0:23.97 [3] (0:11.43) | 0:12.54 [3] (0:12.54) | | | | |
| Average Speed [km/h] | 56.0 | 68.1 | 64.5 | 63.1 | 57.4 | | | | |
| Top Speed [km/h] | 69.8 | 69.8 | 66.6 | 65.3 | 59.9 | | | | |
| Avg. Dist. to Rail [m] | 8.2 | 2.4 | 0.7 | 1.5 | 0.8 | | | | |
| Avg. Stride Freq. [Hz] | 2.5 | 2.6 | 2.6 | 2.5 | 2.4 | | | | |
| Avg. Stride Length [m] | 6.0 | 7.1 | 7.0 | 6.9 | 6.6 | | | | |





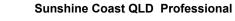
Report Created: Fri 14 April 2023 15:58 GMT+10

Ranking at each section and finish []

No data available at this section -0----

| ' | |
|---|--|
| | |

| Horse/Jockey Name | Black Minto |
|--------------------------------|----------------|
| Final Rank | 5 |
| Fastest Section Time (Section) | 0:10.67 (800m) |
| Top Speed [km/h] (Section) | 69.6 (800m) |
| Race State | Finished |



Race 2: HENZELLS AGENCY QTIS Two-Year-Old Fillies Maiden Handicap - 1000m 14 April 2023 - 15:29

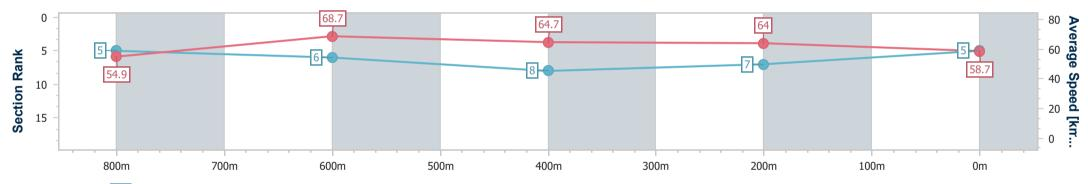


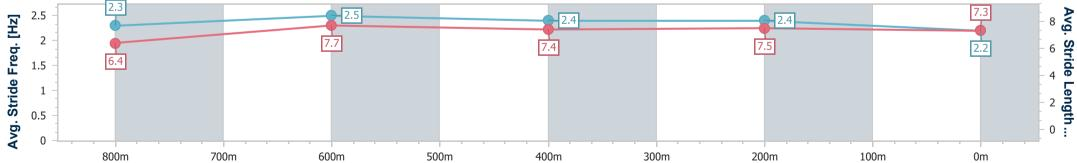
Page 7/14

Track Rating: Good 4, Weather: Fine, Rail Position: +8m

data processed by

| Section | Overall | 800m | 600m | 400m | 200m |
|------------------------|--------------------------|--------------------------|--------------------------|--------------------------|--------------------------|
| Section Times | 0:58.72 [5] (0:13.13) | 0:45.59 [5] (0:10.67) | 0:34.92 [6] (0:11.40) | 0:23.52 [8] (0:11.26) | 0:12.26 [7] (0:12.26) |
| Average Speed [km/h] | 54.9 | 68.7 | 64.7 | 64.0 | 58.7 |
| Top Speed [km/h] | 68.7 | 69.6 | 67.3 | 65.3 | 61.9 |
| Avg. Dist. to Rail [m] | 6.3 | 4.6 | 4.6 | 5.1 | 5.2 |
| Avg. Stride Freq. [Hz] | 2.3 | 2.5 | 2.4 | 2.4 | 2.2 |
| Avg. Stride Length [m] | 6.4 | 7.7 | 7.4 | 7.5 | 7.3 |





Report Created: Fri 14 April 2023 15:58 GMT+10


Ranking at each section and finish []

No data available at this section -0----

E

Т

| Horse/Jockey Name | Well Rested |
|--------------------------------|----------------|
| Final Rank | 6 |
| Fastest Section Time (Section) | 0:10.77 (800m) |
| Top Speed [km/h] (Section) | 69.6 (800m) |
| Race State | Finished |
| | |



Race 2: HENZELLS AGENCY QTIS Two-Year-Old Fillies Maiden Handicap - 1000m 14 April 2023 - 15:29

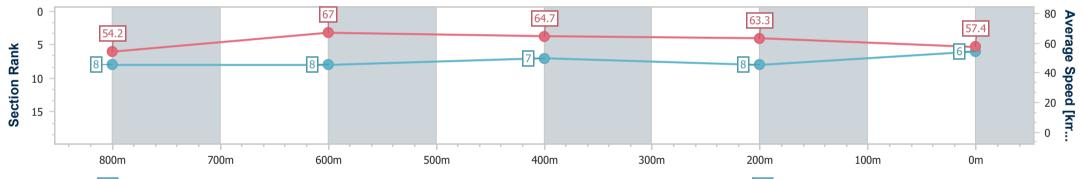


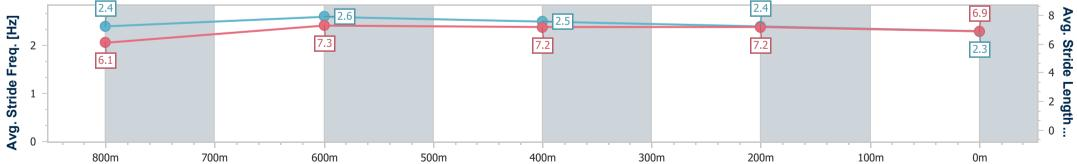
Page 8/14

data processed by

Track Rating: Good 4, Weather: Fine, Rail Position: +8m

| Section | Overall | 800m | 600m | 400m | 200m | | | | |
|------------------------|--------------------------|--------------------------|--------------------------|--------------------------|--------------------------|--|--|--|--|
| Section Times | 0:59.12 [6] (0:13.29) | 0:45.83 [8] (0:10.77) | 0:35.06 [8] (0:11.14) | 0:23.92 [7] (0:11.38) | 0:12.54 [8] (0:12.54) | | | | |
| Average Speed [km/h] | 54.2 | 67.0 | 64.7 | 63.3 | 57.4 | | | | |
| Top Speed [km/h] | 67.9 | 69.6 | 66.5 | 64.5 | 61.2 | | | | |
| Avg. Dist. to Rail [m] | 3.4 | 1.1 | 0.5 | 0.6 | 2.1 | | | | |
| Avg. Stride Freq. [Hz] | 2.4 | 2.6 | 2.5 | 2.4 | 2.3 | | | | |
| Avg. Stride Length [m] | 6.1 | 7.3 | 7.2 | 7.2 | 6.9 | | | | |





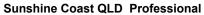
Report Created: Fri 14 April 2023 15:58 GMT+10

[] Ranking at each section and finish

-:--- No data available at this section

NA No data available

| Horse/Jockey Name | Bertinelli |
|--------------------------------|----------------|
| Final Rank | 7 |
| Fastest Section Time (Section) | 0:10.50 (800m) |
| Top Speed [km/h] (Section) | 69.6 (800m) |
| Race State | Finished |

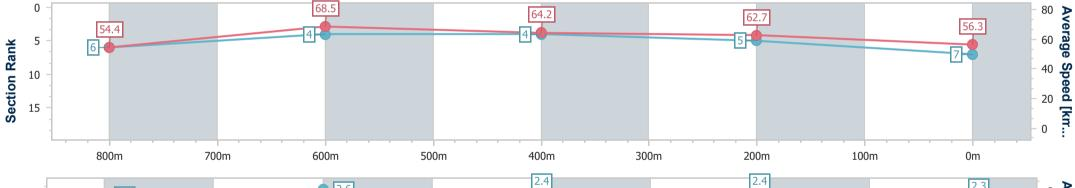


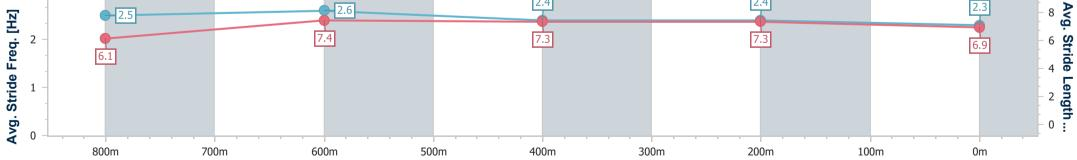
Race 2: HENZELLS AGENCY QTIS Two-Year-Old Fillies Maiden Handicap - 1000m



14 April 2023 - 15:29 Track Rating: Good 4, Weather: Fine, Rail Position: +8m

| Section | Overall | 800m | 600m | 400m | 200m | | | | |
|------------------------|--------------------------|--------------------------|--------------------------|--------------------------|--------------------------|--|--|--|--|
| Section Times | 0:59.16 [7] (0:13.23) | 0:45.93 [6] (0:10.50) | 0:35.43 [4] (0:11.16) | 0:24.27 [4] (0:11.49) | 0:12.78 [5] (0:12.78) | | | | |
| Average Speed [km/h] | 54.4 | 68.5 | 64.2 | 62.7 | 56.3 | | | | |
| Top Speed [km/h] | 69.5 | 69.6 | 66.3 | 64.0 | 60.4 | | | | |
| Avg. Dist. to Rail [m] | 1.2 | 0.6 | 0.9 | 1.2 | 1.0 | | | | |
| Avg. Stride Freq. [Hz] | 2.5 | 2.6 | 2.4 | 2.4 | 2.3 | | | | |
| Avg. Stride Length [m] | 6.1 | 7.4 | 7.3 | 7.3 | 6.9 | | | | |





Report Created: Fri 14 April 2023 15:58 GMT+10

Ranking at each section and finish []


No data available at this section -0----

No data available NA



Page 9/14

| Horse/Jockey Name | Roth Sayallofus |
|--------------------------------|-----------------|
| Final Rank | 8 |
| Fastest Section Time (Section) | 0:10.97 (800m) |
| Top Speed [km/h] (Section) | 68.0 (800m) |
| Race State | Finished |

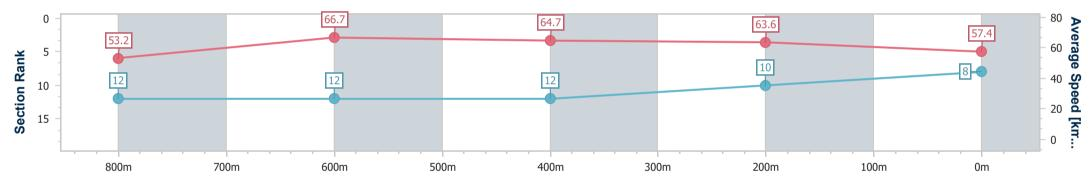


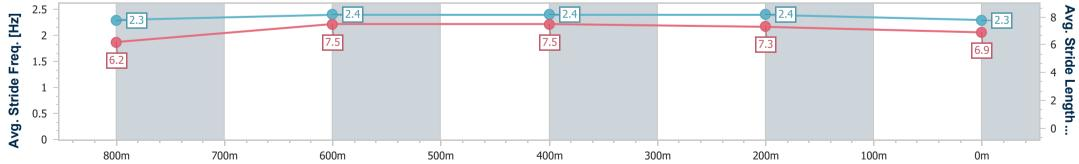
Race 2: HENZELLS AGENCY QTIS Two-Year-Old Fillies Maiden Handicap - 1000m 14 April 2023 - 15:29



Track Rating: Good 4, Weather: Fine, Rail Position: +8m

| Section | Overall | 800m | 600m | 400m | 200m | | | | |
|------------------------|--------------------------|---------------------------|---------------------------|---------------------------|---------------------------|--|--|--|--|
| Section Times | 0:59.64 [8] (0:13.56) | 0:46.08 [12] (0:10.97) | 0:35.11 [12] (0:11.25) | 0:23.86 [12] (0:11.32) | 0:12.54 [10] (0:12.54) | | | | |
| Average Speed [km/h] | 53.2 | 66.7 | 64.7 | 63.6 | 57.4 | | | | |
| Top Speed [km/h] | 67.1 | 68.0 | 65.8 | 64.9 | 62.0 | | | | |
| Avg. Dist. to Rail [m] | 8.0 | 4.0 | 2.0 | 3.5 | 4.9 | | | | |
| Avg. Stride Freq. [Hz] | 2.3 | 2.4 | 2.4 | 2.4 | 2.3 | | | | |
| Avg. Stride Length [m] | 6.2 | 7.5 | 7.5 | 7.3 | 6.9 | | | | |





Report Created: Fri 14 April 2023 15:58 GMT+10

Ranking at each section and finish []

No data available at this section -0----

No data available NA



Page 10/14

| Araceli |
|----------------|
| 9 |
| 0:10.74 (800m) |
| 69.7 (800m) |
| Finished |
| |



Sunshine Coast QLD Professional

Race 2: HENZELLS AGENCY QTIS Two-Year-Old Fillies Maiden Kandicap - 1000m



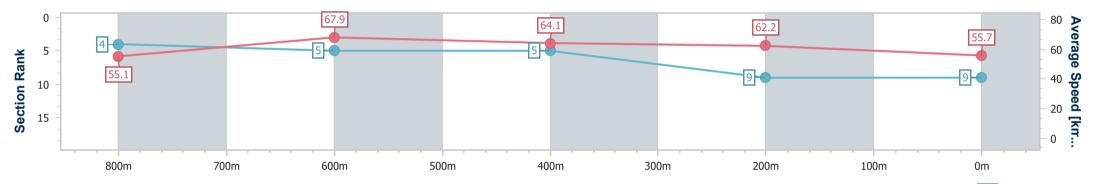
Page 11/14

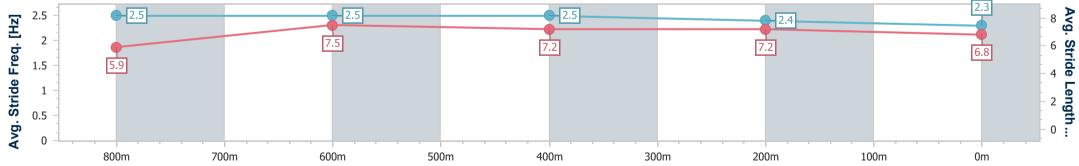
TRIPLESDATA

14 April 2023 - 15:29 Track Rating: Good 4, Weather: Fine, Rail Position: +8m

data processed by

| | Section | Overall | 800m | 600m | 400m | 200m |
|---|------------------------|--------------------------|--------------------------|--------------------------|--------------------------|--------------------------|
| | Section Times | 0:59.68 [9] (0:13.07) | 0:46.61 [4] (0:10.74) | 0:35.87 [5] (0:11.37) | 0:24.50 [5] (0:11.57) | 0:12.93 [9] (0:12.93) |
| - | Average Speed [km/h] | 55.1 | 67.9 | 64.1 | 62.2 | 55.7 |
| | Top Speed [km/h] | 69.1 | 69.7 | 66.1 | 64.6 | 59.8 |
| | Avg. Dist. to Rail [m] | 3.2 | 3.1 | 2.3 | 2.1 | 3.0 |
| | Avg. Stride Freq. [Hz] | 2.5 | 2.5 | 2.5 | 2.4 | 2.3 |
| A | vg. Stride Length [m] | 5.9 | 7.5 | 7.2 | 7.2 | 6.8 |





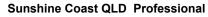
Report Created: Fri 14 April 2023 15:58 GMT+10

[] Ranking at each section and finish

-:--- No data available at this section

NA No data available

| Horse/Jockey Name | Side Show Sally |
|--------------------------------|-----------------|
| Final Rank | 10 |
| Fastest Section Time (Section) | 0:10.46 (800m) |
| Top Speed [km/h] (Section) | 69.8 (Overall) |
| Race State | Finished |



Race 2: HENZELLS AGENCY QTIS Two-Year-Old Fillies Maiden Handicap - 1000m



Page 12/14

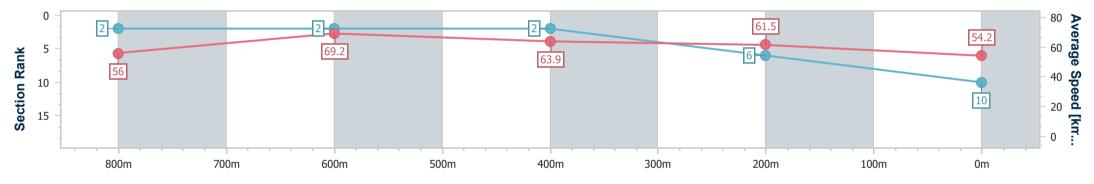
TRIPLESDATA

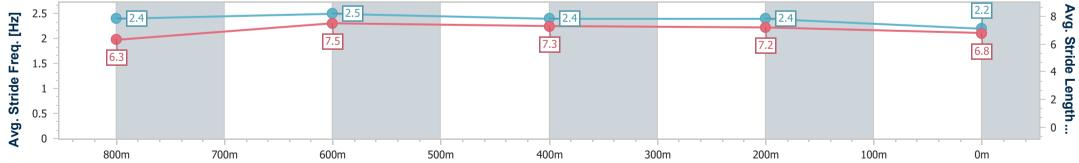
14 April 2023 - 15:29 Track Rating: Good 4, Weather: Fine, Rail Position: +8m

data processed by

(1)

| | Section | Overall | 800m | 600m | 400m | 200m |
|---------|-------------------|---------------------------|--------------------------|--------------------------|--------------------------|--------------------------|
| See | ection Times | 0:59.69 [10] (0:12.88) | 0:46.81 [2] (0:10.46) | 0:36.35 [2] (0:11.38) | 0:24.97 [2] (0:11.71) | 0:13.26 [6] (0:13.26) |
| Averag | ge Speed [km/h] | 56.0 | 69.2 | 63.9 | 61.5 | 54.2 |
| Тор | Speed [km/h] | 69.8 | 69.8 | 66.6 | 64.2 | 58.5 |
| Avg. D | Dist. to Rail [m] | 5.4 | 1.7 | 1.7 | 2.3 | 1.1 |
| Avg. S | Stride Freq. [Hz] | 2.4 | 2.5 | 2.4 | 2.4 | 2.2 |
| Avg. St | tride Length [m] | 6.3 | 7.5 | 7.3 | 7.2 | 6.8 |






Report Created: Fri 14 April 2023 15:58 GMT+10

Ranking at each section and finish []

No data available at this section -0----

| Horse/Jockey Name | Jackiedowntheline |
|--------------------------------|-------------------|
| Final Rank | 11 |
| Fastest Section Time (Section) | 0:10.90 (800m) |
| Top Speed [km/h] (Section) | 69.2 (800m) |
| Race State | Finished |

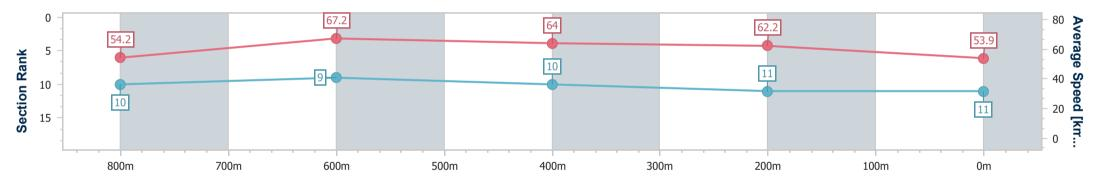


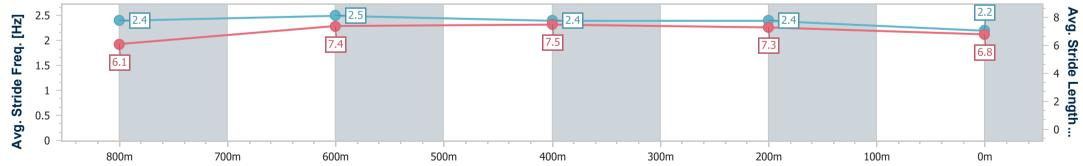
Race 2: HENZELLS AGENCY QTIS Two-Year-Old Fillies Maiden Handicap - 1000m 14 April 2023 - 15:29



Track Rating: Good 4, Weather: Fine, Rail Position: +8m

| Section | Overall | 800m | 600m | 400m | 200m | | | | |
|------------------------|---------------------------|---------------------------|--------------------------|---------------------------|---------------------------|--|--|--|--|
| Section Times | 1:00.61 [11] (0:13.30) | 0:47.31 [10] (0:10.90) | 0:36.41 [9] (0:11.47) | 0:24.94 [10] (0:11.58) | 0:13.36 [11] (0:13.36) | | | | |
| Average Speed [km/h] | 54.2 | 67.2 | 64.0 | 62.2 | 53.9 | | | | |
| Top Speed [km/h] | 69.2 | 69.2 | 66.4 | 63.8 | 59.1 | | | | |
| Avg. Dist. to Rail [m] | 10.4 | 5.0 | 3.4 | 6.3 | 5.7 | | | | |
| Avg. Stride Freq. [Hz] | 2.4 | 2.5 | 2.4 | 2.4 | 2.2 | | | | |
| Avg. Stride Length [m] | 6.1 | 7.4 | 7.5 | 7.3 | 6.8 | | | | |





Report Created: Fri 14 April 2023 15:58 GMT+10

Ranking at each section and finish []

No data available at this section -0----


NA No data available



Page 13/14

Т

| Horse/Jockey Name | Mishani Star |
|--------------------------------|----------------|
| Final Rank | 12 |
| Fastest Section Time (Section) | 0:11.03 (800m) |
| Top Speed [km/h] (Section) | 69.1 (800m) |
| Race State | Finished |
| | |



Race 2: HENZELLS AGENCY QTIS Two-Year-Old Fillies Maiden Handicap - 1000m 14 April 2023 - 15:29



Page 14/14

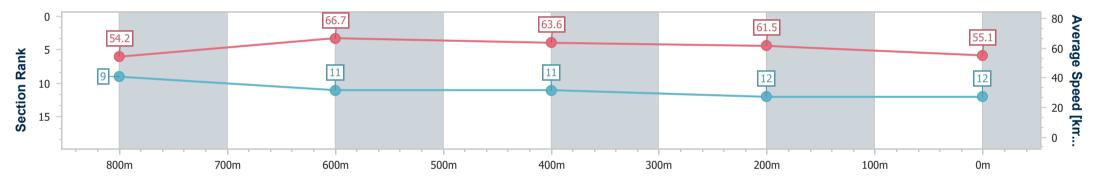
TRIPLESDATA

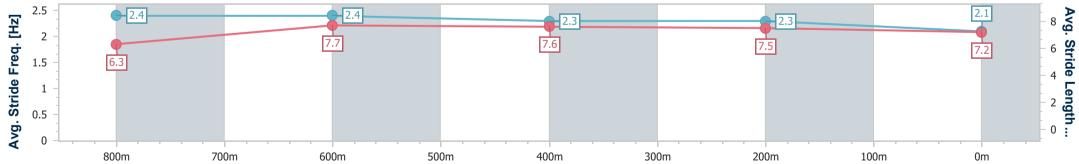
Track Rating: Good 4, Weather: Fine, Rail Position: +8m

data processed by

(711)

| Section | Overall | 800m | 600m | 400m | 200m | | | | |
|------------------------|---------------------------|--------------------------|---------------------------|---------------------------|---------------------------|--|--|--|--|
| Section Times | 1:00.63 [12] (0:13.28) | 0:47.35 [9] (0:11.03) | 0:36.32 [11] (0:11.56) | 0:24.76 [11] (0:11.71) | 0:13.05 [12] (0:13.05) | | | | |
| Average Speed [km/h] | 54.2 | 66.7 | 63.6 | 61.5 | 55.1 | | | | |
| Top Speed [km/h] | 69.1 | 69.1 | 65.4 | 63.9 | 57.7 | | | | |
| Avg. Dist. to Rail [m] | 11.4 | 5.7 | 3.8 | 6.0 | 3.3 | | | | |
| Avg. Stride Freq. [Hz] | 2.4 | 2.4 | 2.3 | 2.3 | 2.1 | | | | |
| Avg. Stride Length [m] | 6.3 | 7.7 | 7.6 | 7.5 | 7.2 | | | | |





Report Created: Fri 14 April 2023 15:58 GMT+10

[] Ranking at each section and finish

-:--- No data available at this section

NA No data available