

Sunshine Coast QLD Professional

Race 10: TAB Class 1 Handicap - 1000m

23 April 2023 - 17:24



Track Rating: Good 4, Weather: Fine, Rail Position: + 10m Entire

Section Field		5				Overall 0:58.08 (0:13.23)	800m 0:44.85 (0:10.64)	600m 0:34.21 (0:11.20)	400m 0:23.01 (0:10.96)	200m 0:12.05 (0:12.05)		Last 600m 0:34.21	
Rank	TAB	Horse/Jockey	Barrier	Top Speed [km/h]	Fastest Section						Margin		Distance Travelled [m]
1	4	WHAT A SHAM	12	68.1	0:10.84	0:58.08 [1]	0:44.46 [7]	0:33.56 [8]	0:22.41 [6]	0:11.57 [4]	0:58.08	0:33.56	
		Jaden Lloyd		Overall	400m	(0:13.62)	(0:10.90)	(0:11.15)	(0:10.84)	(0:11.57)			
2	10	QUIRIN	3	69.2	0:10.64	0:58.09 [2]	0:44.86 [1]	0:34.22 [1]	0:23.02 [1]	0:12.06 [1]	0.1L	0:34.22	-3
		Nikita Beriman		800m	800m	(0:13.23)	(0:10.64)	(0:11.20)	(0:10.96)	(0:12.06)			
3	14	TAORMINA DUCHESS	8	69.0	0:10.66	0:58.14 [3]	0:44.60 [5]	0:33.94 [3]	0:22.78 [3]	0:11.77 [2]	0.3L	0:33.94	-5
		Georgina Cartwright		800m	800m	(0:13.54)	(0:10.66)	(0:11.16)	(0:11.01)	(0:11.77)			
4	8	EVERLASTING STARS	5	68.7	0:10.75	0:58.45 [4]	0:44.93 [6]	0:34.18 [4]	0:22.95 [4]	0:11.90 [5]	2.1L	0:34.18	-1
		Jai Williams		Overall	800m	(0:13.52)	(0:10.75)	(0:11.23)	(0:11.05)	(0:11.90)			
5	11	TOW THE LINE	9	69.1	0:10.81	0:58.63 [5]	0:45.00 [9]	0:34.19 [7]	0:23.06 [5]	0:12.02 [6]	3.1L	0:34.19	+0
		Montana Philpot		Overall	800m	(0:13.63)	(0:10.81)	(0:11.13)	(0:11.04)	(0:12.02)			
6	6	YALLA	1	67.2	0:10.96	0:59.03 [6]	0:45.65 [3]	0:34.69 [5]	0:23.32 [7]	0:11.87 [8]	5.4L	0:34.69	-3
		Angela Jones		Overall	800m	(0:13.38)	(0:10.96)	(0:11.37)	(0:11.45)	(0:11.87)			
7	7	ASTERIA	17	70.2	0:10.70	0:59.08 [7]	0:45.76 [2]	0:35.06 [2]	0:23.87 [2]	0:12.60 [3]	5.6L	0:35.06	+0
		Jim Byrne		800m	800m	(0:13.32)	(0:10.70)	(0:11.19)	(0:11.27)	(0:12.60)			
8	12	GOOD GIRL	13	69.9	0:10.86	0:59.13 [8]	0:45.14 [11]	0:34.28 [11]	0:23.16 [9]	0:12.15 [7]	5.8L	0:34.28	+1
		Bailey Wheeler		Overall	800m	(0:13.99)	(0:10.86)	(0:11.12)	(0:11.01)	(0:12.15)			
9	13	ALL'S FAIR	11	70.0	0:10.80	0:59.28 [9]	0:45.49 [10]	0:34.69 [9]	0:23.29 [10]	0:12.00 [10]	6.6L	0:34.69	-3
		Tegan Harrison		Overall	800m	(0:13.79)	(0:10.80)	(0:11.40)	(0:11.29)	(0:12.00)			
10	9	MARTINI DANCER	14	67.9	0:11.19	0:59.30 [10]	0:45.77 [4]	0:34.47 [10]	0:22.80 [11]	0:11.61 [11]	6.7L	0:34.47	+3
		Melea Castle		800m	400m	(0:13.53)	(0:11.30)	(0:11.67)	(0:11.19)	(0:11.61)			

Scratched: Ambitious Spirit (#1), The Rockwell Scale (#2), Hey Little Sister (#5), In Front (#15), Lost Media (#16), Aurora Dancer (#17), Inclusion (#18), Claudius (#19), Agarn (#20)

Report Created: Sun 23 April 2023 19:13 GMT+10 (Note: Timing is based on position data)

[] Ranking at each section and finish .:-..- No data available at this section

NA No data available

SCN Saddle cloth number
DNF Did not finish
DNT Did not track





Sunshine Coast QLD Professional

Race 10: TAB Class 1 Handicap - 1000m

23 April 2023 - 17:24



Track Rating: Good 4, Weather: Fine, Rail Position: + 10m Entire

Section Field Times						Overall 0:58.08 (0:13.23)	800m 0:44.85 (0:10.64)	600m 0:34.21 (0:11.20)	400m 0:23.01 (0:10.96)	200m 0:12.05 (0:12.05)		Last 600m 0:34.21	
Rank	TAE	3 Horse/Jockey	Barrier	Top Speed [km/h]	Fastest Section						Margin		Distance Travelled [m]
11	3	FOGGY DEW	19	69.6	0:10.82	0:59.91 [11]	0:46.24 [8]	0:35.42 [6]	0:24.01 [8]	0:12.67 [9]	10.2L	0:35.42	+3
		Ryan Maloney		800m	800m	(0:13.67)	(0:10.82)	(0:11.41)	(0:11.34)	(0:12.67)			

Scratched: Ambitious Spirit (#1), The Rockwell Scale (#2), Hey Little Sister (#5), In Front (#15), Lost Media (#16), Aurora Dancer (#17), Inclusion (#18), Claudius (#19), Agarn (#20)



No data available

NA



Page 2/13



Horse/Jockey Name Final Rank Fastest Section Time (Section) Top Speed [km/h] (Section) Race State What A Sham 0:10.84 (400m) 68.1 (Overall) Finished



Sunshine Coast QLD Professional

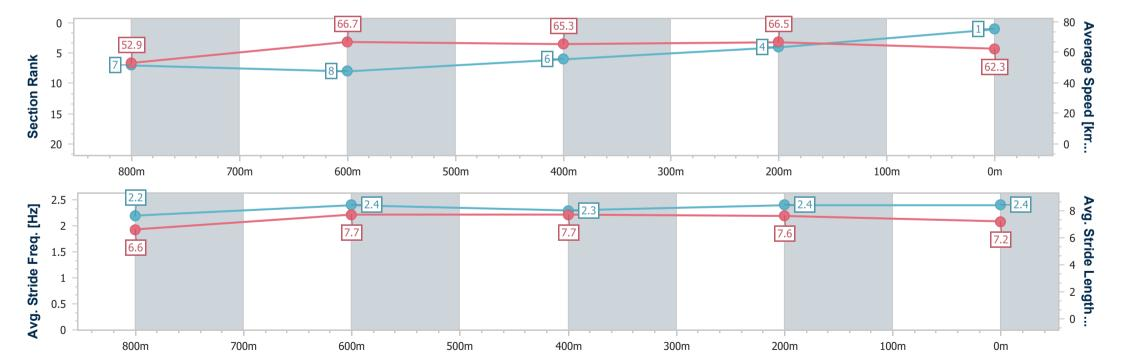
Race 10: TAB Class 1 Handicap - 1000m



23 April 2023 - 17:24

Track Rating: Good 4, Weather: Fine, Rail Position: + 10m Entire

Section	Overall	800m	600m	400m	200n
Section Times	0:58.08 [1] (0:13.62)	0:44.46 [7] (0:10.90)	0:33.56 [8] (0:11.15)	0:22.41 [6] (0:10.84)	0:11.57 [4] (0:11.57)
Average Speed [km/h]	52.9	66.7	65.3	66.5	62.3
Top Speed [km/h]	68.1	67.8	66.4	67.6	66.2
Avg. Dist. to Rail [m]	2.5	1.5	2.3	2.6	3.9
Avg. Stride Freq. [Hz]	2.2	2.4	2.3	2.4	2.4
Avg. Stride Length [m]	6.6	7.7	7.7	7.6	7.2



Report Created: Sun 23 April 2023 19:13 GMT+10

[] Ranking at each section and finish

-:--- No data available at this section

NA No data available



Page 3/13



Horse/Jockey Name	Quirin
Final Rank	2
Fastest Section Time (Section)	0:10.64 (800m)
Top Speed [km/h] (Section)	69.2 (800m)
Race State	Finished



Sunshine Coast QLD Professional

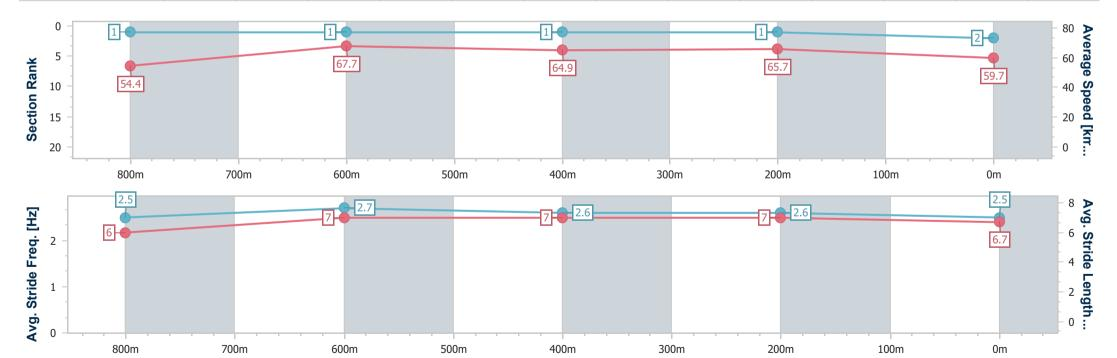
Race 10: TAB Class 1 Handicap - 1000m



23 April 2023 - 17:24

Track Rating: Good 4, Weather: Fine, Rail Position: + 10m Entire

Section	Overall	800m	600m	400m	200m
Section Times	0:58.09 [2] (0:13.23)	0:44.86 [1] (0:10.64)	0:34.22 [1] (0:11.20)	0:23.02 [1] (0:10.96)	0:12.06 [1] (0:12.06)
Average Speed [km/h]	54.4	67.7	64.9	65.7	59.7
Top Speed [km/h]	67.3	69.2	66.0	67.3	63.3
Avg. Dist. to Rail [m]	1.1	0.5	1.9	2.7	1.7
Avg. Stride Freq. [Hz]	2.5	2.7	2.6	2.6	2.5
Avg. Stride Length [m]	6.0	7.0	7.0	7.0	6.7



Report Created: Sun 23 April 2023 19:13 GMT+10

No data available at this section

[] Ranking at each section and finish

NA No data available

-:----



Page 4/13



Horse/Jockey Name Taormina Duchess Final Rank 3 Fastest Section Time (Section) 0:10.66 (800m) Top Speed [km/h] (Section) 69.0 (800m) Race State Finished



Sunshine Coast QLD Professional

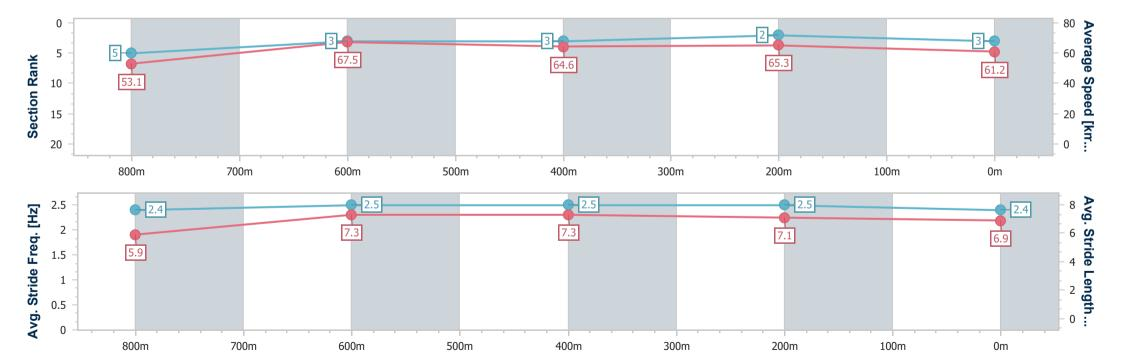
Race 10: TAB Class 1 Handicap - 1000m



23 April 2023 - 17:24

Track Rating: Good 4, Weather: Fine, Rail Position: + 10m Entire

Section	Overall	800m	600m	400m	200m
Section Times	0:58.14 [3] (0:13.54)	0:44.60 [5] (0:10.66)	0:33.94 [3] (0:11.16)	0:22.78 [3] (0:11.01)	0:11.77 [2] (0:11.77)
Average Speed [km/h]	53.1	67.5	64.6	65.3	61.2
Top Speed [km/h]	68.4	69.0	65.7	66.7	64.2
Avg. Dist. to Rail [m]	2.2	0.5	0.3	0.8	0.9
Avg. Stride Freq. [Hz]	2.4	2.5	2.5	2.5	2.4
Avg. Stride Length [m]	5.9	7.3	7.3	7.1	6.9



Report Created: Sun 23 April 2023 19:13 GMT+10

[] Ranking at each section and finish

-:--- No data available at this section

NA No data available



Page 5/13



Horse/Jockey Name **Everlasting Stars Final Rank Fastest Section Time (Section)** 0:10.75 (800m) Top Speed [km/h] (Section) 68.7 (Overall) Race State Finished



Sunshine Coast QLD Professional

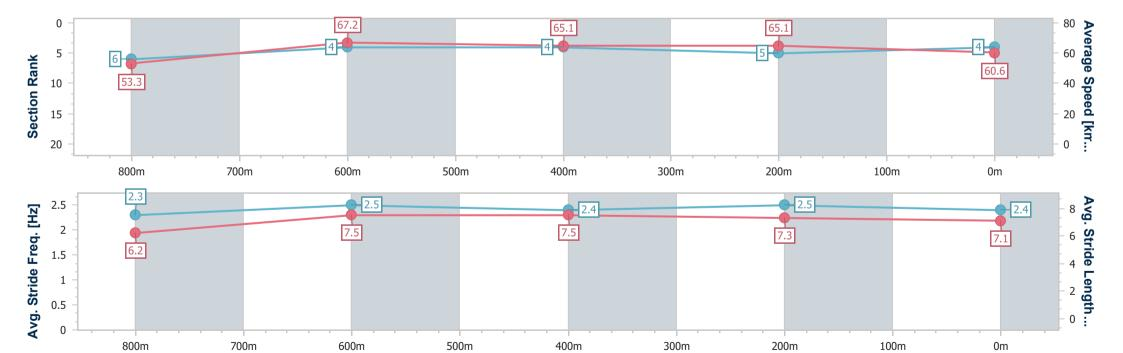
Race 10: TAB Class 1 Handicap - 1000m



23 April 2023 - 17:24

Track Rating: Good 4, Weather: Fine, Rail Position: + 10m Entire

Section	Overall	800m	600m	400m	200m
Section Times	0:58.45 [4] (0:13.52)	0:44.93 [6] (0:10.75)	0:34.18 [4] (0:11.23)	0:22.95 [4] (0:11.05)	0:11.90 [5] (0:11.90)
Average Speed [km/h]	53.3	67.2	65.1	65.1	60.6
Top Speed [km/h]	68.7	68.0	66.2	66.9	63.7
Avg. Dist. to Rail [m]	1.0	0.7	3.0	5.4	5.1
Avg. Stride Freq. [Hz]	2.3	2.5	2.4	2.5	2.4
Avg. Stride Length [m]	6.2	7.5	7.5	7.3	7.1



Report Created: Sun 23 April 2023 19:13 GMT+10

[] Ranking at each section and finish No data available at this section

NA No data available

-0----





Horse/Jockey Name Final Rank 5 Fastest Section Time (Section) Top Speed [km/h] (Section) Race State Tow The Line 69.1 (800m) Finished



Sunshine Coast QLD Professional

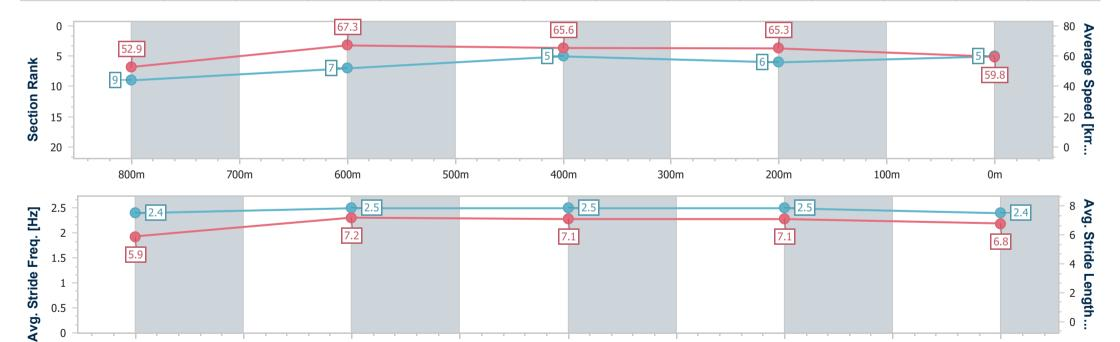
Race 10: TAB Class 1 Handicap - 1000m



23 April 2023 - 17:24

Track Rating: Good 4, Weather: Fine, Rail Position: + 10m Entire

Section	Overall	800m	600m	400m	200m
Section Times	0:58.63 [5] (0:13.63)	0:45.00 [9] (0:10.81)	0:34.19 [7] (0:11.13)	0:23.06 [5] (0:11.04)	0:12.02 [6] (0:12.02)
Average Speed [km/h]	52.9	67.3	65.6	65.3	59.8
Top Speed [km/h]	69.1	68.2	67.1	66.4	63.7
Avg. Dist. to Rail [m]	5.7	2.7	2.6	4.7	3.1
Avg. Stride Freq. [Hz]	2.4	2.5	2.5	2.5	2.4
Avg. Stride Length [m]	5.9	7.2	7.1	7.1	6.8



400m

300m

200m

Report Created: Sun 23 April 2023 19:13 GMT+10

700m

600m

500m

[] Ranking at each section and finish

-:--- No data available at this section

800m

NA No data available



0m

Page 7/13

100m



Horse/Jockey Name Yalla **Final Rank** 6 **Fastest Section Time (Section)** 0:10.96 (800m) Top Speed [km/h] (Section) 67.2 (Overall) Race State Finished



Sunshine Coast QLD Professional

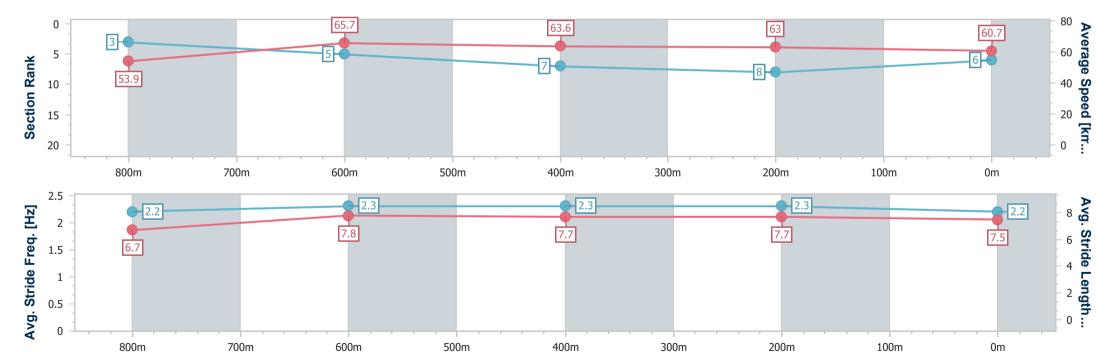
Race 10: TAB Class 1 Handicap - 1000m



23 April 2023 - 17:24

Track Rating: Good 4, Weather: Fine, Rail Position: + 10m Entire

Section	Overall	800m	600m	400m	200m
Section Times	0:59.03 [6] (0:13.38)	0:45.65 [3] (0:10.96)	0:34.69 [5] (0:11.37)	0:23.32 [7] (0:11.45)	0:11.87 [8] (0:11.87)
Average Speed [km/h]	53.9	65.7	63.6	63.0	60.7
Top Speed [km/h]	67.2	66.7	64.8	64.2	62.6
Avg. Dist. to Rail [m]	4.2	0.6	1.1	0.5	0.5
Avg. Stride Freq. [Hz]	2.2	2.3	2.3	2.3	2.2
Avg. Stride Length [m]	6.7	7.8	7.7	7.7	7.5



Report Created: Sun 23 April 2023 19:13 GMT+10

Ranking at each section and finish [] No data available at this section

No data available NA

-:----



Page 8/13



Horse/Jockey Name Asteria Final Rank 7 Fastest Section Time (Section) 0:10.70 (800m) Top Speed [km/h] (Section) 70.2 (800m) Race State Finished



Sunshine Coast QLD Professional

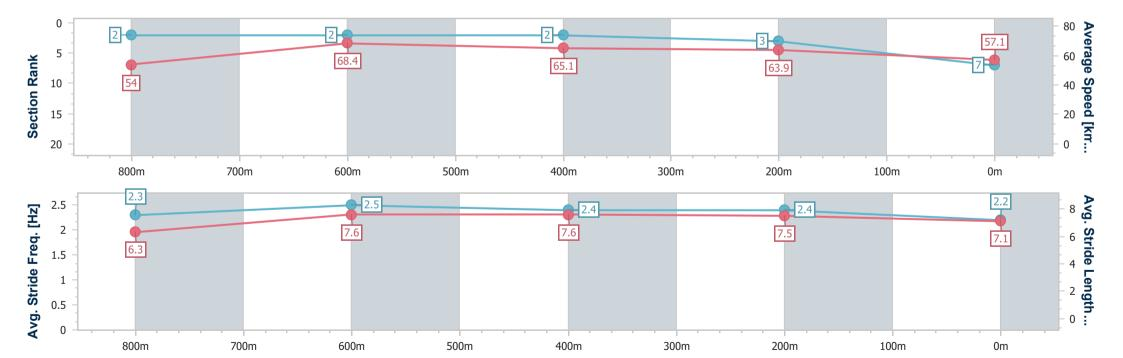
Race 10: TAB Class 1 Handicap - 1000m



23 April 2023 - 17:24

Track Rating: Good 4, Weather: Fine, Rail Position: + 10m Entire

Section	Overall	800m	600m	400m	200m
Section Times	0:59.08 [7] (0:13.32)	0:45.76 [2] (0:10.70)	0:35.06 [2] (0:11.19)	0:23.87 [2] (0:11.27)	0:12.60 [3] (0:12.60)
Average Speed [km/h]	54.0	68.4	65.1	63.9	57.1
Top Speed [km/h]	69.0	70.2	66.4	65.5	61.6
Avg. Dist. to Rail [m]	8.3	3.4	2.2	3.7	2.2
Avg. Stride Freq. [Hz]	2.3	2.5	2.4	2.4	2.2
Avg. Stride Length [m]	6.3	7.6	7.6	7.5	7.1



Report Created: Sun 23 April 2023 19:13 GMT+10

[] Ranking at each section and finish

-:--- No data available at this section

NA No data available



Page 9/13



Horse/Jockey Name Good Girl Final Rank 8 Fastest Section Time (Section) 0:10.86 (800m) Top Speed [km/h] (Section) 69.9 (Overall) Race State Finished



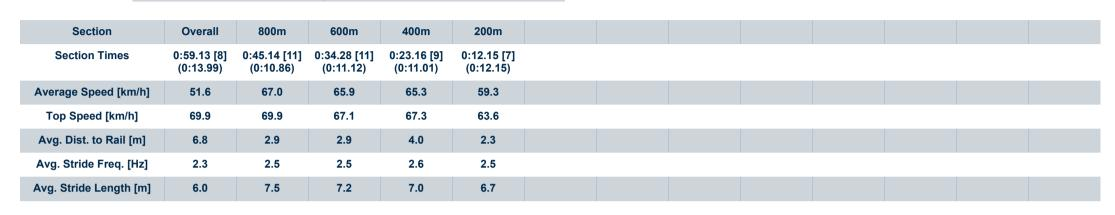
Sunshine Coast QLD Professional

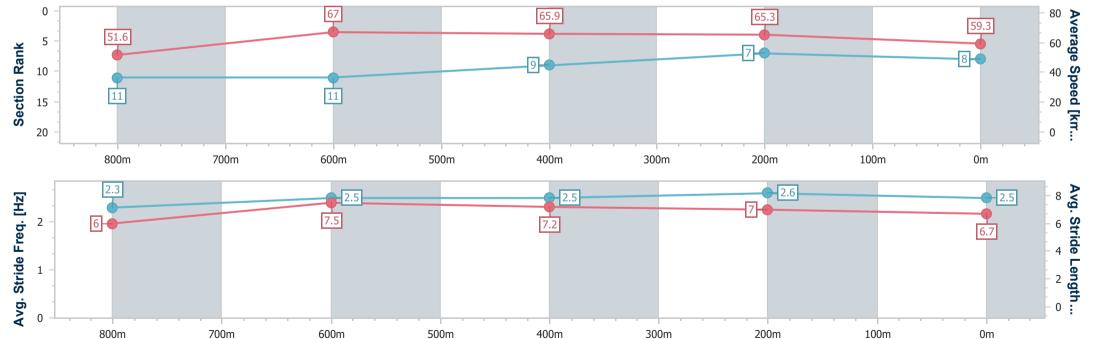
Race 10: TAB Class 1 Handicap - 1000m



23 April 2023 - 17:24

Track Rating: Good 4, Weather: Fine, Rail Position: + 10m Entire





Report Created: Sun 23 April 2023 19:13 GMT+10

[] Ranking at each section and finish

-:--.- No data available at this section NA No data available



Page 10/13



Horse/Jockey Name All's Fair **Final Rank** 9 **Fastest Section Time (Section)** 0:10.80 (800m) Top Speed [km/h] (Section) 70.0 (Overall) Race State Finished



Sunshine Coast QLD Professional

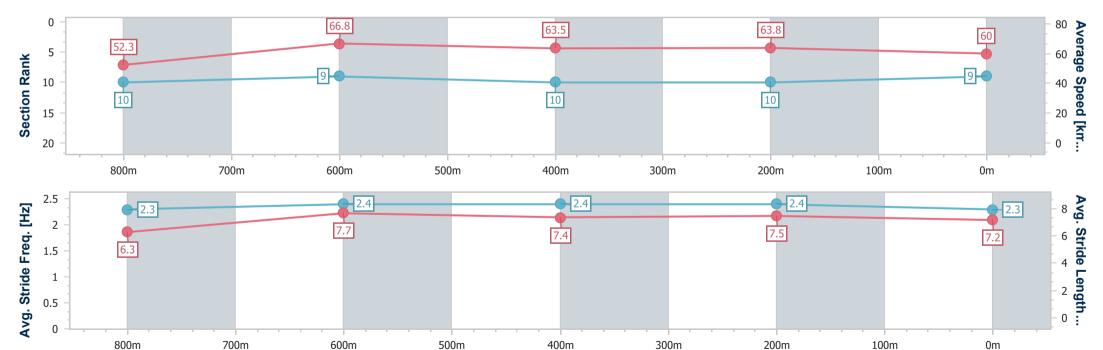
Race 10: TAB Class 1 Handicap - 1000m



23 April 2023 - 17:24

Track Rating: Good 4, Weather: Fine, Rail Position: + 10m Entire

Section	Overall	800m	600m	400m	200m
Section Times	0:59.28 [9] (0:13.79)	0:45.49 [10] (0:10.80)	0:34.69 [9] (0:11.40)	0:23.29 [10] (0:11.29)	0:12.00 [10] (0:12.00)
Average Speed [km/h]	52.3	66.8	63.5	63.8	60.0
Top Speed [km/h]	70.0	70.0	64.7	64.6	63.0
Avg. Dist. to Rail [m]	2.8	0.6	1.1	3.2	3.9
Avg. Stride Freq. [Hz]	2.3	2.4	2.4	2.4	2.3
Avg. Stride Length [m]	6.3	7.7	7.4	7.5	7.2



Report Created: Sun 23 April 2023 19:13 GMT+10

Ranking at each section and finish [] No data available at this section

No data available NA

-:----



Page 11/13



Horse/Jockey Name Martini Dancer **Final Rank** 10 **Fastest Section Time (Section)** 0:11.19 (400m) Top Speed [km/h] (Section) 67.9 (800m) Race State Finished



Sunshine Coast QLD Professional

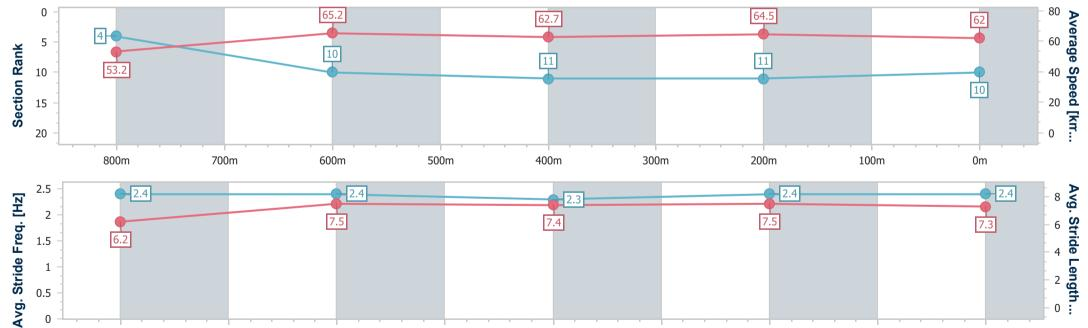
Race 10: TAB Class 1 Handicap - 1000m



23 April 2023 - 17:24

Track Rating: Good 4, Weather: Fine, Rail Position: + 10m Entire

Section	Overall	800m	600m	400m	200m
Section Times	0:59.30 [10] (0:13.53)	0:45.77 [4] (0:11.30)	0:34.47 [10] (0:11.67)	0:22.80 [11] (0:11.19)	0:11.61 [11] (0:11.61)
Average Speed [km/h]	53.2	65.2	62.7	64.5	62.0
Top Speed [km/h]	67.2	67.9	64.5	65.6	64.1
Avg. Dist. to Rail [m]	7.5	5.0	3.2	2.6	2.3
Avg. Stride Freq. [Hz]	2.4	2.4	2.3	2.4	2.4
Avg. Stride Length [m]	6.2	7.5	7.4	7.5	7.3
0 -			65.2		



400m

300m

200m

Report Created: Sun 23 April 2023 19:13 GMT+10

700m

600m

500m

Ranking at each section and finish []

No data available at this section -:----

800m

No data available NA

0



0m

100m



Horse/Jockey Name Foggy Dew Final Rank 11 Fastest Section Time (Section) 0:10.82 (800m) Top Speed [km/h] (Section) 69.6 (800m) Race State Finished



Sunshine Coast QLD Professional

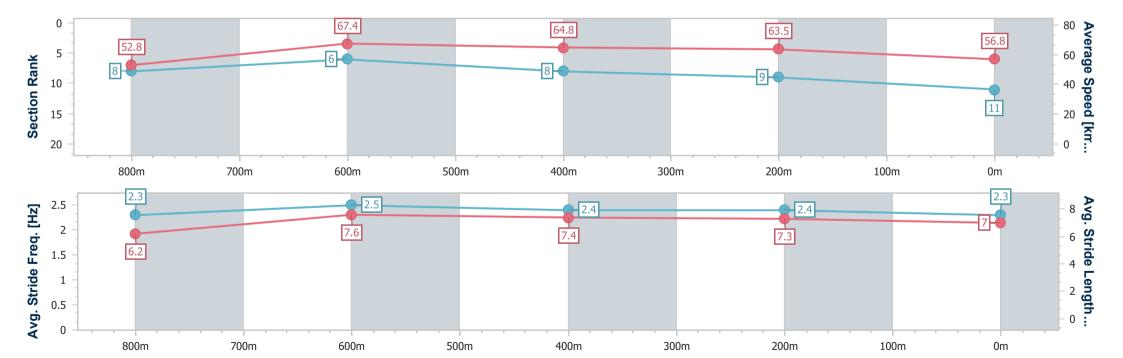
Race 10: TAB Class 1 Handicap - 1000m



23 April 2023 - 17:24

Track Rating: Good 4, Weather: Fine, Rail Position: + 10m Entire

Section	Overall	800m	600m	400m	200m
Section Times	0:59.91 [11] (0:13.67)	0:46.24 [8] (0:10.82)	0:35.42 [6] (0:11.41)	0:24.01 [8] (0:11.34)	0:12.67 [9] (0:12.67)
Average Speed [km/h]	52.8	67.4	64.8	63.5	56.8
Top Speed [km/h]	69.2	69.6	66.4	65.0	62.2
Avg. Dist. to Rail [m]	7.3	3.5	4.5	6.3	5.7
Avg. Stride Freq. [Hz]	2.3	2.5	2.4	2.4	2.3
Avg. Stride Length [m]	6.2	7.6	7.4	7.3	7.0



Report Created: Sun 23 April 2023 19:13 GMT+10

[] Ranking at each section and finish

-:--- No data available at this section

NA No data available



Page 13/13