

Eagle Farm QLD Professional Race 3: NOVA 106.9 BREAKFAST WITH THE STARS QTIS Three-Years-Old Maiden Handicap - 1200m

03 May 2023 - 12:28



Track Rating: Good 4, Weather: Fine, Rail Position: +10.5m Entire Course

| Section Field | | 3 | | | | Overall 1:12.67 (0:14.43) | 1000m 0:58.24 (0:11.40) | 800m 0:46.84 (0:11.55) | 600m 0:35.29 (0:11.60) | 400m 0:23.69 (0:11.40) | 200m 0:12.29 (0:12.29) | | Last 600m 0:35.29 | |
|------------------|-----|---------------------|---------|---------------------|--------------------|---------------------------------|-------------------------------|------------------------------|------------------------------|------------------------------|------------------------------|---------|----------------------|---------------------------|
| Rank | TAE | B Horse/Jockey | Barrier | Top Speed [km/h] | Fastest Section | | | | | | | Margin | | Distance Travelled [m] |
| 1 | 1 | CRAZY BRAVE | 4 | 66.5 | 0:11.04 | 1:12.67 [1] | 0:57.77 [5] | 0:46.22 [6] | 0:34.60 [6] | 0:23.04 [6] | 0:12.00 [3] | 1:12.67 | 0:34.60 | |
| | | James Orman | | 400m | 400m | (0:14.90) | (0:11.55) | (0:11.62) | (0:11.56) | (0:11.04) | (0:12.00) | | | |
| 2 | 4 | FIERY RING | 1 | 66.0 | 0:11.23 | 1:12.92 [2] | 0:58.30 [3] | 0:46.91 [3] | 0:35.23 [3] | 0:23.61 [4] | 0:12.38 [4] | 1.49L | 0:35.23 | -2 |
| | | Jaden Lloyd | | 400m | 400m | (0:14.62) | (0:11.39) | (0:11.68) | (0:11.62) | (0:11.23) | (0:12.38) | | | |
| 3 | 7 | HELIKEDEMPRETTY | 7 | 66.1 | 0:11.34 | 1:13.07 [3] | 0:58.58 [2] | 0:47.24 [1] | 0:35.69 [1] | 0:24.09 [1] | 0:12.65 [1] | 2.34L | 0:35.69 | -1 |
| | | Mark Du Plessis | | Overall | 1000m | (0:14.49) | (0:11.34) | (0:11.55) | (0:11.60) | (0:11.44) | (0:12.65) | | | |
| 4 | 3 | NEARA REWARD | 3 | 66.7 | 0:11.13 | 1:13.08 [4] | 0:58.14 [6] | 0:46.81 [5] | 0:35.16 [5] | 0:23.59 [5] | 0:12.46 [5] | 2.43L | 0:35.16 | -1 |
| | | Ben Thompson | | 400m | 400m | (0:14.94) | (0:11.33) | (0:11.65) | (0:11.57) | (0:11.13) | (0:12.46) | | | |
| 5 | 9 | QUEENSWAY | 8 | 67.4 | 0:11.18 | 1:13.20 [5] | 0:58.08 [8] | 0:46.70 [7] | 0:34.97 [8] | 0:23.35 [8] | 0:12.17 [7] | 3.11L | 0:34.97 | -3 |
| | | Angela Jones | | 1000m | 400m | (0:15.12) | (0:11.38) | (0:11.73) | (0:11.62) | (0:11.18) | (0:12.17) | | | |
| 6 | 2 | INVAHIR | 5 | 65.4 | 0:11.27 | 1:13.26 [6] | 0:58.22 [7] | 0:46.71 [8] | 0:35.10 [7] | 0:23.48 [7] | 0:12.21 [8] | 3.46L | 0:35.10 | +0 |
| | | Justin Huxtable | | 400m | 400m | (0:15.04) | (0:11.51) | (0:11.61) | (0:11.62) | (0:11.27) | (0:12.21) | | | |
| 7 | 5 | ADALIE | 2 | 67.7 | 0:11.36 | 1:13.35 [7] | 0:58.92 [1] | 0:47.51 [2] | 0:35.83 [2] | 0:24.33 [2] | 0:12.97 [2] | 3.99L | 0:35.83 | -3 |
| | | Ryan Maloney | | Overall | 400m | (0:14.43) | (0:11.41) | (0:11.68) | (0:11.50) | (0:11.36) | (0:12.97) | | | |
| 8 | 6 | BLAZING LOVE | 6 | 66.0 | 0:11.43 | 1:13.38 [8] | 0:58.73 [4] | 0:47.25 [4] | 0:35.64 [4] | 0:24.13 [3] | 0:12.70 [6] | 4.19L | 0:35.64 | +0 |
| | | Georgina Cartwright | | Overall | 400m | (0:14.65) | (0:11.48) | (0:11.61) | (0:11.51) | (0:11.43) | (0:12.70) | | | |

Scratched: Ma's Epic (#8)

Report Created: Wed 3 May 2023 12:46 GMT+10 (Note: Timing is based on position data)

- [] Ranking at each section and finish
- No data available at this section -0-----

No data available NA

SCN Saddle cloth number DNF Did not finish

DNT

Did not track



Page 1/9

| Crazy Brave |
|----------------|
| 1 |
| 0:11.04 (400m) |
| 66.5 (400m) |
| Finished |
| |



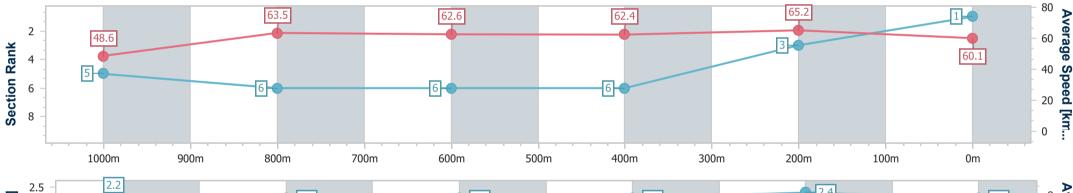
Race 3: NOVA 106.9 BREAKFAST WITH THE STARS QTIS Three -Years-Old Maiden Handicap - 1200m 03 May 2023 - 12:28 B

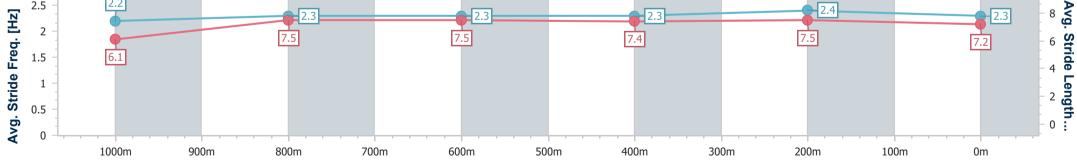


BRISBANE

Track Rating: Good 4, Weather: Fine, Rail Position: +10.5m Entire RACING CLUB Course

| Section | Overall | 1000m | 800m | 600m | 400m | 200m | | | | |
|------------------------|--------------------------|--------------------------|--------------------------|--------------------------|--------------------------|--------------------------|--|--|--|--|
| Section Times | 1:12.67 [1] (0:14.90) | 0:57.77 [5] (0:11.55) | 0:46.22 [6] (0:11.62) | 0:34.60 [6] (0:11.56) | 0:23.04 [6] (0:11.04) | 0:12.00 [3] (0:12.00) | | | | |
| Average Speed [km/h] | 48.6 | 63.5 | 62.6 | 62.4 | 65.2 | 60.1 | | | | |
| Top Speed [km/h] | 65.1 | 64.9 | 63.4 | 65.8 | 66.5 | 63.8 | | | | |
| Avg. Dist. to Rail [m] | 5.2 | 3.8 | 2.6 | 0.7 | 4.2 | 5.6 | | | | |
| Avg. Stride Freq. [Hz] | 2.2 | 2.3 | 2.3 | 2.3 | 2.4 | 2.3 | | | | |
| Avg. Stride Length [m] | 6.1 | 7.5 | 7.5 | 7.4 | 7.5 | 7.2 | | | | |





Report Created: Wed 3 May 2023 12:46 GMT+10

[] Ranking at each section and finish

-:--- No data available at this section

NA No data available



Page 2/9

| Horse/Jockey Name | Fiery Ring |
|--------------------------------|----------------|
| Final Rank | 2 |
| Fastest Section Time (Section) | 0:11.23 (400m) |
| Top Speed [km/h] (Section) | 66.0 (400m) |
| Race State | Finished |



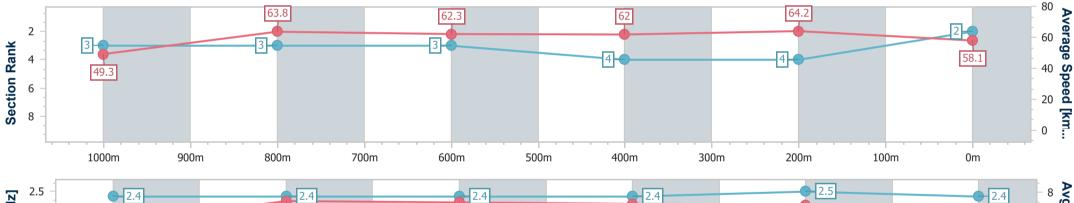
Race 3: NOVA 106.9 BREAKFAST WITH THE STARS QTIS Three -Years-Old Maiden Handicap - 1200m 03 May 2023 - 12:28 B

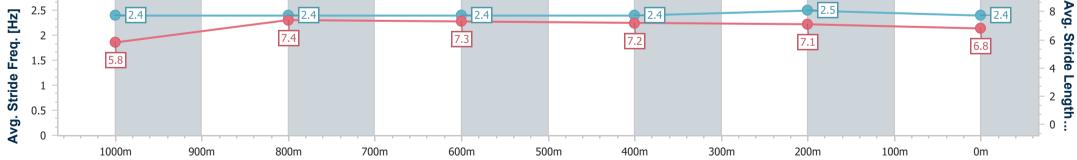


BRISBANE

Track Rating: Good 4, Weather: Fine, Rail Position: +10.5m Entire RACING CLUB Course

| Section | Overall | 1000m | 800m | 600m | 400m | 200m | | | |
|------------------------|--------------------------|--------------------------|--------------------------|--------------------------|--------------------------|--------------------------|--|--|--|
| Section Times | 1:12.92 [2] (0:14.62) | 0:58.30 [3] (0:11.39) | 0:46.91 [3] (0:11.68) | 0:35.23 [3] (0:11.62) | 0:23.61 [4] (0:11.23) | 0:12.38 [4] (0:12.38) | | | |
| Average Speed [km/h] | 49.3 | 63.8 | 62.3 | 62.0 | 64.2 | 58.1 | | | |
| Top Speed [km/h] | 65.2 | 64.3 | 63.4 | 64.9 | 66.0 | 61.2 | | | |
| Avg. Dist. to Rail [m] | 4.0 | 1.8 | 2.2 | 0.7 | 0.8 | 1.2 | | | |
| Avg. Stride Freq. [Hz] | 2.4 | 2.4 | 2.4 | 2.4 | 2.5 | 2.4 | | | |
| Avg. Stride Length [m] | 5.8 | 7.4 | 7.3 | 7.2 | 7.1 | 6.8 | | | |





Report Created: Wed 3 May 2023 12:46 GMT+10

[] Ranking at each section and finish

-:--- No data available at this section

NA No data available



Page 3/9

| 1 | |
|---|--|
| | |

| Helikedempretty |
|-----------------|
| 3 |
| 0:11.34 (1000m) |
| 66.1 (Overall) |
| Finished |
| |



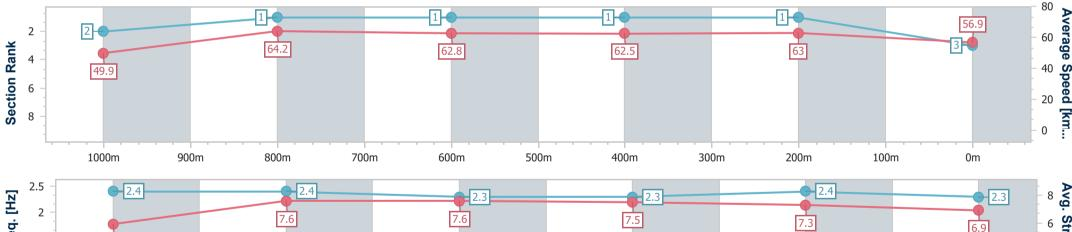
Race 3: NOVA 106.9 BREAKFAST WITH THE STARS QTIS Three -Years-Old Maiden Handicap - 1200m 03 May 2023 - 12:28 B

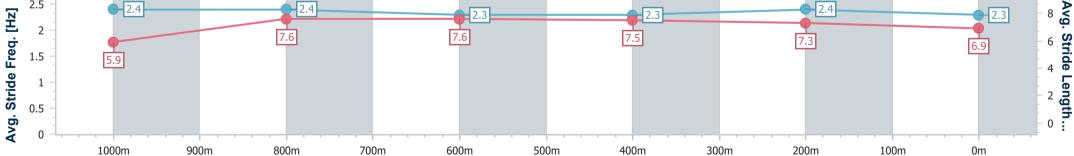


BRISBANE

Track Rating: Good 4, Weather: Fine, Rail Position: +10.5m Entire RACING CLUB Course

| Section | Overall | 1000m | 800m | 600m | 400m | 200m | | | | |
|------------------------|--------------------------|--------------------------|--------------------------|--------------------------|--------------------------|--------------------------|--|--|--|--|
| Section Times | 1:13.07 [3] (0:14.49) | 0:58.58 [2] (0:11.34) | 0:47.24 [1] (0:11.55) | 0:35.69 [1] (0:11.60) | 0:24.09 [1] (0:11.44) | 0:12.65 [1] (0:12.65) | | | | |
| Average Speed [km/h] | 49.9 | 64.2 | 62.8 | 62.5 | 63.0 | 56.9 | | | | |
| Top Speed [km/h] | 66.1 | 65.5 | 63.3 | 63.3 | 64.3 | 60.9 | | | | |
| Avg. Dist. to Rail [m] | 6.3 | 2.6 | 1.8 | 1.2 | 3.9 | 4.3 | | | | |
| Avg. Stride Freq. [Hz] | 2.4 | 2.4 | 2.3 | 2.3 | 2.4 | 2.3 | | | | |
| Avg. Stride Length [m] | 5.9 | 7.6 | 7.6 | 7.5 | 7.3 | 6.9 | | | | |





Report Created: Wed 3 May 2023 12:46 GMT+10

[] Ranking at each section and finish

-:--- No data available at this section

NA No data available



Page 4/9

| Neara Reward |
|----------------|
| 4 |
| 0:11.13 (400m) |
| 66.7 (400m) |
| Finished |
| |



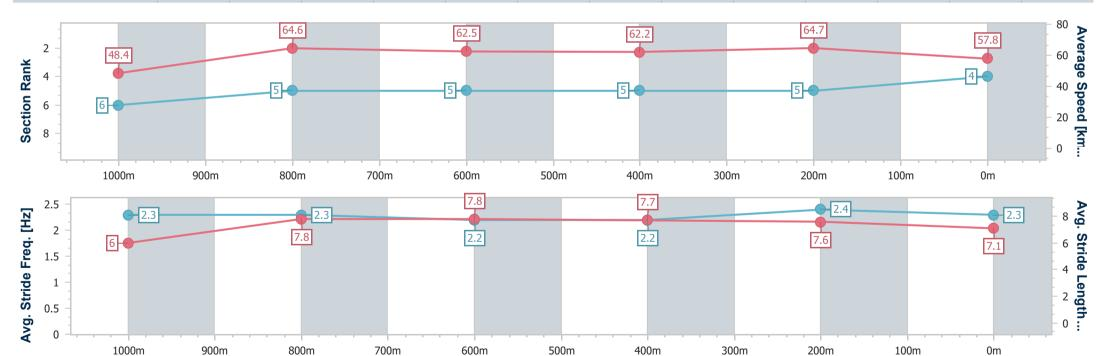
Race 3: NOVA 106.9 BREAKFAST WITH THE STARS QTIS Three -Years-Old Maiden Handicap - 1200m 03 May 2023 - 12:28 B



BRISBANE

Track Rating: Good 4, Weather: Fine, Rail Position: +10.5m Entire RACING CLUB Course

| Section | Overall | 1000m | 800m | 600m | 400m | 200m | | | |
|------------------------|--------------------------|--------------------------|--------------------------|--------------------------|--------------------------|--------------------------|--|--|--|
| Section Times | 1:13.08 [4] (0:14.94) | 0:58.14 [6] (0:11.33) | 0:46.81 [5] (0:11.65) | 0:35.16 [5] (0:11.57) | 0:23.59 [5] (0:11.13) | 0:12.46 [5] (0:12.46) | | | |
| Average Speed [km/h] | 48.4 | 64.6 | 62.5 | 62.2 | 64.7 | 57.8 | | | |
| Top Speed [km/h] | 65.2 | 66.6 | 63.0 | 65.5 | 66.7 | 61.8 | | | |
| Avg. Dist. to Rail [m] | 4.0 | 3.3 | 2.3 | 0.5 | 0.5 | 1.8 | | | |
| Avg. Stride Freq. [Hz] | 2.3 | 2.3 | 2.2 | 2.2 | 2.4 | 2.3 | | | |
| Avg. Stride Length [m] | 6.0 | 7.8 | 7.8 | 7.7 | 7.6 | 7.1 | | | |



Report Created: Wed 3 May 2023 12:46 GMT+10

[] Ranking at each section and finish

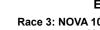
-:--- No data available at this section

NA No data available



Page 5/9

| Horse/Jockey Name | Queensway |
|--------------------------------|----------------|
| Final Rank | 5 |
| Fastest Section Time (Section) | 0:11.18 (400m) |
| Top Speed [km/h] (Section) | 67.4 (1000m) |
| Race State | Finished |



TAB

Eagle Farm QLD Professional

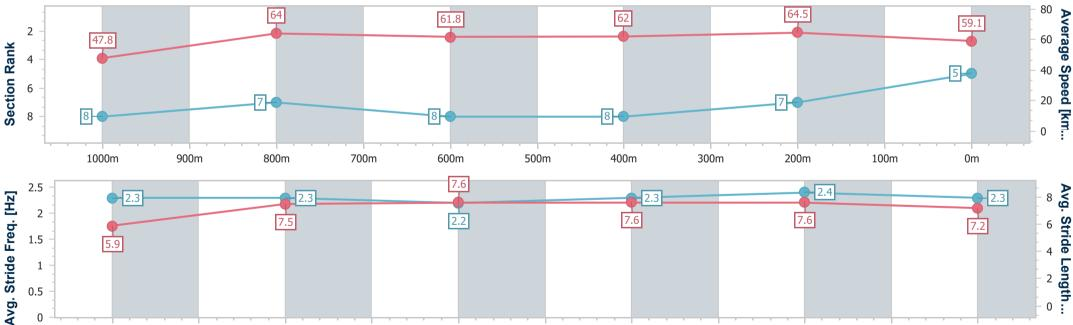
Race 3: NOVA 106.9 BREAKFAST WITH THE STARS QTIS Three -Years-Old Maiden Handicap - 1200m 03 May 2023 - 12:28

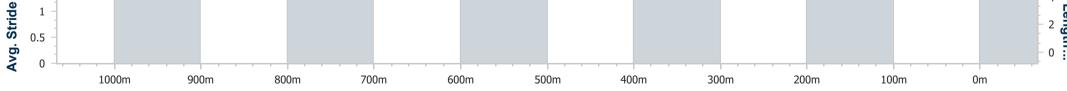


BRISBANE

RACING CLUB Track Rating: Good 4, Weather: Fine, Rail Position: +10.5m Entire Course

| Section | Overall | 1000m | 800m | 600m | 400m | 200m | | | | |
|------------------------|--------------------------|--------------------------|--------------------------|--------------------------|--------------------------|--------------------------|--|--|--|--|
| Section Times | 1:13.20 [5] (0:15.12) | 0:58.08 [8] (0:11.38) | 0:46.70 [7] (0:11.73) | 0:34.97 [8] (0:11.62) | 0:23.35 [8] (0:11.18) | 0:12.17 [7] (0:12.17) | | | | |
| Average Speed [km/h] | 47.8 | 64.0 | 61.8 | 62.0 | 64.5 | 59.1 | | | | |
| Top Speed [km/h] | 65.1 | 67.4 | 63.0 | 65.1 | 66.1 | 62.2 | | | | |
| Avg. Dist. to Rail [m] | 6.0 | 2.3 | 1.7 | 0.3 | 3.1 | 7.0 | | | | |
| Avg. Stride Freq. [Hz] | 2.3 | 2.3 | 2.2 | 2.3 | 2.4 | 2.3 | | | | |
| Avg. Stride Length [m] | 5.9 | 7.5 | 7.6 | 7.6 | 7.6 | 7.2 | | | | |





Report Created: Wed 3 May 2023 12:46 GMT+10

[] Ranking at each section and finish

No data available at this section $\{a_i^*\}_{i=1,\dots,n-1}$

NA No data available



Page 6/9

| Horse/Jockey Name | Invahir |
|--------------------------------|----------------|
| Final Rank | 6 |
| Fastest Section Time (Section) | 0:11.27 (400m) |
| Top Speed [km/h] (Section) | 65.4 (400m) |
| Race State | Finished |



TAB

Eagle Farm QLD Professional

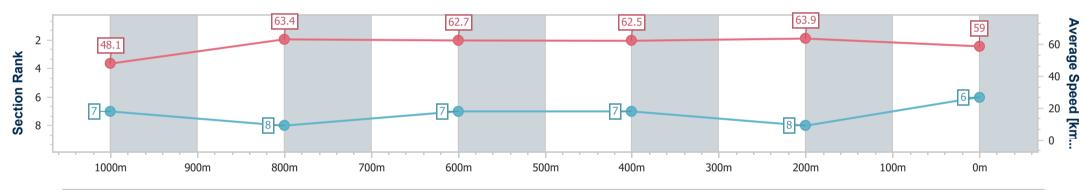
Race 3: NOVA 106.9 BREAKFAST WITH THE STARS QTIS Three -Years-Old Maiden Handicap - 1200m 03 May 2023 - 12:28 B

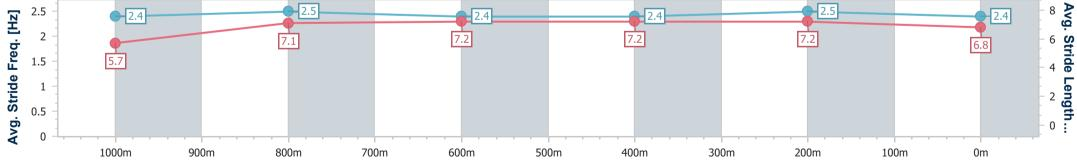


BRISBANE

Track Rating: Good 4, Weather: Fine, Rail Position: +10.5m Entire RACING CLUB Course

| Section | Overall | 1000m | 800m | 600m | 400m | 200m | | | |
|------------------------|--------------------------|--------------------------|--------------------------|--------------------------|--------------------------|--------------------------|--|--|--|
| Section Times | 1:13.26 [6] (0:15.04) | 0:58.22 [7] (0:11.51) | 0:46.71 [8] (0:11.61) | 0:35.10 [7] (0:11.62) | 0:23.48 [7] (0:11.27) | 0:12.21 [8] (0:12.21) | | | |
| Average Speed [km/h] | 48.1 | 63.4 | 62.7 | 62.5 | 63.9 | 59.0 | | | |
| Top Speed [km/h] | 65.3 | 64.7 | 63.9 | 64.5 | 65.4 | 62.2 | | | |
| Avg. Dist. to Rail [m] | 5.6 | 2.9 | 2.3 | 1.9 | 5.3 | 8.2 | | | |
| Avg. Stride Freq. [Hz] | 2.4 | 2.5 | 2.4 | 2.4 | 2.5 | 2.4 | | | |
| Avg. Stride Length [m] | 5.7 | 7.1 | 7.2 | 7.2 | 7.2 | 6.8 | | | |





Report Created: Wed 3 May 2023 12:46 GMT+10

[] Ranking at each section and finish

-:--- No data available at this section

NA No data available



Page 7/9

| 1 | |
|---|--|
| | |

| Horse/Jockey Name | Adalie |
|--------------------------------|----------------|
| Final Rank | 7 |
| Fastest Section Time (Section) | 0:11.36 (400m) |
| Top Speed [km/h] (Section) | 67.7 (Overall) |
| Race State | Finished |



Race 3: NOVA 106.9 BREAKFAST WITH THE STARS QTIS Three -Years-Old Maiden Handicap - 1200m 03 May 2023 - 12:28 B

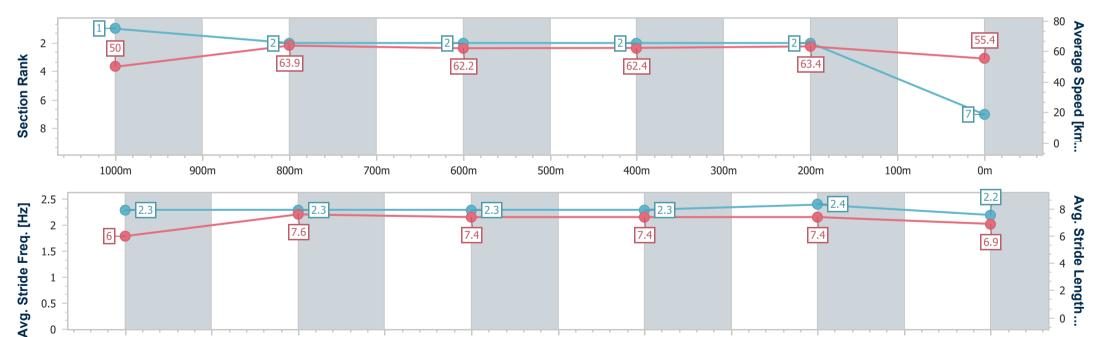
200m



BRISBANE

Track Rating: Good 4, Weather: Fine, Rail Position: +10.5m Entire RACING CLUB Course

| Section | Overall | 1000m | 800m | 600m | 400m | 200m | |
|------------------------|--------------------------|--------------------------|--------------------------|--------------------------|--------------------------|--------------------------|--|
| Section Times | 1:13.35 [7] (0:14.43) | 0:58.92 [1] (0:11.41) | 0:47.51 [2] (0:11.68) | 0:35.83 [2] (0:11.50) | 0:24.33 [2] (0:11.36) | 0:12.97 [2] (0:12.97) | |
| Average Speed [km/h] | 50.0 | 63.9 | 62.2 | 62.4 | 63.4 | 55.4 | |
| Top Speed [km/h] | 67.7 | 65.1 | 63.2 | 64.2 | 64.8 | 60.0 | |
| Avg. Dist. to Rail [m] | 4.2 | 2.0 | 2.1 | 0.6 | 0.3 | 1.2 | |
| Avg. Stride Freq. [Hz] | 2.3 | 2.3 | 2.3 | 2.3 | 2.4 | 2.2 | |
| Avg. Stride Length [m] | 6.0 | 7.6 | 7.4 | 7.4 | 7.4 | 6.9 | |



Ý 0 1000m 900m 800m 700m 600m 500m 400m 300m

Report Created: Wed 3 May 2023 12:46 GMT+10

[] Ranking at each section and finish

-:--- No data available at this section

NA No data available



0m

Page 8/9

100m

| Horse/Jockey Name | Blazing Love |
|--------------------------------|----------------|
| Final Rank | 8 |
| Fastest Section Time (Section) | 0:11.43 (400m) |
| Top Speed [km/h] (Section) | 66.0 (Overall) |
| Race State | Finished |



TAB

Eagle Farm QLD Professional

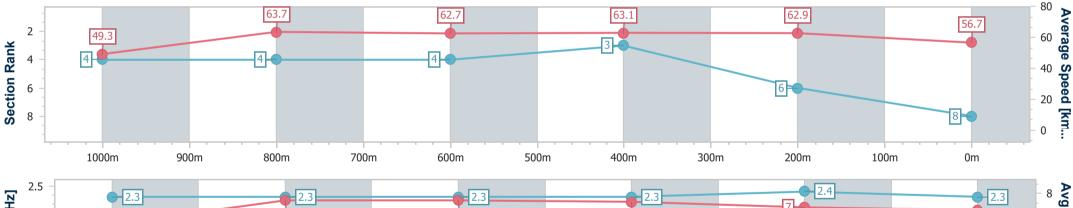
Race 3: NOVA 106.9 BREAKFAST WITH THE STARS QTIS Three -Years-Old Maiden Handicap - 1200m 03 May 2023 - 12:28 B

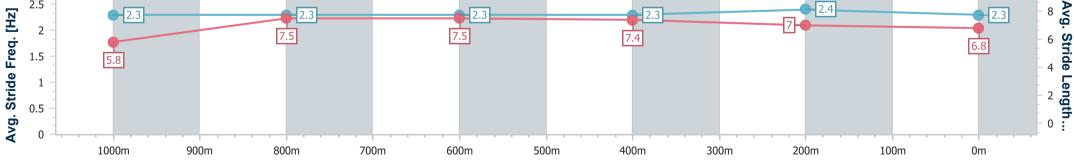


BRISBANE

Track Rating: Good 4, Weather: Fine, Rail Position: +10.5m Entire RACING CLUB Course

| Section | Overall | 1000m | 800m | 600m | 400m | 200m | | | | |
|------------------------|--------------------------|--------------------------|--------------------------|--------------------------|--------------------------|--------------------------|--|--|--|--|
| Section Times | 1:13.38 [8] (0:14.65) | 0:58.73 [4] (0:11.48) | 0:47.25 [4] (0:11.61) | 0:35.64 [4] (0:11.51) | 0:24.13 [3] (0:11.43) | 0:12.70 [6] (0:12.70) | | | | |
| Average Speed [km/h] | 49.3 | 63.7 | 62.7 | 63.1 | 62.9 | 56.7 | | | | |
| Top Speed [km/h] | 66.0 | 65.1 | 63.0 | 63.6 | 63.9 | 59.8 | | | | |
| Avg. Dist. to Rail [m] | 5.6 | 2.9 | 2.6 | 1.7 | 3.7 | 3.8 | | | | |
| Avg. Stride Freq. [Hz] | 2.3 | 2.3 | 2.3 | 2.3 | 2.4 | 2.3 | | | | |
| Avg. Stride Length [m] | 5.8 | 7.5 | 7.5 | 7.4 | 7.0 | 6.8 | | | | |





Report Created: Wed 3 May 2023 12:46 GMT+10

[] Ranking at each section and finish

-:--- No data available at this section

NA No data available



Page 9/9