

Sunshine Coast QLD Professional Race 3: ACCESS INSULATION SUNSHINE COAST QTIS Two-Year-Old Maiden Plate - 1000m 14 May 2023 - 12:15



Track Rating: Soft 6, Weather: Overcast, Rail Position: +4m

Section Field		S				Overall 0:59.22 (0:13.21)	800m 0:46.01 (0:10.93)	600m 0:35.08 (0:11.35)	400m 0:23.73 (0:11.47)	200m 0:12.26 (0:12.26)		Last 600m 0:35.08	
Rank	TAI	3 Horse/Jockey	Barrier	Top Speed [km/h]	Fastest Section						Margin		Distance Travelled [m]
1	1	BOHEMIAN LAD	4	67.6	0:10.95	0:59.22 [1]	0:45.79 [6]	0:34.84 [4]	0:23.49 [3]	0:12.26 [1]	0:59.22	0:34.84	
		Ryan Maloney		Overall	800m	(0:13.43)	(0:10.95)	(0:11.35)	(0:11.23)	(0:12.26)			
2	13	SUPER DAISY	5	68.1	0:10.94	0:59.75 [2]	0:46.54 [1]	0:35.60 [2]	0:24.24 [2]	0:12.60 [2]	3L	0:35.60	-5
		Matthew Powell		800m	800m	(0:13.21)	(0:10.94)	(0:11.36)	(0:11.64)	(0:12.60)			
3	6	BOATING	3	67.7	0:10.91	1:00.09 [3]	0:46.63 [7]	0:35.72 [6]	0:24.31 [5]	0:12.60 [4]	4.8L	0:35.72	-2
		Samantha Collett		800m	800m	(0:13.46)	(0:10.91)	(0:11.41)	(0:11.71)	(0:12.60)			
4	12	SHEEZALITTLETORQUE	2	66.6	0:11.10	1:00.20 [4]	0:46.48 [10]	0:35.38 [10]	0:23.91 [9]	0:12.44 [8]	5.3L	0:35.38	-1
		Montana Philpot		800m	800m	(0:13.72)	(0:11.10)	(0:11.47)	(0:11.47)	(0:12.44)			
5	15	TYPHOON TIP	1	66.0	0:11.12	1:00.24 [5]	0:46.29 [12]	0:35.17 [12]	0:23.88 [11]	0:12.52 [7]	5.5L	0:35.17	-2
		Micheal Hellyer		800m	800m	(0:13.95)	(0:11.12)	(0:11.29)	(0:11.36)	(0:12.52)			
6	14	SWEET CONFESSIONS	14	69.3	0:10.97	1:00.55 [6]	0:47.30 [2]	0:36.33 [3]	0:24.73 [4]	0:12.89 [6]	7.3L	0:36.33	+2
		Ben Thompson		Overall	800m	(0:13.25)	(0:10.97)	(0:11.60)	(0:11.84)	(0:12.89)			
7	8	HEARTS ARE RACING	8	67.5	0:11.07	1:00.64 [7]	0:47.03 [9]	0:35.96 [8]	0:24.66 [6]	0:12.96 [5]	7.7L	0:35.96	+1
		Damien Thornton		800m	800m	(0:13.61)	(0:11.07)	(0:11.30)	(0:11.70)	(0:12.96)			
8	7	DASHING HOPE	16	70.3	0:10.84	1:00.74 [8]	0:47.44 [3]	0:36.60 [1]	0:25.25 [1]	0:13.42 [3]	8.2L	0:36.60	+2
		Nikita Beriman		800m	800m	(0:13.30)	(0:10.84)	(0:11.35)	(0:11.83)	(0:13.42)			
9	11	RISE ANGELOU	11	67.6	0:11.10	1:01.12 [9]	0:47.54 [8]	0:36.44 [9]	0:24.73 [10]	0:12.81 [12]	10.2L	0:36.44	+3
		Angela Jones		800m	800m	(0:13.58)	(0:11.10)	(0:11.71)	(0:11.92)	(0:12.81)			
10	2	CHAKRA BOY	17	68.3	0:11.02	1:01.19 [10]	0:47.78 [5]	0:36.76 [5]	0:25.08 [7]	0:13.23 [9]	10.5L	0:36.76	+5
		Justin Stanley		Overall	800m	(0:13.41)	(0:11.02)	(0:11.68)	(0:11.85)	(0:13.23)			

Scratched: Iron Power (#3), Little Show (#4), Betty Beers (#5), Helluva Soiree (#9), Vienna Rose (#16)

Report Created: Sun 14 May 2023 12:34 GMT+10 (Note: Timing is based on position data)

- [] Ranking at each section and finish
- -:--- No data available at this section
- NA No data available

- SCN Saddle cloth number
- **DNF** Did not finish
- **DNT** Did not track



Page 1/14



Sunshine Coast QLD Professional Race 3: ACCESS INSULATION SUNSHINE COAST QTIS Two-Year-Old Maiden Plate - 1000m 14 May 2023 - 12:15



Track Rating: Soft 6, Weather: Overcast, Rail Position: +4m

Section Field		3				Overall 0:59.22 (0:13.21)	800m 0:46.01 (0:10.93)	600m 0:35.08 (0:11.35)	400m 0:23.73 (0:11.47)	200m 0:12.26 (0:12.26)		Last 600m 0:35.08	
Rank	TAE	B Horse/Jockey	Barrier	Top Speed [km/h]	Fastest Section						Margin		Distance Travelled [m]
11	10	HERMANITA	9	68.4	0:11.08	1:01.25 [11]	0:47.89 [4]	0:36.81 [7]	0:25.04 [8]	0:13.14 [10]	10.7L	0:36.81	+3
		Kyle Wilson-Taylor		800m	800m	(0:13.36)	(0:11.08)	(0:11.77)	(0:11.90)	(0:13.14)			
12	17	BRUSQUE	13	67.5	0:11.05	1:01.27 [12]	0:47.38 [11]	0:36.33 [11]	0:24.75 [12]	0:12.98 [11]	10.8L	0:36.33	+1
		James Orman		Overall	800m	(0:13.89)	(0:11.05)	(0:11.58)	(0:11.77)	(0:12.98)			

Scratched: Iron Power (#3), Little Show (#4), Betty Beers (#5), Helluva Soiree (#9), Vienna Rose (#16)

Report Created: Sun 14 May 2023 12:34 GMT+10 (Note: Timing is based on position data)

- [] Ranking at each section and finish
- -:--- No data available at this section

NA No data available

SCNSaddle cloth numberDNFDid not finish

DNT Did not track



Page 2/14

'	

Т

Horse/Jockey Name	Bohemian Lad
Final Rank	1
Fastest Section Time (Section)	0:10.95 (800m)
Top Speed [km/h] (Section)	67.6 (Overall)
Race State	Finished



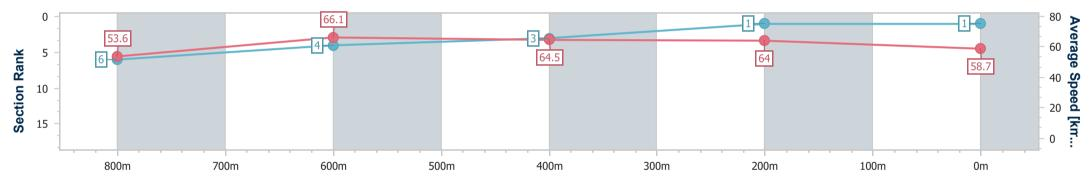
Sunshine Coast QLD Professional

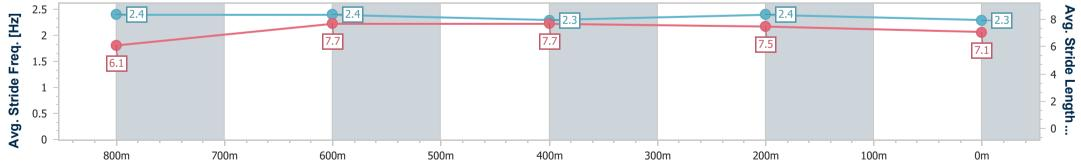
Race 3: ACCESS INSULATION SUNSHINE COAST QTIS Two-Year-Old Maiden Plate - 1000m 14 May 2023 - 12:15



Track Rating: Soft 6, Weather: Overcast, Rail Position: +4m

Section	Overall	800m	600m	400m	200m				
Section Times	0:59.22 [1] (0:13.43)	0:45.79 [6] (0:10.95)	0:34.84 [4] (0:11.35)	0:23.49 [3] (0:11.23)	0:12.26 [1] (0:12.26)				
Average Speed [km/h]	53.6	66.1	64.5	64.0	58.7				
Top Speed [km/h]	67.6	67.4	65.5	65.0	62.7				
Avg. Dist. to Rail [m]	5.0	2.3	2.7	4.7	4.0				
Avg. Stride Freq. [Hz]	2.4	2.4	2.3	2.4	2.3				
Avg. Stride Length [m]	6.1	7.7	7.7	7.5	7.1				





Report Created: Sun 14 May 2023 12:34 GMT+10

[] Ranking at each section and finish

-:--- No data available at this section

NA No data available



Page 3/14

1	

Horse/Jockey Name	Super Daisy					
Final Rank	2					
Fastest Section Time (Section)	0:10.94 (800m)					
Top Speed [km/h] (Section)	68.1 (800m)					
Race State	Finished					



Sunshine Coast QLD Professional

Race 3: ACCESS INSULATION SUNSHINE COAST QTIS Two-Year-Old Maiden Plate - 1000m 14 May 2023 - 12:15



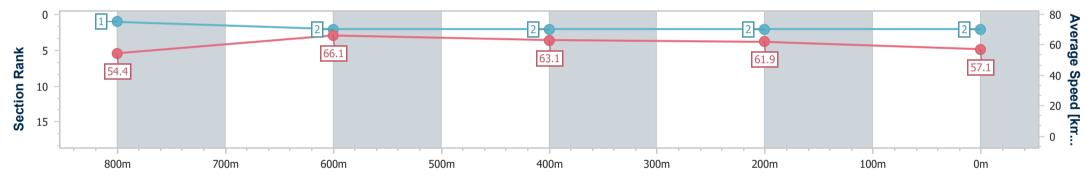
Page 4/14

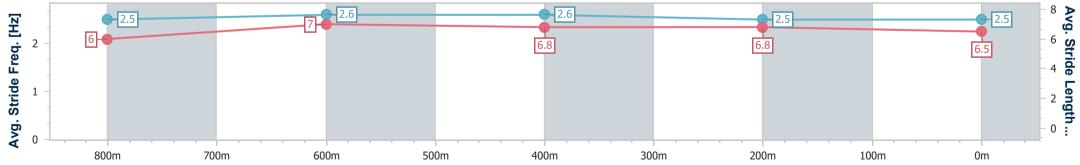
TRIPLESDATA

Track Rating: Soft 6, Weather: Overcast, Rail Position: +4m

data processed by

Section	Overall	800m	600m	400m	200m				
Section Times	0:59.75 [2] (0:13.21)	0:46.54 [1] (0:10.94)	0:35.60 [2] (0:11.36)	0:24.24 [2] (0:11.64)	0:12.60 [2] (0:12.60)				
Average Speed [km/h]	54.4	66.1	63.1	61.9	57.1				
Top Speed [km/h]	68.1	68.1	65.6	63.2	60.7				
Avg. Dist. to Rail [m]	6.3	1.2	0.8	0.4	0.5				
Avg. Stride Freq. [Hz]	2.5	2.6	2.6	2.5	2.5				
Avg. Stride Length [m]	6.0	7.0	6.8	6.8	6.5				





Report Created: Sun 14 May 2023 12:34 GMT+10

Ranking at each section and finish []

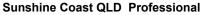
No data available at this section -0----

No data available NA

E

Т

Boating
3
0:10.91 (800m)
67.7 (800m)
Finished

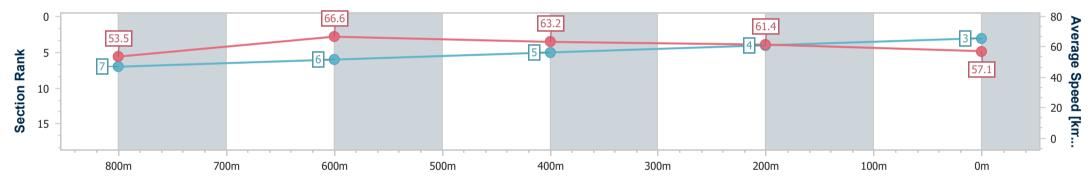


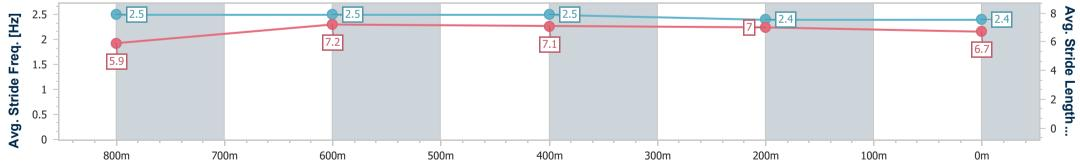
Race 3: ACCESS INSULATION SUNSHINE COAST QTIS Two-Year-Old Maiden Plate - 1000m 14 May 2023 - 12:15



Track Rating: Soft 6, Weather: Overcast, Rail Position: +4m

Section	Overall	800m	600m	400m	200m				
Section Times	1:00.09 [3] (0:13.46)	0:46.63 [7] (0:10.91)	0:35.72 [6] (0:11.41)	0:24.31 [5] (0:11.71)	0:12.60 [4] (0:12.60)				
Average Speed [km/h]	53.5	66.6	63.2	61.4	57.1				
Top Speed [km/h]	67.0	67.7	64.1	62.1	59.9				
Avg. Dist. to Rail [m]	4.4	2.4	0.5	0.3	0.5				
Avg. Stride Freq. [Hz]	2.5	2.5	2.5	2.4	2.4				
Avg. Stride Length [m]	5.9	7.2	7.1	7.0	6.7				





Report Created: Sun 14 May 2023 12:34 GMT+10

[] Ranking at each section and finish

-:--- No data available at this section

NA No data available



Page 5/14

Horse/Jockey Name	Sheezalittletorque
Final Rank	4
Fastest Section Time (Section)	0:11.10 (800m)
Top Speed [km/h] (Section)	66.6 (800m)
Race State	Finished



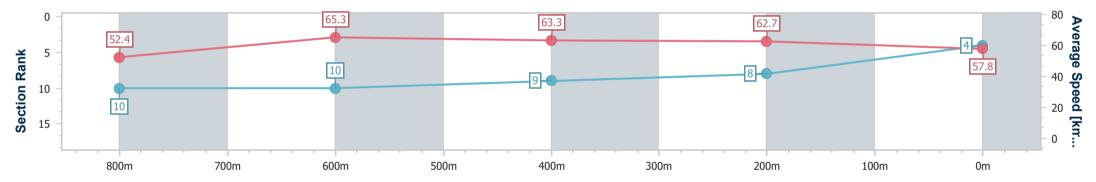
Sunshine Coast QLD Professional

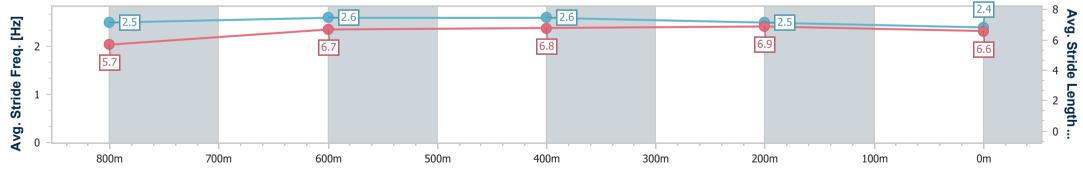
Race 3: ACCESS INSULATION SUNSHINE COAST QTIS Two-Year-Old Maiden Plate - 1000m 14 May 2023 - 12:15



Track Rating: Soft 6, Weather: Overcast, Rail Position: +4m

Section	Overall	800m	600m	400m	200m				
Section Times	1:00.20 [4] (0:13.72)	0:46.48 [10] (0:11.10)	0:35.38 [10] (0:11.47)	0:23.91 [9] (0:11.47)	0:12.44 [8] (0:12.44)				
Average Speed [km/h]	52.4	65.3	63.3	62.7	57.8				
Top Speed [km/h]	65.4	66.6	64.2	63.6	61.0				
Avg. Dist. to Rail [m]	3.1	2.1	1.2	1.5	2.7				
Avg. Stride Freq. [Hz]	2.5	2.6	2.6	2.5	2.4				
Avg. Stride Length [m]	5.7	6.7	6.8	6.9	6.6				





Report Created: Sun 14 May 2023 12:34 GMT+10

Ranking at each section and finish []

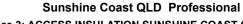
No data available at this section -0----

No data available NA



Page 6/14

Horse/Jockey Name	Typhoon Tip
Final Rank	5
Fastest Section Time (Section)	0:11.12 (800m)
Top Speed [km/h] (Section)	66.0 (800m)
Race State	Finished

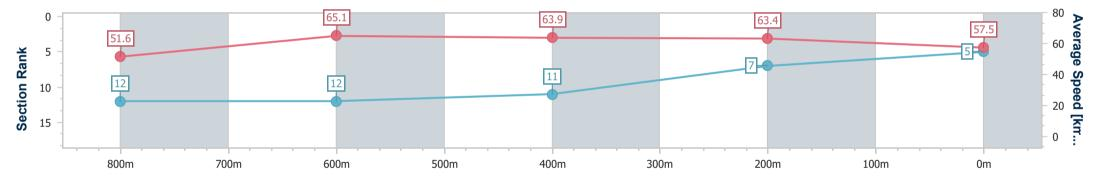


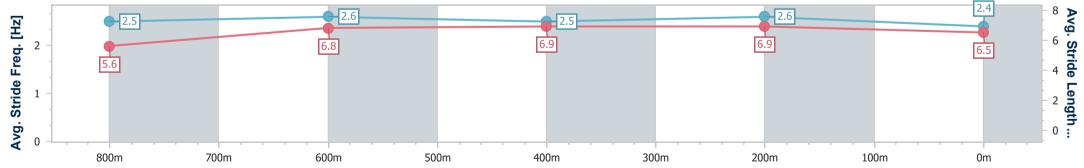
Race 3: ACCESS INSULATION SUNSHINE COAST QTIS Two-Year-Old Maiden Plate - 1000m 14 May 2023 - 12:15



Track Rating: Soft 6, Weather: Overcast, Rail Position: +4m

Section	Overall	800m	600m	400m	200m				
Section Times	1:00.24 [5] (0:13.95)	0:46.29 [12] (0:11.12)	0:35.17 [12] (0:11.29)	0:23.88 [11] (0:11.36)	0:12.52 [7] (0:12.52)				
Average Speed [km/h]	51.6	65.1	63.9	63.4	57.5				
Top Speed [km/h]	65.9	66.0	64.8	64.6	60.7				
Avg. Dist. to Rail [m]	2.2	1.7	0.4	1.1	3.8				
Avg. Stride Freq. [Hz]	2.5	2.6	2.5	2.6	2.4				
Avg. Stride Length [m]	5.6	6.8	6.9	6.9	6.5				





Report Created: Sun 14 May 2023 12:34 GMT+10

Ranking at each section and finish []

No data available at this section -0----

No data available NA



Page 7/14

Horse/Jockey Name	Sweet Confessions
Final Rank	6
Fastest Section Time (Section)	0:10.97 (800m)
Top Speed [km/h] (Section)	69.3 (Overall)
Race State	Finished



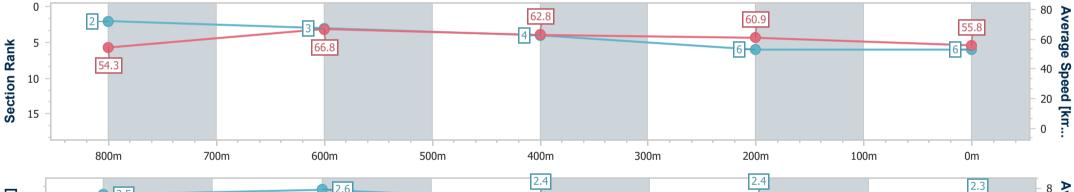
Sunshine Coast QLD Professional

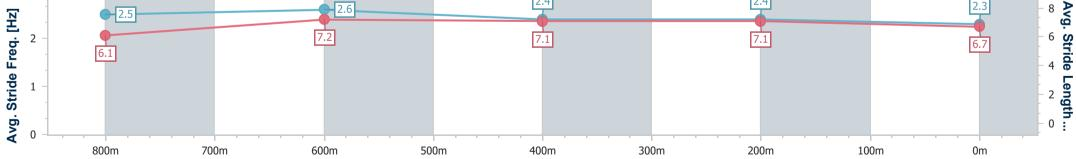
Race 3: ACCESS INSULATION SUNSHINE COAST QTIS Two-Year-Old Maiden Plate - 1000m 14 May 2023 - 12:15



Track Rating: Soft 6, Weather: Overcast, Rail Position: +4m

Section	Overall	800m	600m	400m	200m
Section Times	1:00.55 [6] (0:13.25)	0:47.30 [2] (0:10.97)	0:36.33 [3] (0:11.60)	0:24.73 [4] (0:11.84)	0:12.89 [6] (0:12.89)
Average Speed [km/h]	54.3	66.8	62.8	60.9	55.8
Top Speed [km/h]	69.3	69.1	65.4	61.8	59.2
Avg. Dist. to Rail [m]	10.4	5.3	1.9	2.7	5.7
Avg. Stride Freq. [Hz]	2.5	2.6	2.4	2.4	2.3
Avg. Stride Length [m]	6.1	7.2	7.1	7.1	6.7





Report Created: Sun 14 May 2023 12:34 GMT+10

Ranking at each section and finish []

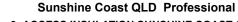
No data available at this section -0----

No data available NA



Page 8/14

Horse/Jockey Name	Hearts Are Racing
Final Rank	7
Fastest Section Time (Section)	0:11.07 (800m)
Top Speed [km/h] (Section)	67.5 (800m)
Race State	Finished



Race 3: ACCESS INSULATION SUNSHINE COAST QTIS Two-Year-Old Maiden Plate - 1000m 14 May 2023 - 12:15



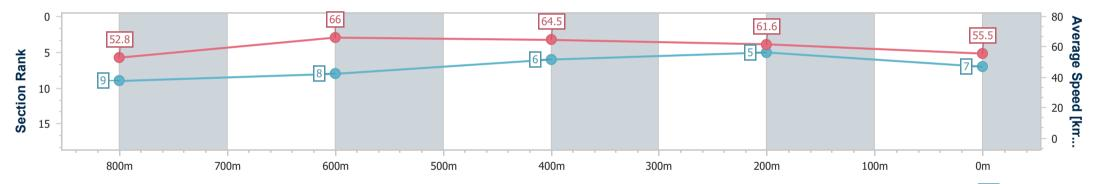
Page 9/14

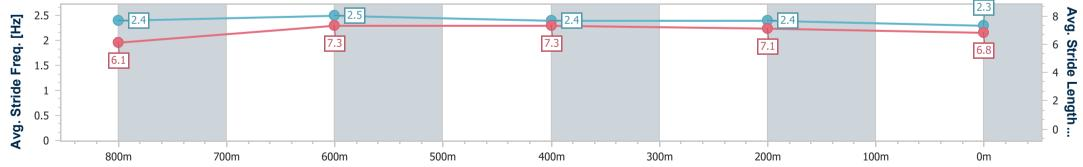
TRIPLESDATA

Track Rating: Soft 6, Weather: Overcast, Rail Position: +4m

data processed by

Section	Overall	800m	600m	400m	200m				
Section Times	1:00.64 [7] (0:13.61)	0:47.03 [9] (0:11.07)	0:35.96 [8] (0:11.30)	0:24.66 [6] (0:11.70)	0:12.96 [5] (0:12.96)				
Average Speed [km/h]	52.8	66.0	64.5	61.6	55.5				
Top Speed [km/h]	67.5	67.5	65.5	63.0	59.5				
Avg. Dist. to Rail [m]	7.0	3.6	2.0	6.7	8.2				
Avg. Stride Freq. [Hz]	2.4	2.5	2.4	2.4	2.3				
Avg. Stride Length [m]	6.1	7.3	7.3	7.1	6.8				





Report Created: Sun 14 May 2023 12:34 GMT+10

Ranking at each section and finish []

No data available at this section -0----

No data available NA

Horse/Jockey Name	Dashing Hope
Final Rank	8
Fastest Section Time (Section)	0:10.84 (800m)
Top Speed [km/h] (Section)	70.3 (800m)
Race State	Finished



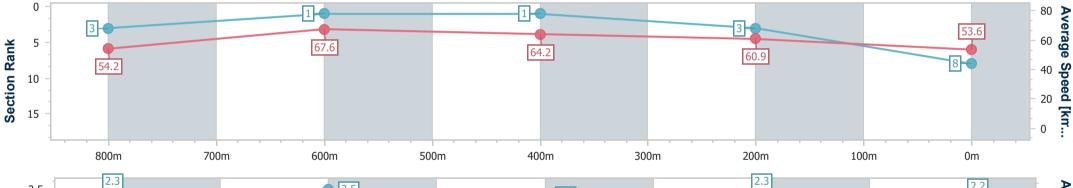
Sunshine Coast QLD Professional

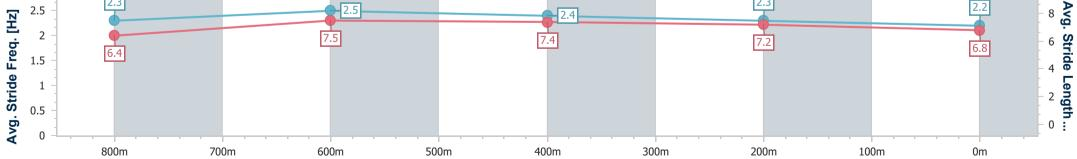
Race 3: ACCESS INSULATION SUNSHINE COAST QTIS Two-Year-Old Maiden Plate - 1000m 14 May 2023 - 12:15



Track Rating: Soft 6, Weather: Overcast, Rail Position: +4m

Section	Overall	800m	600m	400m	200m				
Section Times	1:00.74 [8] (0:13.30)	0:47.44 [3] (0:10.84)	0:36.60 [1] (0:11.35)	0:25.25 [1] (0:11.83)	0:13.42 [3] (0:13.42)				
Average Speed [km/h]	54.2	67.6	64.2	60.9	53.6				
Top Speed [km/h]	69.2	70.3	65.2	63.6	58.5				
Avg. Dist. to Rail [m]	11.7	5.5	2.1	2.1	2.9				
Avg. Stride Freq. [Hz]	2.3	2.5	2.4	2.3	2.2				
Avg. Stride Length [m]	6.4	7.5	7.4	7.2	6.8				





Report Created: Sun 14 May 2023 12:34 GMT+10

Ranking at each section and finish []

No data available at this section -0----

No data available NA



Page 10/14

Horse/Jockey Name	Rise Angelou
Final Rank	9
Fastest Section Time (Section)	0:11.10 (800m)
Top Speed [km/h] (Section)	67.6 (800m)
Race State	Finished



Sunshine Coast QLD Professional

Race 3: ACCESS INSULATION SUNSHINE COAST QTIS Two-Year-Old Maiden Plate - 1000m 14 May 2023 - 12:15



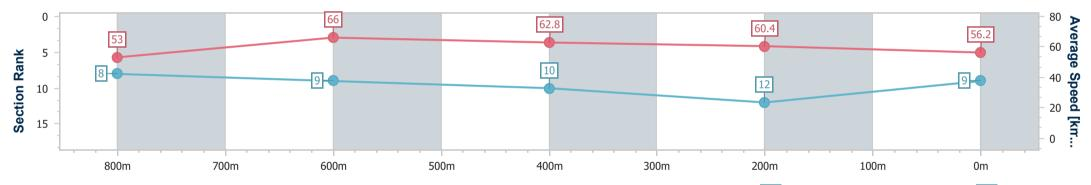
Page 11/14

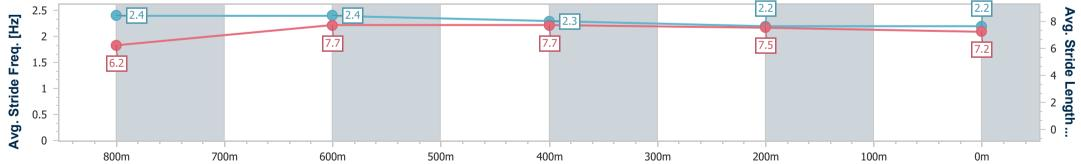
TRIPLESDATA

Track Rating: Soft 6, Weather: Overcast, Rail Position: +4m

data processed by

Section	Overall	800m	600m	400m	200m				
Section Times	1:01.12 [9] (0:13.58)	0:47.54 [8] (0:11.10)	0:36.44 [9] (0:11.71)	0:24.73 [10] (0:11.92)	0:12.81 [12] (0:12.81)				
Average Speed [km/h]	53.0	66.0	62.8	60.4	56.2				
Top Speed [km/h]	66.8	67.6	63.6	62.2	58.1				
Avg. Dist. to Rail [m]	8.6	4.4	3.6	4.4	3.0				
Avg. Stride Freq. [Hz]	2.4	2.4	2.3	2.2	2.2				
Avg. Stride Length [m]	6.2	7.7	7.7	7.5	7.2				





Report Created: Sun 14 May 2023 12:34 GMT+10

Ranking at each section and finish []

No data available at this section -0----

No data available NA

'	

Т

Horse/Jockey Name	Chakra Boy
Final Rank	10
Fastest Section Time (Section)	0:11.02 (800m)
Top Speed [km/h] (Section)	68.3 (Overall)
Race State	Finished



Sunshine Coast QLD Professional

Race 3: ACCESS INSULATION SUNSHINE COAST QTIS Two-Year-Old Maiden Plate - 1000m 14 May 2023 - 12:15



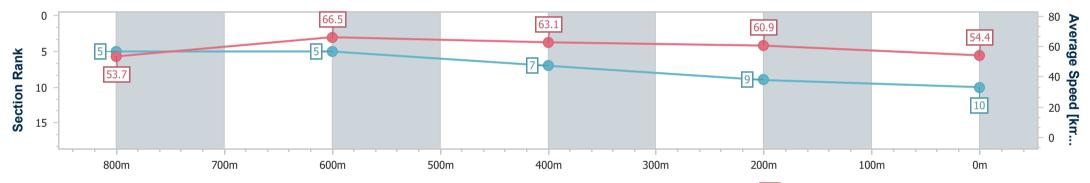
Page 12/14

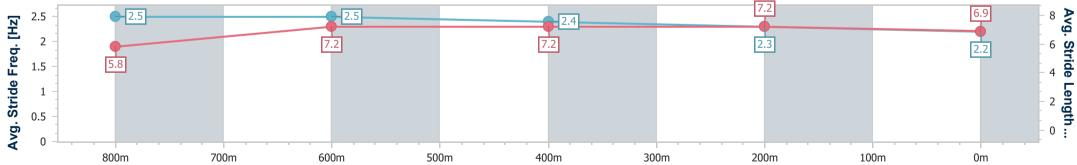
TRIPLESDATA

Track Rating: Soft 6, Weather: Overcast, Rail Position: +4m

data processed by

Section	Overall	800m	600m	400m	200m				
Section Times	1:01.19 [10] (0:13.41)	0:47.78 [5] (0:11.02)	0:36.76 [5] (0:11.68)	0:25.08 [7] (0:11.85)	0:13.23 [9] (0:13.23)				
Average Speed [km/h]	53.7	66.5	63.1	60.9	54.4				
Top Speed [km/h]	68.3	67.8	64.1	61.9	59.1				
Avg. Dist. to Rail [m]	13.1	5.8	4.1	5.7	6.8				
Avg. Stride Freq. [Hz]	2.5	2.5	2.4	2.3	2.2				
Avg. Stride Length [m]	5.8	7.2	7.2	7.2	6.9				





Report Created: Sun 14 May 2023 12:34 GMT+10

[] Ranking at each section and finish

-:--- No data available at this section

NA No data available

E

Т

Horse/Jockey Name	Hermanita
Final Rank	11
Fastest Section Time (Section)	0:11.08 (800m)
Top Speed [km/h] (Section)	68.4 (800m)
Race State	Finished



Sunshine Coast QLD Professional

Race 3: ACCESS INSULATION SUNSHINE COAST QTIS Two-Year-Old Maiden Plate - 1000m 14 May 2023 - 12:15



Page 13/14

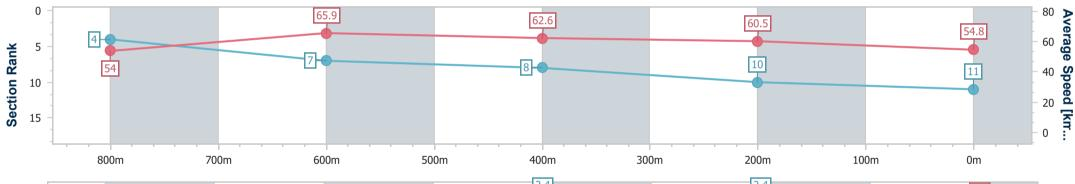
TRIPLESDATA

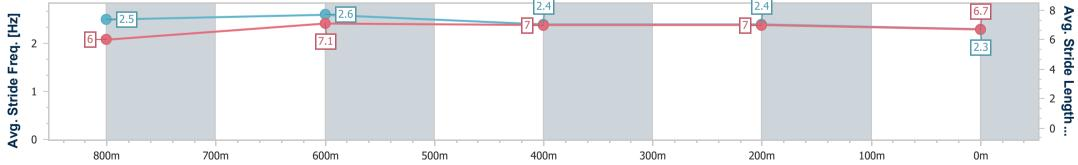
Track Rating: Soft 6, Weather: Overcast, Rail Position: +4m

data processed by

(71)

Section	Overall	800m	600m	400m	200m				
Section Times	1:01.25 [11] (0:13.36)	0:47.89 [4] (0:11.08)	0:36.81 [7] (0:11.77)	0:25.04 [8] (0:11.90)	0:13.14 [10] (0:13.14)				
Average Speed [km/h]	54.0	65.9	62.6	60.5	54.8				
Top Speed [km/h]	68.3	68.4	63.6	61.7	57.3				
Avg. Dist. to Rail [m]	7.9	4.0	3.7	5.2	4.9				
Avg. Stride Freq. [Hz]	2.5	2.6	2.4	2.4	2.3				
Avg. Stride Length [m]	6.0	7.1	7.0	7.0	6.7				





Report Created: Sun 14 May 2023 12:34 GMT+10

[] Ranking at each section and finish

-:--- No data available at this section

NA No data available

Horse/Jockey Name	Brusque
Final Rank	12
Fastest Section Time (Section)	0:11.05 (800m)
Top Speed [km/h] (Section)	67.5 (Overall)
Race State	Finished



Sunshine Coast QLD Professional

Race 3: ACCESS INSULATION SUNSHINE COAST QTIS Two-Year-Old Maiden Plate - 1000m 14 May 2023 - 12:15



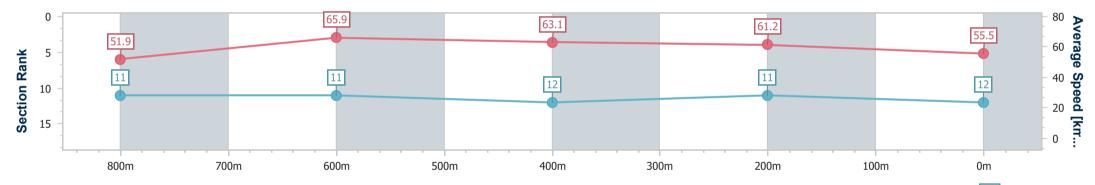
Page 14/14

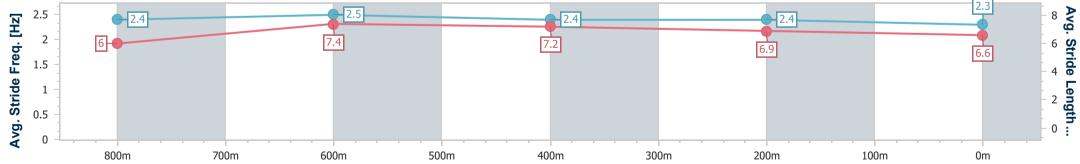
TRIPLESDATA

Track Rating: Soft 6, Weather: Overcast, Rail Position: +4m

data processed by

Section	Overall	800m	600m	400m	200m				
Section Times	1:01.27 [12] (0:13.89)	0:47.38 [11] (0:11.05)	0:36.33 [11] (0:11.58)	0:24.75 [12] (0:11.77)	0:12.98 [11] (0:12.98)				
Average Speed [km/h]	51.9	65.9	63.1	61.2	55.5				
Top Speed [km/h]	67.5	66.7	64.2	62.8	59.6				
Avg. Dist. to Rail [m]	9.0	3.5	2.4	5.7	7.6				
Avg. Stride Freq. [Hz]	2.4	2.5	2.4	2.4	2.3				
Avg. Stride Length [m]	6.0	7.4	7.2	6.9	6.6				





Report Created: Sun 14 May 2023 12:34 GMT+10

[] Ranking at each section and finish

-:--- No data available at this section

NA No data available