

## Race 6: MULLINS LAWYERS Class 1 Handicap - 1650m

31 May 2023 - 15:29



Track Rating: Good 4, Weather: Fine, Rail Position: +8.5m Entire Course

Section Field		5				Overall 1:39.85 (0:16.74)	1400m 1:23.11 (0:11.38)	1200m 1:11.73 (0:11.50)	1000m 1:00.23 (0:12.65)	800m 0:47.58 (0:12.57)	600m 0:35.01 (0:11.91)	400m 0:23.10 (0:11.29)	Last 600m 0:35.01	
Rank	TAB	B Horse/Jockey	Barrier	Top Speed [km/h]	Fastest Section									Distance Travelled [m]
1	1	BROOKHAVEN	7	65.3	0:11.24	1:39.85 [1]	1:22.81 [4]	1:11.28 [5]	0:59.82 [4]	0:47.31 [3]	0:34.80 [3]	0:23.05 [3]	0:34.80	
		Damien Thornton		400m	400m	(0:17.04)	(0:11.53)	(0:11.46)	(0:12.51)	(0:12.51)	(0:11.75)	(0:11.24)		
2	10	PURVEYOR	4	65.3	0:11.34	1:40.43 [2]	1:23.33 [5]	1:11.99 [4]	1:00.37 [5]	0:47.82 [5]	0:35.15 [5]	0:23.45 [4]	0:35.15	-7
		Michael Cahill		Overall	1400m	(0:17.10)	(0:11.34)	(0:11.62)	(0:12.55)	(0:12.67)	(0:11.70)	(0:11.42)		
3	7	COLLECTION POINT	6	65.5	0:11.25	1:40.49 [3]	1:23.07 [7]	1:11.59 [8]	1:00.05 [7]	0:47.57 [7]	0:35.10 [7]	0:23.41 [6]	0:35.10	+1
		Jake Bayliss		400m	400m	(0:17.42)	(0:11.48)	(0:11.54)	(0:12.48)	(0:12.47)	(0:11.69)	(0:11.25)		
4	3	CHAYSE 'N' ARTIE	5	66.8	0:11.21	1:40.60 [4]	1:23.03 [8]	1:11.82 [7]	1:00.16 [8]	0:47.65 [8]	0:35.06 [8]	0:23.28 [9]	0:35.06	-6
		Danny Peisley		Overall	1400m	(0:17.57)	(0:11.21)	(0:11.66)	(0:12.51)	(0:12.59)	(0:11.78)	(0:11.39)		
5	11	SURREEL	11	65.1	0:11.37	1:40.71 [5]	1:22.83 [9]	1:11.38 [10]	0:59.93 [10]	0:47.47 [10]	0:35.00 [10]	0:23.48 [8]	0:35.00	+1
		Corey Bayliss		600m	400m	(0:17.88)	(0:11.45)	(0:11.45)	(0:12.46)	(0:12.47)	(0:11.52)	(0:11.37)		
6	16	LAGO DI BRAIES	16	65.3	0:11.20	1:41.08 [6]	1:23.00 [10]	1:11.80 [9]	1:00.43 [9]	0:47.93 [9]	0:35.49 [9]	0:23.69 [10]	0:35.49	-5
		Samantha Collett		1400m	1400m	(0:18.08)	(0:11.20)	(0:11.37)	(0:12.50)	(0:12.44)	(0:11.80)	(0:11.72)		
7	5	SARDEGNA	3	66.3	0:11.41	1:41.11 [7]	1:23.91 [6]	1:12.50 [6]	1:00.96 [6]	0:48.37 [6]	0:35.73 [6]	0:23.89 [7]	0:35.73	-7
		James Orman		Overall	1400m	(0:17.20)	(0:11.41)	(0:11.54)	(0:12.59)	(0:12.64)	(0:11.84)	(0:11.66)		
8	6	VEANDECHANCE	1	66.1	0:11.38	1:41.15 [8]	1:24.41 [2]	1:13.03 [1]	1:01.33 [2]	0:48.67 [2]	0:36.02 [4]	0:24.13 [5]	0:36.02	-6
		Andrew Mallyon		Overall	1400m	(0:16.74)	(0:11.38)	(0:11.70)	(0:12.66)	(0:12.65)	(0:11.89)	(0:11.56)		
9	8	BRAVE BOY	10	66.5	0:11.40	1:41.50 [9]	1:24.58 [3]	1:13.18 [3]	1:01.60 [3]	0:48.94 [4]	0:36.51 [2]	0:24.75 [1]	0:36.51	-1
		Justin Huxtable		1400m	1400m	(0:16.92)	(0:11.40)	(0:11.58)	(0:12.66)	(0:12.43)	(0:11.76)	(0:11.66)		
10	2	SORGENTE	8	65.6	0:11.43	1:48.35 [10]	1:31.61 [1]	1:20.16 [2]	1:08.73 [1]	0:56.08 [1]	0:43.51 [1]	0:31.57 [2]	0:43.51	-6
		Ryan Wiggins		Overall	1200m	(0:16.74)	(0:11.45)	(0:11.43)	(0:12.65)	(0:12.57)	(0:11.94)	(0:12.82)		

Scratched: Murrajong Road (#9), Jane His Wife (#12), Yukanuma (#14), Luz Long (#15), Classique Gal (#13), Enunciation (#4)

DNT

Report Created: Wed 31 May 2023 16:12 GMT+10 (Note: Timing is based on position data)

[] Ranking at each section and finish No data available at this section

No data available NA

SCN Saddle cloth number DNF Did not finish Did not track

Page 1/12



## Race 6: MULLINS LAWYERS Class 1 Handicap - 1650m





Track Rating: Good 4, Weather: Fine, Rail Position: +8.5m Entire Course

Section	200m	Last 600m
Field Times	0:11.81	0:35.01
	(0:11.81)	

						(0111101)			
Rank	TAB	B Horse/Jockey	Barrier	Top Speed [km/h]	Fastest Section		Margin		Distance Travelled [m]
1	1	BROOKHAVEN	7	65.3	0:11.24	0:11.81 [1]	1:39.85	0:34.80	
		Damien Thornton		400m	400m	(0:11.81)			
2	10	PURVEYOR	4	65.3	0:11.34	0:12.03 [3]	3.4L	0:35.15	-7
		Michael Cahill		Overall	1400m	(0:12.03)			
3	7	COLLECTION POINT	6	65.5	0:11.25	0:12.16 [2]	3.74L	0:35.10	+1
		Jake Bayliss		400m	400m	(0:12.16)			
4	3	CHAYSE 'N' ARTIE	5	66.8	0:11.21	0:11.89 [7]	4.38L	0:35.06	-6
		Danny Peisley		Overall	1400m	(0:11.89)			
5	11	SURREEL	11	65.1	0:11.37	0:12.11 [6]	5.06L	0:35.00	+1
		Corey Bayliss		600m	400m	(0:12.11)			
6	16	LAGO DI BRAIES	16	65.3	0:11.20	0:11.97 [9]	7.23L	0:35.49	-5
		Samantha Collett		1400m	1400m	(0:11.97)			
7	5	SARDEGNA	3	66.3	0:11.41	0:12.23 [8]	7.41L	0:35.73	-7
		James Orman		Overall	1400m	(0:12.23)			
8	6	VEANDECHANCE	1	66.1	0:11.38	0:12.57 [5]	7.66L	0:36.02	-6
		Andrew Mallyon		Overall	1400m	(0:12.57)			
9	8	BRAVE BOY	10	66.5	0:11.40	0:13.09 [4]	9.68L	0:36.51	-1
		Justin Huxtable		1400m	1400m	(0:13.09)			
10	2	SORGENTE	8	65.6	0:11.43	0:18.75 [10]	50.01L	0:43.51	-6
		Ryan Wiggins		Overall	1200m	(0:18.75)			

Scratched: Murrajong Road (#9), Jane His Wife (#12), Yukanuma (#14), Luz Long (#15), Classique Gal (#13), Enunciation (#4)

Report Created: Wed 31 May 2023 16:12 GMT+10 (Note: Timing is based on position data)

[] Ranking at each section and finish .:-..- No data available at this section

NA No data available

SCN Saddle cloth number
DNF Did not finish
DNT Did not track



Page 2/12



Horse/Jockey Name	Brookhaven
Final Rank	1
Fastest Section Time (Section)	0:11.24 (400m)
Top Speed [km/h] (Section)	65.3 (400m)
Race State	Finished



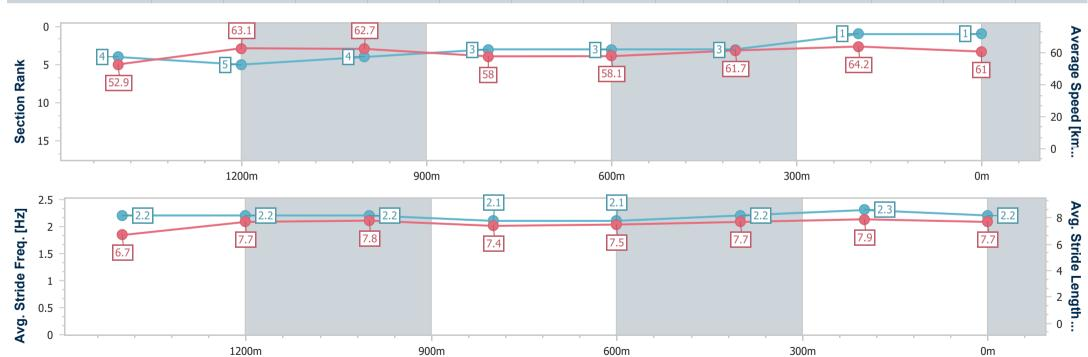
Race 6: MULLINS LAWYERS Class 1 Handicap - 1650m

31 May 2023 - 15:29

BRISBANE

Track Rating: Good 4, Weather: Fine, Rail Position: +8.5m Entire  $\begin{tabular}{c} \hline R\ A\ C\ I\ N\ G\ C\ L\ U\ B \end{tabular}$  Course

Section	Overall	1400m	1200m	1000m	800m	600m	400m	200m		
Section Times	1:39.85 [1] (0:17.04)	1:22.81 [4] (0:11.53)	1:11.28 [5] (0:11.46)	0:59.82 [4] (0:12.51)	0:47.31 [3] (0:12.51)	0:34.80 [3] (0:11.75)	0:23.05 [3] (0:11.24)	0:11.81 [1] (0:11.81)		
Average Speed [km/h]	52.9	63.1	62.7	58.0	58.1	61.7	64.2	61.0		
Top Speed [km/h]	65.0	64.9	64.2	61.1	59.7	62.3	65.3	64.2		
Avg. Dist. to Rail [m]	2.3	1.6	2.4	2.6	2.1	1.0	2.1	3.8		
Avg. Stride Freq. [Hz]	2.2	2.2	2.2	2.1	2.1	2.2	2.3	2.2		
Avg. Stride Length [m]	6.7	7.7	7.8	7.4	7.5	7.7	7.9	7.7		



Report Created: Wed 31 May 2023 16:12 GMT+10

[] Ranking at each section and finish

-:--- No data available at this section

NA No data available



Page 3/12



Horse/Jockey Name	Purveyor
Final Rank	2
Fastest Section Time (Section)	0:11.34 (1400m)
Top Speed [km/h] (Section)	65.3 (Overall)
Race State	Finished



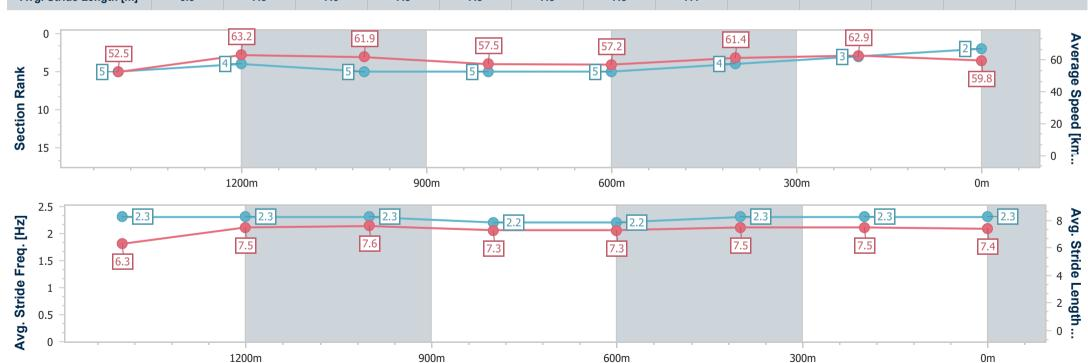
Race 6: MULLINS LAWYERS Class 1 Handicap - 1650m

31 May 2023 - 15:29

BRISBANE

Track Rating: Good 4, Weather: Fine, Rail Position: +8.5m Entire  $\begin{tabular}{c} \hline R\ A\ C\ I\ N\ G\ C\ L\ U\ B \end{tabular}$  Course

Section	Overall	1400m	1200m	1000m	800m	600m	400m	200m			
Section Times	1:40.43 [2] (0:17.10)	1:23.33 [5] (0:11.34)	1:11.99 [4] (0:11.62)	1:00.37 [5] (0:12.55)	0:47.82 [5] (0:12.67)	0:35.15 [5] (0:11.70)	0:23.45 [4] (0:11.42)	0:12.03 [3] (0:12.03)			
Average Speed [km/h]	52.5	63.2	61.9	57.5	57.2	61.4	62.9	59.8			
Top Speed [km/h]	65.3	64.8	63.5	60.3	58.7	62.6	64.4	63.6			
Avg. Dist. to Rail [m]	0.6	1.1	0.6	1.1	1.4	0.7	0.8	1.8			
Avg. Stride Freq. [Hz]	2.3	2.3	2.3	2.2	2.2	2.3	2.3	2.3			
Avg. Stride Length [m]	6.3	7.5	7.6	7.3	7.3	7.5	7.5	7.4			



Report Created: Wed 31 May 2023 16:12 GMT+10

[] Ranking at each section and finish

-:--- No data available at this section

NA No data available



Page 4/12



Horse/Jockey Name	Collection Point
Final Rank	3
Fastest Section Time (Section)	0:11.25 (400m)
Top Speed [km/h] (Section)	65.5 (400m)
Race State	Finished



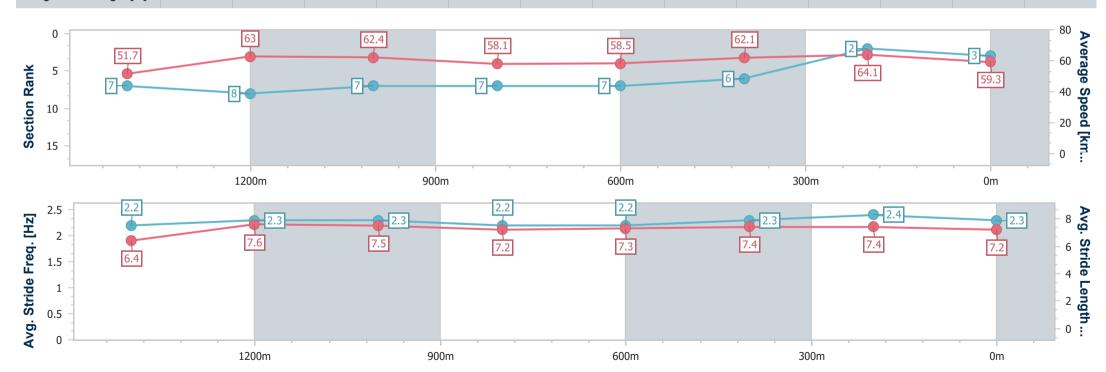
Race 6: MULLINS LAWYERS Class 1 Handicap - 1650m



31 May 2023 - 15:29

Track Rating: Good 4, Weather: Fine, Rail Position: +8.5m Entire  $\begin{tabular}{c} \hline R\ A\ C\ I\ N\ G\ C\ L\ U\ B \end{tabular}$  Course

Section	Overall	1400m	1200m	1000m	800m	600m	400m	200m			
Section Times	1:40.49 [3] (0:17.42)	1:23.07 [7] (0:11.48)	1:11.59 [8] (0:11.54)	1:00.05 [7] (0:12.48)	0:47.57 [7] (0:12.47)	0:35.10 [7] (0:11.69)	0:23.41 [6] (0:11.25)	0:12.16 [2] (0:12.16)			
Average Speed [km/h]	51.7	63.0	62.4	58.1	58.5	62.1	64.1	59.3			
Top Speed [km/h]	64.1	63.9	63.2	60.9	60.1	63.7	65.5	61.2			
Avg. Dist. to Rail [m]	1.8	1.2	2.3	2.4	2.4	1.4	2.6	3.9			
Avg. Stride Freq. [Hz]	2.2	2.3	2.3	2.2	2.2	2.3	2.4	2.3			
Avg. Stride Length [m]	6.4	7.6	7.5	7.2	7.3	7.4	7.4	7.2			



Report Created: Wed 31 May 2023 16:12 GMT+10

[] Ranking at each section and finish

-:--- No data available at this section

NA No data available



Page 5/12



Horse/Jockey Name	Chayse 'N' Artie
Final Rank	4
Fastest Section Time (Section)	0:11.21 (1400m)
Top Speed [km/h] (Section)	66.8 (Overall)
Race State	Finished



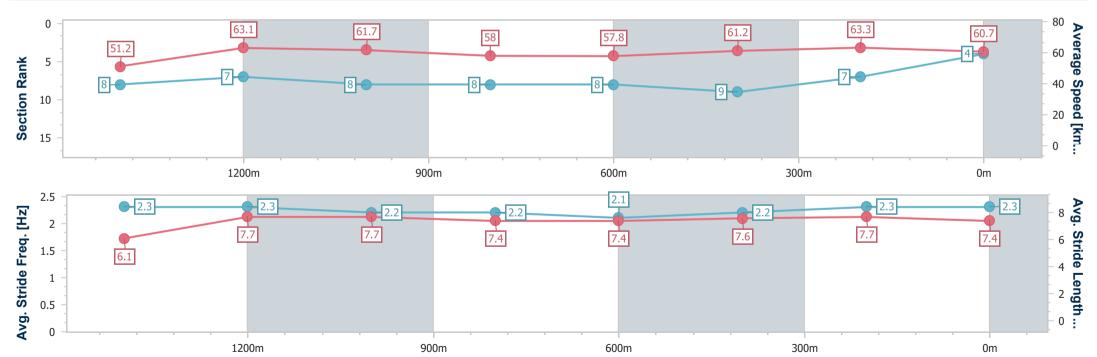
Race 6: MULLINS LAWYERS Class 1 Handicap - 1650m



31 May 2023 - 15:29

Track Rating: Good 4, Weather: Fine, Rail Position: +8.5m Entire  $\begin{tabular}{c} \hline R\ A\ C\ I\ N\ G\ C\ L\ U\ B \end{tabular}$  Course

Section	Overall	1400m	1200m	1000m	800m	600m	400m	200m			
Section Times	1:40.60 [4] (0:17.57)	1:23.03 [8] (0:11.21)	1:11.82 [7] (0:11.66)	1:00.16 [8] (0:12.51)	0:47.65 [8] (0:12.59)	0:35.06 [8] (0:11.78)	0:23.28 [9] (0:11.39)	0:11.89 [7] (0:11.89)			
Average Speed [km/h]	51.2	63.1	61.7	58.0	57.8	61.2	63.3	60.7			
Top Speed [km/h]	66.8	65.5	63.3	60.5	58.7	63.6	64.7	62.6			
Avg. Dist. to Rail [m]	1.3	2.8	0.5	2.0	1.7	0.3	2.7	3.5			
Avg. Stride Freq. [Hz]	2.3	2.3	2.2	2.2	2.1	2.2	2.3	2.3			
Avg. Stride Length [m]	6.1	7.7	7.7	7.4	7.4	7.6	7.7	7.4			



Report Created: Wed 31 May 2023 16:12 GMT+10

[] Ranking at each section and finish

-:--- No data available at this section

NA No data available



Page 6/12



Horse/Jockey Name	Surreel
Final Rank	5
Fastest Section Time (Section)	0:11.37 (400m)
Top Speed [km/h] (Section)	65.1 (600m)
Race State	Finished



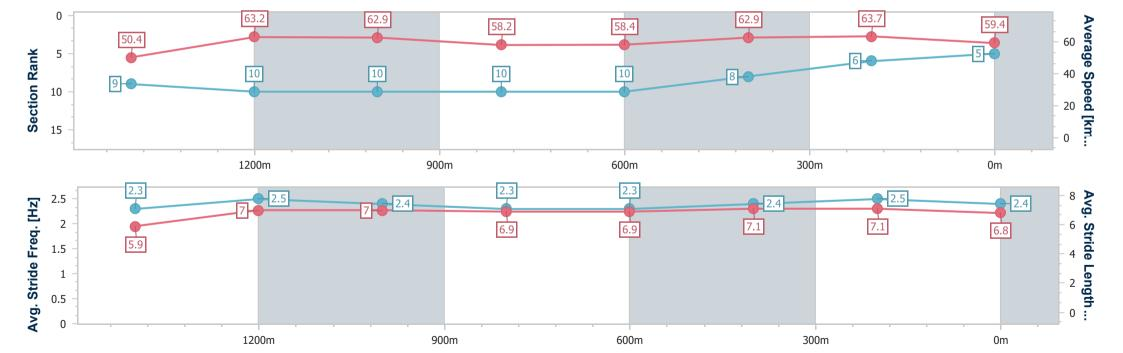
Race 6: MULLINS LAWYERS Class 1 Handicap - 1650m

31 May 2023 - 15:29

BRISBANE

Track Rating: Good 4, Weather: Fine, Rail Position: +8.5m Entire  $\ \overline{R\ A\ C\ I\ N\ G\ C\ L\ U\ B}$  Course

Section	Overall	1400m	1200m	1000m	800m	600m	400m	200m			
Section Times	1:40.71 [5] (0:17.88)	1:22.83 [9] (0:11.45)	1:11.38 [10] (0:11.45)	0:59.93 [10] (0:12.46)	0:47.47 [10] (0:12.47)	0:35.00 [10] (0:11.52)	0:23.48 [8] (0:11.37)	0:12.11 [6] (0:12.11)			
Average Speed [km/h]	50.4	63.2	62.9	58.2	58.4	62.9	63.7	59.4			
Top Speed [km/h]	63.8	64.2	64.4	61.7	60.7	65.1	65.0	63.0			
Avg. Dist. to Rail [m]	2.1	0.8	2.2	2.5	2.1	1.4	4.4	5.0			
Avg. Stride Freq. [Hz]	2.3	2.5	2.4	2.3	2.3	2.4	2.5	2.4			
Avg. Stride Length [m]	5.9	7.0	7.0	6.9	6.9	7.1	7.1	6.8			



Report Created: Wed 31 May 2023 16:12 GMT+10

[] Ranking at each section and finish

-:--- No data available at this section

NA No data available



Page 7/12



# Horse/Jockey Name Lago Di Braies Final Rank 6 Fastest Section Time (Section) 0:11.20 (1400m) Top Speed [km/h] (Section) 65.3 (1400m) Race State Finished



## Doomben QLD Professional

E0m

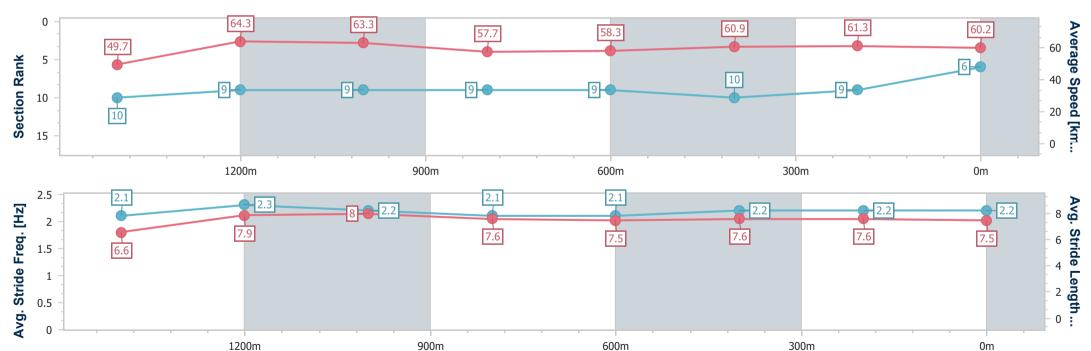
Race 6: MULLINS LAWYERS Class 1 Handicap - 1650m

31 May 2023 - 15:29

BRISBANE

Track Rating: Good 4, Weather: Fine, Rail Position: +8.5m Entire RACING CLUB

Section	Overall	1400m	1200m	1000m	800m	600m	400m	200m			
Section Times	1:41.08 [6] (0:18.08)	1:23.00 [10] (0:11.20)	1:11.80 [9] (0:11.37)	1:00.43 [9] (0:12.50)	0:47.93 [9] (0:12.44)	0:35.49 [9] (0:11.80)	0:23.69 [10] (0:11.72)	0:11.97 [9] (0:11.97)			
Average Speed [km/h]	49.7	64.3	63.3	57.7	58.3	60.9	61.3	60.2			
Top Speed [km/h]	64.6	65.3	65.0	61.1	59.5	61.9	62.0	61.5			
Avg. Dist. to Rail [m]	2.6	0.4	0.4	1.0	1.3	0.7	1.5	4.5			
Avg. Stride Freq. [Hz]	2.1	2.3	2.2	2.1	2.1	2.2	2.2	2.2			
Avg. Stride Length [m]	6.6	7.9	8.0	7.6	7.5	7.6	7.6	7.5			



Report Created: Wed 31 May 2023 16:12 GMT+10

[] Ranking at each section and finish

-:--- No data available at this section

NA No data available



Page 8/12



Horse/Jockey Name	Sardegna
Final Rank	7
Fastest Section Time (Section)	0:11.41 (1400m)
Top Speed [km/h] (Section)	66.3 (Overall)
Race State	Finished



0m

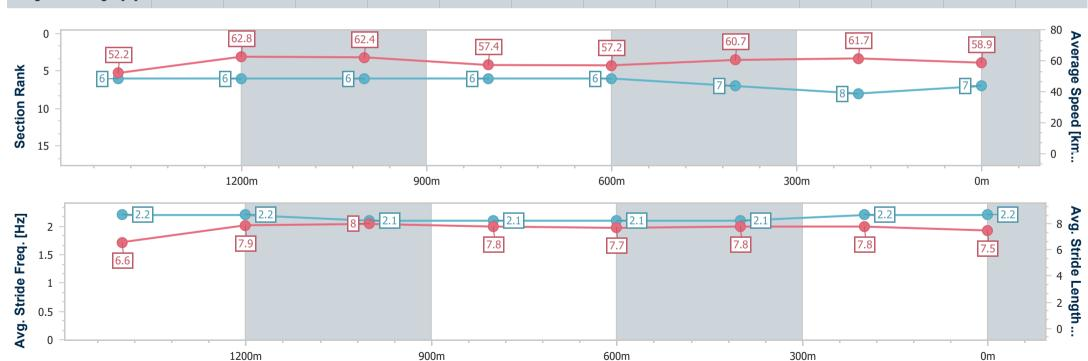
Race 6: MULLINS LAWYERS Class 1 Handicap - 1650m

31 May 2023 - 15:29

BRISBANE

Track Rating: Good 4, Weather: Fine, Rail Position: +8.5m Entire  $\begin{tabular}{c} \hline R\ A\ C\ I\ N\ G\ C\ L\ U\ B \end{tabular}$  Course

Section	Overall	1400m	1200m	1000m	800m	600m	400m	200m			
Section Times	1:41.11 [7] (0:17.20)	1:23.91 [6] (0:11.41)	1:12.50 [6] (0:11.54)	1:00.96 [6] (0:12.59)	0:48.37 [6] (0:12.64)	0:35.73 [6] (0:11.84)	0:23.89 [7] (0:11.66)	0:12.23 [8] (0:12.23)			
Average Speed [km/h]	52.2	62.8	62.4	57.4	57.2	60.7	61.7	58.9			
Top Speed [km/h]	66.3	64.9	64.2	60.1	59.2	61.6	63.1	60.8			
Avg. Dist. to Rail [m]	1.6	1.2	1.5	1.3	0.8	0.6	1.3	2.7			
Avg. Stride Freq. [Hz]	2.2	2.2	2.1	2.1	2.1	2.1	2.2	2.2			
Avg. Stride Length [m]	6.6	7.9	8.0	7.8	7.7	7.8	7.8	7.5			



Report Created: Wed 31 May 2023 16:12 GMT+10

[] Ranking at each section and finish

-:--.- No data available at this section

NA

No data available at this se No data available



Page 9/12



# Horse/Jockey Name Final Rank Fastest Section Time (Section) Top Speed [km/h] (Section) Race State Veandechance 8 0:11.38 (1400m) 66.1 (Overall) Finished



## Doomben QLD Professional

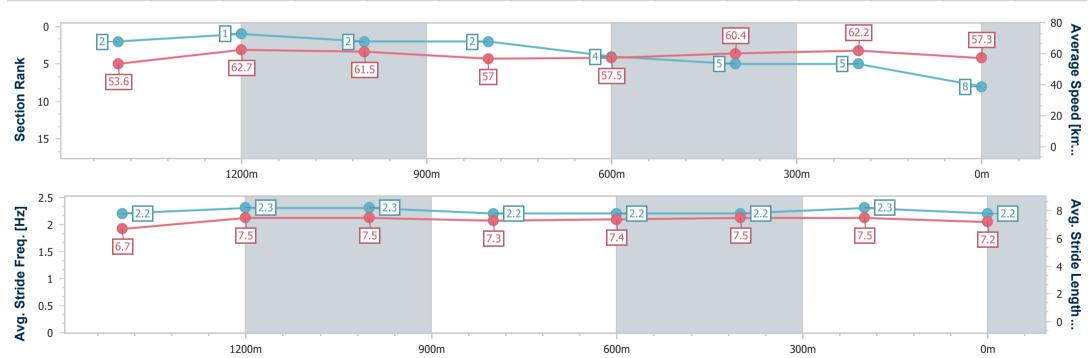
Race 6: MULLINS LAWYERS Class 1 Handicap - 1650m

31 May 2023 - 15:29

BRISBANE

Track Rating: Good 4, Weather: Fine, Rail Position: +8.5m Entire RACING CLUB
Course

Section	Overall	1400m	1200m	1000m	800m	600m	400m	200m			
Section Times	1:41.15 [8] (0:16.74)	1:24.41 [2] (0:11.38)	1:13.03 [1] (0:11.70)	1:01.33 [2] (0:12.66)	0:48.67 [2] (0:12.65)	0:36.02 [4] (0:11.89)	0:24.13 [5] (0:11.56)	0:12.57 [5] (0:12.57)			
Average Speed [km/h]	53.6	62.7	61.5	57.0	57.5	60.4	62.2	57.3			
Top Speed [km/h]	66.1	63.9	63.4	59.9	59.4	61.5	63.4	61.1			
Avg. Dist. to Rail [m]	2.0	1.3	0.7	0.9	1.8	0.7	0.8	0.7			
Avg. Stride Freq. [Hz]	2.2	2.3	2.3	2.2	2.2	2.2	2.3	2.2			
Avg. Stride Length [m]	6.7	7.5	7.5	7.3	7.4	7.5	7.5	7.2			



Report Created: Wed 31 May 2023 16:12 GMT+10

[] Ranking at each section and finish

-:--- No data available at this section

NA No data available



Page 10/12



# Horse/Jockey Name Final Rank 9 Fastest Section Time (Section) Top Speed [km/h] (Section) Race State Brave Boy 0:11.40 (1400m) 66.5 (1400m) Finished



### Doomben QLD Professional

Race 6: MULLINS LAWYERS Class 1 Handicap - 1650m

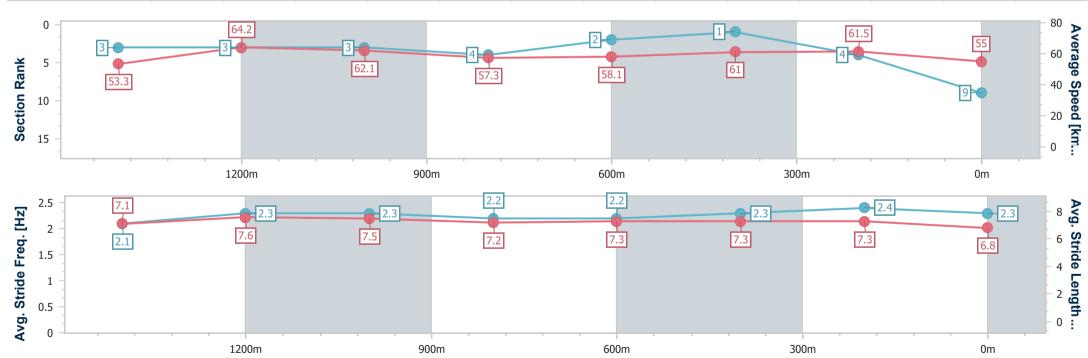


31 May 2023 - 15:29

BRISBANE RACING CLUB

Track Rating: Good 4, Weather: Fine, Rail Position: +8.5m Entire RACING CLUB
Course

Section	Overall	1400m	1200m	1000m	800m	600m	400m	200m			
Section Times	1:41.50 [9] (0:16.92)	1:24.58 [3] (0:11.40)	1:13.18 [3] (0:11.58)	1:01.60 [3] (0:12.66)	0:48.94 [4] (0:12.43)	0:36.51 [2] (0:11.76)	0:24.75 [1] (0:11.66)	0:13.09 [4] (0:13.09)			
Average Speed [km/h]	53.3	64.2	62.1	57.3	58.1	61.0	61.5	55.0			
Top Speed [km/h]	65.7	66.5	65.2	58.6	59.9	61.8	63.3	59.8			
Avg. Dist. to Rail [m]	4.2	3.0	2.9	2.0	1.2	0.9	1.0	0.6			
Avg. Stride Freq. [Hz]	2.1	2.3	2.3	2.2	2.2	2.3	2.4	2.3			
Avg. Stride Length [m]	7.1	7.6	7.5	7.2	7.3	7.3	7.3	6.8			



Report Created: Wed 31 May 2023 16:12 GMT+10

[] Ranking at each section and finish

-:--- No data available at this section

NA No data available



Page 11/12



Horse/Jockey Name	Sorgente
Final Rank	10
Fastest Section Time (Section)	0:11.43 (1200m)
Top Speed [km/h] (Section)	65.6 (Overall)
Race State	Finished



F0---

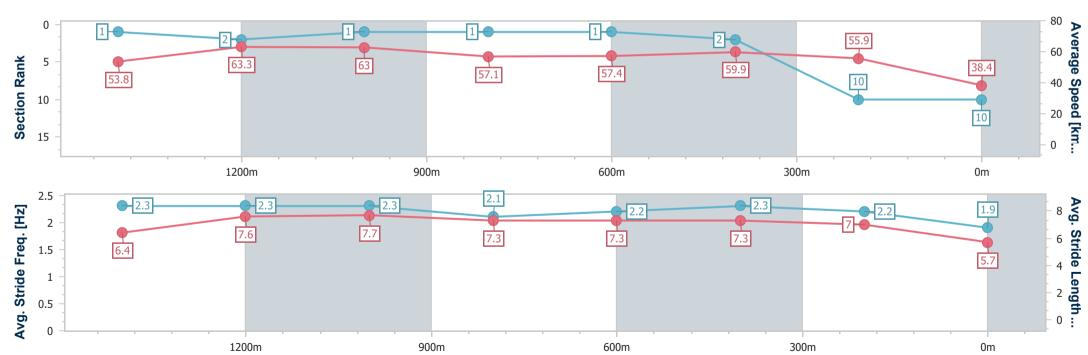
Race 6: MULLINS LAWYERS Class 1 Handicap - 1650m

31 May 2023 - 15:29

BRISBANE

Track Rating: Good 4, Weather: Fine, Rail Position: +8.5m Entire  $\ \overline{R\ A\ C\ I\ N\ G\ C\ L\ U\ B}$  Course

Section	Overall	1400m	1200m	1000m	800m	600m	400m	200m			
Section Times	1:48.35 [10] (0:16.74)	1:31.61 [1] (0:11.45)	1:20.16 [2] (0:11.43)	1:08.73 [1] (0:12.65)	0:56.08 [1] (0:12.57)	0:43.51 [1] (0:11.94)	0:31.57 [2] (0:12.82)	0:18.75 [10] (0:18.75)			
Average Speed [km/h]	53.8	63.3	63.0	57.1	57.4	59.9	55.9	38.4			
Top Speed [km/h]	65.6	65.0	64.6	59.5	59.8	60.9	58.9	50.3			
Avg. Dist. to Rail [m]	2.1	1.0	1.9	1.2	0.6	1.2	1.2	0.9			
Avg. Stride Freq. [Hz]	2.3	2.3	2.3	2.1	2.2	2.3	2.2	1.9			
Avg. Stride Length [m]	6.4	7.6	7.7	7.3	7.3	7.3	7.0	5.7			



Report Created: Wed 31 May 2023 16:12 GMT+10

[] Ranking at each section and finish

-:--- No data available at this section

NA No data available



Page 12/12