

Race 2: 24/7 Agents QTIS Three-Year-Old Maiden Handicap - 1000m



02 June 2023 - 14:57

Track Rating: Good 4, Weather: Fine, Rail Position: True

Sectio Field 1		S				Overall 0:58.74 (0:13.19)	800m 0:45.55 (0:10.91)	600m 0:34.64 (0:11.33)	400m 0:23.31 (0:11.32)	200m 0:11.99 (0:11.99)		Last 600m 0:34.64	
Rank	TAB	B Horse/Jockey	Barrier	Top Speed [km/h]	Fastest Section						Margin		Distance Travelled [m]
1	5	KINTAMANI	2	66.9	0:10.96	0:58.74 [1]	0:45.45 [3]	0:34.49 [3]	0:23.13 [4]	0:11.99 [1]	0:58.74	0:34.49	
		Tahlia Fenlon		800m	800m	(0:13.29)	(0:10.96)	(0:11.36)	(0:11.14)	(0:11.99)			
2	4	CURRY LEGEND	4	69.0	0:10.86	0:58.90 [2]	0:45.66 [2]	0:34.80 [1]	0:23.47 [1]	0:12.14 [2]	0.8L	0:34.80	+2
		Luke Tarrant		800m	800m	(0:13.24)	(0:10.86)	(0:11.33)	(0:11.33)	(0:12.14)			
3	3	BOOM KING	3	66.9	0:11.10	0:58.92 [3]	0:45.48 [5]	0:34.32 [8]	0:22.95 [7]	0:11.85 [7]	0.9L	0:34.32	+1
		Bailey Wheeler		800m	400m	(0:13.44)	(0:11.16)	(0:11.37)	(0:11.10)	(0:11.85)			
4	1	CANNON HILL	1	67.1	0:11.07	0:59.03 [4]	0:45.57 [7]	0:34.50 [7]	0:23.16 [6]	0:12.04 [6]	1.4L	0:34.50	+2
		Larry Cassidy		Overall	800m	(0:13.46)	(0:11.07)	(0:11.34)	(0:11.12)	(0:12.04)			
5	7	THAT'S ALL GOOD	7	67.6	0:10.89	0:59.07 [5]	0:45.58 [8]	0:34.69 [5]	0:23.41 [5]	0:12.15 [4]	1.6L	0:34.69	+4
		Nikita Beriman		800m	800m	(0:13.49)	(0:10.89)	(0:11.28)	(0:11.26)	(0:12.15)			
6	6	MISS ZERMATT	6	68.2	0:11.02	0:59.12 [6]	0:45.93 [1]	0:34.91 [2]	0:23.61 [2]	0:12.32 [3]	1.8L	0:34.91	+6
		Montana Philpot		800m	800m	(0:13.19)	(0:11.02)	(0:11.30)	(0:11.29)	(0:12.32)			
7	2	PUZZLE DESIGNER	8	68.4	0:10.85	0:59.48 [7]	0:46.08 [4]	0:35.23 [4]	0:23.87 [3]	0:12.56 [5]	3.8L	0:35.23	+8
		Dale Smith		800m	800m	(0:13.40)	(0:10.85)	(0:11.36)	(0:11.31)	(0:12.56)			
8	8	STANAGE BAY	5	67.5	0:11.04	1:00.11 [8]	0:46.66 [6]	0:35.62 [6]	0:24.10 [8]	0:12.48 [8]	7.3L	0:35.62	+6
		Mark Du Plessis		800m	800m	(0:13.45)	(0:11.04)	(0:11.52)	(0:11.62)	(0:12.48)			

Report Created: Fri 2 June 2023 15:13 GMT+10

[] Ranking at each section and finish .:-..- No data available at this section

No data available

NA

SCN Saddle cloth number
DNF Did not finish
DNT Did not track

(Note: Timing is based on position data)





Horse/Jockey Name	Kintamani
Final Rank	1
Fastest Section Time (Section)	0:10.96 (800m)
Top Speed [km/h] (Section)	66.9 (800m)
Race State	Finished



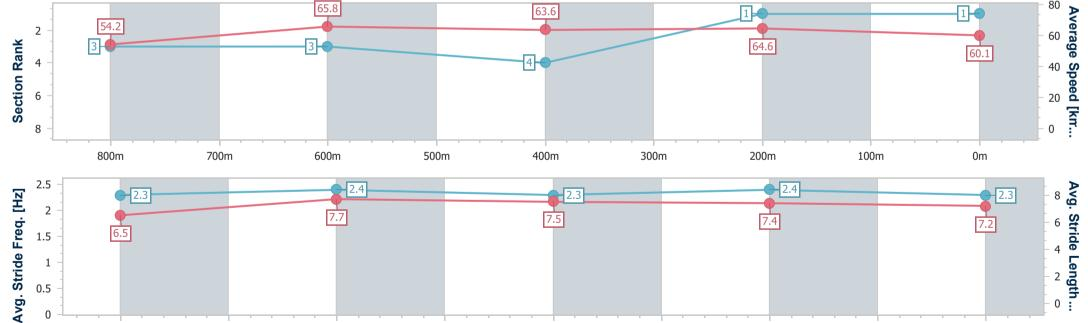
Race 2: 24/7 Agents QTIS Three-Year-Old Maiden Handicap - 1000m



02 June 2023 - 14:57

Track Rating: Good 4, Weather: Fine, Rail Position: True

Section	Overall	800m	600m	400m	200m				
Section Times	0:58.74 [1] (0:13.29)	0:45.45 [3] (0:10.96)	0:34.49 [3] (0:11.36)	0:23.13 [4] (0:11.14)	0:11.99 [1] (0:11.99)				
Average Speed [km/h]	54.2	65.8	63.6	64.6	60.1				
Top Speed [km/h]	66.9	66.9	64.7	66.4	63.6				
Avg. Dist. to Rail [m]	3.7	0.9	0.3	0.7	1.3				
Avg. Stride Freq. [Hz]	2.3	2.4	2.3	2.4	2.3				
Avg. Stride Length [m]	6.5	7.7	7.5	7.4	7.2				



400m

300m

200m

Report Created: Fri 2 June 2023 15:13 GMT+10

800m

700m

600m

500m

[] Ranking at each section and finish

-:--- No data available at this section

NA No data available



0m

100m



Horse/Jockey Name	Curry Legend
Final Rank	2
Fastest Section Time (Section)	0:10.86 (800m)
Top Speed [km/h] (Section)	69.0 (800m)
Race State	Finished



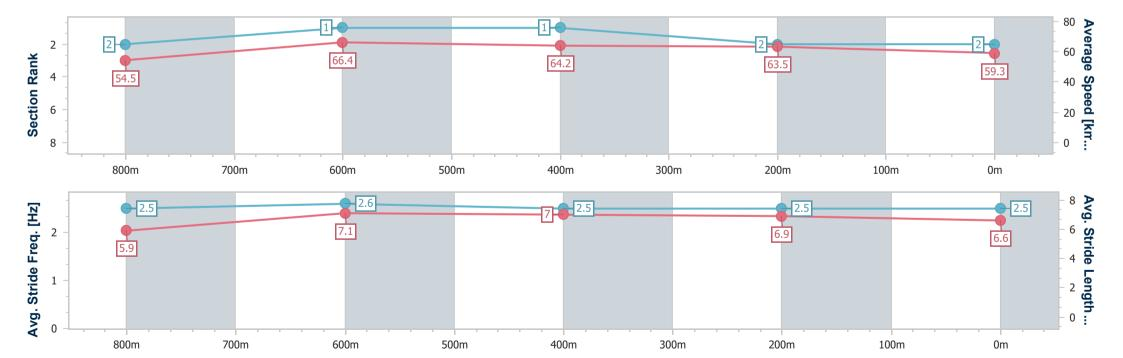
Race 2: 24/7 Agents QTIS Three-Year-Old Maiden Handicap - 1000m



02 June 2023 - 14:57

Track Rating: Good 4, Weather: Fine, Rail Position: True

Section	Overall	800m	600m	400m	200m
Section Times	0:58.90 [2] (0:13.24)	0:45.66 [2] (0:10.86)	0:34.80 [1] (0:11.33)	0:23.47 [1] (0:11.33)	0:12.14 [2] (0:12.14)
Average Speed [km/h]	54.5	66.4	64.2	63.5	59.3
Top Speed [km/h]	68.8	69.0	64.9	65.8	62.1
Avg. Dist. to Rail [m]	5.3	1.3	1.5	3.6	3.2
Avg. Stride Freq. [Hz]	2.5	2.6	2.5	2.5	2.5
Avg. Stride Length [m]	5.9	7.1	7.0	6.9	6.6



Report Created: Fri 2 June 2023 15:13 GMT+10

[] Ranking at each section and finish

-:--- No data available at this section

NA No data available



Page 3/9



Horse/Jockey Name	Boom King
Final Rank	3
Fastest Section Time (Section)	0:11.10 (400m)
Top Speed [km/h] (Section)	66.9 (800m)
Race State	Finished

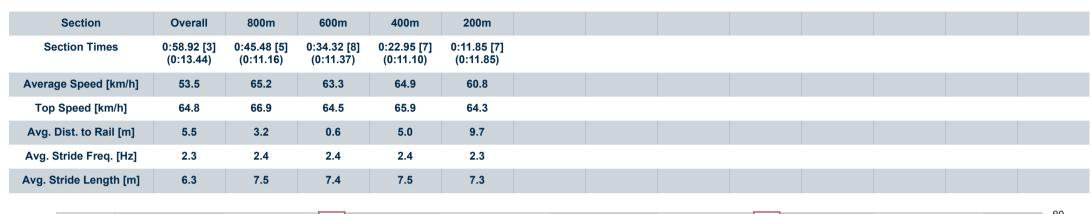


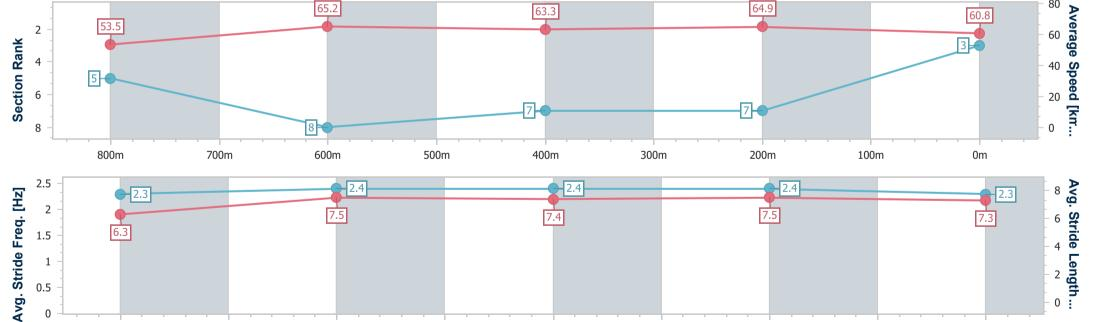
Race 2: 24/7 Agents QTIS Three-Year-Old Maiden Handicap - 1000m



02 June 2023 - 14:57

Track Rating: Good 4, Weather: Fine, Rail Position: True





400m

300m

200m

Report Created: Fri 2 June 2023 15:13 GMT+10

700m

600m

500m

800m

[] Ranking at each section and finish

-:--.- No data available at this section

NA No data available



0m

100m



Horse/Jockey Name	Cannon Hill
Final Rank	4
Fastest Section Time (Section)	0:11.07 (800m)
Top Speed [km/h] (Section)	67.1 (Overall)
Pace State	Finished



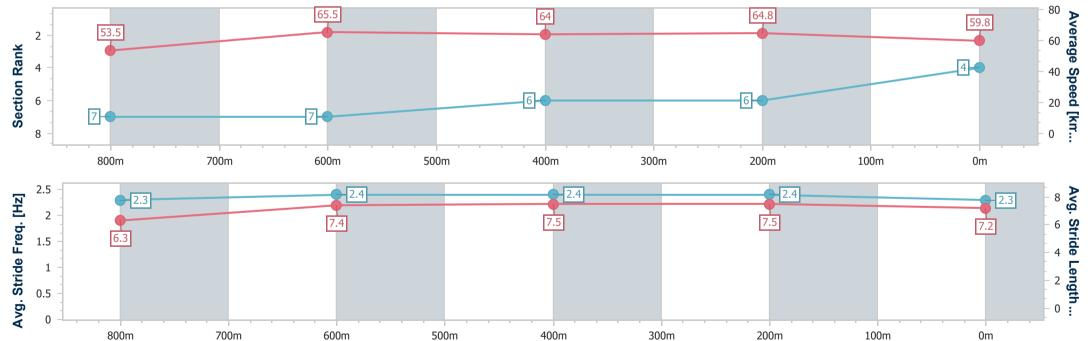
Race 2: 24/7 Agents QTIS Three-Year-Old Maiden Handicap -1000m



02 June 2023 - 14:57

Track Rating: Good 4, Weather: Fine, Rail Position: True

		800m	600m	400m	200m				
Section Times	0:59.03 [4] (0:13.46)	0:45.57 [7] (0:11.07)	0:34.50 [7] (0:11.34)	0:23.16 [6] (0:11.12)	0:12.04 [6] (0:12.04)				
Average Speed [km/h]	53.5	65.5	64.0	64.8	59.8				
Top Speed [km/h]	67.1	66.7	65.2	65.8	63.7				
Avg. Dist. to Rail [m]	3.4	2.0	1.5	4.3	5.2				
Avg. Stride Freq. [Hz]	2.3	2.4	2.4	2.4	2.3				
vg. Stride Length [m]	6.3	7.4	7.5	7.5	7.2				



Report Created: Fri 2 June 2023 15:13 GMT+10

800m

[] Ranking at each section and finish

No data available at this section -:----

No data available NA



Page 5/9



Horse/Jockey Name	That's All Good
Final Rank	5
Fastest Section Time (Section)	0:10.89 (800m)
Top Speed [km/h] (Section)	67.6 (800m)
Race State	Finished



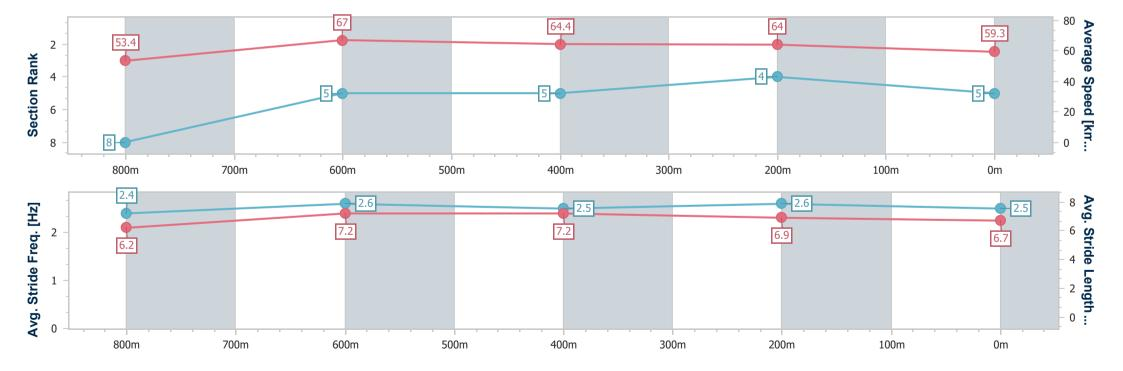
Race 2: 24/7 Agents QTIS Three-Year-Old Maiden Handicap - 1000m



02 June 2023 - 14:57

Track Rating: Good 4, Weather: Fine, Rail Position: True

Section	Overall	800m	600m	400m	200m
Section Times	0:59.07 [5] (0:13.49)	0:45.58 [8] (0:10.89)	0:34.69 [5] (0:11.28)	0:23.41 [5] (0:11.26)	0:12.15 [4] (0:12.15)
Average Speed [km/h]	53.4	67.0	64.4	64.0	59.3
Top Speed [km/h]	67.1	67.6	66.5	65.6	62.8
Avg. Dist. to Rail [m]	8.2	4.0	1.5	4.8	8.0
Avg. Stride Freq. [Hz]	2.4	2.6	2.5	2.6	2.5
Avg. Stride Length [m]	6.2	7.2	7.2	6.9	6.7



Report Created: Fri 2 June 2023 15:13 GMT+10

[] Ranking at each section and finish

-:--- No data available at this section

NA No data available



Page 6/9



Horse/Jockey Name	Miss Zermatt
Final Rank	6
Fastest Section Time (Section)	0:11.02 (800m)
Top Speed [km/h] (Section)	68.2 (800m)
Race State	Finished



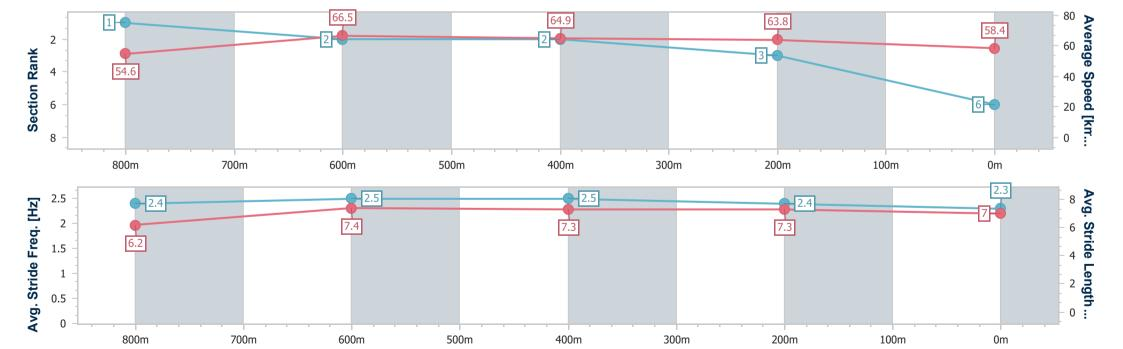
Race 2: 24/7 Agents QTIS Three-Year-Old Maiden Handicap - 1000m



02 June 2023 - 14:57

Track Rating: Good 4, Weather: Fine, Rail Position: True

Section	Overall	800m	600m	400m	200
Section Times	0:59.12 [6] (0:13.19)	0:45.93 [1] (0:11.02)	0:34.91 [2] (0:11.30)	0:23.61 [2] (0:11.29)	0:12.32 [3] (0:12.32)
Average Speed [km/h]	54.6	66.5	64.9	63.8	58.4
Top Speed [km/h]	68.0	68.2	65.8	65.5	61.5
Avg. Dist. to Rail [m]	8.2	5.5	3.1	2.9	3.6
Avg. Stride Freq. [Hz]	2.4	2.5	2.5	2.4	2.3
Avg. Stride Length [m]	6.2	7.4	7.3	7.3	7.0



Report Created: Fri 2 June 2023 15:13 GMT+10

[] Ranking at each section and finish

-:--- No data available at this section

NA No data available



Page 7/9



Horse/Jockey Name	Puzzle Designer
Final Rank	7
Fastest Section Time (Section)	0:10.85 (800m)
Top Speed [km/h] (Section)	68.4 (800m)
Race State	Finished



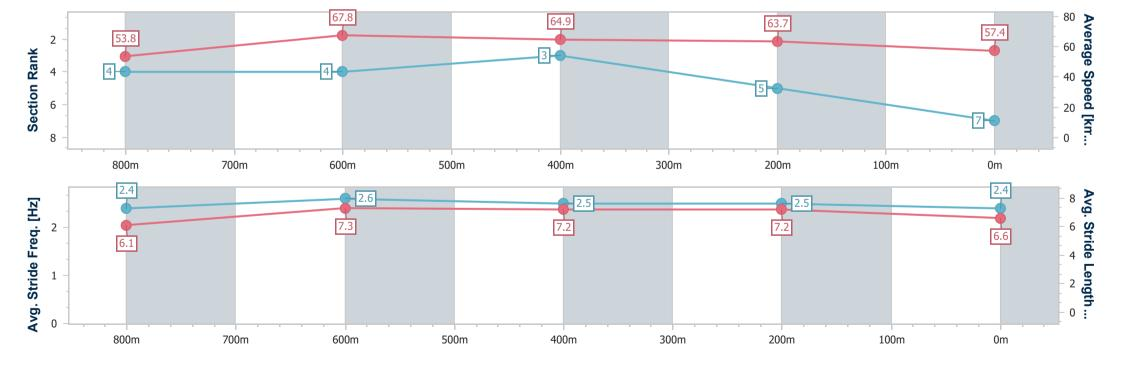
Race 2: 24/7 Agents QTIS Three-Year-Old Maiden Handicap - 1000m



02 June 2023 - 14:57

Track Rating: Good 4, Weather: Fine, Rail Position: True

Section	Overall	800m	600m	400m	200m
Section Times	0:59.48 [7] (0:13.40)	0:46.08 [4] (0:10.85)	0:35.23 [4] (0:11.36)	0:23.87 [3] (0:11.31)	0:12.56 [5] (0:12.56)
Average Speed [km/h]	53.8	67.8	64.9	63.7	57.4
Top Speed [km/h]	67.9	68.4	67.1	64.8	60.7
Avg. Dist. to Rail [m]	10.1	5.8	3.9	5.1	6.4
Avg. Stride Freq. [Hz]	2.4	2.6	2.5	2.5	2.4
Avg. Stride Length [m]	6.1	7.3	7.2	7.2	6.6



Report Created: Fri 2 June 2023 15:13 GMT+10

[] Ranking at each section and finish

-:--- No data available at this section

NA No data available



Page 8/9



Horse/Jockey Name	Stanage Bay
Final Rank	8
Fastest Section Time (Section)	0:11.04 (800m)
Top Speed [km/h] (Section)	67.5 (800m)
Race State	Finished



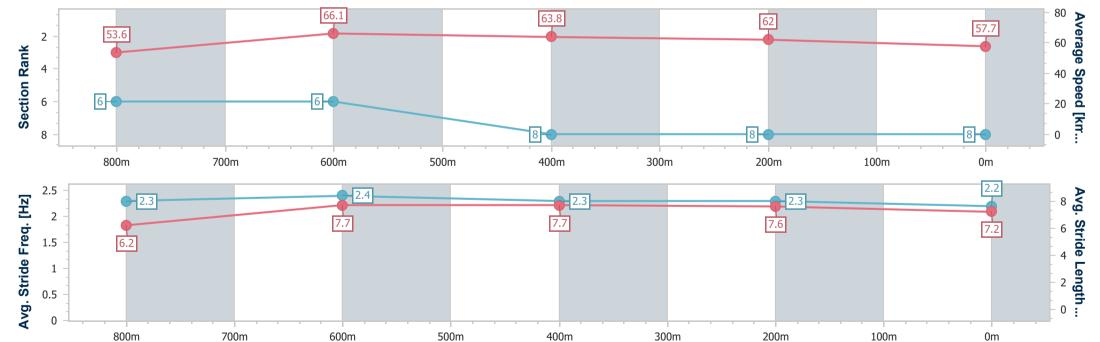
Race 2: 24/7 Agents QTIS Three-Year-Old Maiden Handicap - 1000m



02 June 2023 - 14:57

Track Rating: Good 4, Weather: Fine, Rail Position: True

Section	Overall	800m	600m	400m	200m
Section Times	1:00.11 [8] (0:13.45)	0:46.66 [6] (0:11.04)	0:35.62 [6] (0:11.52)	0:24.10 [8] (0:11.62)	0:12.48 [8] (0:12.48)
Average Speed [km/h]	53.6	66.1	63.8	62.0	57.7
Top Speed [km/h]	66.8	67.5	64.4	63.1	60.2
Avg. Dist. to Rail [m]	5.9	4.0	3.4	6.2	7.2
Avg. Stride Freq. [Hz]	2.3	2.4	2.3	2.3	2.2
Avg. Stride Length [m]	6.2	7.7	7.7	7.6	7.2



Report Created: Fri 2 June 2023 15:13 GMT+10

[] Ranking at each section and finish

-:--- No data available at this section

NA No data available



Page 9/9