

Race 9: NOVA 106.9 QUEENSLAND DAY STAKES - 1200m





Track Rating: Good 4, Weather: Fine, Rail Position: +2m Entire Course

Section Field		5				Overall 1:10.62 (0:13.53)	1000m 0:57.09 (0:11.12)	800m 0:45.97 (0:11.36)	600m 0:34.61 (0:11.32)	400m 0:23.29 (0:11.13)	200m 0:12.16 (0:12.16)		Last 600m 0:34.61	
Rank	TAB	B Horse/Jockey	Barrier	Top Speed [km/h]	Fastest Section							Margin		Distance Travelled [m]
1	12	RED CARD	9	67.8	0:11.12	1:10.62 [1]	0:57.09 [1]	0:45.97 [1]	0:34.61 [1]	0:23.29 [1]	0:12.16 [1]	1:10.62	0:34.61	
		James McDonald		1000m	1000m	(0:13.53)	(0:11.12)	(0:11.36)	(0:11.32)	(0:11.13)	(0:12.16)			
2	3	MILLANE	6	67.4	0:10.94	1:10.98 [2]	0:56.55 [11]	0:45.26 [11]	0:33.93 [12]	0:22.81 [11]	0:11.87 [5]	2.1L	0:33.93	-2
		James Orman		400m	400m	(0:14.43)	(0:11.29)	(0:11.33)	(0:11.12)	(0:10.94)	(0:11.87)			
3	2	GOLDEN BOOM	5	66.6	0:11.14	1:11.08 [3]	0:57.50 [2]	0:46.14 [3]	0:34.84 [4]	0:23.59 [2]	0:12.45 [2]	2.7L	0:34.84	-1
		Ryan Maloney		Overall	400m	(0:13.58)	(0:11.36)	(0:11.30)	(0:11.25)	(0:11.14)	(0:12.45)			
4	10	EKATERINA	11	66.7	0:11.07	1:11.32 [4]	0:56.79 [12]	0:45.43 [14]	0:34.16 [14]	0:23.07 [14]	0:12.00 [13]	4.09L	0:34.16	+2
		Tim Clark		600m	400m	(0:14.53)	(0:11.36)	(0:11.27)	(0:11.09)	(0:11.07)	(0:12.00)			
5	17	BEZIQUE	12	66.5	0:11.00	1:11.38 [5]	0:56.77 [14]	0:45.49 [13]	0:34.28 [13]	0:23.16 [13]	0:12.16 [8]	4.43L	0:34.28	-2
		Ben Thompson		400m	400m	(0:14.61)	(0:11.28)	(0:11.21)	(0:11.12)	(0:11.00)	(0:12.16)			
6	11	STROLL	10	66.3	0:11.16	1:11.43 [6]	0:57.13 [9]	0:45.79 [10]	0:34.55 [10]	0:23.39 [10]	0:12.21 [9]	4.72L	0:34.55	+1
		Jason Collett		600m	600m	(0:14.30)	(0:11.34)	(0:11.24)	(0:11.16)	(0:11.18)	(0:12.21)			
7	1	BRERETON	1	66.1	0:11.26	1:11.44 [7]	0:57.59 [4]	0:46.33 [5]	0:35.00 [6]	0:23.65 [7]	0:12.36 [4]	4.8L	0:35.00	-2
		Billy Egan		1000m	1000m	(0:13.85)	(0:11.26)	(0:11.33)	(0:11.35)	(0:11.29)	(0:12.36)			
8	6	CHAIRMAN	14	66.1	0:11.14	1:11.48 [8]	0:57.08 [10]	0:45.90 [9]	0:34.65 [9]	0:23.51 [9]	0:12.33 [7]	5.04L	0:34.65	+5
		Nash Rawiller		Overall	600m	(0:14.40)	(0:11.18)	(0:11.25)	(0:11.14)	(0:11.18)	(0:12.33)			
9	14	GHAANATI	19	67.7	0:10.85	1:11.67 [9]	0:57.45 [8]	0:46.60 [4]	0:35.48 [3]	0:24.13 [3]	0:12.59 [3]	6.12L	0:35.48	+5
		Damien Oliver		1000m	1000m	(0:14.22)	(0:10.85)	(0:11.12)	(0:11.35)	(0:11.54)	(0:12.59)			
10	18	WRITTEN IN CODE	2	66.5	0:11.22	1:12.00 [10]	0:57.84 [7]	0:46.62 [7]	0:35.29 [8]	0:24.07 [8]	0:12.70 [12]	8.09L	0:35.29	+0
		Chad Schofield		600m	1000m	(0:14.16)	(0:11.22)	(0:11.33)	(0:11.22)	(0:11.37)	(0:12.70)			

Scratched: Pocket Full (#7), Russian Conquest (#8), Lady Laguna (#9), Cythera (#13), Maximum Vortex (#19)

Report Created: Sat 3 June 2023 16:50 GMT+10 (Note: Timing is based on position data)

[] Ranking at each section and finish .:-..- No data available at this section

NA No data available

SCN Saddle cloth number
DNF Did not finish
DNT Did not track



Page 1/16



Race 9: NOVA 106.9 QUEENSLAND DAY STAKES - 1200m



03 June 2023 - 16:29

Track Rating: Good 4, Weather: Fine, Rail Position: +2m Entire Course

Section Field		3				Overall 1:10.62 (0:13.53)	1000m 0:57.09 (0:11.12)	800m 0:45.97 (0:11.36)	600m 0:34.61 (0:11.32)	400m 0:23.29 (0:11.13)	200m 0:12.16 (0:12.16)		Last 600m 0:34.61	
Rank	TAB	B Horse/Jockey	Barrier	Top Speed [km/h]	Fastest Section							Margin		Distance Travelled [m]
11	4	DARK HARMONY	4	66.2	0:11.13	1:12.18 [11]	0:58.07 [6]	0:46.75 [8]	0:35.62 [7]	0:24.42 [6]	0:12.90 [11]	9.17L	0:35.62	+2
		Kyle Wilson-Taylor		Overall	800m	(0:14.11)	(0:11.32)	(0:11.13)	(0:11.20)	(0:11.52)	(0:12.90)			
12	5	HELLUVA BARTY	17	66.6	0:11.15	1:12.29 [12]	0:57.70 [13]	0:46.42 [12]	0:35.26 [11]	0:24.11 [12]	0:12.90 [14]	9.78L	0:35.26	+4
		Mark Zahra		400m	600m	(0:14.59)	(0:11.28)	(0:11.16)	(0:11.15)	(0:11.21)	(0:12.90)			
13	15	VALIANCY	3	66.0	0:11.14	1:12.50 [13]	0:58.50 [5]	0:47.36 [6]	0:36.17 [5]	0:24.90 [5]	0:13.37 [6]	11.04L	0:36.17	+2
		John Allen		Overall	1000m	(0:14.00)	(0:11.14)	(0:11.19)	(0:11.27)	(0:11.53)	(0:13.37)			
14	16	QUEEN ASSASSIN	13	67.2	0:11.07	1:13.13 [14]	0:59.36 [3]	0:48.29 [2]	0:36.94 [2]	0:25.54 [4]	0:13.89 [10]	14.75L	0:36.94	+3
		Jaden Lloyd		1000m	1000m	(0:13.77)	(0:11.07)	(0:11.35)	(0:11.40)	(0:11.65)	(0:13.89)			

Scratched: Pocket Full (#7), Russian Conquest (#8), Lady Laguna (#9), Cythera (#13), Maximum Vortex (#19)

Report Created: Sat 3 June 2023 16:50 GMT+10 (Note: Timing is based on position data)

[] Ranking at each section and finish .:-..- No data available at this section

No data available

NA

SCN Saddle cloth number
DNF Did not finish
DNT Did not track





Horse/Jockey Name	Red Card
Final Rank	1
Fastest Section Time (Section)	0:11.12 (1000m)
Top Speed [km/h] (Section)	67.8 (1000m)
Race State	Finished



Race 9: NOVA 106.9 QUEENSLAND DAY STAKES - 1200m



03 June 2023 - 16:29

Track Rating: Good 4, Weather: Fine, Rail Position: +2m Entire Course

BRISBANE RACING CLUB

									Course			
Section	Overall	1000m	800m	600m	400m	200m						
Section Times	1:10.62 [1] (0:13.53)	0:57.09 [1] (0:11.12)	0:45.97 [1] (0:11.36)	0:34.61 [1] (0:11.32)	0:23.29 [1] (0:11.13)	0:12.16 [1] (0:12.16)						
Average Speed [km/h]	53.3	65.4	63.5	63.7	64.7	59.3						
Top Speed [km/h]	67.8	67.8	64.4	64.4	65.3	62.8						
Avg. Dist. to Rail [m]	4.4	1.6	0.6	0.5	1.0	0.7						
vg. Stride Freq. [Hz]	2.3	2.4	2.3	2.4	2.4	2.3						
vg. Stride Length [m]	6.4	7.7	7.6	7.5	7.4	7.1						
5 - 10 - 15 - 20 - 1000m	900m	65.		700m	63.5	500m	63.7 400m	300m	64.7 200m	100m	59.3 Om	Average Speed [km
2.5 2 2.3 6.4 1 0.5 0 0 0 0 0 0 0 0 0 0 0 0 0 0 0 0 0 0		7	.7		7.6		7.5		7.4		7.1	8 6 4 Length
1000m	900m	80	0m	700m	600m	500m	400m	300m	200m	100m	0m	

Report Created: Sat 3 June 2023 16:50 GMT+10

[] Ranking at each section and finish

-:--- No data available at this section

NA No data available



Page 3/16



Horse/Jockey Name	Millane
Final Rank	2
Fastest Section Time (Section)	0:10.94 (400m)
Top Speed [km/h] (Section)	67.4 (400m)
Race State	Finished



Race 9: NOVA 106.9 QUEENSLAND DAY STAKES - 1200m



03 June 2023 - 16:29

Track Rating: Good 4, Weather: Fine, Rail Position: +2m Entire Course

BRISBANE RACING CLUB

									Course			
Section	Overall	1000m	800m	600m	400m	200m						
Section Times	1:10.98 [2] (0:14.43)	0:56.55 [11] (0:11.29)	0:45.26 [11] (0:11.33)	0:33.93 [12] (0:11.12)	0:22.81 [11] (0:10.94)	0:11.87 [5] (0:11.87)						
Average Speed [km/h]	50.0	63.9	63.6	64.9	65.8	60.7						
Top Speed [km/h]	65.0	65.4	65.1	66.5	67.4	64.0						
Avg. Dist. to Rail [m]	3.2	0.6	0.3	0.3	0.6	0.9						
vg. Stride Freq. [Hz]	2.2	2.3	2.3	2.3	2.4	2.3						
vg. Stride Length [m]	6.3	7.7	7.7	7.8	7.5	7.2						
5 - 50 - 10 - 11 - 11 - 11 - 11 - 11 - 1	900m	800		700m	12 600m	500m	400m	300m	200m	100m	60.7 0m	Average Speed [km
2.5 - 2.2 2 - 1.5 - 6.3 1 - 0.5 -	300111		.7	7 30111	2.3	300111	7.8	300111	7.5	10011	7.2	Avg. Stride Length
0 1000m	900m	80	0m	700m	600m	500m	400m	300m	200m	100m	0m	

Report Created: Sat 3 June 2023 16:50 GMT+10

[] Ranking at each section and finish

-:--- No data available at this section

NA No data available



Page 4/16



Horse/Jockey Name	Golden Boom
Final Rank	3
Fastest Section Time (Section)	0:11.14 (400m)
Top Speed [km/h] (Section)	66.6 (Overall)
Race State	Finished



Race 9: NOVA 106.9 QUEENSLAND DAY STAKES - 1200m

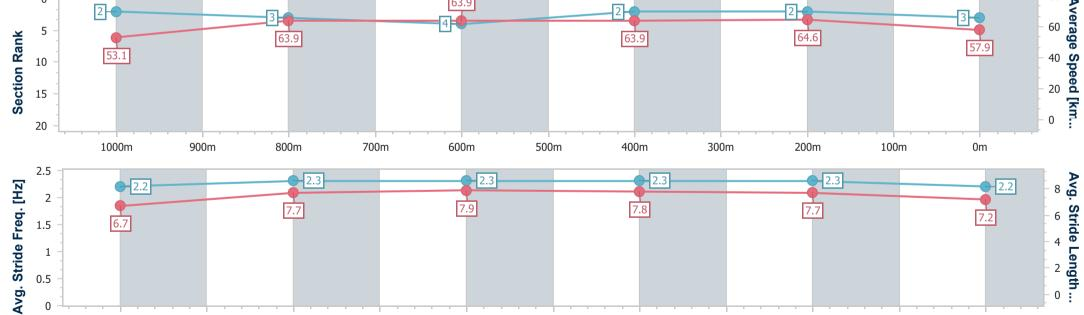


03 June 2023 - 16:29

Track Rating: Good 4, Weather: Fine, Rail Position: +2m Entire Course

BRISBANE RACING CLUB

Section	Overall	1000m	800m	600m	400m	200m			
Section Times	1:11.08 [3] (0:13.58)	0:57.50 [2] (0:11.36)	0:46.14 [3] (0:11.30)	0:34.84 [4] (0:11.25)	0:23.59 [2] (0:11.14)	0:12.45 [2] (0:12.45)			
Average Speed [km/h]	53.1	63.9	63.9	63.9	64.6	57.9			
Top Speed [km/h]	66.6	65.9	64.3	65.6	66.5	62.0			
Avg. Dist. to Rail [m]	3.2	1.5	0.5	0.4	2.8	2.5			
Avg. Stride Freq. [Hz]	2.2	2.3	2.3	2.3	2.3	2.2			
Avg. Stride Length [m]	6.7	7.7	7.9	7.8	7.7	7.2			



500m

600m

400m

300m

200m

Report Created: Sat 3 June 2023 16:50 GMT+10

900m

800m

700m

1000m

[] Ranking at each section and finish

-:--- No data available at this section

NA No data available



0m

Page 5/16



Horse/Jockey Name	Ekaterina
Final Rank	4
Fastest Section Time (Section)	0:11.07 (400m)
Top Speed [km/h] (Section)	66.7 (600m)
Race State	Finished



Race 9: NOVA 106.9 QUEENSLAND DAY STAKES - 1200m



03 June 2023 - 16:29

Track Rating: Good 4, Weather: Fine, Rail Position: +2m Entire Course

BRISBANE RACING CLUB

Section	Overall	1000m	800m	600m	400m	200m						
Section Times	1:11.32 [4] (0:14.53)	0:56.79 [12] (0:11.36)	0:45.43 [14] (0:11.27)	0:34.16 [14] (0:11.09)	0:23.07 [14] (0:11.07)	0:12.00 [13] (0:12.00)						
Average Speed [km/h]	49.7	63.9	64.2	65.4	65.0	60.1						
Top Speed [km/h]	64.3	65.0	64.8	66.7	66.5	62.2	'					
Avg. Dist. to Rail [m]	6.4	1.6	1.2	1.5	6.3	8.1						
Avg. Stride Freq. [Hz]	2.3	2.5	2.4	2.5	2.6	2.5						
Avg. Stride Length [m]	6.0	7.2	7.3	7.3	7.0	6.6						
0 - 49.7 10 - 12 12 20 - 1000m	900m	12	1	700m	64.2 14 600m	500m	65.4 14 400m	300m	13 200m	100m	60.1 Om	- 80 - 60 - 40 - 20
2 - 6	253		2.5		7.3		7.3		2.6		2.5	- 8 - 6 - 4 - 2
1000m	900m	800	m 7	700m	600m	500m	400m	300m	200m	100m	0m	

Report Created: Sat 3 June 2023 16:50 GMT+10

[] Ranking at each section and finish

-:--- No data available at this section

NA No data available



Page 6/16



Horse/Jockey Name	Bezique
Final Rank	5
Fastest Section Time (Section)	0:11.00 (400m)
Top Speed [km/h] (Section)	66.5 (400m)
Race State	Finished



Race 9: NOVA 106.9 QUEENSLAND DAY STAKES - 1200m



03 June 2023 - 16:29

Track Rating: Good 4, Weather: Fine, Rail Position: +2m Entire Course

BRISBANE RACING CLUB

									Course			
Section	Overall	1000m	800m	600m	400m	200m						
Section Times	1:11.38 [5] (0:14.61)	0:56.77 [14] (0:11.28)	0:45.49 [13] (0:11.21)	0:34.28 [13] (0:11.12)	0:23.16 [13] (0:11.00)	0:12.16 [8] (0:12.16)						
Average Speed [km/h]	49.4	64.1	64.1	64.7	65.5	59.2						
Top Speed [km/h]	64.5	65.0	65.5	66.5	66.5	63.6		·				
Avg. Dist. to Rail [m]	6.3	0.6	0.3	0.5	2.0	1.0						
Avg. Stride Freq. [Hz]	2.3	2.4	2.4	2.5	2.5	2.4						
Avg. Stride Length [m]	6.0	7.4	7.3	7.3	7.3	6.9						
0 - 49.4 10 - 14 15 - 20 - 1000m	900m	800		700m	64.1 13 600m	500m	64.7 13	300m	200m	100m	59.2 5	- 80 - 60 - 40 - 20 - 0
2.5 2 - 1.5 1 - 0.5		7	.4		7.3		7.3		7.3		6.9	- 8 - 6 - 4 - 2
0 1000m	900m	n 80	0m	700m	600m	500m	400m	300m	200m	100m	0m	

Report Created: Sat 3 June 2023 16:50 GMT+10

[] Ranking at each section and finish

-:--- No data available at this section

NA No data available



Page 7/16



Horse/Jockey Name	Stroll
Final Rank	6
Fastest Section Time (Section)	0:11.16 (600m)
Top Speed [km/h] (Section)	66.3 (600m)
Race State	Finished

700m

600m



Eagle Farm QLD Professional

Race 9: NOVA 106.9 QUEENSLAND DAY STAKES - 1200m



03 June 2023 - 16:29

Track Rating: Good 4, Weather: Fine, Rail Position: +2m Entire Course

BRISBANE RACING CLUB

									304.00			
Section	Overall	1000m	800m	600m	400m	200m						
Section Times	1:11.43 [6] (0:14.30)	0:57.13 [9] (0:11.34)	0:45.79 [10] (0:11.24)	0:34.55 [10] (0:11.16)	0:23.39 [10] (0:11.18)	0:12.21 [9] (0:12.21)						
Average Speed [km/h]	50.4	64.1	64.3	64.7	64.4	59.1						
Top Speed [km/h]	64.5	64.9	65.2	66.3	66.0	61.4						
Avg. Dist. to Rail [m]	5.2	1.8	0.8	1.0	3.6	2.6						
Avg. Stride Freq. [Hz]	2.2	2.4	2.3	2.4	2.4	2.3						
Avg. Stride Length [m]	6.3	7.5	7.6	7.6	7.6	7.1						
5 - 50.4		10			10		10		9		59.1	Average Speed [km
1000m 2.5 2.2 1.5 0.5 0	900m	7	z.4	700m	600m	500m	400m	300m	200m	100m	0m 2.3 7.1	Avg. Stride Length

500m

400m

300m

200m

Report Created: Sat 3 June 2023 16:50 GMT+10

900m

800m

[] Ranking at each section and finish

-:--- No data available at this section

1000m

NA No data available



0m

Page 8/16



Horse/Jockey Name	Brereton
Final Rank	7
Fastest Section Time (Section)	0:11.26 (1000m)
Top Speed [km/h] (Section)	66.1 (1000m)
Race State	Finished



Race 9: NOVA 106.9 QUEENSLAND DAY STAKES - 1200m

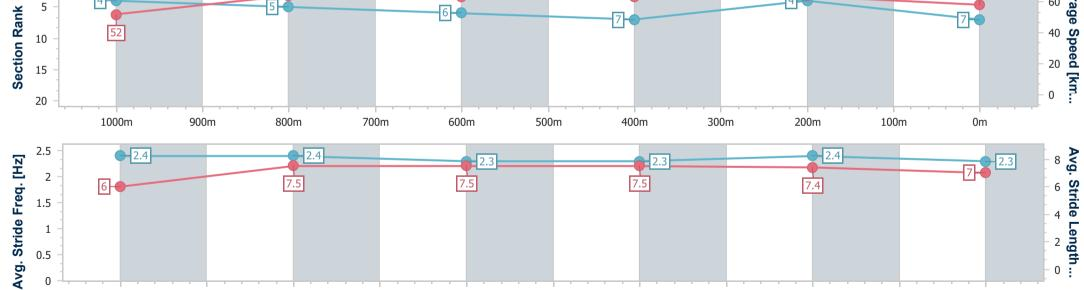


03 June 2023 - 16:29

Track Rating: Good 4, Weather: Fine, Rail Position: +2m Entire Course

BRISBANE RACING CLUB

Section	Overall	1000m	800m	600m	400m	200m				
Section Times	1:11.44 [7] (0:13.85)	0:57.59 [4] (0:11.26)	0:46.33 [5] (0:11.33)	0:35.00 [6] (0:11.35)	0:23.65 [7] (0:11.29)	0:12.36 [4] (0:12.36)				
Average Speed [km/h]	52.0	64.1	63.6	63.6	63.8	58.2				
Top Speed [km/h]	65.9	66.1	65.3	64.3	65.0	62.6				
Avg. Dist. to Rail [m]	0.7	0.4	0.4	0.6	1.8	1.8				
Avg. Stride Freq. [Hz]	2.4	2.4	2.3	2.3	2.4	2.3				
Avg. Stride Length [m]	6.0	7.5	7.5	7.5	7.4	7.0				



500m

400m

300m

200m

Report Created: Sat 3 June 2023 16:50 GMT+10

900m

800m

700m

600m

1000m

[] Ranking at each section and finish

-:--- No data available at this section

NA No data available



0m

Page 9/16



Horse/Jockey Name	Chairman
Final Rank	8
Fastest Section Time (Section)	0:11.14 (600m)
Top Speed [km/h] (Section)	66.1 (Overall)
Race State	Finished



Race 9: NOVA 106.9 QUEENSLAND DAY STAKES - 1200m



03 June 2023 - 16:29

Track Rating: Good 4, Weather: Fine, Rail Position: +2m Entire Course

BRISBANE RACING CLUB

									Course			
Section	Overall	1000m	800m	600m	400m	200m						
Section Times	1:11.48 [8] (0:14.40)	0:57.08 [10] (0:11.18)	0:45.90 [9] (0:11.25)	0:34.65 [9] (0:11.14)	0:23.51 [9] (0:11.18)	0:12.33 [7] (0:12.33)						
Average Speed [km/h]	50.1	65.2	64.5	65.5	64.4	58.4						
Top Speed [km/h]	66.1	66.1	65.8	66.0	66.0	62.5	·	'				
Avg. Dist. to Rail [m]	7.5	2.3	2.0	2.6	6.1	6.1						
Avg. Stride Freq. [Hz]	2.3	2.4	2.4	2.4	2.4	2.3						
Avg. Stride Length [m]	6.2	7.5	7.5	7.5	7.4	7.0						
0 - 50.1 50.1 10 - 10 10 10 10 10 10 10 10 10 10 10 10 10	900m	9		700m	9 600m	500m	9 400m	300m	7 7 200m	100m	58.4 8	80 - 60 - 40 - 20 - 0
2.5 - 2.3 2 - 1.5 - 6.2 1 - 0.5 -		7	2.4		7.5		7.5		7.4		7 2.3	- 8 - 6 - 4 - 2
0 1000m	900m	n 80	0m	700m	600m	500m	400m	300m	200m	100m	0m	

Report Created: Sat 3 June 2023 16:50 GMT+10

[] Ranking at each section and finish

-:--- No data available at this section

NA No data available





Horse/Jockey Name	Ghaanati
Final Rank	9
Fastest Section Time (Section)	0:10.85 (1000m)
Top Speed [km/h] (Section)	67.7 (1000m)
Race State	Finished



Race 9: NOVA 106.9 QUEENSLAND DAY STAKES - 1200m

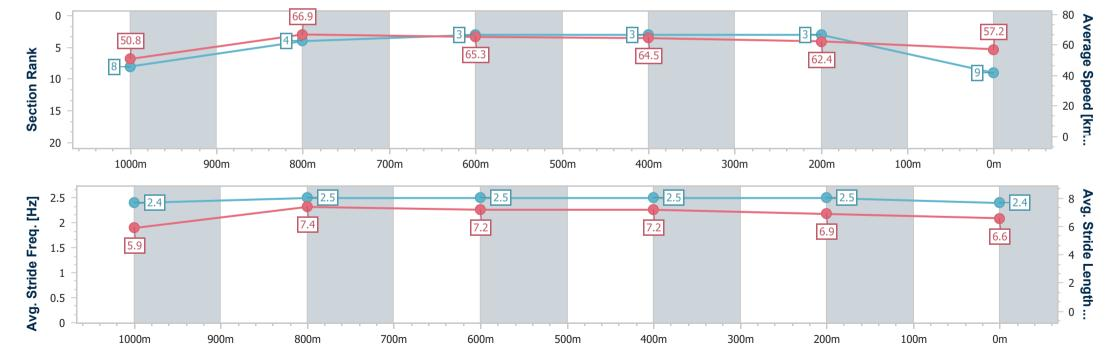


03 June 2023 - 16:29

Track Rating: Good 4, Weather: Fine, Rail Position: +2m Entire Course

BRISBANE RACING CLUB

	Section	Overall	1000m	800m	600m	400m	200m
	Section Times	1:11.67 [9] (0:14.22)	0:57.45 [8] (0:10.85)	0:46.60 [4] (0:11.12)	0:35.48 [3] (0:11.35)	0:24.13 [3] (0:11.54)	0:12.59 [3] (0:12.59)
-	Average Speed [km/h]	50.8	66.9	65.3	64.5	62.4	57.2
	Top Speed [km/h]	66.2	67.7	66.0	65.3	64.2	59.5
	Avg. Dist. to Rail [m]	8.8	1.5	1.6	3.7	6.2	3.5
	Avg. Stride Freq. [Hz]	2.4	2.5	2.5	2.5	2.5	2.4
F	Avg. Stride Length [m]	5.9	7.4	7.2	7.2	6.9	6.6



Report Created: Sat 3 June 2023 16:50 GMT+10

[] Ranking at each section and finish

-:--- No data available at this section

NA No data available





Horse/Jockey Name	Written In Code
Final Rank	10
Fastest Section Time (Section)	0:11.22 (1000m)
Top Speed [km/h] (Section)	66.5 (600m)
Race State	Finished



Race 9: NOVA 106.9 QUEENSLAND DAY STAKES - 1200m



03 June 2023 - 16:29

Track Rating: Good 4, Weather: Fine, Rail Position: +2m Entire Course

BRISBANE RACING CLUB

									Course			
Section	Overall	1000m	800m	600m	400m	200m						
Section Times	1:12.00 [10] (0:14.16)	0:57.84 [7] (0:11.22)	0:46.62 [7] (0:11.33)	0:35.29 [8] (0:11.22)	0:24.07 [8] (0:11.37)	0:12.70 [12] (0:12.70)						
Average Speed [km/h]	50.8	64.4	63.7	64.7	63.4	56.6						
Top Speed [km/h]	66.2	66.1	64.9	66.5	64.3	61.7			'			
Avg. Dist. to Rail [m]	2.0	0.9	0.6	1.9	5.1	3.3						
vg. Stride Freq. [Hz]	2.2	2.3	2.3	2.3	2.3	2.2						
vg. Stride Length [m]	6.5	7.6	7.8	7.7	7.7	7.2						
0 5 10 15 20	900m	7		700m	63.7 8	500m	64.7 8	300m	12 200m	100m	56.6 10	80 Average Speed [km
2.5 2 - 1.5 - 6.5 1 - 0.5 -			2.3	7 05111	7.8	300111	7.7	35011	2.3	100111	7.2	Avg. Stride Length
0 1000m	900m	80	0m	700m	600m	500m	400m	300m	200m	100m	0m	

Report Created: Sat 3 June 2023 16:50 GMT+10

[] Ranking at each section and finish

-:--- No data available at this section

NA No data available



Page 12/16



Horse/Jockey Name	Dark Harmony
Final Rank	11
Fastest Section Time (Section)	0:11.13 (800m)
Top Speed [km/h] (Section)	66.2 (Overall)
Race State	Finished



Race 9: NOVA 106.9 QUEENSLAND DAY STAKES - 1200m

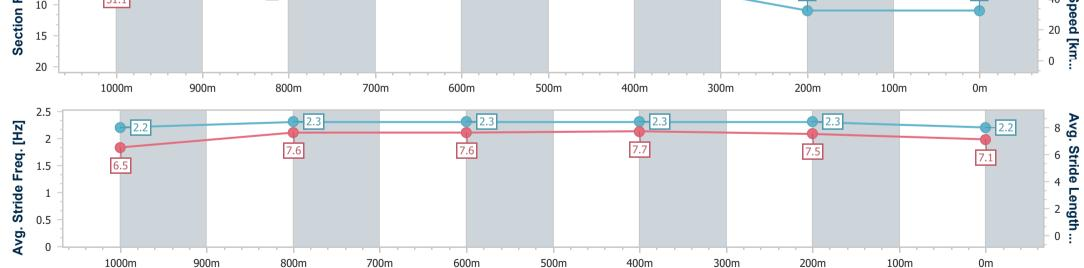


03 June 2023 - 16:29

Track Rating: Good 4, Weather: Fine, Rail Position: +2m Entire Course



Section	Overall	1000m	800m	600m	400m	200m					
Section Times	1:12.18 [11] (0:14.11)	0:58.07 [6] (0:11.32)	0:46.75 [8] (0:11.13)	0:35.62 [7] (0:11.20)	0:24.42 [6] (0:11.52)	0:12.90 [11] (0:12.90)					
Average Speed [km/h]	51.1	64.3	65.1	64.9	62.4	55.9					
Top Speed [km/h]	66.2	65.5	65.9	65.4	64.5	59.1					
Avg. Dist. to Rail [m]	3.2	2.1	1.4	1.7	3.1	1.2					
Avg. Stride Freq. [Hz]	2.2	2.3	2.3	2.3	2.3	2.2					
Avg. Stride Length [m]	6.5	7.6	7.6	7.7	7.5	7.1					
0 –		64.	.3		65.1		64.9		62.4	EF O	80 \$
Y 5 5 5 5 5 5 5 5 5 5 5 5 5 5 5 5 5 5 5		8			7		6		11	55.9	60 era ge
10 - 51.1										#	40 6



Report Created: Sat 3 June 2023 16:50 GMT+10

[] Ranking at each section and finish

-:--- No data available at this section

NA No data available





Horse/Jockey Name	Helluva Barty
Final Rank	12
Fastest Section Time (Section)	0:11.15 (600m)
Top Speed [km/h] (Section)	66.6 (400m)
Race State	Finished



Race 9: NOVA 106.9 QUEENSLAND DAY STAKES - 1200m



03 June 2023 - 16:29

Track Rating: Good 4, Weather: Fine, Rail Position: +2m Entire Course

BRISBANE RACING CLUB

									Course			
Section	Overall	1000m	800m	600m	400m	200m						
Section Times	1:12.29 [12] (0:14.59)	0:57.70 [13] (0:11.28)	0:46.42 [12] (0:11.16)	0:35.26 [11] (0:11.15)	0:24.11 [12] (0:11.21)	0:12.90 [14] (0:12.90)						
verage Speed [km/h]	49.5	64.7	64.7	65.8	64.2	55.8						
Top Speed [km/h]	64.8	65.0	65.7	66.4	66.6	61.0						
Avg. Dist. to Rail [m]	8.6	2.2	8.0	3.8	8.5	7.8						
vg. Stride Freq. [Hz]	2.3	2.4	2.4	2.5	2.6	2.4						
vg. Stride Length [m]	6.0	7.4	7.4	7.4	6.9	6.5						
0 - 49.5 10 - 13 15 - 20 - 1000m	900m	12		700m	64.7 11 600m	500m	65.8 12 400m	300m	200m	100m	55.8 12 0m	- 60 - 40 - 20
2 - 6 - 1 - 0	30011	7.4	1		7.4	330111	7.4	300111	2.6	100111	2.4	8 6 6 4 2 6 0
1000m	900m	800	m 7	700m	600m	500m	400m	300m	200m	100m	0m	-

Report Created: Sat 3 June 2023 16:50 GMT+10

[] Ranking at each section and finish

-:--- No data available at this section

NA No data available



Page 14/16



Horse/Jockey Name	Valiancy						
Final Rank	13						
Fastest Section Time (Section)	0:11.14 (1000m)						
Top Speed [km/h] (Section)	66.0 (Overall)						
Race State	Finished						



Race 9: NOVA 106.9 QUEENSLAND DAY STAKES - 1200m

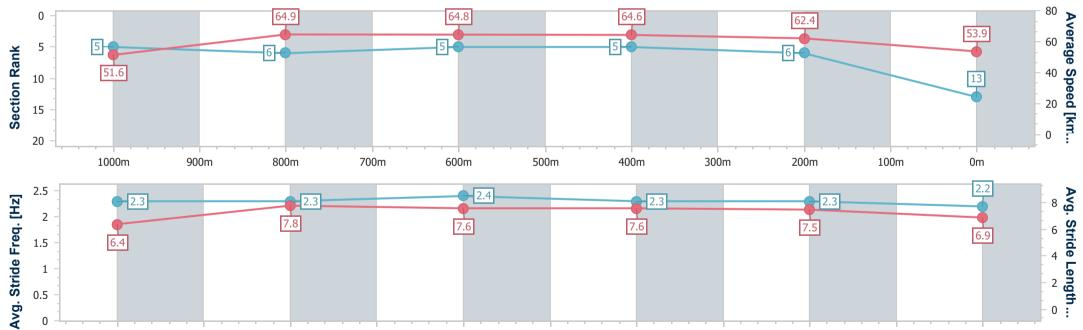


03 June 2023 - 16:29

Track Rating: Good 4, Weather: Fine, Rail Position: +2m Entire Course

BRISBANE RACING CLUB

Section	Overall	1000m	800m	600m	400m	200m
Section Times	1:12.50 [13] (0:14.00)	0:58.50 [5] (0:11.14)	0:47.36 [6] (0:11.19)	0:36.17 [5] (0:11.27)	0:24.90 [5] (0:11.53)	0:13.37 [6] (0:13.37)
Average Speed [km/h]	51.6	64.9	64.8	64.6	62.4	53.9
Top Speed [km/h]	66.0	65.7	65.5	65.4	64.2	59.1
Avg. Dist. to Rail [m]	2.3	0.9	1.6	2.1	5.1	2.6
Avg. Stride Freq. [Hz]	2.3	2.3	2.4	2.3	2.3	2.2
Avg. Stride Length [m]	6.4	7.8	7.6	7.6	7.5	6.9



500m

600m

400m

300m

200m

Report Created: Sat 3 June 2023 16:50 GMT+10

900m

800m

700m

1000m

[] Ranking at each section and finish

-:--- No data available at this section

NA No data available



0m



Horse/Jockey Name	Queen Assassin
Final Rank	14
Fastest Section Time (Section)	0:11.07 (1000m)
Top Speed [km/h] (Section)	67.2 (1000m)
Race State	Finished



Race 9: NOVA 106.9 QUEENSLAND DAY STAKES - 1200m



03 June 2023 - 16:29

Track Rating: Good 4, Weather: Fine, Rail Position: +2m Entire Course

BRISBANE RACING CLUB

Section	Overall	1000m	800m	600m	400m	200m						
Section Times	1:13.13 [14] (0:13.77)	0:59.36 [3] (0:11.07)	0:48.29 [2] (0:11.35)	0:36.94 [2] (0:11.40)	0:25.54 [4] (0:11.65)	0:13.89 [10] (0:13.89)						
Average Speed [km/h]	52.3	65.7	63.9	63.8	61.8	51.9						
Top Speed [km/h]	67.2	67.2	64.4	64.8	65.1	57.9		'	·			
Avg. Dist. to Rail [m]	6.3	2.3	1.6	2.1	3.8	1.3						
Avg. Stride Freq. [Hz]	2.5	2.3	2.4	2.5	2.4	2.3		'	·			
Avg. Stride Length [m]	5.9	7.8	7.2	7.1	6.9	6.4						
0 - 3 - 52.3		65.			63.9		63.8		61.8		51.9	80 Average Speed [km
2.5 - 2.5 -	900m		.8 .3	700m	600m	500m	400m 2.5 7.1	300m	200m	100m	0m 2.3 6.4	Avg. Stride Length

500m

400m

300m

200m

Report Created: Sat 3 June 2023 16:50 GMT+10

900m

800m

700m

600m

[] Ranking at each section and finish

-:--- No data available at this section

1000m

NA No data available



0m

Page 16/16