

Race 1: 7 DAY SKIPS QTIS Two-Year-Old Handicap - 1000m



11 June 2023 - 12:14

Track Rating: Good 4, Weather: Fine, Rail Position: +4m

Section Field		5				Overall 0:58.80 (0:12.90)	800m 0:45.90 (0:11.45)	600m 0:34.45 (0:11.44)	400m 0:23.01 (0:11.07)	200m 0:11.94 (0:11.94)		Last 600m 0:34.45	
Rank	TAB	B Horse/Jockey	Barrier	Top Speed [km/h]	Fastest Section						Margin		Distance Travelled [m]
1	4	FEMME FATALE	5	67.5	0:11.07	0:58.80 [1]	0:45.90 [1]	0:34.45 [1]	0:23.01 [1]	0:11.94 [1]	0:58.80	0:34.45	
		James Orman		Overall	400m	(0:12.90)	(0:11.45)	(0:11.44)	(0:11.07)	(0:11.94)			
2	3	ENCUBIERTO	6	68.8	0:11.01	0:58.86 [2]	0:45.44 [6]	0:34.15 [6]	0:22.70 [5]	0:11.69 [4]	0.2L	0:34.15	+5
		Matthew Powell		800m	400m	(0:13.42)	(0:11.29)	(0:11.45)	(0:11.01)	(0:11.69)			
3	1	BOSSED UP	2	66.8	0:11.09	0:58.92 [3]	0:45.62 [4]	0:34.41 [4]	0:23.06 [3]	0:11.97 [2]	0.4L	0:34.41	-1
		Ryan Maloney		400m	400m	(0:13.30)	(0:11.21)	(0:11.35)	(0:11.09)	(0:11.97)			
4	5	MY SPY	10	67.2	0:11.01	0:59.02 [4]	0:45.42 [7]	0:34.17 [8]	0:22.62 [7]	0:11.61 [7]	0.8L	0:34.17	+3
		Damien Thornton		800m	400m	(0:13.60)	(0:11.25)	(0:11.55)	(0:11.01)	(0:11.61)			
5	6	READY TO PARDON	8	68.7	0:11.09	0:59.13 [5]	0:45.48 [8]	0:34.39 [7]	0:22.92 [6]	0:11.82 [6]	1.3L	0:34.39	+2
		Kyle Wilson-Taylor		800m	800m	(0:13.65)	(0:11.09)	(0:11.47)	(0:11.10)	(0:11.82)			
6	8	MOONLIGHT KICKS	3	68.1	0:11.17	0:59.46 [6]	0:46.20 [3]	0:35.03 [2]	0:23.62 [2]	0:12.33 [3]	3.1L	0:35.03	+5
		Jag Guthmann-Chester		800m	800m	(0:13.26)	(0:11.17)	(0:11.41)	(0:11.29)	(0:12.33)			
7	9	TORQUE NOWOR NEVER	4	66.7	0:11.30	0:59.85 [7]	0:46.73 [2]	0:35.36 [3]	0:23.86 [4]	0:12.56 [5]	5.4L	0:35.36	-1
		Montana Philpot		800m	400m	(0:13.12)	(0:11.37)	(0:11.50)	(0:11.30)	(0:12.56)			
8	10	TWO OF US	1	66.2	0:11.30	1:00.06 [8]	0:46.68 [5]	0:35.37 [5]	0:23.61 [8]	0:12.31 [8]	6.4L	0:35.37	+0
		Ben Thompson		800m	400m	(0:13.38)	(0:11.31)	(0:11.76)	(0:11.30)	(0:12.31)			

Scratched: Lets Dance Jandy (#2), Mixed Spice (#7)

Report Created: Sun 11 June 2023 14:14 GMT+10 (Note: Timing is based on position data)

[] Ranking at each section and finish-:--- No data available at this sectionNo data available

SCN Saddle cloth number
DNF Did not finish
DNT Did not track





Horse/Jockey Name Femme Fatale **Final Rank Fastest Section Time (Section)** 0:11.07 (400m) Top Speed [km/h] (Section) 67.5 (Overall) Race State Finished



Sunshine Coast QLD Professional

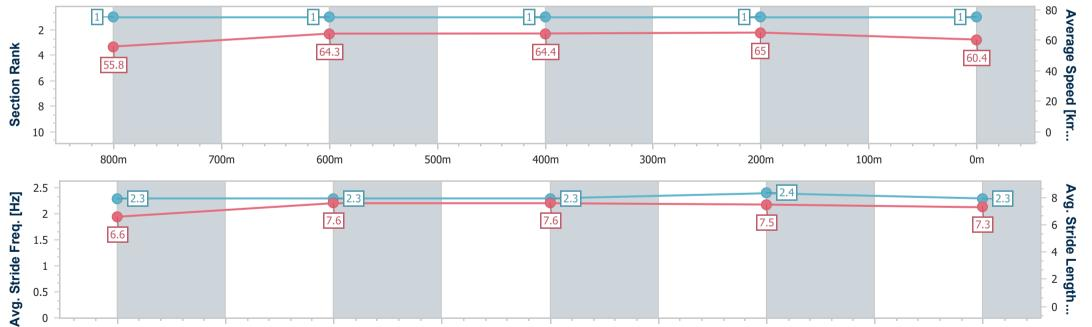
Race 1: 7 DAY SKIPS QTIS Two-Year-Old Handicap - 1000m



11 June 2023 - 12:14

Track Rating: Good 4, Weather: Fine, Rail Position: +4m

	Overall	800m	600m	400m	200m				
Section Times	0:58.80 [1] (0:12.90)	0:45.90 [1] (0:11.45)	0:34.45 [1] (0:11.44)	0:23.01 [1] (0:11.07)	0:11.94 [1] (0:11.94)				
Average Speed [km/h]	55.8	64.3	64.4	65.0	60.4				
Top Speed [km/h]	67.5	65.5	65.2	66.2	64.1				
Avg. Dist. to Rail [m]	11.1	6.3	3.8	3.6	3.9				
Avg. Stride Freq. [Hz]	2.3	2.3	2.3	2.4	2.3	·	"		
vg. Stride Length [m]	6.6	7.6	7.6	7.5	7.3				



400m

300m

200m

Report Created: Sun 11 June 2023 14:14 GMT+10

700m

600m

500m

[] Ranking at each section and finish

No data available at this section -:----

800m

NA No data available

0



0m

100m



Horse/Jockey Name	Encubierto
Final Rank	2
Fastest Section Time (Section)	0:11.01 (400m)
Top Speed [km/h] (Section)	68.8 (800m)
Race State	Finished

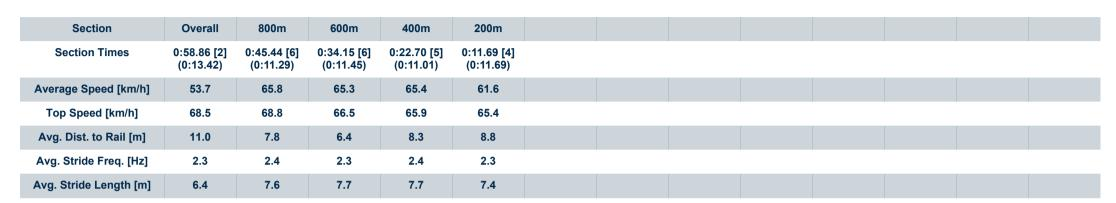


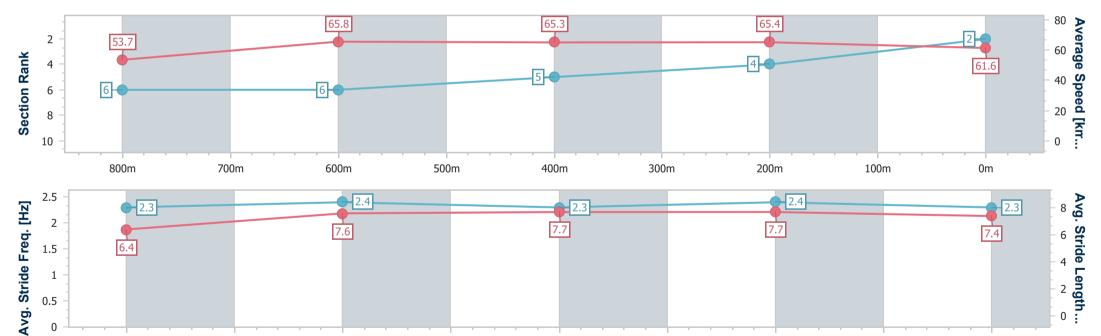
Race 1: 7 DAY SKIPS QTIS Two-Year-Old Handicap - 1000m



11 June 2023 - 12:14

Track Rating: Good 4, Weather: Fine, Rail Position: +4m





400m

300m

200m

Report Created: Sun 11 June 2023 14:14 GMT+10

700m

600m

500m

[] Ranking at each section and finish

-:--- No data available at this section

800m

NA No data available



0m

Page 3/9

100m



Horse/Jockey Name Final Rank Fastest Section Time (Section) Top Speed [km/h] (Section) Race State Bossed Up 0:11.09 (400m) 66.8 (400m) Finished



Sunshine Coast QLD Professional

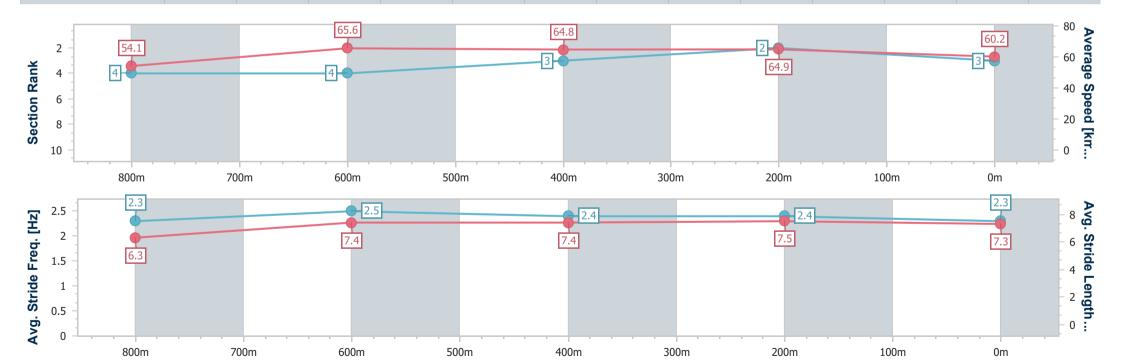
Race 1: 7 DAY SKIPS QTIS Two-Year-Old Handicap - 1000m



11 June 2023 - 12:14

Track Rating: Good 4, Weather: Fine, Rail Position: +4m

Section	Overall	800m	600m	400m	200n
Section Times	0:58.92 [3] (0:13.30)	0:45.62 [4] (0:11.21)	0:34.41 [4] (0:11.35)	0:23.06 [3] (0:11.09)	0:11.97 [2] (0:11.97)
Average Speed [km/h]	54.1	65.6	64.8	64.9	60.2
Top Speed [km/h]	65.2	66.6	66.4	66.8	64.0
Avg. Dist. to Rail [m]	8.0	6.0	3.4	4.2	3.8
Avg. Stride Freq. [Hz]	2.3	2.5	2.4	2.4	2.3
Avg. Stride Length [m]	6.3	7.4	7.4	7.5	7.3



Report Created: Sun 11 June 2023 14:14 GMT+10

[] Ranking at each section and finish

-:--- No data available at this section

NA No data available



Page 4/9



Horse/Jockey Name My Spy Final Rank 4 Fastest Section Time (Section) 0:11.01 (400m) Top Speed [km/h] (Section) 67.2 (800m) Race State Finished



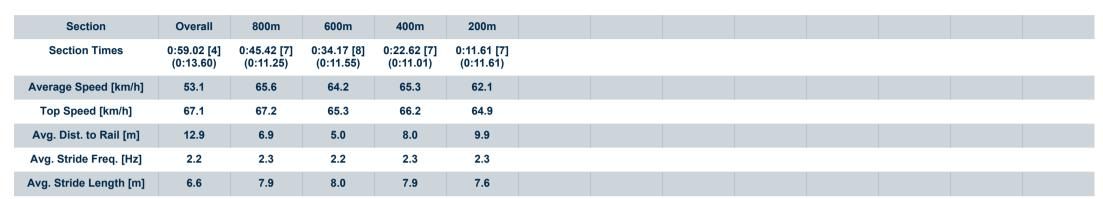
Sunshine Coast QLD Professional

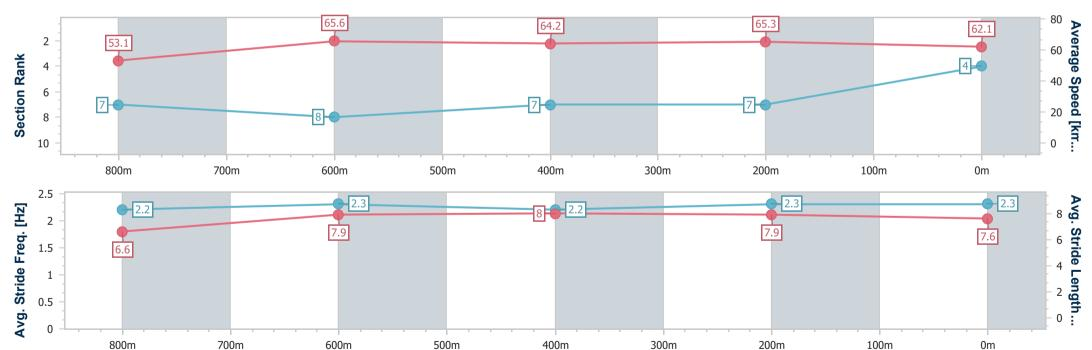
Race 1: 7 DAY SKIPS QTIS Two-Year-Old Handicap - 1000m



11 June 2023 - 12:14

Track Rating: Good 4, Weather: Fine, Rail Position: +4m





Report Created: Sun 11 June 2023 14:14 GMT+10

[] Ranking at each section and finish

-:--- No data available at this section

NA No data available





Horse/Jockey Name Ready To Pardon Final Rank 5 Fastest Section Time (Section) 0:11.09 (800m) Top Speed [km/h] (Section) 68.7 (800m) Race State Finished



Sunshine Coast QLD Professional

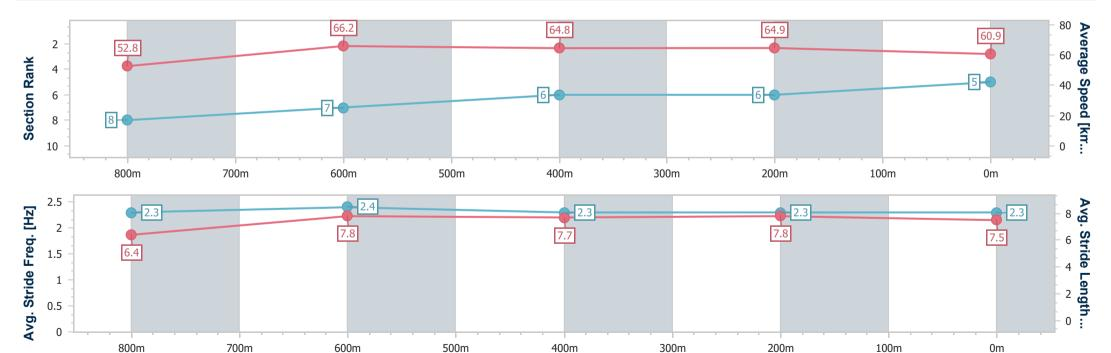
Race 1: 7 DAY SKIPS QTIS Two-Year-Old Handicap - 1000m



11 June 2023 - 12:14

Track Rating: Good 4, Weather: Fine, Rail Position: +4m

Section	Overall	800m	600m	400m	200m
Section Times	0:59.13 [5] (0:13.65)	0:45.48 [8] (0:11.09)	0:34.39 [7] (0:11.47)	0:22.92 [6] (0:11.10)	0:11.82 [6] (0:11.82)
Average Speed [km/h]	52.8	66.2	64.8	64.9	60.9
Top Speed [km/h]	68.2	68.7	65.8	66.9	63.2
Avg. Dist. to Rail [m]	12.2	5.8	5.3	5.3	5.3
Avg. Stride Freq. [Hz]	2.3	2.4	2.3	2.3	2.3
Avg. Stride Length [m]	6.4	7.8	7.7	7.8	7.5



Report Created: Sun 11 June 2023 14:14 GMT+10

No data available at this section

[] Ranking at each section and finish

NA No data available

-:----





Horse/Jockey Name Moonlight Kicks Final Rank 6 Fastest Section Time (Section) 0:11.17 (800m) Top Speed [km/h] (Section) 68.1 (800m) Race State Finished



Sunshine Coast QLD Professional

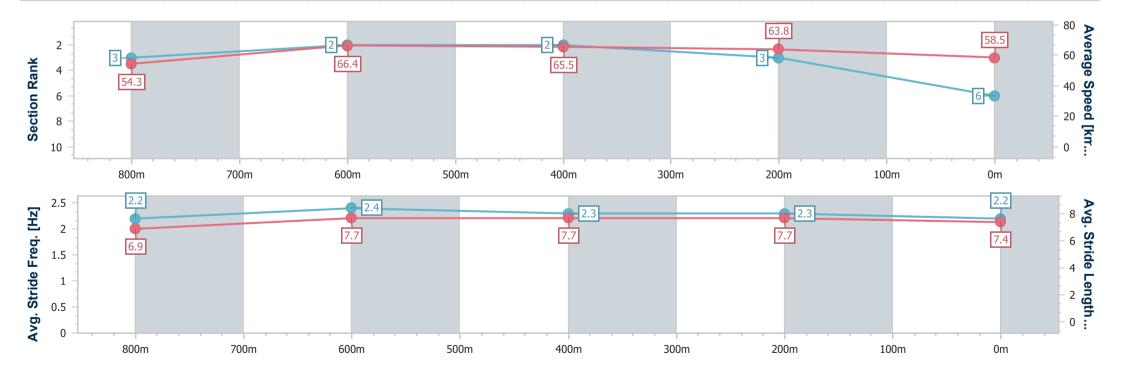
Race 1: 7 DAY SKIPS QTIS Two-Year-Old Handicap - 1000m



11 June 2023 - 12:14

Track Rating: Good 4, Weather: Fine, Rail Position: +4m

Section	Overall	800m	600m	400m	200m
Section Times	0:59.46 [6] (0:13.26)	0:46.20 [3] (0:11.17)	0:35.03 [2] (0:11.41)	0:23.62 [2] (0:11.29)	0:12.33 [3] (0:12.33)
Average Speed [km/h]	54.3	66.4	65.5	63.8	58.5
Top Speed [km/h]	67.6	68.1	66.3	65.7	61.7
Avg. Dist. to Rail [m]	8.9	7.8	6.4	7.2	8.9
Avg. Stride Freq. [Hz]	2.2	2.4	2.3	2.3	2.2
Avg. Stride Length [m]	6.9	7.7	7.7	7.7	7.4



Report Created: Sun 11 June 2023 14:14 GMT+10

[] Ranking at each section and finish

-:--- No data available at this section

NA No data available



Page 7/9



Horse/Jockey Name	Torque Nowor Never
Final Rank	7
Fastest Section Time (Section)	0:11.30 (400m)
Top Speed [km/h] (Section)	66.7 (800m)
Race State	Finished

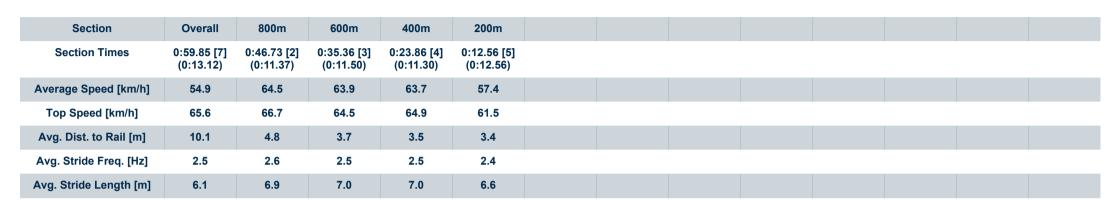


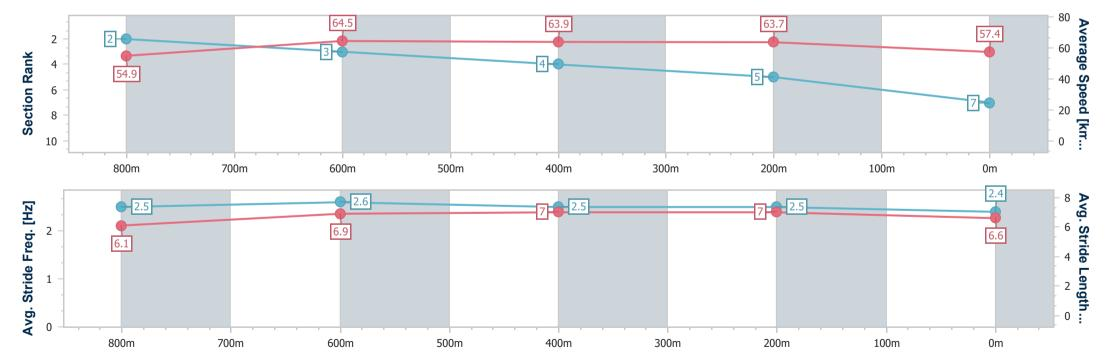
Race 1: 7 DAY SKIPS QTIS Two-Year-Old Handicap - 1000m



11 June 2023 - 12:14

Track Rating: Good 4, Weather: Fine, Rail Position: +4m





Report Created: Sun 11 June 2023 14:14 GMT+10

[] Ranking at each section and finish

-:--.- No data available at this section

NA No data available





Horse/Jockey Name	Two Of Us
Final Rank	8
Fastest Section Time (Section)	0:11.30 (400m)
Top Speed [km/h] (Section)	66.2 (800m)
Race State	Finished



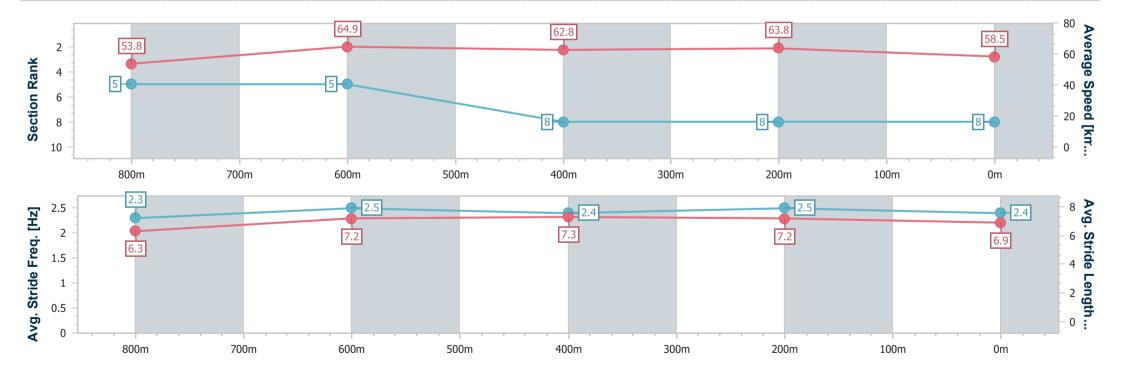
Race 1: 7 DAY SKIPS QTIS Two-Year-Old Handicap - 1000m



11 June 2023 - 12:14

Track Rating: Good 4, Weather: Fine, Rail Position: +4m

Section	Overall	800m	600m	400m	200m
Section Times	1:00.06 [8] (0:13.38)	0:46.68 [5] (0:11.31)	0:35.37 [5] (0:11.76)	0:23.61 [8] (0:11.30)	0:12.31 [8] (0:12.31)
Average Speed [km/h]	53.8	64.9	62.8	63.8	58.5
Top Speed [km/h]	65.0	66.2	64.2	64.7	62.2
Avg. Dist. to Rail [m]	4.7	4.5	4.3	5.4	8.0
Avg. Stride Freq. [Hz]	2.3	2.5	2.4	2.5	2.4
Avg. Stride Length [m]	6.3	7.2	7.3	7.2	6.9



Report Created: Sun 11 June 2023 14:14 GMT+10

[] Ranking at each section and finish

-:--- No data available at this section

NA No data available



Page 9/9