

## Doomben QLD Professional Race 1: STRADBROKE SEASON ON SALE NOW Maiden Handicap -1640m 28 February 2024 - 13:12



#### Track Rating: Good 4, Weather: Fine, Rail Position: +7m Entire

Sectio Field		5				Overall 1:37.89 (0:15.84)	1400m 1:22.05 (0:11.08)	1200m 1:10.97 (0:11.32)	1000m 0:59.65 (0:11.58)	800m 0:48.07 (0:12.16)	600m 0:35.91 (0:12.10)	400m 0:23.81 (0:11.98)	Last 600m 0:35.91	
Rank	TAE	3 Horse/Jockey	Barrier	Top Speed [km/h]	Fastest Section									Distance Travelled [m]
1	2	ICHIBAN	3	65.8	0:11.15	1:37.89 [1]	1:21.50 [5]	1:10.35 [5]	0:58.94 [5]	0:47.10 [5]	0:35.05 [7]	0:23.12 [7]	0:35.05	
		James Orman		Overall	1400m	(0:16.39)	(0:11.15)	(0:11.41)	(0:11.84)	(0:12.05)	(0:11.93)	(0:11.29)		
2	4	DISCOVER	4	64.8	0:11.30	1:37.89 [2]	1:21.22 [6]	1:09.92 [6]	0:58.57 [6]	0:47.06 [6]	0:35.19 [5]	0:23.31 [5]	0:35.19	-2
		Ryan Maloney		Overall	1400m	(0:16.67)	(0:11.30)	(0:11.35)	(0:11.51)	(0:11.87)	(0:11.88)	(0:11.58)		
3	8	CAESAR CAKE	6	64.6	0:11.26	1:37.96 [3]	1:20.99 [9]	1:09.73 [9]	0:58.34 [8]	0:46.75 [9]	0:34.93 [8]	0:23.12 [8]	0:34.93	-2
		Robbie Dolan		1400m	1400m	(0:16.97)	(0:11.26)	(0:11.39)	(0:11.59)	(0:11.82)	(0:11.81)	(0:11.46)		
4	5	AUTORA	1	65.8	0:11.02	1:38.02 [4]	1:21.72 [4]	1:10.70 [4]	0:59.37 [4]	0:47.68 [4]	0:35.69 [3]	0:23.65 [3]	0:35.69	-2
		Mark Du Plessis		Overall	1400m	(0:16.30)	(0:11.02)	(0:11.33)	(0:11.69)	(0:11.99)	(0:12.04)	(0:11.77)		
5	10	TRUST A KITTY	9	65.0	0:11.31	1:38.33 [5]	1:21.42 [8]	1:10.11 [8]	0:58.69 [9]	0:47.13 [8]	0:35.19 [9]	0:23.48 [9]	0:35.19	+0
		Taylor Marshall		400m	1400m	(0:16.91)	(0:11.31)	(0:11.42)	(0:11.56)	(0:11.94)	(0:11.71)	(0:11.42)		
6	11	AQUA ROSA	5	65.4	0:11.25	1:38.57 [6]	1:21.77 [7]	1:10.52 [7]	0:59.21 [7]	0:47.65 [7]	0:35.83 [6]	0:23.84 [6]	0:35.83	+5
		Marnu Potgieter		Overall	1400m	(0:16.80)	(0:11.25)	(0:11.31)	(0:11.56)	(0:11.82)	(0:11.99)	(0:11.68)		
7	6	BLISS MISS	7	67.2	0:11.07	1:38.92 [7]	1:22.96 [2]	1:11.89 [2]	1:00.52 [3]	0:48.75 [3]	0:36.59 [3]	0:24.50 [4]	0:36.59	+3
		Samantha Collett		Overall	1400m	(0:15.96)	(0:11.07)	(0:11.37)	(0:11.77)	(0:12.16)	(0:12.09)	(0:11.96)		
8	7	LET'SSHOWEM	8	66.4	0:11.01	1:39.46 [8]	1:23.44 [3]	1:12.43 [3]	1:01.22 [1]	0:49.52 [2]	0:37.32 [2]	0:25.29 [2]	0:37.32	+3
		Michael Rodd		Overall	1400m	(0:16.02)	(0:11.01)	(0:11.21)	(0:11.70)	(0:12.20)	(0:12.03)	(0:12.08)		
9	1	HAYAKU	11	67.7	0:11.08	1:39.65 [9]	1:23.81 [1]	1:12.73 [1]	1:01.41 [2]	0:49.83 [1]	0:37.67 [1]	0:25.57 [1]	0:37.67	+0
		Cejay Graham		1400m	1400m	(0:15.84)	(0:11.08)	(0:11.32)	(0:11.58)	(0:12.16)	(0:12.10)	(0:12.23)		

Scratched: Smokin' De Quo (#3), La Bella Diva (#9)

Report Created: Wed 28 February 2024 14:00 GMT (Note: Timing is based on position data)

- [] Ranking at each section and finish
- -:--- No data available at this section

NA No data available

SCN Saddle cloth number DNF Did not finish

Did Hot IIII

**DNT** Did not track



Page 1/11



Doomben QLD Professional Race 1: STRADBROKE SEASON ON SALE NOW Maiden Handicap -1640m 28 February 2024 - 13:12



### Track Rating: Good 4, Weather: Fine, Rail Position: +7m Entire

Sectio Field		S				200m 0:11.83 (0:11.83)			Last 600m 0:35.91	
Rank	TAE	3 Horse/Jockey	Barrier	Top Speed [km/h]	Fastest Section		Margin			Distance Travelled [m]
1	2	ICHIBAN	3	65.8	0:11.15	0:11.83 [1]	1:37.89		0:35.05	
		James Orman		Overall	1400m	(0:11.83)				
2	4	DISCOVER	4	64.8	0:11.30	0:11.73 [3]	0.04L		0:35.19	-2
		Ryan Maloney		Overall	1400m	(0:11.73)				
3	8	CAESAR CAKE	6	64.6	0:11.26	0:11.66 [6]	0.45L		0:34.93	-2
		Robbie Dolan		1400m	1400m	(0:11.66)				
4	5	AUTORA	1	65.8	0:11.02	0:11.88 [2]	0.79L		0:35.69	-2
		Mark Du Plessis		Overall	1400m	(0:11.88)				
5	10	TRUST A KITTY	9	65.0	0:11.31	0:12.06 [5]	2.61L		0:35.19	+0
		Taylor Marshall		400m	1400m	(0:12.06)				
6	11	AQUA ROSA	5	65.4	0:11.25	0:12.16 [9]	4.02L		0:35.83	+5
		Marnu Potgieter		Overall	1400m	(0:12.16)				
7	6	BLISS MISS	7	67.2	0:11.07	0:12.54 [8]	6.08L		0:36.59	+3
		Samantha Collett		Overall	1400m	(0:12.54)				
8	7	LET'SSHOWEM	8	66.4	0:11.01	0:13.21 [4]	9.26L		0:37.32	+3
		Michael Rodd		Overall	1400m	(0:13.21)				
9	1	HAYAKU	11	67.7	0:11.08	0:13.34 [7]	10.36L		0:37.67	+0
		Cejay Graham		1400m	1400m	(0:13.34)				

Scratched: Smokin' De Quo (#3), La Bella Diva (#9)

Report Created: Wed 28 February 2024 14:00 GMT (Note: Timing is based on position data)

[] Ranking at each section and finish

-:--- No data available at this section

NA No data available

SCN Saddle cloth number DNF Did not finish

NF Did hot inits

**DNT** Did not track



Page 2/11

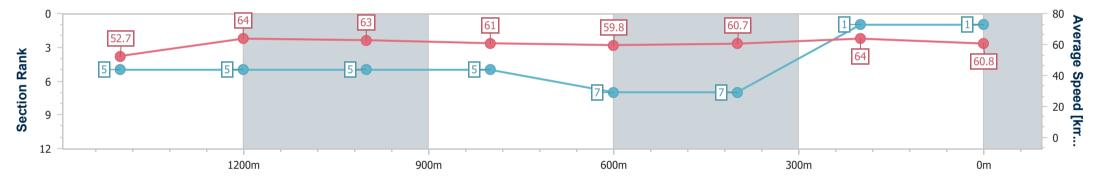
Horse/Jockey Name	Ichiban
Final Rank	1
Fastest Section Time (Section)	0:11.15 (1400m)
Top Speed [km/h] (Section)	65.8 (Overall)
Race State	Finished

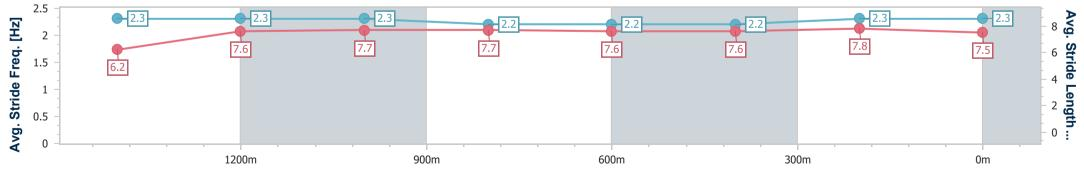




28 February 2024 - 13:12 Track Rating: Good 4, Weather: Fine, Rail Position: +7m Entire

Section	Overall	1400m	1200m	1000m	800m	600m	400m	200m			
Section Times	1:37.89 [1] (0:16.39)	1:21.50 [5] (0:11.15)	1:10.35 [5] (0:11.41)	0:58.94 [5] (0:11.84)	0:47.10 [5] (0:12.05)	0:35.05 [7] (0:11.93)	0:23.12 [7] (0:11.29)	0:11.83 [1] (0:11.83)			
Average Speed [km/h]	52.7	64.0	63.0	61.0	59.8	60.7	64.0	60.8			
Top Speed [km/h]	65.8	65.2	63.7	63.1	61.9	63.7	65.5	62.5			
Avg. Dist. to Rail [m]	1.4	1.5	0.4	0.7	0.3	0.9	1.9	0.8			
Avg. Stride Freq. [Hz]	2.3	2.3	2.3	2.2	2.2	2.2	2.3	2.3			
Avg. Stride Length [m]	6.2	7.6	7.7	7.7	7.6	7.6	7.8	7.5			l





Report Created: Wed 28 February 2024 14:00 GMT+10

[] Ranking at each section and finish

-:--- No data available at this section

**NA** No data available



Page 3/11

Horse/Jockey Name	Discover
Final Rank	2
Fastest Section Time (Section)	0:11.30 (1400m)
Top Speed [km/h] (Section)	64.8 (Overall)
Race State	Finished

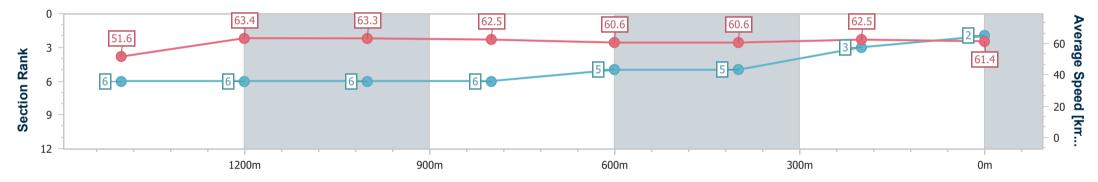


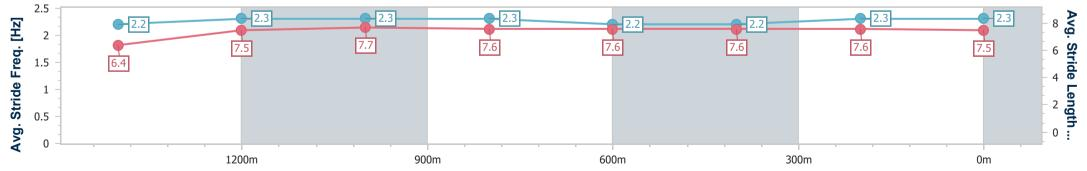
Doomben QLD Professional Race 1: STRADBROKE SEASON ON SALE NOW Maiden Handicap - 1640m



28 February 2024 - 13:12 Track Rating: Good 4, Weather: Fine, Rail Position: +7m Entire

Section	Overall	1400m	1200m	1000m	800m	600m	400m	200m	
Section Times	1:37.89 [2] (0:16.67)	1:21.22 [6] (0:11.30)	1:09.92 [6] (0:11.35)	0:58.57 [6] (0:11.51)	0:47.06 [6] (0:11.87)	0:35.19 [5] (0:11.88)	0:23.31 [5] (0:11.58)	0:11.73 [3] (0:11.73)	
Average Speed [km/h]	51.6	63.4	63.3	62.5	60.6	60.6	62.5	61.4	
Top Speed [km/h]	64.8	64.6	63.7	63.8	61.3	61.3	64.0	63.4	
Avg. Dist. to Rail [m]	1.9	1.4	0.7	1.1	0.3	0.2	3.7	2.7	
Avg. Stride Freq. [Hz]	2.2	2.3	2.3	2.3	2.2	2.2	2.3	2.3	
Avg. Stride Length [m]	6.4	7.5	7.7	7.6	7.6	7.6	7.6	7.5	





Report Created: Wed 28 February 2024 14:00 GMT+10

[] Ranking at each section and finish

No data available at this section (-1) =

No data available NA



Page 4/11

A	
- 11	

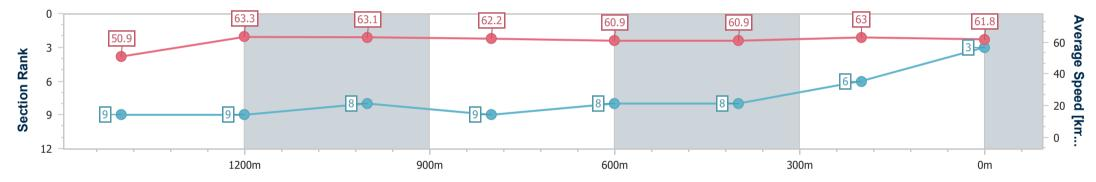
Horse/Jockey Name	Caesar Cake
Final Rank	3
Fastest Section Time (Section)	0:11.26 (1400m)
Top Speed [km/h] (Section)	64.6 (1400m)
Race State	Finished

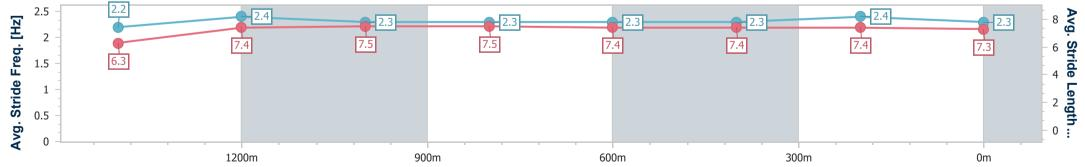




28 February 2024 - 13:12 Track Rating: Good 4, Weather: Fine, Rail Position: +7m Entire

Section	Overall	1400m	1200m	1000m	800m	600m	400m	200m
Section Times	1:37.96 [3] (0:16.97)	1:20.99 [9] (0:11.26)	1:09.73 [9] (0:11.39)	0:58.34 [8] (0:11.59)	0:46.75 [9] (0:11.82)	0:34.93 [8] (0:11.81)	0:23.12 [8] (0:11.46)	0:11.66 [6] (0:11.66)
Average Speed [km/h]	50.9	63.3	63.1	62.2	60.9	60.9	63.0	61.8
Top Speed [km/h]	64.4	64.6	64.2	63.0	61.8	63.2	64.3	64.0
Avg. Dist. to Rail [m]	2.6	1.5	0.5	0.2	0.2	0.2	3.0	4.2
Avg. Stride Freq. [Hz]	2.2	2.4	2.3	2.3	2.3	2.3	2.4	2.3
Avg. Stride Length [m]	6.3	7.4	7.5	7.5	7.4	7.4	7.4	7.3





Report Created: Wed 28 February 2024 14:00 GMT+10

[] Ranking at each section and finish

-:--- No data available at this section

**NA** No data available



Page 5/11

Horse/Jockey Name	Autora
Final Rank	4
Fastest Section Time (Section)	0:11.02 (1400m)
Гор Speed [km/h] (Section)	65.8 (Overall)
Race State	Finished





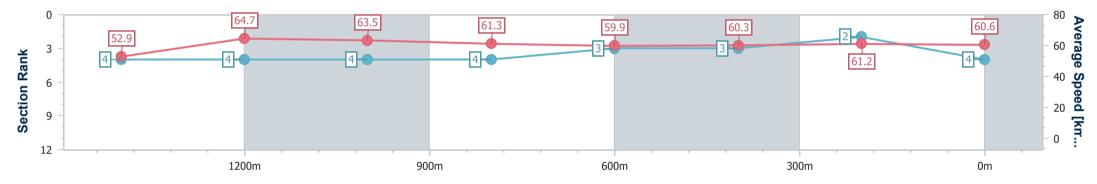
Page 6/11

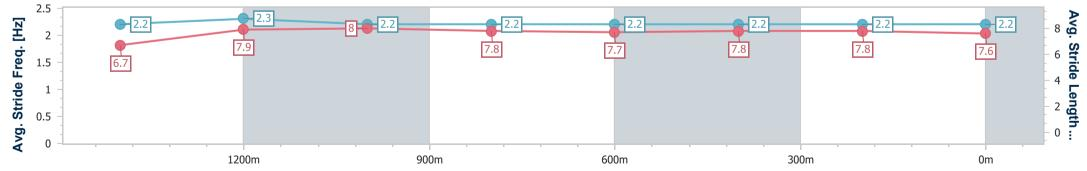
TRIPLESDATA

28 February 2024 - 13:12 Track Rating: Good 4, Weather: Fine, Rail Position: +7m Entire

data processed by

Section	Overall	1400m	1200m	1000m	800m	600m	400m	200m	
Section Times	1:38.02 [4] (0:16.30)	1:21.72 [4] (0:11.02)	1:10.70 [4] (0:11.33)	0:59.37 [4] (0:11.69)	0:47.68 [4] (0:11.99)	0:35.69 [3] (0:12.04)	0:23.65 [3] (0:11.77)	0:11.88 [2] (0:11.88)	
Average Speed [km/h]	52.9	64.7	63.5	61.3	59.9	60.3	61.2	60.6	
Top Speed [km/h]	65.8	65.0	64.3	63.4	60.6	61.1	62.3	62.2	
Avg. Dist. to Rail [m]	1.6	1.6	0.5	1.2	0.6	0.9	1.6	0.9	
Avg. Stride Freq. [Hz]	2.2	2.3	2.2	2.2	2.2	2.2	2.2	2.2	
Avg. Stride Length [m]	6.7	7.9	8.0	7.8	7.7	7.8	7.8	7.6	





### Report Created: Wed 28 February 2024 14:00 GMT+10

[] Ranking at each section and finish

-:--- No data available at this section

**NA** No data available

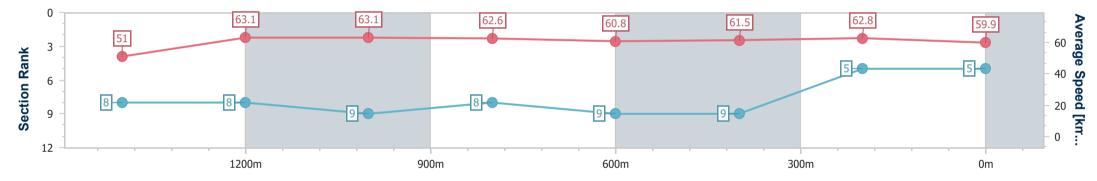
Horse/Jockey Name	Trust A Kitty
Final Rank	5
Fastest Section Time (Section)	0:11.31 (1400m)
Top Speed [km/h] (Section)	65.0 (400m)
Race State	Finished

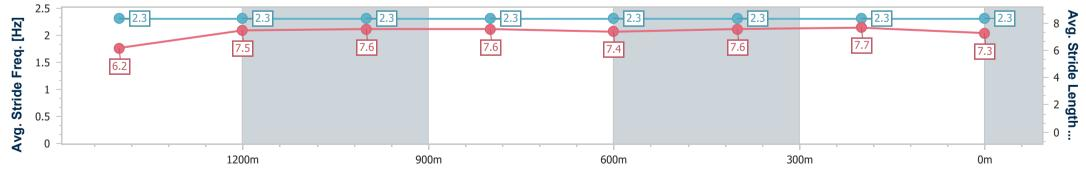




28 February 2024 - 13:12 Track Rating: Good 4, Weather: Fine, Rail Position: +7m Entire

Section	Overall	1400m	1200m	1000m	800m	600m	400m	200m	
Section Times	1:38.33 [5] (0:16.91)	1:21.42 [8] (0:11.31)	1:10.11 [8] (0:11.42)	0:58.69 [9] (0:11.56)	0:47.13 [8] (0:11.94)	0:35.19 [9] (0:11.71)	0:23.48 [9] (0:11.42)	0:12.06 [5] (0:12.06)	
Average Speed [km/h]	51.0	63.1	63.1	62.6	60.8	61.5	62.8	59.9	
Top Speed [km/h]	64.1	63.8	63.3	62.9	61.4	63.1	65.0	61.0	
Avg. Dist. to Rail [m]	3.2	1.2	1.1	1.5	1.6	0.6	0.5	0.5	
Avg. Stride Freq. [Hz]	2.3	2.3	2.3	2.3	2.3	2.3	2.3	2.3	
Avg. Stride Length [m]	6.2	7.5	7.6	7.6	7.4	7.6	7.7	7.3	





Report Created: Wed 28 February 2024 14:00 GMT+10

[] Ranking at each section and finish

-:--- No data available at this section

**NA** No data available



Page 7/11

Horse/Jockey Name	Aqua Rosa
Final Rank	6
Fastest Section Time (Section)	0:11.25 (1400m)
Top Speed [km/h] (Section)	65.4 (Overall)
Race State	Finished





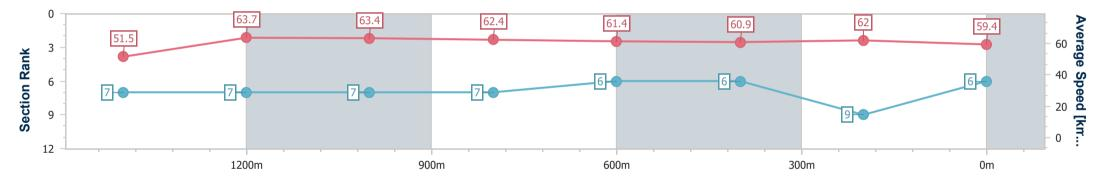
Page 8/11

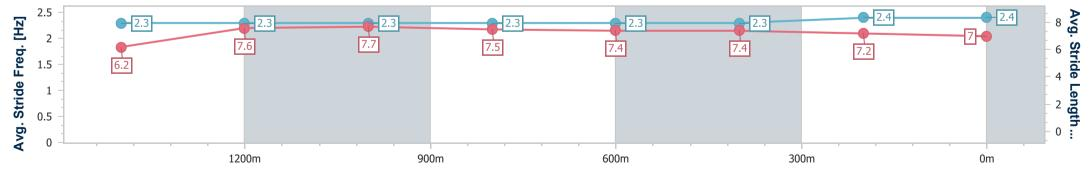
TRIPLESDATA

28 February 2024 - 13:12 Track Rating: Good 4, Weather: Fine, Rail Position: +7m Entire

data processed by

Section	Overall	1400m	1200m	1000m	800m	600m	400m	200m			
Section Times	1:38.57 [6] (0:16.80)	1:21.77 [7] (0:11.25)	1:10.52 [7] (0:11.31)	0:59.21 [7] (0:11.56)	0:47.65 [7] (0:11.82)	0:35.83 [6] (0:11.99)	0:23.84 [6] (0:11.68)	0:12.16 [9] (0:12.16)			
Average Speed [km/h]	51.5	63.7	63.4	62.4	61.4	60.9	62.0	59.4			
Top Speed [km/h]	65.4	64.4	64.2	63.9	62.2	62.8	63.3	61.7			
Avg. Dist. to Rail [m]	2.4	1.1	0.6	0.4	1.7	2.2	5.4	5.2			
Avg. Stride Freq. [Hz]	2.3	2.3	2.3	2.3	2.3	2.3	2.4	2.4			
Avg. Stride Length [m]	6.2	7.6	7.7	7.5	7.4	7.4	7.2	7.0			





Report Created: Wed 28 February 2024 14:00 GMT+10

[] Ranking at each section and finish

-:--- No data available at this section

**NA** No data available

Horse/Jockey Name	Bliss Miss
Final Rank	7
Fastest Section Time (Section)	0:11.07 (1400m)
Top Speed [km/h] (Section)	67.2 (Overall)
Race State	Finished

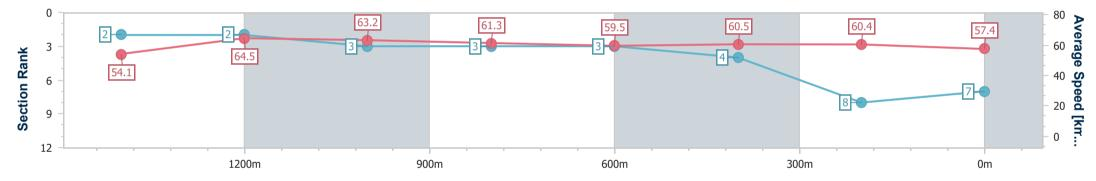


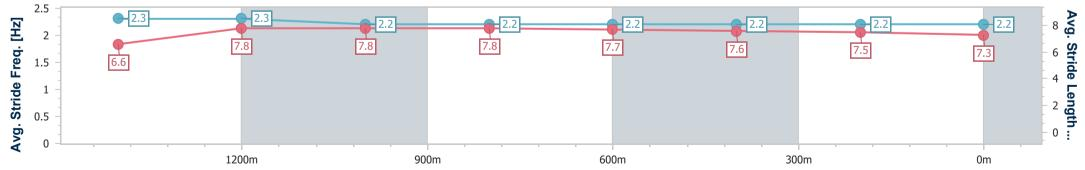
Doomben QLD Professional Race 1: STRADBROKE SEASON ON SALE NOW Maiden Handicap - 1640m



28 February 2024 - 13:12 Track Rating: Good 4, Weather: Fine, Rail Position: +7m Entire

Section	Overall	1400m	1200m	1000m	800m	600m	400m	200m			
Section Times	1:38.92 [7] (0:15.96)	1:22.96 [2] (0:11.07)	1:11.89 [2] (0:11.37)	1:00.52 [3] (0:11.77)	0:48.75 [3] (0:12.16)	0:36.59 [3] (0:12.09)	0:24.50 [4] (0:11.96)	0:12.54 [8] (0:12.54)			
Average Speed [km/h]	54.1	64.5	63.2	61.3	59.5	60.5	60.4	57.4			
Top Speed [km/h]	67.2	66.2	63.9	62.1	61.4	61.2	61.5	59.5			
Avg. Dist. to Rail [m]	2.6	1.4	0.2	0.4	1.9	2.3	2.7	3.7			
Avg. Stride Freq. [Hz]	2.3	2.3	2.2	2.2	2.2	2.2	2.2	2.2			
Avg. Stride Length [m]	6.6	7.8	7.8	7.8	7.7	7.6	7.5	7.3			





Report Created: Wed 28 February 2024 14:00 GMT+10

[] Ranking at each section and finish

No data available at this section (-1) =

No data available NA



Page 9/11

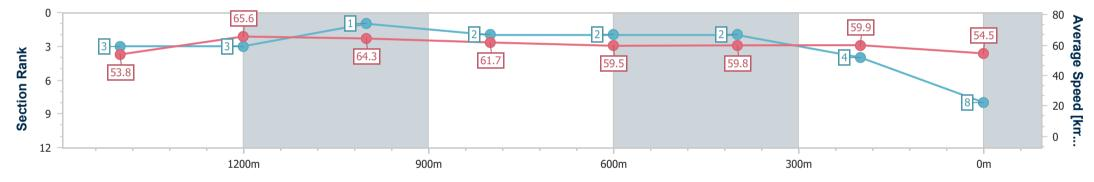
Horse/Jockey Name	Let'sshowem
Final Rank	8
Fastest Section Time (Section)	0:11.01 (1400m)
Top Speed [km/h] (Section)	66.4 (Overall)
Race State	Finished

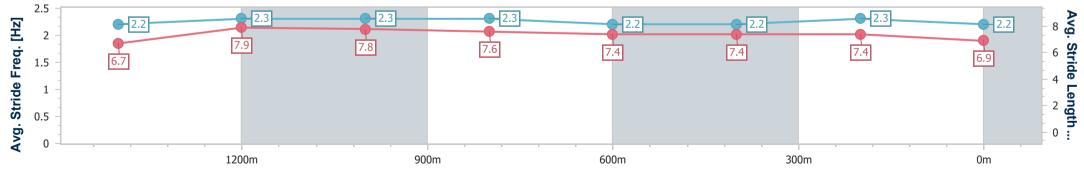




28 February 2024 - 13:12 Track Rating: Good 4, Weather: Fine, Rail Position: +7m Entire

Section	Overall	1400m	1200m	1000m	800m	600m	400m	200m	
Section Times	1:39.46 [8] (0:16.02)	1:23.44 [3] (0:11.01)	1:12.43 [3] (0:11.21)	1:01.22 [1] (0:11.70)	0:49.52 [2] (0:12.20)	0:37.32 [2] (0:12.03)	0:25.29 [2] (0:12.08)	0:13.21 [4] (0:13.21)	
Average Speed [km/h]	53.8	65.6	64.3	61.7	59.5	59.8	59.9	54.5	
Top Speed [km/h]	66.4	66.4	65.1	62.9	60.4	60.7	60.9	58.9	
Avg. Dist. to Rail [m]	3.7	0.4	0.9	1.3	1.2	0.6	1.8	1.7	
Avg. Stride Freq. [Hz]	2.2	2.3	2.3	2.3	2.2	2.2	2.3	2.2	
Avg. Stride Length [m]	6.7	7.9	7.8	7.6	7.4	7.4	7.4	6.9	





Report Created: Wed 28 February 2024 14:00 GMT+10

[] Ranking at each section and finish

-:--- No data available at this section

**NA** No data available



Page 10/11

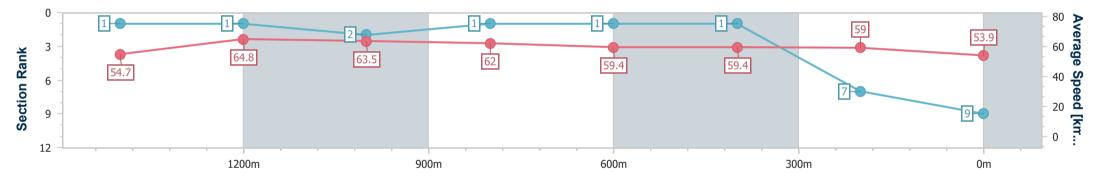
Horse/Jockey Name	Hayaku
Final Rank	9
Fastest Section Time (Section)	0:11.08 (1400m)
Top Speed [km/h] (Section)	67.7 (1400m)
Race State	Finished

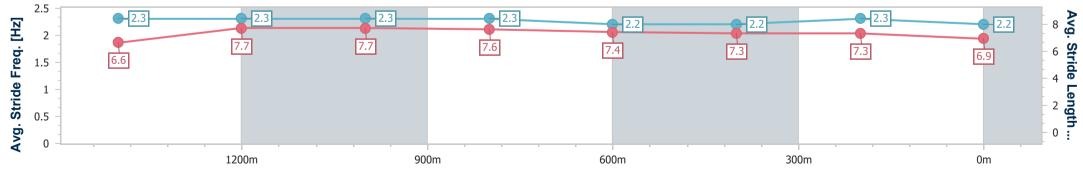




28 February 2024 - 13:12 Track Rating: Good 4, Weather: Fine, Rail Position: +7m Entire

Section	Overall	1400m	1200m	1000m	800m	600m	400m	200m			
Section Times	1:39.65 [9] (0:15.84)	1:23.81 [1] (0:11.08)	1:12.73 [1] (0:11.32)	1:01.41 [2] (0:11.58)	0:49.83 [1] (0:12.16)	0:37.67 [1] (0:12.10)	0:25.57 [1] (0:12.23)	0:13.34 [7] (0:13.34)			
Average Speed [km/h]	54.7	64.8	63.5	62.0	59.4	59.4	59.0	53.9			
Top Speed [km/h]	65.5	67.7	64.2	63.4	61.1	59.9	59.7	57.0			
Avg. Dist. to Rail [m]	5.8	1.0	0.6	0.9	0.5	0.3	0.3	0.5			
Avg. Stride Freq. [Hz]	2.3	2.3	2.3	2.3	2.2	2.2	2.3	2.2			
Avg. Stride Length [m]	6.6	7.7	7.7	7.6	7.4	7.3	7.3	6.9			





Report Created: Wed 28 February 2024 14:00 GMT+10

[] Ranking at each section and finish

-:--- No data available at this section

**NA** No data available



Page 11/11



## Race 2: RACECOURSE VILLAGE Class 1 Plate - 2040m

28 February 2024 - 13:44



### Track Rating: Good 4, Weather: Fine, Rail Position: +7m Entire

Sectio Field		i				Overall 2:05.48 (0:16.57)	1800m 1:48.91 (0:11.68)	1600m 1:37.23 (0:12.39)	1400m 1:24.84 (0:12.77)	1200m 1:12.07 (0:12.60)	1000m 0:59.47 (0:12.14)	800m 0:47.33 (0:11.74)	Last 600m 0:35.59	
Rank	TAE	Horse/Jockey	Barrier	Top Speed [km/h]	Fastest Section									Distance Travelled [m]
1	4	KADAVAR	5	63.7	0:11.50	2:05.48 [1]	1:48.04 [7]	1:36.12 [7]	1:23.95 [7]	1:11.18 [7]	0:58.68 [7]	0:46.47 [7]	0:34.77	
		Ryan Maloney		400m	400m	(0:17.44)	(0:11.92)	(0:12.17)	(0:12.77)	(0:12.50)	(0:12.21)	(0:11.70)	_	
2	1	DEMARCAY	8	65.1	0:11.44	2:05.48 [2]	1:47.97 [8]	1:36.00 [8]	1:23.86 [8]	1:11.02 [8]	0:58.49 [8]	0:46.40 [8]	0:34.86	+2
		James Orman		400m	400m	(0:17.51)	(0:11.97)	(0:12.14)	(0:12.84)	(0:12.53)	(0:12.09)	(0:11.54)		
3	6	DIVAZINO	3	63.3	0:11.67	2:05.94 [3]	1:49.07 [3]	1:37.12 [4]	1:24.87 [4]	1:12.14 [4]	0:59.57 [4]	0:47.42 [4]	0:35.71	-2
		Michael Cahill		600m	400m	(0:16.87)	(0:11.95)	(0:12.25)	(0:12.73)	(0:12.57)	(0:12.15)	(0:11.71)		
4	7	LAWBREAKER	4	63.7	0:11.58	2:06.00 [4]	1:48.84 [5]	1:36.89 [6]	1:24.75 [6]	1:11.97 [5]	0:59.34 [6]	0:47.25 [5]	0:35.61	+0
		Cejay Graham		600m	400m	(0:17.16)	(0:11.95)	(0:12.14)	(0:12.78)	(0:12.63)	(0:12.09)	(0:11.64)		
5	5	RHODES	6	64.1	0:11.58	2:06.33 [5]	1:49.76 [1]	1:38.08 [1]	1:25.69 [1]	1:12.92 [1]	1:00.28 [2]	0:48.04 [2]	0:36.27	-13
		Ryan Wiggins		Overall	600m	(0:16.57)	(0:11.68)	(0:12.39)	(0:12.77)	(0:12.64)	(0:12.24)	(0:11.77)		
6	8	LADY DEANNE	2	63.7	0:11.74	2:06.54 [6]	1:49.61 [4]	1:37.87 [3]	1:25.56 [3]	1:12.90 [3]	1:00.24 [3]	0:48.05 [3]	0:36.15	-10
		Melea Castle		Overall	1800m	(0:16.93)	(0:11.74)	(0:12.31)	(0:12.66)	(0:12.66)	(0:12.19)	(0:11.90)		
7	3	THE WELLIAN	1	63.6	0:11.65	2:06.99 [7]	1:49.83 [6]	1:37.94 [5]	1:25.75 [5]	1:12.94 [6]	1:00.36 [5]	0:48.19 [6]	0:36.50	-7
		Micheal Hellyer		Overall	600m	(0:17.16)	(0:11.89)	(0:12.19)	(0:12.81)	(0:12.58)	(0:12.17)	(0:11.69)		
8	2	RALLY	7	65.1	0:11.61	2:08.58 [8]	1:51.82 [2]	1:40.21 [2]	1:27.86 [2]	1:15.15 [2]	1:02.57 [1]	0:50.43 [1]	0:38.69	-1
		Damien Thornton		Overall	1800m	(0:16.76)	(0:11.61)	(0:12.35)	(0:12.71)	(0:12.58)	(0:12.14)	(0:11.74)		

Report Created: Wed 28 February 2024 15:07 GMT (Note: Timing is based on position data)

- [] Ranking at each section and finish
- -:--- No data available at this section

NA No data available

SCN Saddle cloth number

**DNF** Did not finish

DNT Did not track



Page 1/10



## Race 2: RACECOURSE VILLAGE Class 1 Plate - 2040m

28 February 2024 - 13:44



### Track Rating: Good 4, Weather: Fine, Rail Position: +7m Entire

Sectio Field		i				600m 0:35.59 (0:11.75)	400m 0:23.84 (0:11.89)	200m 0:11.95 (0:11.95)		Last 600m 0:35.59	
Rank	TAB	Horse/Jockey	Barrier	Top Speed [km/h]	Fastest Section				Margin		Distance Travelled [m]
1	4	KADAVAR	5	63.7	0:11.50	0:34.77 [8]	0:23.09 [8]	0:11.59 [5]	2:05.48	0:34.77	
		Ryan Maloney		400m	400m	(0:11.68)	(0:11.50)	(0:11.59)			
2	1	DEMARCAY	8	65.1	0:11.44	0:34.86 [7]	0:23.39 [5]	0:11.95 [1]	0.04L	0:34.86	+2
		James Orman		400m	400m	(0:11.47)	(0:11.44)	(0:11.95)			
3	6	DIVAZINO	3	63.3	0:11.67	0:35.71 [3]	0:23.92 [3]	0:12.25 [3]	2.74L	0:35.71	-2
		Michael Cahill		600m	400m	(0:11.79)	(0:11.67)	(0:12.25)			
4	7	LAWBREAKER	4	63.7	0:11.58	0:35.61 [5]	0:23.92 [4]	0:12.34 [2]	3.05L	0:35.61	+0
		Cejay Graham		600m	400m	(0:11.69)	(0:11.58)	(0:12.34)			
5	5	RHODES	6	64.1	0:11.58	0:36.27 [2]	0:24.69 [1]	0:12.58 [4]	4.99L	0:36.27	-13
		Ryan Wiggins		Overall	600m	(0:11.58)	(0:12.11)	(0:12.58)			
6	8	LADY DEANNE	2	63.7	0:11.74	0:36.15 [4]	0:24.37 [7]	0:12.43 [6]	6.25L	0:36.15	-10
		Melea Castle		Overall	1800m	(0:11.78)	(0:11.94)	(0:12.43)			
7	3	THE WELLIAN	1	63.6	0:11.65	0:36.50 [6]	0:24.85 [6]	0:12.84 [7]	8.9L	0:36.50	-7
		Micheal Hellyer		Overall	600m	(0:11.65)	(0:12.01)	(0:12.84)			
8	2	RALLY	7	65.1	0:11.61	0:38.69 [1]	0:26.79 [2]	0:14.32 [8]	18.24L	0:38.69	-1
		Damien Thornton		Overall	1800m	(0:11.90)	(0:12.47)	(0:14.32)			

Report Created: Wed 28 February 2024 15:07 GMT (Note: Timing is based on position data)

- [] Ranking at each section and finish
- -:--.- No data available at this section

NA No data available

- SCN Saddle cloth number
- **DNF** Did not finish

**DNT** Did not track



Horse/Jockey Name	Kadavar
Final Rank	1
Fastest Section Time (Section)	0:11.50 (400m)
Top Speed [km/h] (Section)	63.7 (400m)
Race State	Finished

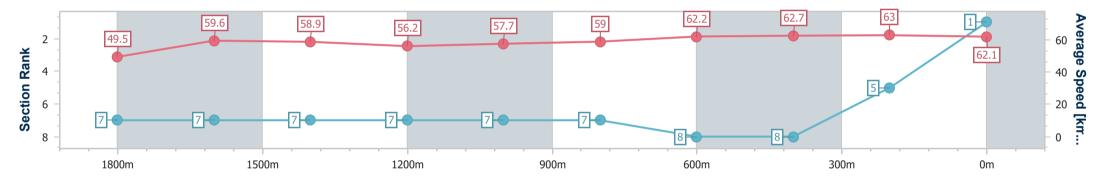


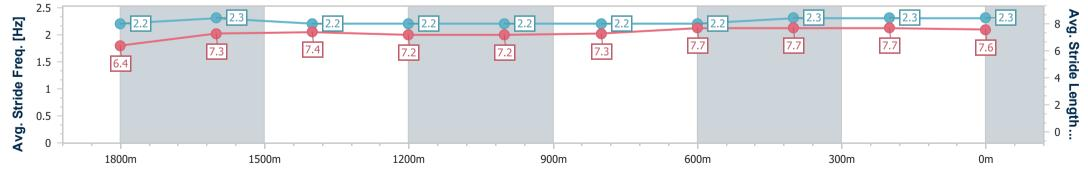


Track Rating: Good 4, Weather: Fine, Rail Position: +7m Entire

Section	Overall	1800m	1600m	1400m	1200m	1000m	800m	600m	400m	200m		
Section Times	2:05.48 [1] (0:17.44)	1:48.04 [7] (0:11.92)	1:36.12 [7] (0:12.17)	1:23.95 [7] (0:12.77)	1:11.18 [7] (0:12.50)	0:58.68 [7] (0:12.21)	0:46.47 [7] (0:11.70)	0:34.77 [8] (0:11.68)	0:23.09 [8] (0:11.50)	0:11.59 [5] (0:11.59)		
Average Speed [km/h]	49.5	59.6	58.9	56.2	57.7	59.0	62.2	62.7	63.0	62.1		
Top Speed [km/h]	63.4	63.3	60.1	57.4	59.2	61.8	62.3	63.5	63.7	63.4		
Avg. Dist. to Rail [m]	2.2	2.0	1.5	0.5	0.7	0.5	2.2	2.7	3.4	3.9		
Avg. Stride Freq. [Hz]	2.2	2.3	2.2	2.2	2.2	2.2	2.2	2.3	2.3	2.3		
Avg. Stride Length [m]	6.4	7.3	7.4	7.2	7.2	7.3	7.7	7.7	7.7	7.6		

TAB





Report Created: Wed 28 February 2024 15:07 GMT+10

[] Ranking at each section and finish

-:--- No data available at this section

**NA** No data available



Page 3/10

Demarcay
2
0:11.44 (400m)
65.1 (400m)
Finished

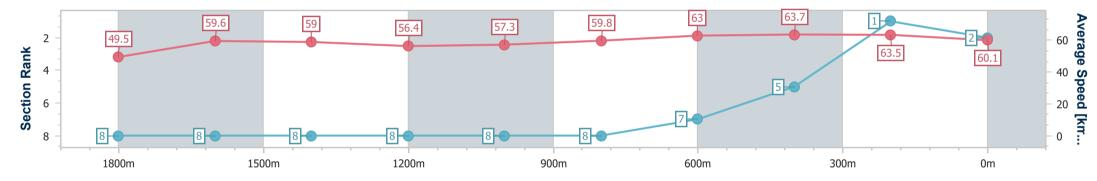


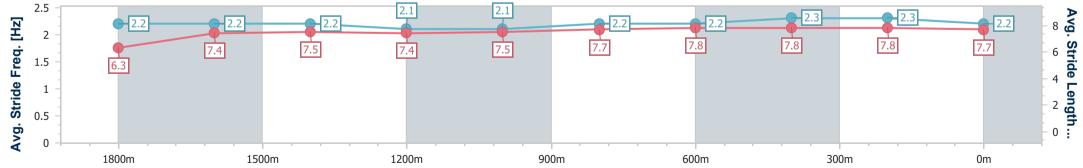


Track Rating: Good 4, Weather: Fine, Rail Position: +7m Entire

Section	Overall	1800m	1600m	1400m	1200m	1000m	800m	600m	400m	200m		
Section Times	2:05.48 [2] (0:17.51)	1:47.97 [8] (0:11.97)	1:36.00 [8] (0:12.14)	1:23.86 [8] (0:12.84)	1:11.02 [8] (0:12.53)	0:58.49 [8] (0:12.09)	0:46.40 [8] (0:11.54)	0:34.86 [7] (0:11.47)	0:23.39 [5] (0:11.44)	0:11.95 [1] (0:11.95)		
Average Speed [km/h]	49.5	59.6	59.0	56.4	57.3	59.8	63.0	63.7	63.5	60.1		
Top Speed [km/h]	63.7	62.7	60.8	57.1	58.9	62.7	63.8	65.0	65.1	61.6		
Avg. Dist. to Rail [m]	3.6	1.3	1.2	0.6	1.6	1.5	1.8	3.0	3.8	2.2		
Avg. Stride Freq. [Hz]	2.2	2.2	2.2	2.1	2.1	2.2	2.2	2.3	2.3	2.2		
Avg. Stride Length [m]	6.3	7.4	7.5	7.4	7.5	7.7	7.8	7.8	7.8	7.7		

TAB





Report Created: Wed 28 February 2024 15:07 GMT+10

[] Ranking at each section and finish

-:--- No data available at this section

NA No data available



Page 4/10

<u>}</u>	

Horse/Jockey Name	Divazino
Final Rank	3
Fastest Section Time (Section)	0:11.67 (400m)
Top Speed [km/h] (Section)	63.3 (600m)
Race State	Finished

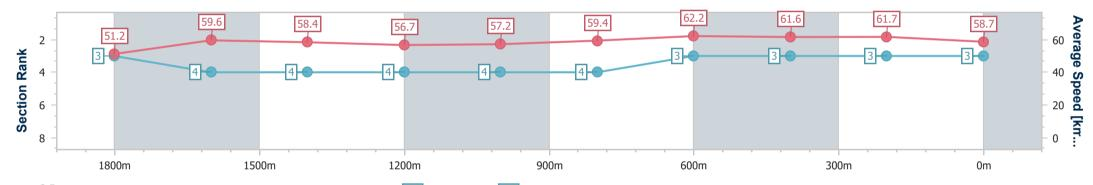


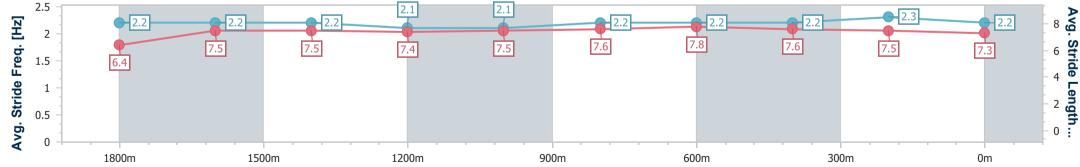


Track Rating: Good 4, Weather: Fine, Rail Position: +7m Entire

Section	Overall	1800m	1600m	1400m	1200m	1000m	800m	600m	400m	200m
Section Times	2:05.94 [3] (0:16.87)	1:49.07 [3] (0:11.95)	1:37.12 [4] (0:12.25)	1:24.87 [4] (0:12.73)	1:12.14 [4] (0:12.57)	0:59.57 [4] (0:12.15)	0:47.42 [4] (0:11.71)	0:35.71 [3] (0:11.79)	0:23.92 [3] (0:11.67)	0:12.25 [3] (0:12.25)
Average Speed [km/h]	51.2	59.6	58.4	56.7	57.2	59.4	62.2	61.6	61.7	58.7
Top Speed [km/h]	63.0	61.9	60.1	57.4	58.6	61.7	63.0	63.3	62.5	60.8
Avg. Dist. to Rail [m]	1.4	1.7	1.5	0.6	2.0	1.5	1.6	1.6	0.9	0.5
Avg. Stride Freq. [Hz]	2.2	2.2	2.2	2.1	2.1	2.2	2.2	2.2	2.3	2.2
Avg. Stride Length [m]	6.4	7.5	7.5	7.4	7.5	7.6	7.8	7.6	7.5	7.3

TAB





Report Created: Wed 28 February 2024 15:07 GMT+10

[] Ranking at each section and finish

-:--- No data available at this section

NA No data available



Page 5/10

Horse/Jockey Name	Lawbreaker
Final Rank	4
Fastest Section Time (Section)	0:11.58 (400m)
Top Speed [km/h] (Section)	63.7 (600m)
Race State	Finished

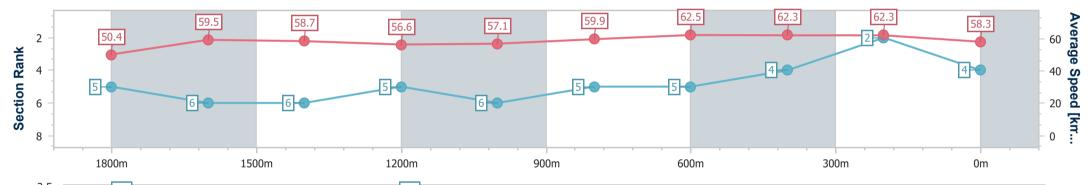


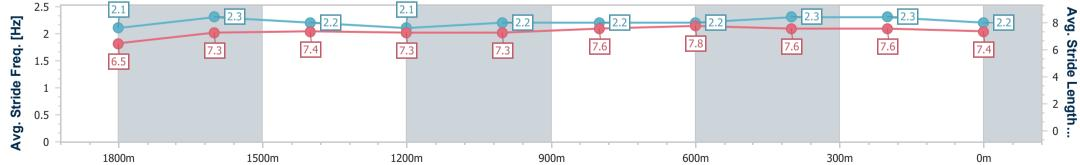


Track Rating: Good 4, Weather: Fine, Rail Position: +7m Entire

Section	Overall	1800m	1600m	1400m	1200m	1000m	800m	600m	400m	200m		
Section Times	2:06.00 [4] (0:17.16)	1:48.84 [5] (0:11.95)	1:36.89 [6] (0:12.14)	1:24.75 [6] (0:12.78)	1:11.97 [5] (0:12.63)	0:59.34 [6] (0:12.09)	0:47.25 [5] (0:11.64)	0:35.61 [5] (0:11.69)	0:23.92 [4] (0:11.58)	0:12.34 [2] (0:12.34)		
Average Speed [km/h]	50.4	59.5	58.7	56.6	57.1	59.9	62.5	62.3	62.3	58.3		
Top Speed [km/h]	62.5	61.9	60.5	57.3	58.3	62.3	63.5	63.7	63.4	60.6		
Avg. Dist. to Rail [m]	1.5	1.9	1.9	0.7	2.2	2.1	2.3	2.4	1.9	1.7		
Avg. Stride Freq. [Hz]	2.1	2.3	2.2	2.1	2.2	2.2	2.2	2.3	2.3	2.2		
Avg. Stride Length [m]	6.5	7.3	7.4	7.3	7.3	7.6	7.8	7.6	7.6	7.4		

TAB





Report Created: Wed 28 February 2024 15:07 GMT+10

[] Ranking at each section and finish

-:--- No data available at this section

**NA** No data available



Page 6/10

Horse/Jockey Name	Rhodes
Final Rank	5
Fastest Section Time (Section)	0:11.58 (600m)
Top Speed [km/h] (Section)	64.1 (Overall)
Race State	Finished

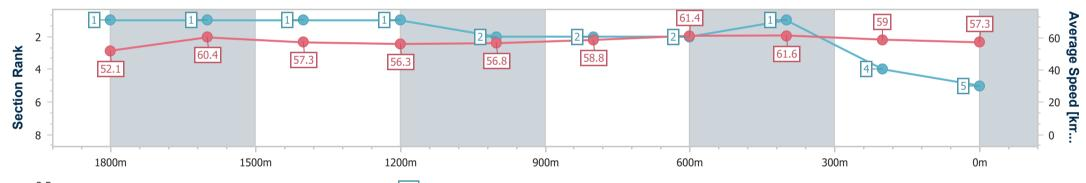


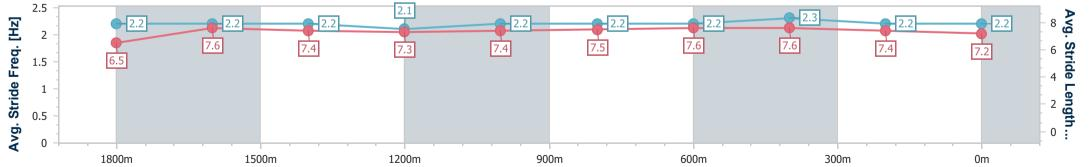


Track Rating: Good 4, Weather: Fine, Rail Position: +7m Entire

Section	Overall	1800m	1600m	1400m	1200m	1000m	800m	600m	400m	200m		
Section Times	2:06.33 [5] (0:16.57)	1:49.76 [1] (0:11.68)	1:38.08 [1] (0:12.39)	1:25.69 [1] (0:12.77)	1:12.92 [1] (0:12.64)	1:00.28 [2] (0:12.24)	0:48.04 [2] (0:11.77)	0:36.27 [2] (0:11.58)	0:24.69 [1] (0:12.11)	0:12.58 [4] (0:12.58)		
Average Speed [km/h]	52.1	60.4	57.3	56.3	56.8	58.8	61.4	61.6	59.0	57.3		
Top Speed [km/h]	64.1	61.3	58.9	56.9	59.0	60.0	62.9	63.0	61.6	60.2		
Avg. Dist. to Rail [m]	2.3	3.6	2.5	0.8	1.0	0.6	0.1	1.4	1.7	1.1		
Avg. Stride Freq. [Hz]	2.2	2.2	2.2	2.1	2.2	2.2	2.2	2.3	2.2	2.2		
Avg. Stride Length [m]	6.5	7.6	7.4	7.3	7.4	7.5	7.6	7.6	7.4	7.2		

TAB





Report Created: Wed 28 February 2024 15:07 GMT+10

[] Ranking at each section and finish

-:--- No data available at this section

NA No data available



Page 7/10

Horse/Jockey Name	Lady Deanne
Final Rank	6
Fastest Section Time (Section)	0:11.74 (1800m)
Top Speed [km/h] (Section)	63.7 (Overall)
Race State	Finished

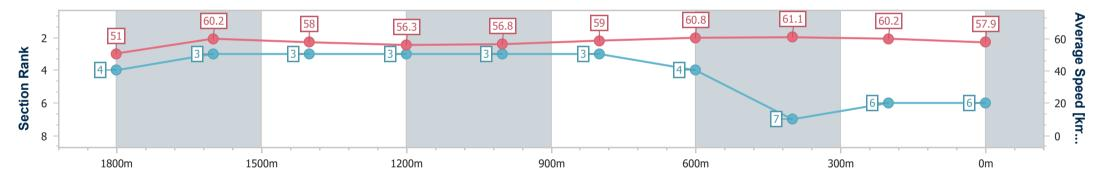


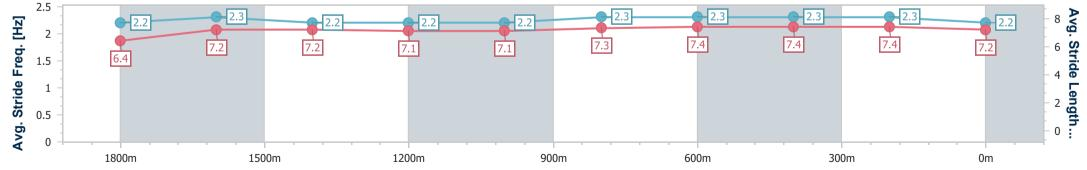


Track Rating: Good 4, Weather: Fine, Rail Position: +7m Entire

Section	Overall	1800m	1600m	1400m	1200m	1000m	800m	600m	400m	200m
Section Times	2:06.54 [6] (0:16.93)	1:49.61 [4] (0:11.74)	1:37.87 [3] (0:12.31)	1:25.56 [3] (0:12.66)	1:12.90 [3] (0:12.66)	1:00.24 [3] (0:12.19)	0:48.05 [3] (0:11.90)	0:36.15 [4] (0:11.78)	0:24.37 [7] (0:11.94)	0:12.43 [6] (0:12.43)
Average Speed [km/h]	51.0	60.2	58.0	56.3	56.8	59.0	60.8	61.1	60.2	57.9
Top Speed [km/h]	63.7	61.6	59.8	57.3	58.6	61.2	61.9	61.9	61.0	59.7
Avg. Dist. to Rail [m]	1.7	3.0	2.7	1.4	0.5	0.2	1.0	0.4	1.5	1.5
Avg. Stride Freq. [Hz]	2.2	2.3	2.2	2.2	2.2	2.3	2.3	2.3	2.3	2.2
Avg. Stride Length [m]	6.4	7.2	7.2	7.1	7.1	7.3	7.4	7.4	7.4	7.2

TAB





Report Created: Wed 28 February 2024 15:07 GMT+10

[] Ranking at each section and finish

-:--- No data available at this section

**NA** No data available



Page 8/10

Horse/Jockey Name	The Wellian
Final Rank	7
Fastest Section Time (Section)	0:11.65 (600m)
Top Speed [km/h] (Section)	63.6 (Overall)
Race State	Finished

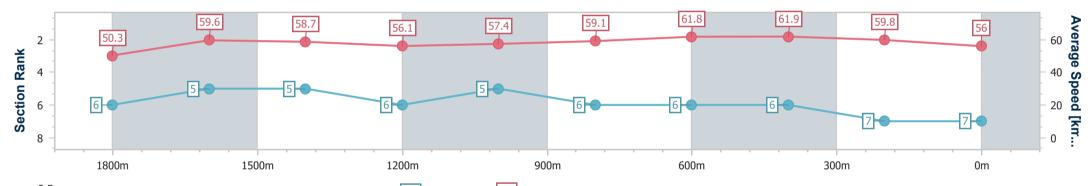


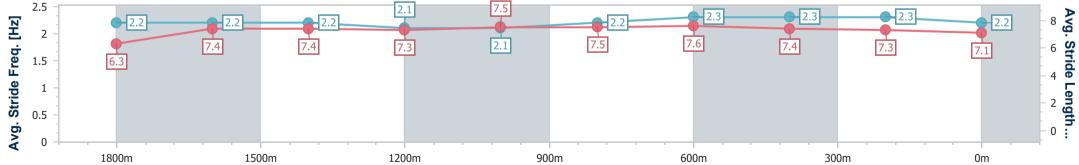


Track Rating: Good 4, Weather: Fine, Rail Position: +7m Entire

Section	Overall	1800m	1600m	1400m	1200m	1000m	800m	600m	400m	200m		
Section Times	2:06.99 [7] (0:17.16)	1:49.83 [6] (0:11.89)	1:37.94 [5] (0:12.19)	1:25.75 [5] (0:12.81)	1:12.94 [6] (0:12.58)	1:00.36 [5] (0:12.17)	0:48.19 [6] (0:11.69)	0:36.50 [6] (0:11.65)	0:24.85 [6] (0:12.01)	0:12.84 [7] (0:12.84)		
Average Speed [km/h]	50.3	59.6	58.7	56.1	57.4	59.1	61.8	61.9	59.8	56.0		
Top Speed [km/h]	63.6	63.0	59.8	56.7	57.9	61.9	62.3	62.8	60.9	58.7		
Avg. Dist. to Rail [m]	2.1	2.9	1.4	0.5	0.4	0.3	0.7	0.4	0.7	0.6		
Avg. Stride Freq. [Hz]	2.2	2.2	2.2	2.1	2.1	2.2	2.3	2.3	2.3	2.2		
Avg. Stride Length [m]	6.3	7.4	7.4	7.3	7.5	7.5	7.6	7.4	7.3	7.1		

TAB





Report Created: Wed 28 February 2024 15:07 GMT+10

[] Ranking at each section and finish

-:--- No data available at this section

NA No data available



Page 9/10

Horse/Jockey Name	Rally
Final Rank	8
Fastest Section Time (Section)	0:11.61 (1800m)
Top Speed [km/h] (Section)	65.1 (Overall)
Race State	Finished

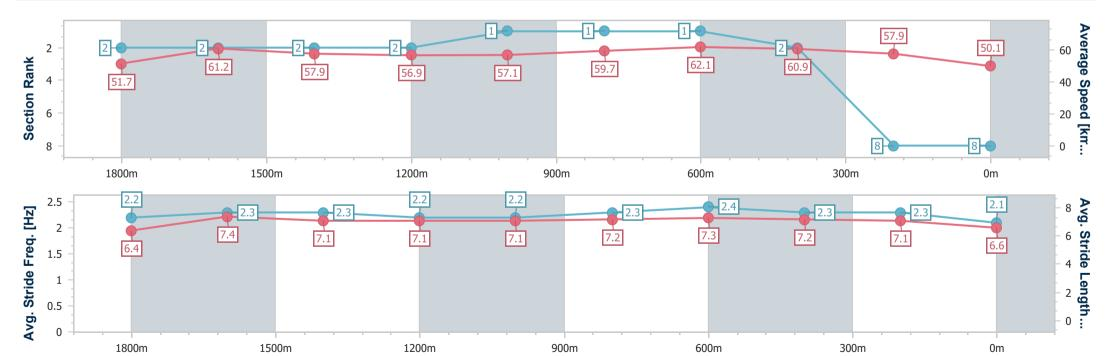




Track Rating: Good 4, Weather: Fine, Rail Position: +7m Entire

Section	Overall	1800m	1600m	1400m	1200m	1000m	800m	600m	400m	200m		
Section Times	2:08.58 [8] (0:16.76)	1:51.82 [2] (0:11.61)	1:40.21 [2] (0:12.35)	1:27.86 [2] (0:12.71)	1:15.15 [2] (0:12.58)	1:02.57 [1] (0:12.14)	0:50.43 [1] (0:11.74)	0:38.69 [1] (0:11.90)	0:26.79 [2] (0:12.47)	0:14.32 [8] (0:14.32)		
Average Speed [km/h]	51.7	61.2	57.9	56.9	57.1	59.7	62.1	60.9	57.9	50.1		
Top Speed [km/h]	65.1	63.4	60.0	57.6	57.9	61.5	63.1	63.4	59.4	55.4		
Avg. Dist. to Rail [m]	3.2	1.8	1.5	0.8	2.5	2.4	2.1	1.3	0.2	0.9		
Avg. Stride Freq. [Hz]	2.2	2.3	2.3	2.2	2.2	2.3	2.4	2.3	2.3	2.1		
Avg. Stride Length [m]	6.4	7.4	7.1	7.1	7.1	7.2	7.3	7.2	7.1	6.6		

TAB



Report Created: Wed 28 February 2024 15:07 GMT+10

[] Ranking at each section and finish

-:--- No data available at this section

**NA** No data available



Page 10/10



Race 3: SKY RACING Colts, Geldings and Entires Maiden Plate - 1200m

28 February 2024 - 14:19



### Track Rating: Good 4, Weather: Fine, Rail Position: +7m Entire

Secti Field		3				Overall 1:09.77 (0:13.09)	1000m 0:56.68 (0:10.93)	800m 0:45.75 (0:11.65)	600m 0:34.10 (0:11.59)	400m 0:22.51 (0:11.04)	200m 0:11.47 (0:11.47)		Last 600m 0:34.10	
Rank	TAE	B Horse/Jockey	Barrier	Top Speed [km/h]	Fastest Section							Margin		Distance Travelled [m]
1	18	MAJESTIC BOOM	8	67.7	0:10.89	1:09.77 [1]	0:56.62 [2]	0:45.52 [3]	0:33.85 [3]	0:22.23 [4]	0:11.34 [2]	1:09.77	0:33.85	
		Adin Thompson		Overall	400m	(0:13.15)	(0:11.10)	(0:11.67)	(0:11.62)	(0:10.89)	(0:11.34)			
2	10	HELL AND BACK	14	70.5	0:10.93	1:09.81 [2]	0:56.72 [1]	0:45.79 [1]	0:34.14 [1]	0:22.55 [1]	0:11.51 [1]	0.24L	0:34.14	+0
		James Orman		1000m	1000m	(0:13.09)	(0:10.93)	(0:11.65)	(0:11.59)	(0:11.04)	(0:11.51)			
3	17	EXCEED SPEED	6	67.3	0:10.97	1:10.13 [3]	0:56.74 [4]	0:45.64 [5]	0:33.95 [5]	0:22.32 [5]	0:11.35 [6]	2.16L	0:33.95	+3
		Michael Rodd		400m	400m	(0:13.39)	(0:11.10)	(0:11.69)	(0:11.63)	(0:10.97)	(0:11.35)			
4	1	CAREFUL MISSILE	7	67.1	0:10.95	1:10.19 [4]	0:56.76 [5]	0:45.81 [4]	0:34.21 [4]	0:22.66 [3]	0:11.56 [4]	2.47L	0:34.21	+5
		Melea Castle		1000m	1000m	(0:13.43)	(0:10.95)	(0:11.60)	(0:11.55)	(0:11.10)	(0:11.56)			
5	3	HOT SUMMER	16	67.8	0:10.84	1:10.22 [5]	0:56.53 [8]	0:45.23 [9]	0:33.51 [9]	0:22.03 [9]	0:11.19 [9]	2.67L	0:33.51	+4
		Justin Huxtable		400m	400m	(0:13.69)	(0:11.30)	(0:11.72)	(0:11.48)	(0:10.84)	(0:11.19)			
6	2	HELL APPROACHING	2	68.4	0:10.82	1:10.38 [6]	0:56.63 [9]	0:45.59 [8]	0:33.96 [8]	0:22.50 [8]	0:11.68 [5]	3.6L	0:33.96	+2
		Robbie Dolan		400m	400m	(0:13.75)	(0:11.04)	(0:11.63)	(0:11.46)	(0:10.82)	(0:11.68)			
7	6	WHISKY TRAIN	9	68.1	0:10.91	1:10.43 [7]	0:57.17 [3]	0:46.26 [2]	0:34.67 [2]	0:23.04 [2]	0:11.89 [3]	3.89L	0:34.67	+1
		Jake Bayliss		Overall	1000m	(0:13.26)	(0:10.91)	(0:11.59)	(0:11.63)	(0:11.15)	(0:11.89)			
8	8	BECAMO	10	67.4	0:10.98	1:10.56 [8]	0:56.99 [6]	0:45.91 [6]	0:34.35 [6]	0:22.68 [7]	0:11.70 [7]	4.65L	0:34.35	+10
		Mark Du Plessis		400m	400m	(0:13.57)	(0:11.08)	(0:11.56)	(0:11.67)	(0:10.98)	(0:11.70)			
9	5	SILVIO DANTE	12	67.3	0:10.88	1:10.56 [9]	0:56.63 [10]	0:45.36 [11]	0:33.62 [11]	0:22.18 [11]	0:11.30 [11]	4.68L	0:33.62	+4
		Taylor Marshall		400m	400m	(0:13.93)	(0:11.27)	(0:11.74)	(0:11.44)	(0:10.88)	(0:11.30)			
10	9	BOLD AS BRASS	5	67.1	0:11.02	1:10.66 [10]	0:57.03 [7]	0:46.01 [7]	0:34.34 [7]	0:22.84 [6]	0:11.74 [8]	5.28L	0:34.34	+7
		Sean Cormack		1000m	1000m	(0:13.63)	(0:11.02)	(0:11.67)	(0:11.50)	(0:11.10)	(0:11.74)			

Scratched: Tipped Off (#11), Vautin (#12), Zin Zan Ready (#13), Towers Hill (#15), Grape Expectations (#19)

Report Created: Wed 28 February 2024 15:16 GMT (Note: Timing is based on position data)

- [] Ranking at each section and finish
- -:--.-- No data available at this section

NA No data available

SCN Saddle cloth number

**DNF** Did not finish

**DNT** Did not track



Page 1/16



Race 3: SKY RACING Colts, Geldings and Entires Maiden Plate - 1200m

28 February 2024 - 14:19



### Track Rating: Good 4, Weather: Fine, Rail Position: +7m Entire

Sectio Field 1		;				Overall 1:09.77 (0:13.09)	1000m 0:56.68 (0:10.93)	800m 0:45.75 (0:11.65)	600m 0:34.10 (0:11.59)	400m 0:22.51 (0:11.04)	200m 0:11.47 (0:11.47)		Last 600m 0:34.10	
Rank	TAB	Horse/Jockey	Barrier	Top Speed [km/h]	Fastest Section							Margin		Distance Travelled [m]
11	7	ACES UP	3	67.0	0:11.02	1:10.76 [11]	0:56.75 [11]	0:45.73 [10]	0:33.97 [10]	0:22.54 [10]	0:11.50 [10]	5.83L	0:33.97	+1
		Cejay Graham		Overall	1000m	(0:14.01)	(0:11.02)	(0:11.76)	(0:11.43)	(0:11.04)	(0:11.50)			
12	16	NATIONAL INTEREST	4	68.2	0:10.78	1:10.79 [12]	0:56.58 [14]	0:45.38 [14]	0:33.44 [14]	0:21.99 [14]	0:11.21 [13]	6.03L	0:33.44	+3
		Samantha Collett		400m	400m	(0:14.21)	(0:11.20)	(0:11.94)	(0:11.45)	(0:10.78)	(0:11.21)			
13	4	PUZZLE DESIGNER	11	66.7	0:10.97	1:11.17 [13]	0:57.12 [13]	0:45.81 [13]	0:34.06 [12]	0:22.56 [12]	0:11.59 [12]	8.24L	0:34.06	+1
		Luke Tarrant		400m	400m	(0:14.05)	(0:11.31)	(0:11.75)	(0:11.50)	(0:10.97)	(0:11.59)			
14	14	ZOUGO BOSS	13	66.7	0:11.04	1:11.29 [14]	0:57.25 [12]	0:45.94 [12]	0:34.16 [13]	0:22.63 [13]	0:11.59 [14]	8.95L	0:34.16	+6
		Ryan Maloney		400m	400m	(0:14.04)	(0:11.31)	(0:11.78)	(0:11.53)	(0:11.04)	(0:11.59)			

Scratched: Tipped Off (#11), Vautin (#12), Zin Zan Ready (#13), Towers Hill (#15), Grape Expectations (#19)

Report Created: Wed 28 February 2024 15:16 GMT (Note: Timing is based on position data)

- [] Ranking at each section and finish
- -:--- No data available at this section

NA No data available

**SCN** Saddle cloth number **DNF** Did not finish

**DNT** Did not track



Page 2/16

Horse/Jockey Name	Majestic Boom
Final Rank	1
Fastest Section Time (Section)	0:10.89 (400m)
Top Speed [km/h] (Section)	67.7 (Overall)
Race State	Finished



Doomben QLD Professional

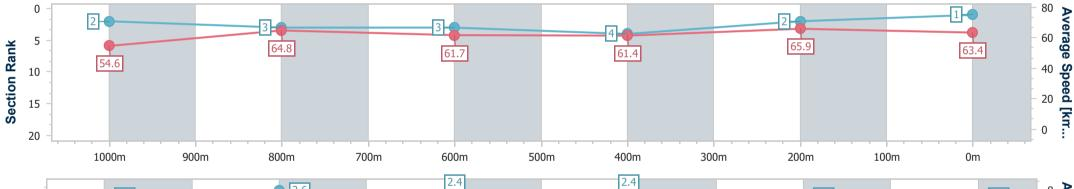
Race 3: SKY RACING Colts, Geldings and Entires Maiden Plate - 1200m

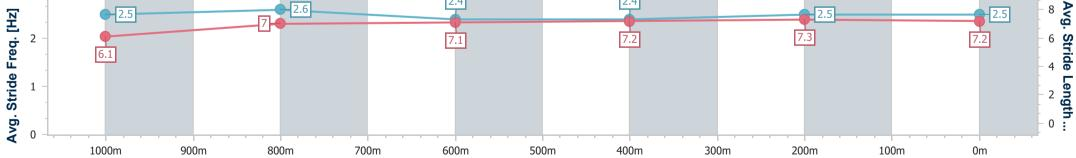


Track Rating: Good 4, Weather: Fine, Rail Position: +7m Entire

28 February 2024 - 14:19

Secti	on	Overall	1000m	800m	600m	400m	200m		
Section	Times	1:09.77 [1] (0:13.15)	0:56.62 [2] (0:11.10)	0:45.52 [3] (0:11.67)	0:33.85 [3] (0:11.62)	0:22.23 [4] (0:10.89)	0:11.34 [2] (0:11.34)		
Average Spe	ed [km/h]	54.6	64.8	61.7	61.4	65.9	63.4		
Top Speed	d [km/h]	67.7	67.3	63.2	63.8	67.3	66.0		
Avg. Dist. to	o Rail [m]	2.7	0.9	0.6	1.0	1.2	0.3		
Avg. Stride	Freq. [Hz]	2.5	2.6	2.4	2.4	2.5	2.5		
Avg. Stride I	ength [m]	6.1	7.0	7.1	7.2	7.3	7.2		





Report Created: Wed 28 February 2024 15:16 GMT+10

Ranking at each section and finish []

No data available at this section  $\{a_i^*\}_{i=1,\dots,n-1}$ 

No data available NA



Page 3/16

Horse/Jockey Name	Hell And Back
Final Rank	2
Fastest Section Time (Section)	0:10.93 (1000m)
Top Speed [km/h] (Section)	70.5 (1000m)
Race State	Finished

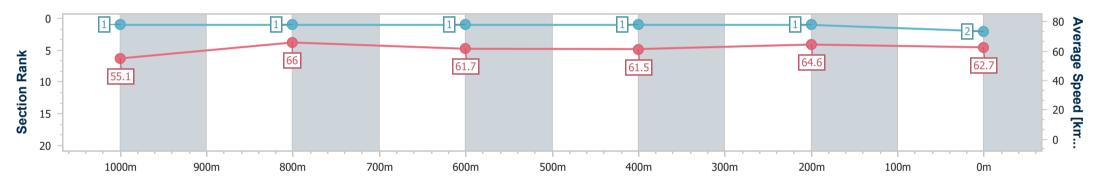


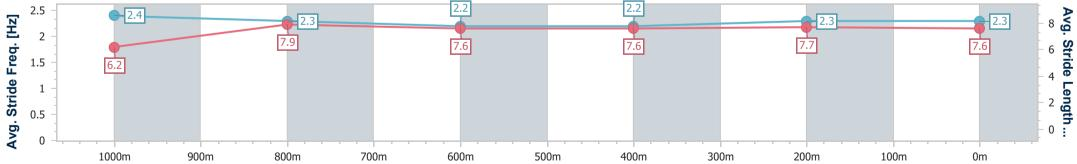
Race 3: SKY RACING Colts, Geldings and Entires Maiden Plate - 1200m



28 February 2024 - 14:19 Track Rating: Good 4, Weather: Fine, Rail Position: +7m Entire

Section	Overall	1000m	800m	600m	400m	200m				
Section Times	1:09.81 [2] (0:13.09)	0:56.72 [1] (0:10.93)	0:45.79 [1] (0:11.65)	0:34.14 [1] (0:11.59)	0:22.55 [1] (0:11.04)	0:11.51 [1] (0:11.51)				
Average Speed [km/h]	55.1	66.0	61.7	61.5	64.6	62.7				
Top Speed [km/h]	70.4	70.5	62.7	62.3	66.9	65.9				
Avg. Dist. to Rail [m]	8.3	1.1	0.6	2.0	2.7	1.5				
Avg. Stride Freq. [Hz]	2.4	2.3	2.2	2.2	2.3	2.3				
Avg. Stride Length [m]	6.2	7.9	7.6	7.6	7.7	7.6				





Report Created: Wed 28 February 2024 15:16 GMT+10

[] Ranking at each section and finish

-:--- No data available at this section

**NA** No data available



Page 4/16

Horse/Jockey Name	Exceed Speed
Final Rank	3
Fastest Section Time (Section)	0:10.97 (400m)
Top Speed [km/h] (Section)	67.3 (400m)
Race State	Finished

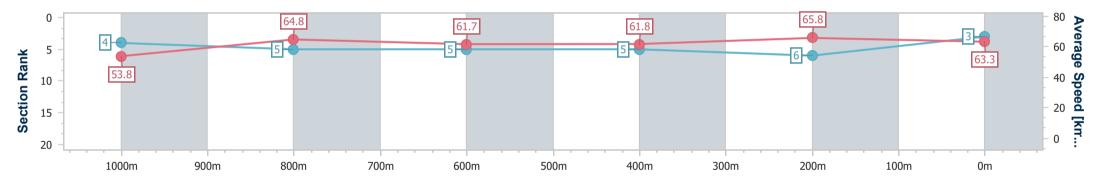


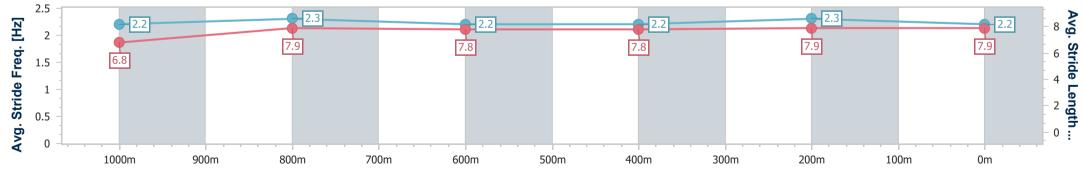
Race 3: SKY RACING Colts, Geldings and Entires Maiden Plate - 1200m



28 February 2024 - 14:19 Track Rating: Good 4, Weather: Fine, Rail Position: +7m Entire

Section	Overall	1000m	800m	600m	400m	200m
Section Times	1:10.13 [3] (0:13.39)	0:56.74 [4] (0:11.10)	0:45.64 [5] (0:11.69)	0:33.95 [5] (0:11.63)	0:22.32 [5] (0:10.97)	0:11.35 [6] (0:11.35)
Average Speed [km/h]	53.8	64.8	61.7	61.8	65.8	63.3
Top Speed [km/h]	66.5	66.5	63.0	65.3	67.3	66.0
Avg. Dist. to Rail [m]	2.4	0.4	0.3	0.4	1.2	2.5
Avg. Stride Freq. [Hz]	2.2	2.3	2.2	2.2	2.3	2.2
Avg. Stride Length [m]	6.8	7.9	7.8	7.8	7.9	7.9





Report Created: Wed 28 February 2024 15:16 GMT+10

[] Ranking at each section and finish

-:--- No data available at this section

NA No data available



Page 5/16

		Horse/Jockey Name	Careful Missile
	Final Rank	4	
	Fastest Section Time (Section)	0:10.95 (1000m)	
	Top Speed [km/h] (Section)	67.1 (1000m)	
		Race State	Finished

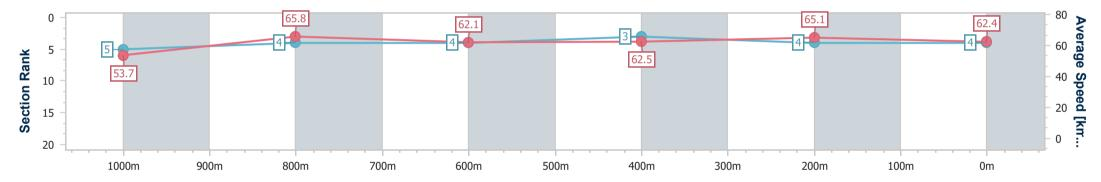


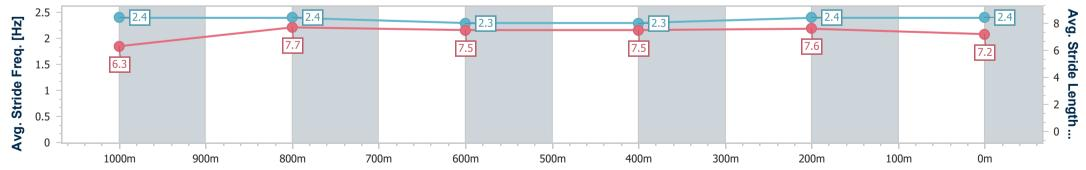
Race 3: SKY RACING Colts, Geldings and Entires Maiden Plate - 1200m



28 February 2024 - 14:19 Track Rating: Good 4, Weather: Fine, Rail Position: +7m Entire

Section	Overall	1000m	800m	600m	400m	200m				
Section Times	1:10.19 [4] (0:13.43)	0:56.76 [5] (0:10.95)	0:45.81 [4] (0:11.60)	0:34.21 [4] (0:11.55)	0:22.66 [3] (0:11.10)	0:11.56 [4] (0:11.56)				
Average Speed [km/h]	53.7	65.8	62.1	62.5	65.1	62.4				
Top Speed [km/h]	66.5	67.1	64.7	64.1	65.8	65.5				
Avg. Dist. to Rail [m]	3.4	0.5	0.7	0.7	1.5	3.5				
Avg. Stride Freq. [Hz]	2.4	2.4	2.3	2.3	2.4	2.4				
Avg. Stride Length [m]	6.3	7.7	7.5	7.5	7.6	7.2				





Report Created: Wed 28 February 2024 15:16 GMT+10

[] Ranking at each section and finish

-:--- No data available at this section

NA No data available



Page 6/16

Horse/Jockey Name	Hot Summer
Final Rank	5
Fastest Section Time (Section)	0:10.84 (400m)
Top Speed [km/h] (Section)	67.8 (400m)
Race State	Finished

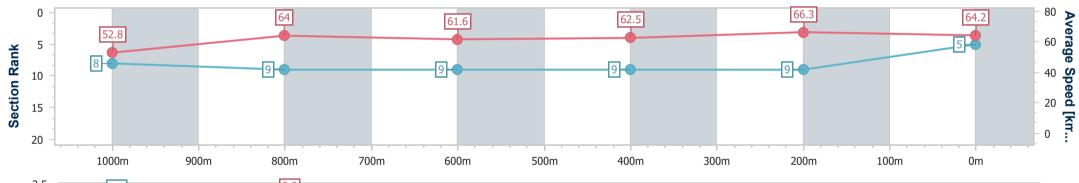


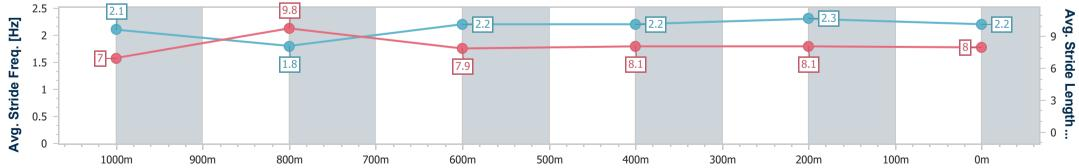
Race 3: SKY RACING Colts, Geldings and Entires Maiden Plate - 1200m



28 February 2024 - 14:19 Track Rating: Good 4, Weather: Fine, Rail Position: +7m Entire

Section	Overall	1000m	800m	600m	400m	200m				
Section Times	1:10.22 [5] (0:13.69)	0:56.53 [8] (0:11.30)	0:45.23 [9] (0:11.72)	0:33.51 [9] (0:11.48)	0:22.03 [9] (0:10.84)	0:11.19 [9] (0:11.19)				
Average Speed [km/h]	52.8	64.0	61.6	62.5	66.3	64.2				
Top Speed [km/h]	66.7	66.5	63.9	64.2	67.8	67.0				
Avg. Dist. to Rail [m]	8.8	2.7	0.8	0.6	0.7	0.7				
Avg. Stride Freq. [Hz]	2.1	1.8	2.2	2.2	2.3	2.2				
Avg. Stride Length [m]	7.0	9.8	7.9	8.1	8.1	8.0				





Report Created: Wed 28 February 2024 15:16 GMT+10

[] Ranking at each section and finish

-:--- No data available at this section

NA No data available



Page 7/16

Horse/Jockey Name	Hell Approaching
Final Rank	6
Fastest Section Time (Section)	0:10.82 (400m)
Top Speed [km/h] (Section)	68.4 (400m)
Race State	Finished



Race 3: SKY RACING Colts, Geldings and Entires Maiden Plate - 1200m

data processed by



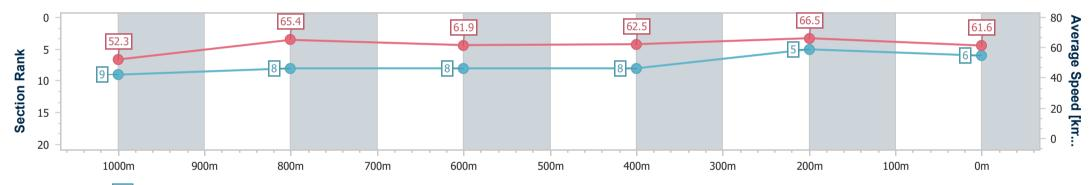
Page 8/16

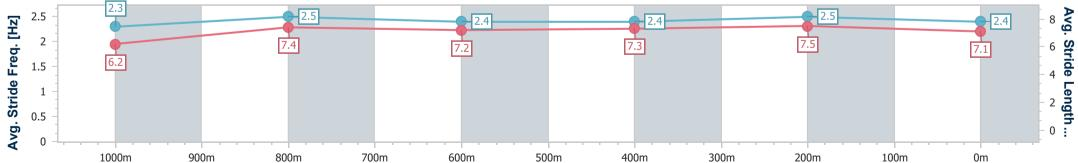
TRIPLESDATA

28 February 2024 - 14:19 Track Rating: Good 4, Weather: Fine, Rail Position: +7m Entire

Section	Overall	1000m	800m	600m	400m	200m
Section Times	1:10.38 [6] (0:13.75)	0:56.63 [9] (0:11.04)	0:45.59 [8] (0:11.63)	0:33.96 [8] (0:11.46)	0:22.50 [8] (0:10.82)	0:11.68 [5] (0:11.68)
Average Speed [km/h]	52.3	65.4	61.9	62.5	66.5	61.6
Top Speed [km/h]	66.5	67.4	64.5	64.4	68.4	65.4
Avg. Dist. to Rail [m]	1.1	0.8	0.4	0.7	1.9	2.6
Avg. Stride Freq. [Hz]	2.3	2.5	2.4	2.4	2.5	2.4
Avg. Stride Length [m]	6.2	7.4	7.2	7.3	7.5	7.1

TAB





## Report Created: Wed 28 February 2024 15:16 GMT+10

[] Ranking at each section and finish

No data available at this section  $\{a_i^*\}_{i=1,\dots,n-1}$ 

No data available NA

Horse/Jockey Name	Whisky Train
Final Rank	7
Fastest Section Time (Section)	0:10.91 (1000m)
Top Speed [km/h] (Section)	68.1 (Overall)
Race State	Finished



Race 3: SKY RACING Colts, Geldings and Entires Maiden Plate - 1200m



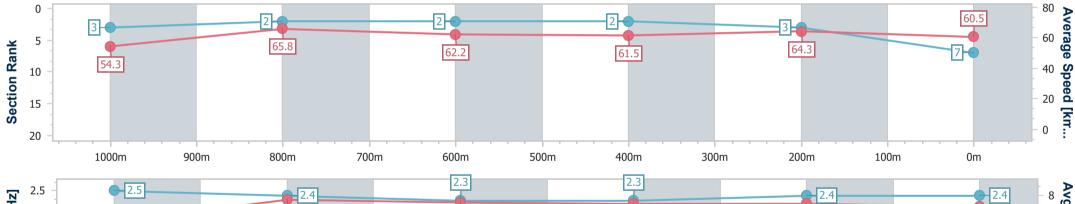
Page 9/16

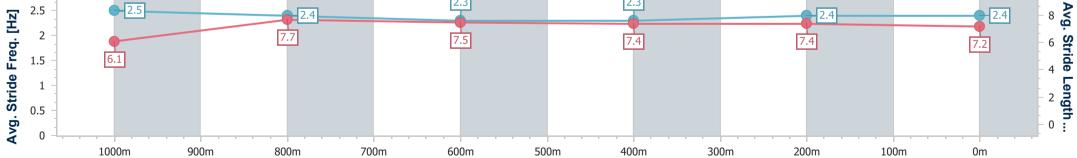
TRIPLESDATA

28 February 2024 - 14:19 Track Rating: Good 4, Weather: Fine, Rail Position: +7m Entire

data processed by

Section	Overall	1000m	800m	600m	400m	200m				
Section Times	1:10.43 [7] (0:13.26)	0:57.17 [3] (0:10.91)	0:46.26 [2] (0:11.59)	0:34.67 [2] (0:11.63)	0:23.04 [2] (0:11.15)	0:11.89 [3] (0:11.89)				
Average Speed [km/h]	54.3	65.8	62.2	61.5	64.3	60.5				
Top Speed [km/h]	68.1	68.0	63.4	62.4	65.3	64.3				
Avg. Dist. to Rail [m]	4.3	0.5	0.5	1.2	1.5	1.0				
Avg. Stride Freq. [Hz]	2.5	2.4	2.3	2.3	2.4	2.4				
Avg. Stride Length [m]	6.1	7.7	7.5	7.4	7.4	7.2				





Report Created: Wed 28 February 2024 15:16 GMT+10

[] Ranking at each section and finish

-:--- No data available at this section

NA No data available

Horse/Jockey Name	Becamo
Final Rank	8
Fastest Section Time (Section)	0:10.98 (400m)
Top Speed [km/h] (Section)	67.4 (400m)
Race State	Finished



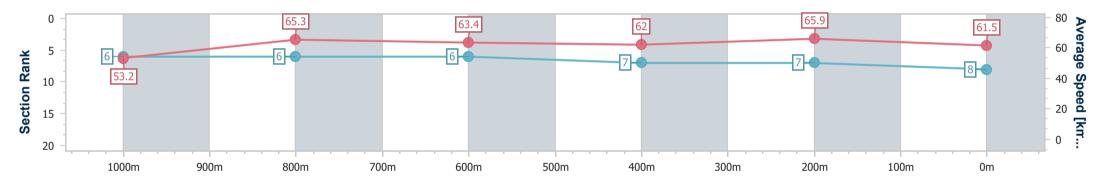
Race 3: SKY RACING Colts, Geldings and Entires Maiden Plate - 1200m

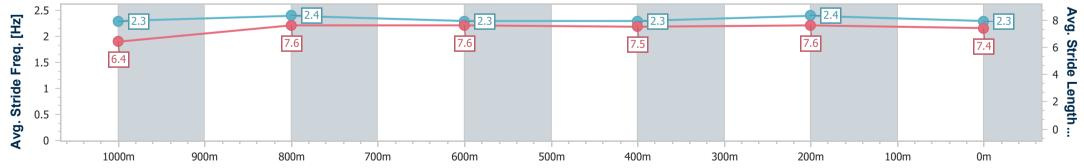


Track Rating: Good 4, Weather: Fine, Rail Position: +7m Entire

28 February 2024 - 14:19

Section	Overall	1000m	800m	600m	400m	200m			
Section Times	1:10.56 [8] (0:13.57)	0:56.99 [6] (0:11.08)	0:45.91 [6] (0:11.56)	0:34.35 [6] (0:11.67)	0:22.68 [7] (0:10.98)	0:11.70 [7] (0:11.70)			
Average Speed [km/h]	53.2	65.3	63.4	62.0	65.9	61.5			
Top Speed [km/h]	66.5	67.0	65.9	63.6	67.4	65.0			
Avg. Dist. to Rail [m]	4.7	2.0	2.5	1.5	2.3	3.7			
Avg. Stride Freq. [Hz]	2.3	2.4	2.3	2.3	2.4	2.3			
Avg. Stride Length [m]	6.4	7.6	7.6	7.5	7.6	7.4			





Report Created: Wed 28 February 2024 15:16 GMT+10

[] Ranking at each section and finish

-:--- No data available at this section

NA No data available



Page 10/16

Horse/Jockey Name	Silvio Dante
Final Rank	9
Fastest Section Time (Section)	0:10.88 (400m)
Top Speed [km/h] (Section)	67.3 (400m)
Race State	Finished



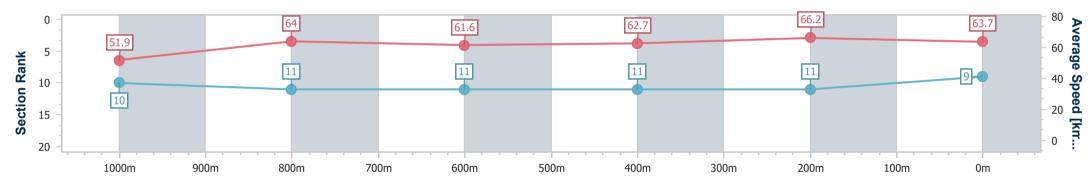
Doomben QLD Professional

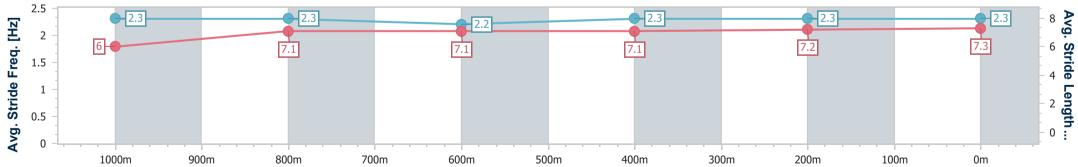
Race 3: SKY RACING Colts, Geldings and Entires Maiden Plate - 1200m



28 February 2024 - 14:19 Track Rating: Good 4, Weather: Fine, Rail Position: +7m Entire

Section	Overall	1000m	800m	600m	400m	200m				
Section Times	1:10.56 [9] (0:13.93)	0:56.63 [10] (0:11.27)	0:45.36 [11] (0:11.74)	0:33.62 [11] (0:11.44)	0:22.18 [11] (0:10.88)	0:11.30 [11] (0:11.30)				
Average Speed [km/h]	51.9	64.0	61.6	62.7	66.2	63.7				
Top Speed [km/h]	65.1	66.7	63.2	63.8	67.3	66.4				
Avg. Dist. to Rail [m]	6.2	1.4	0.5	0.2	1.3	4.6				
Avg. Stride Freq. [Hz]	2.3	2.3	2.2	2.3	2.3	2.3				
Avg. Stride Length [m]	6.0	7.1	7.1	7.1	7.2	7.3				





Report Created: Wed 28 February 2024 15:16 GMT+10

Ranking at each section and finish []

No data available at this section -0----

No data available NA



Page 11/16

7

Horse/Jockey Name	Bold As Brass
Final Rank	10
Fastest Section Time (Section)	0:11.02 (1000m)
Top Speed [km/h] (Section)	67.1 (1000m)
Race State	Finished



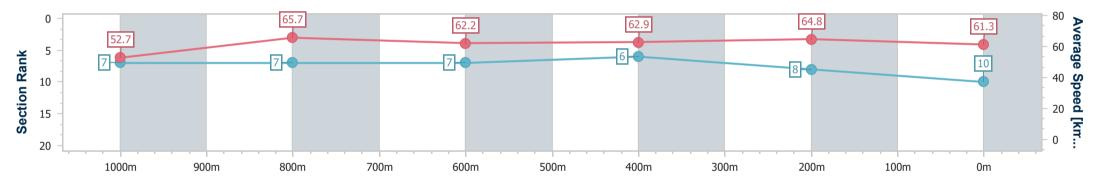
Race 3: SKY RACING Colts, Geldings and Entires Maiden Plate - 1200m

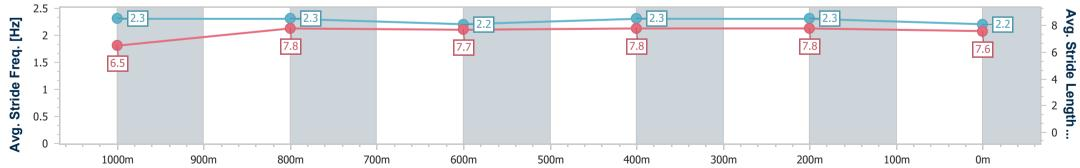


Track Rating: Good 4, Weather: Fine, Rail Position: +7m Entire

28 February 2024 - 14:19

Section	Overall	1000m	800m	600m	400m	200m
Section Times	1:10.66 [10] (0:13.63)	0:57.03 [7] (0:11.02)	0:46.01 [7] (0:11.67)	0:34.34 [7] (0:11.50)	0:22.84 [6] (0:11.10)	0:11.74 [8] (0:11.74)
Average Speed [km/h]	52.7	65.7	62.2	62.9	64.8	61.3
Top Speed [km/h]	66.3	67.1	64.5	64.9	65.7	63.9
Avg. Dist. to Rail [m]	2.6	1.7	2.0	0.7	0.9	2.6
Avg. Stride Freq. [Hz]	2.3	2.3	2.2	2.3	2.3	2.2
Avg. Stride Length [m]	6.5	7.8	7.7	7.8	7.8	7.6





Report Created: Wed 28 February 2024 15:16 GMT+10

[] Ranking at each section and finish

-:--- No data available at this section

NA No data available



Page 12/16

|--|

E

Т

Horse/Jockey Name	Aces Up
Final Rank	11
Fastest Section Time (Section)	0:11.02 (1000m)
Fop Speed [km/h] (Section)	67.0 (Overall)
Race State	Finished



Doomben QLD Professional

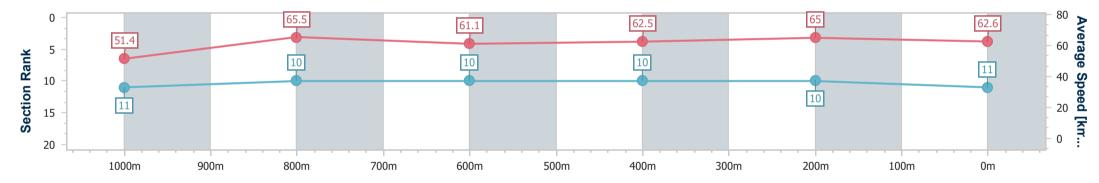
Race 3: SKY RACING Colts, Geldings and Entires Maiden Plate - 1200m

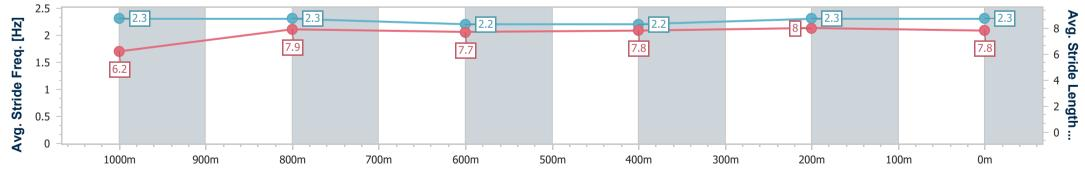


Track Rating: Good 4, Weather: Fine, Rail Position: +7m Entire

28 February 2024 - 14:19

Section	Overall	1000m	800m	600m	400m	200m
Section Times	1:10.76 [11] (0:14.01)	0:56.75 [11] (0:11.02)	0:45.73 [10] (0:11.76)	0:33.97 [10] (0:11.43)	0:22.54 [10] (0:11.04)	0:11.50 [10] (0:11.50)
Average Speed [km/h]	51.4	65.5	61.1	62.5	65.0	62.6
Top Speed [km/h]	67.0	66.5	63.7	63.3	65.9	65.0
Avg. Dist. to Rail [m]	1.2	0.3	0.3	0.9	1.0	0.3
Avg. Stride Freq. [Hz]	2.3	2.3	2.2	2.2	2.3	2.3
Avg. Stride Length [m]	6.2	7.9	7.7	7.8	8.0	7.8





Report Created: Wed 28 February 2024 15:16 GMT+10

[] Ranking at each section and finish

-:--.- No data available at this section

NA No data available



Page 13/16

|--|

Horse/Jockey Name	National Interest
Final Rank	12
Fastest Section Time (Section)	0:10.78 (400m)
Top Speed [km/h] (Section)	68.2 (400m)
Race State	Finished

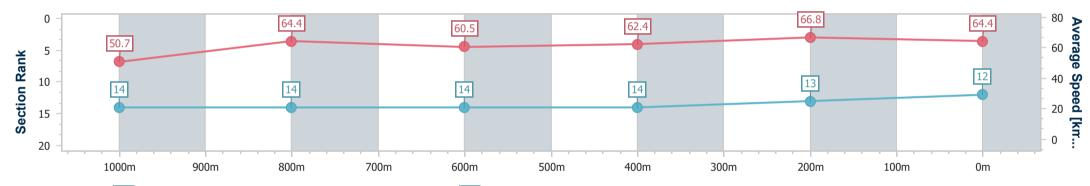


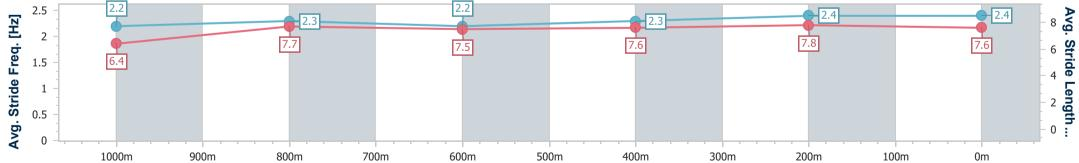
Race 3: SKY RACING Colts, Geldings and Entires Maiden Plate - 1200m



28 February 2024 - 14:19 Track Rating: Good 4, Weather: Fine, Rail Position: +7m Entire

Section	Overall	1000m	800m	600m	400m	200m			
Section Times	1:10.79 [12] (0:14.21)	0:56.58 [14] (0:11.20)	0:45.38 [14] (0:11.94)	0:33.44 [14] (0:11.45)	0:21.99 [14] (0:10.78)	0:11.21 [13] (0:11.21)			
Average Speed [km/h]	50.7	64.4	60.5	62.4	66.8	64.4			
Top Speed [km/h]	64.7	66.1	61.9	64.5	68.2	67.8			
Avg. Dist. to Rail [m]	2.3	0.6	0.3	0.7	1.0	3.1			
Avg. Stride Freq. [Hz]	2.2	2.3	2.2	2.3	2.4	2.4			
Avg. Stride Length [m]	6.4	7.7	7.5	7.6	7.8	7.6			





Report Created: Wed 28 February 2024 15:16 GMT+10

[] Ranking at each section and finish

-:--.- No data available at this section

NA No data available



Page 14/16

Horse/Jockey Name	Puzzle Designer
Final Rank	13
Fastest Section Time (Section)	0:10.97 (400m)
Top Speed [km/h] (Section)	66.7 (400m)
Race State	Finished



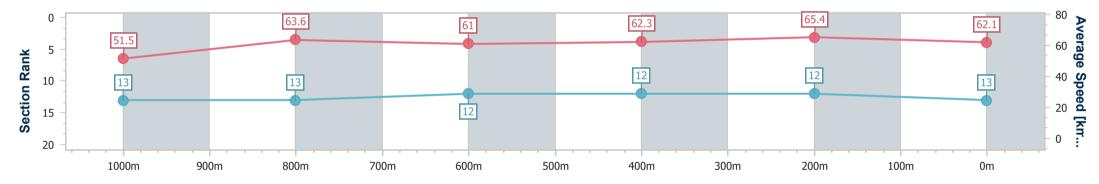
Race 3: SKY RACING Colts, Geldings and Entires Maiden Plate - 1200m

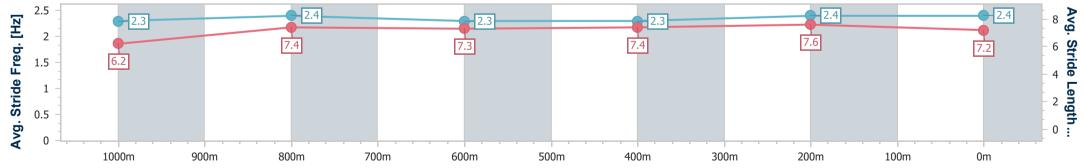


Track Rating: Good 4, Weather: Fine, Rail Position: +7m Entire

28 February 2024 - 14:19

Section	Overall	1000m	800m	600m	400m	200m				
Section Times	1:11.17 [13] (0:14.05)	0:57.12 [13] (0:11.31)	0:45.81 [13] (0:11.75)	0:34.06 [12] (0:11.50)	0:22.56 [12] (0:10.97)	0:11.59 [12] (0:11.59)				
Average Speed [km/h]	51.5	63.6	61.0	62.3	65.4	62.1				
Top Speed [km/h]	66.4	66.1	62.8	63.6	66.7	66.3				
Avg. Dist. to Rail [m]	4.4	0.6	0.7	1.4	0.8	2.5				
Avg. Stride Freq. [Hz]	2.3	2.4	2.3	2.3	2.4	2.4				
Avg. Stride Length [m]	6.2	7.4	7.3	7.4	7.6	7.2				





Report Created: Wed 28 February 2024 15:16 GMT+10

[] Ranking at each section and finish

-:--- No data available at this section

NA No data available



Page 15/16

Horse/Jockey Name	Zougo Boss
Final Rank	14
Fastest Section Time (Section)	0:11.04 (400m)
Top Speed [km/h] (Section)	66.7 (400m)
Race State	Finished



TAB

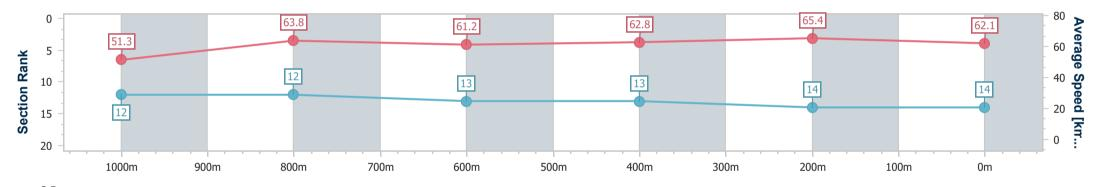
Doomben QLD Professional Race 3: SKY RACING Colts, Geldings and Entires Maiden Plate

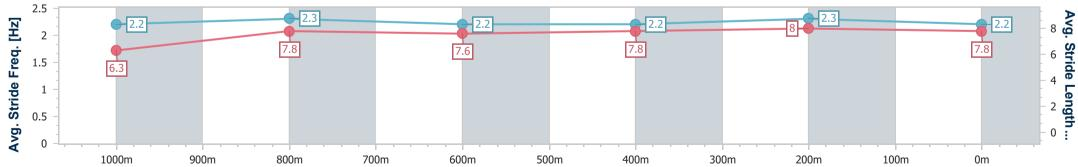
- 1200m



28 February 2024 - 14:19 Track Rating: Good 4, Weather: Fine, Rail Position: +7m Entire

Section	Overall	1000m	800m	600m	400m	200m				
Section Times	1:11.29 [14] (0:14.04)	0:57.25 [12] (0:11.31)	0:45.94 [12] (0:11.78)	0:34.16 [13] (0:11.53)	0:22.63 [13] (0:11.04)	0:11.59 [14] (0:11.59)				
Average Speed [km/h]	51.3	63.8	61.2	62.8	65.4	62.1				
Top Speed [km/h]	63.5	64.6	62.4	63.9	66.7	66.2				
Avg. Dist. to Rail [m]	5.5	0.4	0.9	0.9	2.0	4.4				
Avg. Stride Freq. [Hz]	2.2	2.3	2.2	2.2	2.3	2.2				
Avg. Stride Length [m]	6.3	7.8	7.6	7.8	8.0	7.8				





Report Created: Wed 28 February 2024 15:16 GMT+10

Ranking at each section and finish []

No data available at this section -0----

No data available NA



Page 16/16



### Race 4: CASCADE Fillies and Mares Maiden Plate - 1200m

28 February 2024 - 14:56



#### Track Rating: Good 3, Weather: Fine, Rail Position: +7m Entire

Section Field		i				Overall 1:09.54 (0:13.26)	1000m 0:56.28 (0:10.44)	800m 0:45.84 (0:11.12)	600m 0:34.72 (0:11.62)	400m 0:23.10 (0:11.28)	200m 0:11.82 (0:11.82)		Last 600m 0:34.72	
Rank	TAE	Horse/Jockey	Barrier	Top Speed [km/h]	Fastest Section							Margin		Distance Travelled [m]
1	18	ALLUMEUR	11	70.4	0:10.44	1:09.54 [1]	0:56.28 [1]	0:45.84 [1]	0:34.72 [1]	0:23.10 [1]	0:11.82 [1]	1:09.54	0:34.72	
		Jake Bayliss		Overall	1000m	(0:13.26)	(0:10.44)	(0:11.12)	(0:11.62)	(0:11.28)	(0:11.82)			
2	14	VELOZES	15	69.3	0:10.78	1:09.79 [2]	0:55.68 [12]	0:44.90 [12]	0:33.91 [12]	0:22.41 [11]	0:11.44 [8]	1.46L	0:33.91	+3
		James Orman		Overall	1000m	(0:14.11)	(0:10.78)	(0:10.99)	(0:11.50)	(0:10.97)	(0:11.44)			
3	12	REAL RUSH	9	71.2	0:10.50	1:09.84 [3]	0:56.24 [7]	0:45.74 [5]	0:34.44 [5]	0:22.93 [5]	0:11.83 [4]	1.72L	0:34.44	+5
		Boris Thornton		1000m	1000m	(0:13.60)	(0:10.50)	(0:11.30)	(0:11.51)	(0:11.10)	(0:11.83)			
4	10	LAVONI	8	69.5	0:10.58	1:09.85 [4]	0:55.99 [11]	0:45.41 [10]	0:34.37 [6]	0:22.84 [6]	0:11.77 [5]	1.79L	0:34.37	+4
		Damien Thornton		1000m	1000m	(0:13.86)	(0:10.58)	(0:11.04)	(0:11.53)	(0:11.07)	(0:11.77)			
5	13	TRAPEDO	14	68.4	0:10.85	1:10.06 [5]	0:55.83 [14]	0:44.84 [14]	0:33.99 [14]	0:22.53 [13]	0:11.53 [10]	3.06L	0:33.99	+6
		Cejay Graham		800m	800m	(0:14.23)	(0:10.99)	(0:10.85)	(0:11.46)	(0:11.00)	(0:11.53)			
6	9	KELANOA	7	71.4	0:10.50	1:10.11 [6]	0:56.66 [4]	0:46.16 [3]	0:35.03 [3]	0:23.45 [2]	0:12.16 [3]	3.32L	0:35.03	+0
		Justin Stanley		1000m	1000m	(0:13.45)	(0:10.50)	(0:11.13)	(0:11.58)	(0:11.29)	(0:12.16)			
7	1	ARISPHERE	20	71.8	0:10.34	1:10.18 [7]	0:56.74 [3]	0:46.40 [2]	0:35.13 [2]	0:23.51 [3]	0:12.26 [2]	3.76L	0:35.13	+5
		Angela Jones		1000m	1000m	(0:13.44)	(0:10.34)	(0:11.27)	(0:11.62)	(0:11.25)	(0:12.26)			
8	11	LUNAR EIGHT	10	71.0	0:10.62	1:10.37 [8]	0:56.99 [2]	0:46.37 [4]	0:35.22 [4]	0:23.63 [4]	0:12.23 [6]	4.89L	0:35.22	+1
		Andrew Mallyon		1000m	1000m	(0:13.38)	(0:10.62)	(0:11.15)	(0:11.59)	(0:11.40)	(0:12.23)			
9	15	MY SPIRIT	5	70.9	0:10.56	1:10.39 [9]	0:56.73 [9]	0:46.17 [6]	0:34.82 [8]	0:23.27 [7]	0:12.13 [7]	5.01L	0:34.82	+2
		Michael Rodd		1000m	1000m	(0:13.66)	(0:10.56)	(0:11.35)	(0:11.55)	(0:11.14)	(0:12.13)			
10	16	INTRECCIATO	12	70.0	0:10.92	1:10.51 [10]	0:56.40 [13]	0:45.48 [13]	0:34.47 [13]	0:23.08 [12]	0:11.82 [13]	5.69L	0:34.47	+1
		Melea Castle		1000m	1000m	(0:14.11)	(0:10.92)	(0:11.01)	(0:11.39)	(0:11.26)	(0:11.82)			

Scratched: Hi Jules (#3), Lasqueti Boom (#4), Caxton Lass (#6), Stilettos (#17), Rosefinch (#19), Queen Of Dark (#20)

Report Created: Wed 28 February 2024 15:37 GMT (Note: Timing is based on position data)

- [] Ranking at each section and finish
- -:--.-- No data available at this section

NA No data available

SCN Saddle cloth number

**DNF** Did not finish

**DNT** Did not track



Page 1/16



### Race 4: CASCADE Fillies and Mares Maiden Plate - 1200m

28 February 2024 - 14:56



#### Track Rating: Good 3, Weather: Fine, Rail Position: +7m Entire

Sectio Field		5				Overall 1:09.54 (0:13.26)	1000m 0:56.28 (0:10.44)	800m 0:45.84 (0:11.12)	600m 0:34.72 (0:11.62)	400m 0:23.10 (0:11.28)	200m 0:11.82 (0:11.82)		Last 600m 0:34.72	
Rank	TAE	B Horse/Jockey	Barrier	Top Speed [km/h]	Fastest Section							Margin		Distance Travelled [m]
11	2	CHEMIOSMOSIS	4	70.0	0:10.85	1:10.58 [11]	0:56.72 [10]	0:45.87 [11]	0:34.71 [11]	0:23.01 [14]	0:11.84 [14]	6.1L	0:34.71	+2
		Georgina Cartwright		1000m	1000m	(0:13.86)	(0:10.85)	(0:11.16)	(0:11.70)	(0:11.17)	(0:11.84)			
12	8	HOLYROOD GIRL	1	67.3	0:10.91	1:10.67 [12]	0:57.14 [6]	0:46.23 [9]	0:35.10 [9]	0:23.36 [9]	0:12.10 [12]	6.62L	0:35.10	-2
		Ryan Maloney		Overall	1000m	(0:13.53)	(0:10.91)	(0:11.13)	(0:11.74)	(0:11.26)	(0:12.10)			
13	7	FIERCE ROYALTY	6	69.4	0:10.76	1:10.81 [13]	0:57.34 [5]	0:46.58 [7]	0:35.27 [7]	0:23.65 [8]	0:12.32 [9]	7.45L	0:35.27	+2
		Mark Du Plessis		1000m	1000m	(0:13.47)	(0:10.76)	(0:11.31)	(0:11.62)	(0:11.33)	(0:12.32)			
14	5	VOCALS	2	68.8	0:10.67	1:11.55 [14]	0:57.90 [8]	0:47.23 [8]	0:35.86 [10]	0:24.20 [10]	0:12.99 [11]	11.81L	0:35.86	+7
		Bailey Wheeler		1000m	1000m	(0:13.65)	(0:10.67)	(0:11.37)	(0:11.66)	(0:11.21)	(0:12.99)			

Scratched: Hi Jules (#3), Lasqueti Boom (#4), Caxton Lass (#6), Stilettos (#17), Rosefinch (#19), Queen Of Dark (#20)

Report Created: Wed 28 February 2024 15:37 GMT (Note: Timing is based on position data)

- [] Ranking at each section and finish
- -:--- No data available at this section

NA No data available

SCN Saddle cloth number DNF Did not finish

**DNT** Did not track



Page 2/16

Horse/Jockey Name	Allumeur
Final Rank	1
Fastest Section Time (Section)	0:10.44 (1000m)
Top Speed [km/h] (Section)	70.4 (Overall)
Race State	Finished

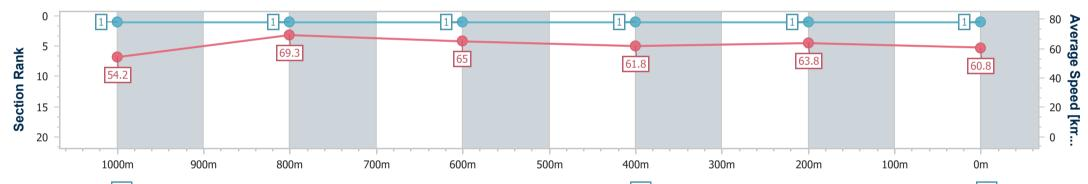


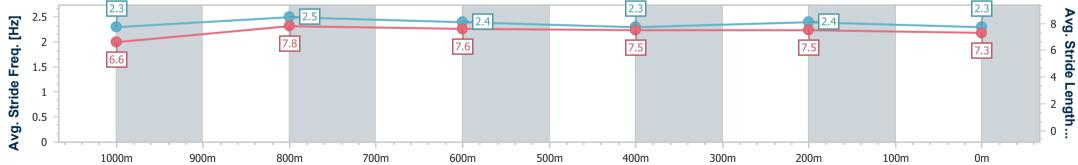


Track Rating: Good 3, Weather: Fine, Rail Position: +7m Entire

Section	Overall	1000m	800m	600m	400m	200m				
Section Times	1:09.54 [1] (0:13.26)	0:56.28 [1] (0:10.44)	0:45.84 [1] (0:11.12)	0:34.72 [1] (0:11.62)	0:23.10 [1] (0:11.28)	0:11.82 [1] (0:11.82)				
Average Speed [km/h]	54.2	69.3	65.0	61.8	63.8	60.8				
Top Speed [km/h]	70.4	70.3	68.4	62.9	64.2	62.9				
Avg. Dist. to Rail [m]	7.3	2.1	0.4	0.2	0.4	0.5				
Avg. Stride Freq. [Hz]	2.3	2.5	2.4	2.3	2.4	2.3				
Avg. Stride Length [m]	6.6	7.8	7.6	7.5	7.5	7.3				

TAB





Report Created: Wed 28 February 2024 15:37 GMT+10

[] Ranking at each section and finish

-:--.- No data available at this section

NA No data available



Page 3/16

Horse/Jockey Name	Velozes
Final Rank	2
Fastest Section Time (Section)	0:10.78 (1000m)
Top Speed [km/h] (Section)	69.3 (Overall)
Race State	Finished

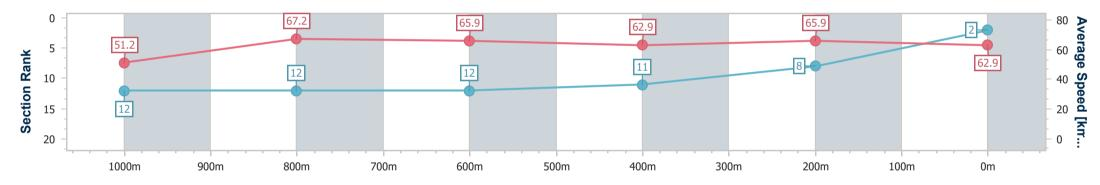


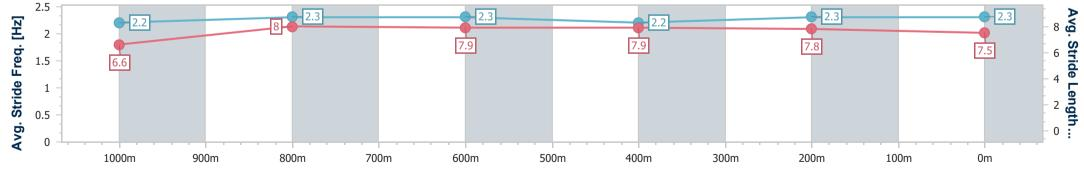


Track Rating: Good 3, Weather: Fine, Rail Position: +7m Entire

Section	Overall	1000m	800m	600m	400m	200m			
Section Times	1:09.79 [2] (0:14.11)	0:55.68 [12] (0:10.78)	0:44.90 [12] (0:10.99)	0:33.91 [12] (0:11.50)	0:22.41 [11] (0:10.97)	0:11.44 [8] (0:11.44)			
Average Speed [km/h]	51.2	67.2	65.9	62.9	65.9	62.9			
Top Speed [km/h]	69.3	68.8	67.9	65.1	68.0	65.6			
Avg. Dist. to Rail [m]	7.7	1.6	1.3	1.2	4.3	7.2			
Avg. Stride Freq. [Hz]	2.2	2.3	2.3	2.2	2.3	2.3			
Avg. Stride Length [m]	6.6	8.0	7.9	7.9	7.8	7.5			

TAB





Report Created: Wed 28 February 2024 15:37 GMT+10

[] Ranking at each section and finish

-:--.- No data available at this section

NA No data available



Page 4/16

Horse/Jockey Name	Real Rush
Final Rank	3
Fastest Section Time (Section)	0:10.50 (1000m)
Top Speed [km/h] (Section)	71.2 (1000m)
Race State	Finished





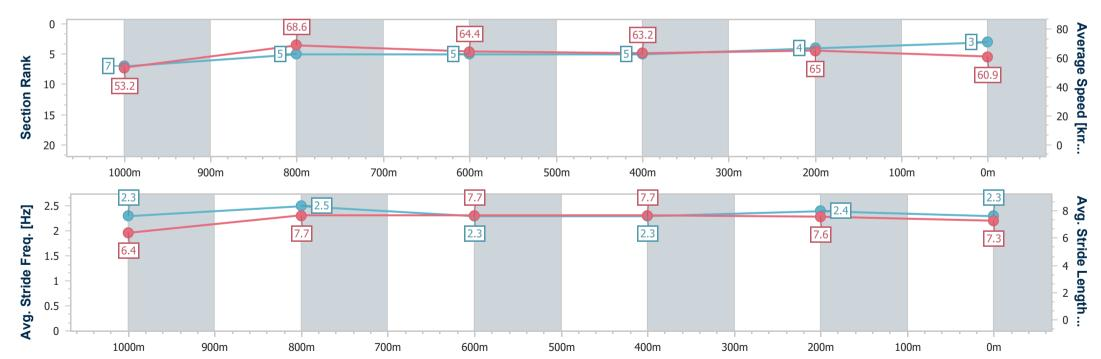
Page 5/16

data processed by

Track Rating: Good 3, Weather: Fine, Rail Position: +7m Entire

Section	Overall	1000m	800m	600m	400m	200m				
Section Times	1:09.84 [3] (0:13.60)	0:56.24 [7] (0:10.50)	0:45.74 [5] (0:11.30)	0:34.44 [5] (0:11.51)	0:22.93 [5] (0:11.10)	0:11.83 [4] (0:11.83)				
Average Speed [km/h]	53.2	68.6	64.4	63.2	65.0	60.9				
Top Speed [km/h]	70.3	71.2	67.3	64.5	66.7	63.9				
Avg. Dist. to Rail [m]	4.8	1.2	2.4	1.4	2.8	4.2				
Avg. Stride Freq. [Hz]	2.3	2.5	2.3	2.3	2.4	2.3				
Avg. Stride Length [m]	6.4	7.7	7.7	7.7	7.6	7.3				

TAB



Report Created: Wed 28 February 2024 15:37 GMT+10

[] Ranking at each section and finish

-:--- No data available at this section

NA No data available

Horse/Jockey Name	Lavoni
Final Rank	4
Fastest Section Time (Section)	0:10.58 (1000m)
Top Speed [km/h] (Section)	69.5 (1000m)
Race State	Finished

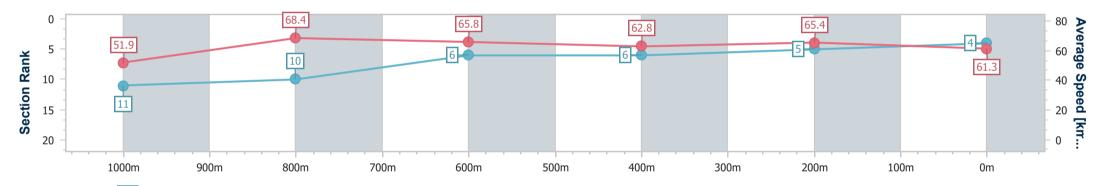


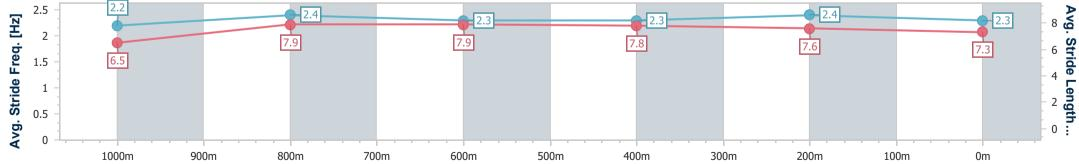


Track Rating: Good 3, Weather: Fine, Rail Position: +7m Entire

Section	Overall	1000m	800m	600m	400m	200m				
Section Times	1:09.85 [4] (0:13.86)	0:55.99 [11] (0:10.58)	0:45.41 [10] (0:11.04)	0:34.37 [6] (0:11.53)	0:22.84 [6] (0:11.07)	0:11.77 [5] (0:11.77)				
Average Speed [km/h]	51.9	68.4	65.8	62.8	65.4	61.3				
Top Speed [km/h]	67.4	69.5	68.5	64.6	66.0	64.9				
Avg. Dist. to Rail [m]	5.0	1.2	1.8	1.3	3.7	4.4				
Avg. Stride Freq. [Hz]	2.2	2.4	2.3	2.3	2.4	2.3				
Avg. Stride Length [m]	6.5	7.9	7.9	7.8	7.6	7.3				

TAB





#### Report Created: Wed 28 February 2024 15:37 GMT+10

[] Ranking at each section and finish

-:--- No data available at this section

NA No data available



Page 6/16

Horse/Jockey Name	Trapedo
Final Rank	5
Fastest Section Time (Section)	0:10.85 (800m)
Top Speed [km/h] (Section)	68.4 (800m)
Race State	Finished

Doomben QLD Professional

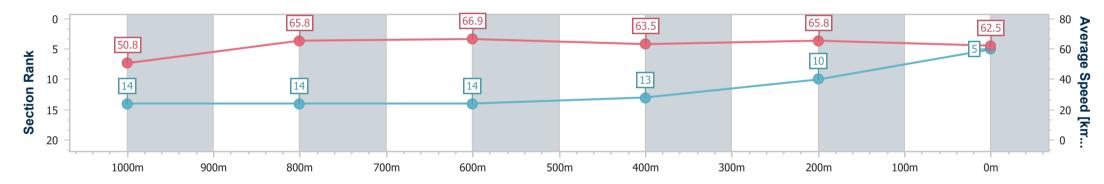
Race 4: CASCADE Fillies and Mares Maiden Plate - 1200m 28 February 2024 - 14:56

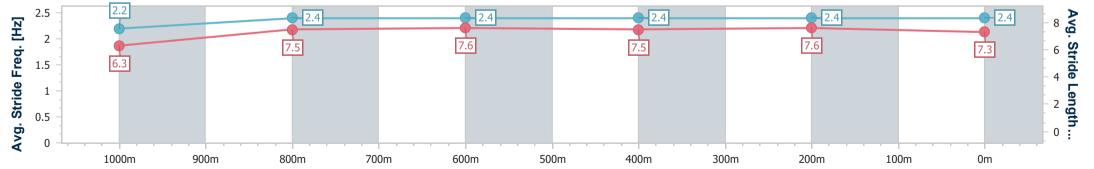


Track Rating: Good 3, Weather: Fine, Rail Position: +7m Entire

Section	Overall	1000m	800m	600m	400m	200m			
Section Times	1:10.06 [5] (0:14.23)	0:55.83 [14] (0:10.99)	0:44.84 [14] (0:10.85)	0:33.99 [14] (0:11.46)	0:22.53 [13] (0:11.00)	0:11.53 [10] (0:11.53)			
Average Speed [km/h]	50.8	65.8	66.9	63.5	65.8	62.5			
Top Speed [km/h]	67.1	67.6	68.4	65.9	67.0	66.0			
Avg. Dist. to Rail [m]	8.0	2.6	1.3	2.0	4.5	8.1			
Avg. Stride Freq. [Hz]	2.2	2.4	2.4	2.4	2.4	2.4			
Avg. Stride Length [m]	6.3	7.5	7.6	7.5	7.6	7.3			

TAB





Report Created: Wed 28 February 2024 15:37 GMT+10

Ranking at each section and finish []

No data available at this section -0----

No data available NA



Page 7/16

Horse/Jockey Name	Kelanoa
Final Rank	6
Fastest Section Time (Section)	0:10.50 (1000m)
Top Speed [km/h] (Section)	71.4 (1000m)
Race State	Finished



data processed by

Race 4: CASCADE Fillies and Mares Maiden Plate - 1200m 28 February 2024 - 14:56



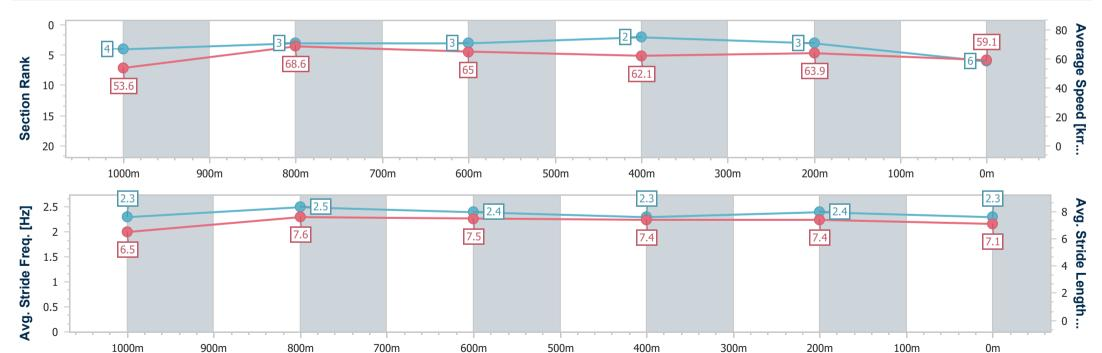
Page 8/16

TRIPLESDATA

Track Rating: Good 3, Weather: Fine, Rail Position: +7m Entire

Section	Overall	1000m	800m	600m	400m	200m				
Section Times	1:10.11 [6] (0:13.45)	0:56.66 [4] (0:10.50)	0:46.16 [3] (0:11.13)	0:35.03 [3] (0:11.58)	0:23.45 [2] (0:11.29)	0:12.16 [3] (0:12.16)				
Average Speed [km/h]	53.6	68.6	65.0	62.1	63.9	59.1				
Top Speed [km/h]	69.6	71.4	66.0	63.5	65.6	62.2				
Avg. Dist. to Rail [m]	4.2	0.6	0.5	0.2	2.2	2.6				
Avg. Stride Freq. [Hz]	2.3	2.5	2.4	2.3	2.4	2.3				
Avg. Stride Length [m]	6.5	7.6	7.5	7.4	7.4	7.1				

TAB



Report Created: Wed 28 February 2024 15:37 GMT+10

[] Ranking at each section and finish

-:--- No data available at this section

NA No data available

Horse/Jockey Name	Arisphere
Final Rank	7
Fastest Section Time (Section)	0:10.34 (1000m)
Top Speed [km/h] (Section)	71.8 (1000m)
Race State	Finished

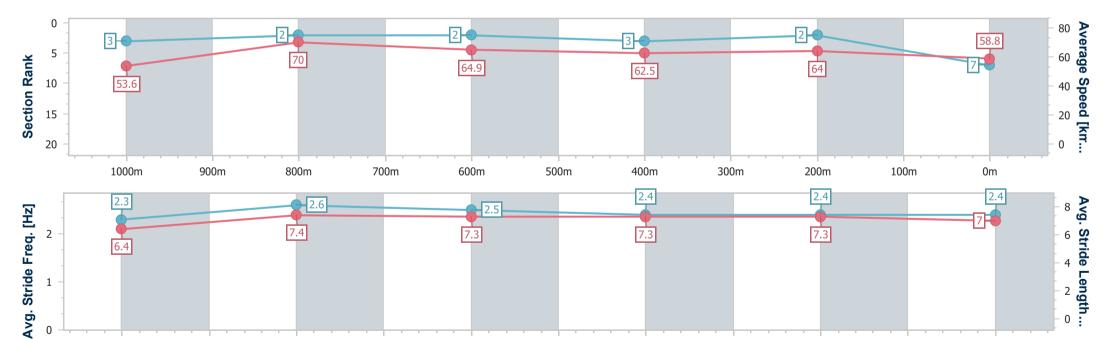




Track Rating: Good 3, Weather: Fine, Rail Position: +7m Entire

Section	Overall	1000m	800m	600m	400m	200m				
Section Times	1:10.18 [7] (0:13.44)	0:56.74 [3] (0:10.34)	0:46.40 [2] (0:11.27)	0:35.13 [2] (0:11.62)	0:23.51 [3] (0:11.25)	0:12.26 [2] (0:12.26)				
Average Speed [km/h]	53.6	70.0	64.9	62.5	64.0	58.8				
Top Speed [km/h]	71.4	71.8	68.8	64.0	64.8	61.7				
Avg. Dist. to Rail [m]	10.2	3.1	2.7	1.6	0.3	1.0				
Avg. Stride Freq. [Hz]	2.3	2.6	2.5	2.4	2.4	2.4				
Avg. Stride Length [m]	6.4	7.4	7.3	7.3	7.3	7.0				

TAB



500m

400m

300m

200m

100m

data processed by

0m

Page 9/16

### Report Created: Wed 28 February 2024 15:37 GMT+10

900m

800m

700m

600m

Ranking at each section and finish []

No data available at this section -0----

No data available NA

1000m

0

'	

Horse/Jockey Name	Lunar Eight
Final Rank	8
Fastest Section Time (Section)	0:10.62 (1000m)
Top Speed [km/h] (Section)	71.0 (1000m)
Race State	Finished

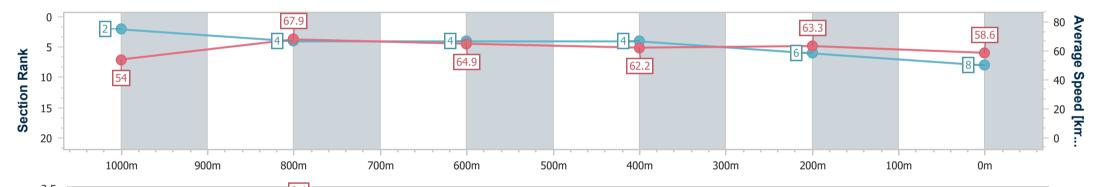


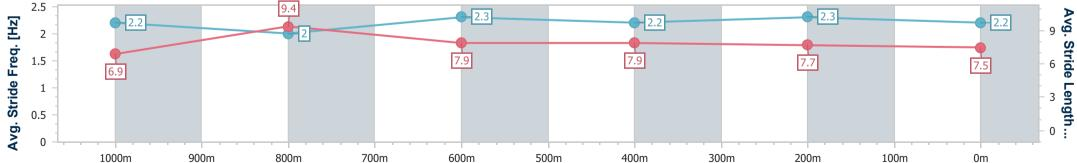


Track Rating: Good 3, Weather: Fine, Rail Position: +7m Entire

Section	Overall	1000m	800m	600m	400m	200m			
Section Times	1:10.37 [8] (0:13.38)	0:56.99 [2] (0:10.62)	0:46.37 [4] (0:11.15)	0:35.22 [4] (0:11.59)	0:23.63 [4] (0:11.40)	0:12.23 [6] (0:12.23)			
Average Speed [km/h]	54.0	67.9	64.9	62.2	63.3	58.6			
Top Speed [km/h]	70.4	71.0	66.9	63.2	64.8	61.7			
Avg. Dist. to Rail [m]	5.9	1.4	0.6	0.3	1.7	3.4			
Avg. Stride Freq. [Hz]	2.2	2.0	2.3	2.2	2.3	2.2			
Avg. Stride Length [m]	6.9	9.4	7.9	7.9	7.7	7.5			

TAB





Report Created: Wed 28 February 2024 15:37 GMT+10

[] Ranking at each section and finish

-:--- No data available at this section

**NA** No data available



Page 10/16

Horse/Jockey Name	My Spirit
Final Rank	9
Fastest Section Time (Section)	0:10.56 (1000m)
Top Speed [km/h] (Section)	70.9 (1000m)
Race State	Finished

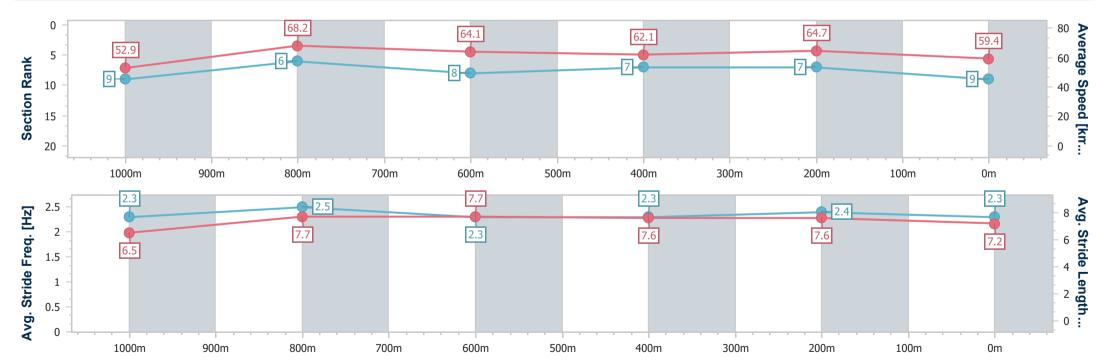




Track Rating: Good 3, Weather: Fine, Rail Position: +7m Entire

Section	Overall	1000m	800m	600m	400m	200m				
Section Times	1:10.39 [9] (0:13.66)	0:56.73 [9] (0:10.56)	0:46.17 [6] (0:11.35)	0:34.82 [8] (0:11.55)	0:23.27 [7] (0:11.14)	0:12.13 [7] (0:12.13)				
Average Speed [km/h]	52.9	68.2	64.1	62.1	64.7	59.4				
Top Speed [km/h]	70.9	70.9	65.4	65.4	66.0	63.1				
Avg. Dist. to Rail [m]	2.6	1.0	1.6	0.4	1.3	1.9				
Avg. Stride Freq. [Hz]	2.3	2.5	2.3	2.3	2.4	2.3				
Avg. Stride Length [m]	6.5	7.7	7.7	7.6	7.6	7.2				

TAB



Report Created: Wed 28 February 2024 15:37 GMT+10

[] Ranking at each section and finish

-:--- No data available at this section

NA No data available



Page 11/16

E

Т

lorse/Jockey Name	Intrecciato
Final Rank	10
Fastest Section Time (Section)	0:10.92 (1000m)
[op Speed [km/h] (Section)	70.0 (1000m)
Race State	Finished

Doomben QLD Professional

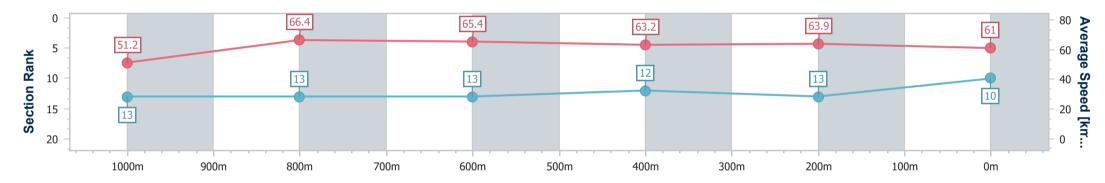
Race 4: CASCADE Fillies and Mares Maiden Plate - 1200m 28 February 2024 - 14:56

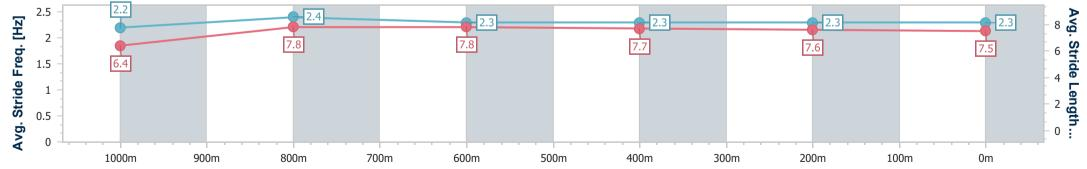


Track Rating: Good 3, Weather: Fine, Rail Position: +7m Entire

Section	Overall	1000m	800m	600m	400m	200m				
Section Times	1:10.51 [10] (0:14.11)	0:56.40 [13] (0:10.92)	0:45.48 [13] (0:11.01)	0:34.47 [13] (0:11.39)	0:23.08 [12] (0:11.26)	0:11.82 [13] (0:11.82)				
Average Speed [km/h]	51.2	66.4	65.4	63.2	63.9	61.0				
Top Speed [km/h]	69.7	70.0	66.8	64.5	65.1	63.5				
Avg. Dist. to Rail [m]	4.7	0.8	0.1	0.6	2.3	4.8				
Avg. Stride Freq. [Hz]	2.2	2.4	2.3	2.3	2.3	2.3				
Avg. Stride Length [m]	6.4	7.8	7.8	7.7	7.6	7.5				

TAB





Report Created: Wed 28 February 2024 15:37 GMT+10

[] Ranking at each section and finish

-:--- No data available at this section

NA No data available



Page 12/16

Horse/Jockey Name	Chemiosmosis
Final Rank	11
Fastest Section Time (Section)	0:10.85 (1000m)
Top Speed [km/h] (Section)	70.0 (1000m)
Race State	Finished



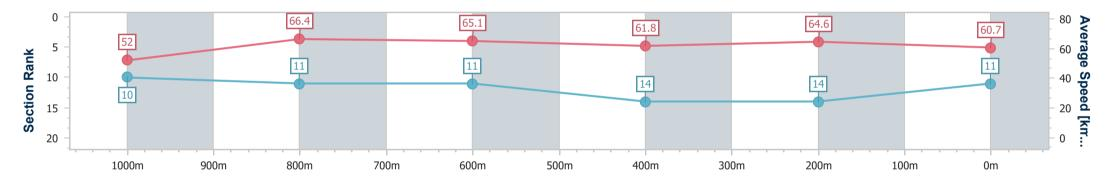
Race 4: CASCADE Fillies and Mares Maiden Plate - 1200m 28 February 2024 - 14:56

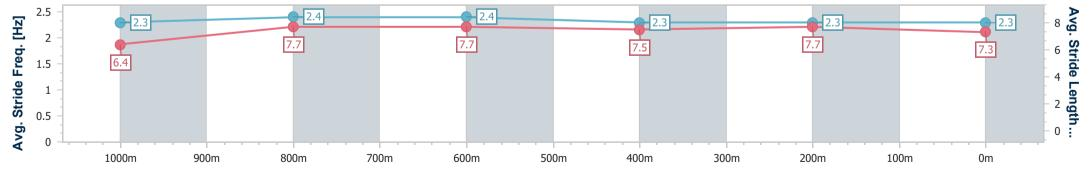


Track Rating: Good 3, Weather: Fine, Rail Position: +7m Entire

Section	Overall	1000m	800m	600m	400m	200m				
Section Times	1:10.58 [11] (0:13.86)	0:56.72 [10] (0:10.85)	0:45.87 [11] (0:11.16)	0:34.71 [11] (0:11.70)	0:23.01 [14] (0:11.17)	0:11.84 [14] (0:11.84)				
Average Speed [km/h]	52.0	66.4	65.1	61.8	64.6	60.7				
Top Speed [km/h]	69.3	70.0	67.1	63.3	65.9	63.5				
Avg. Dist. to Rail [m]	1.6	0.8	1.8	1.5	0.7	2.9				
Avg. Stride Freq. [Hz]	2.3	2.4	2.4	2.3	2.3	2.3				
Avg. Stride Length [m]	6.4	7.7	7.7	7.5	7.7	7.3				

TAB





Report Created: Wed 28 February 2024 15:37 GMT+10

Ranking at each section and finish []

No data available at this section -0----

No data available NA



Page 13/16

Horse/Jockey Name	Holyrood Girl
Final Rank	12
Fastest Section Time (Section)	0:10.91 (1000m)
Top Speed [km/h] (Section)	67.3 (Overall)
Race State	Finished

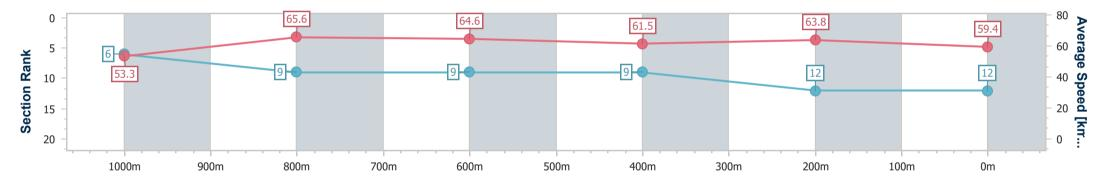


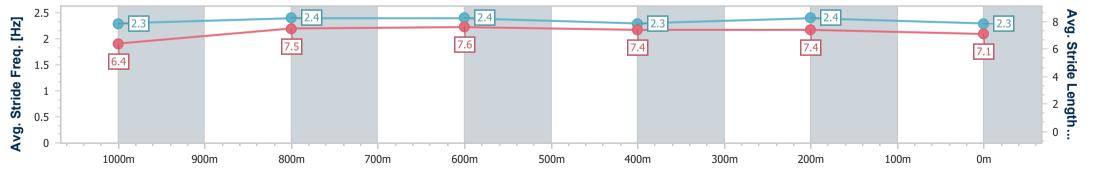


Track Rating: Good 3, Weather: Fine, Rail Position: +7m Entire

Section	Overall	1000m	800m	600m	400m	200m
Section Times	1:10.67 [12] (0:13.53)	0:57.14 [6] (0:10.91)	0:46.23 [9] (0:11.13)	0:35.10 [9] (0:11.74)	0:23.36 [9] (0:11.26)	0:12.10 [12] (0:12.10)
Average Speed [km/h]	53.3	65.6	64.6	61.5	63.8	59.4
Top Speed [km/h]	67.3	66.7	65.7	62.8	65.0	64.1
Avg. Dist. to Rail [m]	0.9	1.5	0.7	0.7	0.7	0.5
Avg. Stride Freq. [Hz]	2.3	2.4	2.4	2.3	2.4	2.3
Avg. Stride Length [m]	6.4	7.5	7.6	7.4	7.4	7.1

TAB





Report Created: Wed 28 February 2024 15:37 GMT+10

[] Ranking at each section and finish

-:--- No data available at this section

**NA** No data available



Page 14/16

Horse/Jockey Name	Fierce Royalty
Final Rank	13
Fastest Section Time (Section)	0:10.76 (1000m)
Top Speed [km/h] (Section)	69.4 (1000m)
Race State	Finished

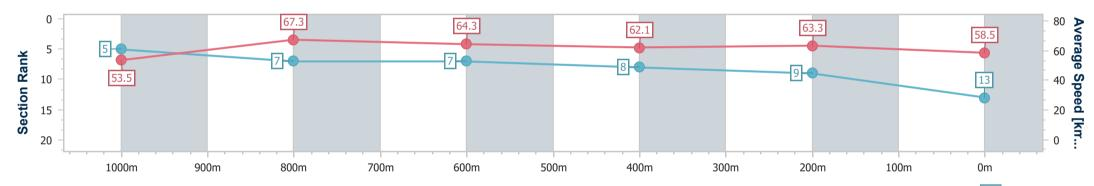


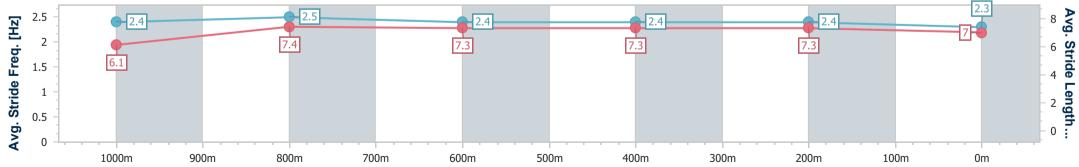


Track Rating: Good 3, Weather: Fine, Rail Position: +7m Entire

Section	Overall	1000m	800m	600m	400m	200m			
Section Times	1:10.81 [13] (0:13.47)	0:57.34 [5] (0:10.76)	0:46.58 [7] (0:11.31)	0:35.27 [7] (0:11.62)	0:23.65 [8] (0:11.33)	0:12.32 [9] (0:12.32)			
Average Speed [km/h]	53.5	67.3	64.3	62.1	63.3	58.5			
Top Speed [km/h]	69.1	69.4	66.7	63.3	65.1	61.2			
Avg. Dist. to Rail [m]	2.4	1.1	1.8	0.6	0.7	0.6			
Avg. Stride Freq. [Hz]	2.4	2.5	2.4	2.4	2.4	2.3			
Avg. Stride Length [m]	6.1	7.4	7.3	7.3	7.3	7.0			

TAB





Report Created: Wed 28 February 2024 15:37 GMT+10

[] Ranking at each section and finish

-:--- No data available at this section

**NA** No data available



Page 15/16

Horse/Jockey Name	Vocals
Final Rank	14
Fastest Section Time (Section)	0:10.67 (1000m)
Top Speed [km/h] (Section)	68.8 (1000m)
Race State	Finished

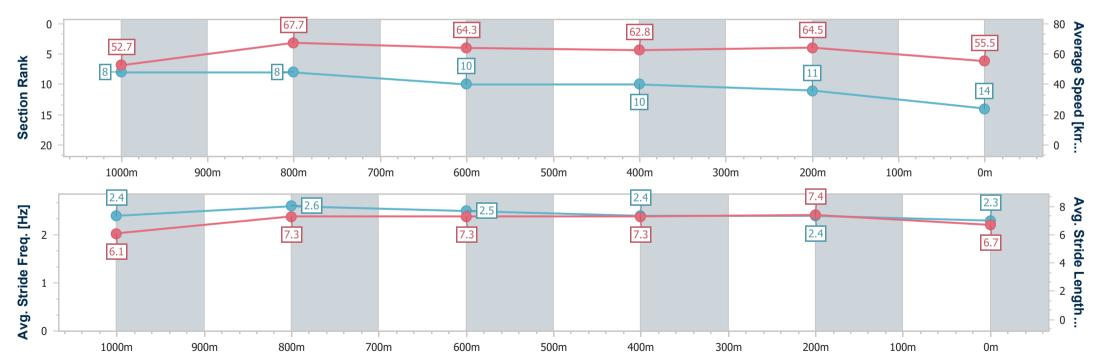




Track Rating: Good 3, Weather: Fine, Rail Position: +7m Entire

Section	Overall	1000m	800m	600m	400m	200m				
Section Times	1:11.55 [14] (0:13.65)	0:57.90 [8] (0:10.67)	0:47.23 [8] (0:11.37)	0:35.86 [10] (0:11.66)	0:24.20 [10] (0:11.21)	0:12.99 [11] (0:12.99)				
Average Speed [km/h]	52.7	67.7	64.3	62.8	64.5	55.5				
Top Speed [km/h]	68.8	68.8	66.6	64.1	66.1	61.4				
Avg. Dist. to Rail [m]	1.1	0.6	3.2	2.9	3.3	3.9				
Avg. Stride Freq. [Hz]	2.4	2.6	2.5	2.4	2.4	2.3				
Avg. Stride Length [m]	6.1	7.3	7.3	7.3	7.4	6.7				

TAB



Report Created: Wed 28 February 2024 15:37 GMT+10

[] Ranking at each section and finish

-:--- No data available at this section

NA No data available



Page 16/16



### Race 5: GIRLS DAY OUT 2 MARCH BENCHMARK 70 Handicap - 1350m

28 February 2024 - 15:28



#### Track Rating: Good 3, Weather: Fine, Rail Position: +7m Entire

Section Field		5				Overall 1:19.53 (0:11.00)	1200m 1:08.53 (0:10.70)	1000m 0:57.83 (0:11.39)	800m 0:46.44 (0:11.89)	600m 0:34.55 (0:11.87)	400m 0:22.68 (0:11.24)	Last 600m 0:34.55	
Rank	TAI	3 Horse/Jockey	Barrier	Top Speed [km/h]	Fastest Section								Distance Travelled [m]
1	2	HE'S HEAVEN	4	66.9	0:10.89	1:19.53 [1]	1:08.25 [3]	0:57.36 [3]	0:45.96 [3]	0:34.25 [3]	0:22.45 [3]	0:34.25	
		Kirk Matheson		1200m	1200m	(0:11.28)	(0:10.89)	(0:11.40)	(0:11.71)	(0:11.80)	(0:11.01)		
2	3	MAXCALEMMA	6	67.0	0:11.00	1:19.84 [2]	1:08.49 [5]	0:57.24 [5]	0:45.63 [5]	0:34.04 [6]	0:22.55 [5]	0:34.04	-1
		Kyle Wilson-Taylor		400m	400m	(0:11.35)	(0:11.25)	(0:11.61)	(0:11.59)	(0:11.49)	(0:11.00)		
3	8	HALF CROWN	2	68.9	0:11.03	1:19.85 [3]	1:08.35 [6]	0:57.13 [6]	0:45.54 [7]	0:33.88 [9]	0:22.11 [12]	0:33.88	-4
		Michael Rodd		200m	400m	(0:11.50)	(0:11.22)	(0:11.59)	(0:11.66)	(0:11.77)	(0:11.03)		
4	10	WHISTLING SPIRIT	10	66.4	0:11.03	1:19.85 [4]	1:08.54 [4]	0:57.51 [4]	0:45.97 [4]	0:34.35 [4]	0:22.72 [4]	0:34.35	+2
		Samantha Collett		1200m	1200m	(0:11.31)	(0:11.03)	(0:11.54)	(0:11.62)	(0:11.63)	(0:11.12)		
5	12	MENARI MAGIC	11	67.5	0:10.99	1:19.90 [5]	1:08.11 [11]	0:56.94 [10]	0:45.47 [10]	0:33.90 [10]	0:22.33 [9]	0:33.90	-2
		Jim Byrne		400m	400m	(0:11.79)	(0:11.17)	(0:11.47)	(0:11.57)	(0:11.57)	(0:10.99)		
6	7	TWYFORD	5	66.1	0:11.08	1:19.94 [6]	1:08.44 [7]	0:57.21 [7]	0:45.71 [6]	0:34.16 [5]	0:22.57 [7]	0:34.16	+2
		Robbie Dolan		400m	400m	(0:11.50)	(0:11.23)	(0:11.50)	(0:11.55)	(0:11.59)	(0:11.08)		
7	1	THE DROVER	7	67.7	0:11.00	1:20.09 [7]	1:07.96 [12]	0:56.75 [12]	0:45.16 [12]	0:33.75 [11]	0:22.45 [10]	0:33.75	-5
		Cejay Graham		400m	400m	(0:12.13)	(0:11.21)	(0:11.59)	(0:11.41)	(0:11.30)	(0:11.00)		
8	9	ROSE OF SHIRAZ	12	68.9	0:10.70	1:20.11 [8]	1:09.11 [1]	0:58.41 [1]	0:47.02 [1]	0:35.13 [1]	0:23.26 [1]	0:35.13	-4
		Jake Bayliss		1200m	1200m	(0:11.00)	(0:10.70)	(0:11.39)	(0:11.89)	(0:11.87)	(0:11.24)		
9	4	ZAIDIN	8	67.2	0:11.00	1:20.27 [9]	1:08.61 [10]	0:57.19 [11]	0:45.49 [11]	0:33.90 [12]	0:22.55 [11]	0:33.90	-1
		James Orman		400m	400m	(0:11.66)	(0:11.42)	(0:11.70)	(0:11.59)	(0:11.35)	(0:11.00)		
10	5	LAUNCH PAD	9	69.9	0:10.82	1:20.40 [10]	1:09.34 [2]	0:58.52 [2]	0:47.17 [2]	0:35.28 [2]	0:23.41 [2]	0:35.28	-2
		Georgina Cartwright		1200m	1200m	(0:11.06)	(0:10.82)	(0:11.35)	(0:11.89)	(0:11.87)	(0:11.31)		

Report Created: Wed 28 February 2024 15:52 GMT (Note: Timing is based on position data)

- [] Ranking at each section and finish
- -:--- No data available at this section

NA No data available

SCN Saddle cloth number

**DNF** Did not finish

DNT Did not track



Page 1/16



## Race 5: GIRLS DAY OUT 2 MARCH BENCHMARK 70 Handicap - 1350m

28 February 2024 - 15:28



#### Track Rating: Good 3, Weather: Fine, Rail Position: +7m Entire

Sectio Field	on Times	5				Overall 1:19.53 (0:11.00)	1200m 1:08.53 (0:10.70)	1000m 0:57.83 (0:11.39)	800m 0:46.44 (0:11.89)	600m 0:34.55 (0:11.87)	400m 0:22.68 (0:11.24)	Last 600m 0:34.55	
Rank	TAB	B Horse/Jockey	Barrier	Top Speed [km/h]	Fastest Section								Distance Travelled [m]
11	11	ASWAAT	3	66.0	0:11.22	1:20.44 [11]	1:08.89 [8]	0:57.67 [8]	0:46.05 [9]	0:34.51 [8]	0:22.94 [8]	0:34.51	+1
		Mark Du Plessis		1200m	1200m	(0:11.55)	(0:11.22)	(0:11.62)	(0:11.54)	(0:11.57)	(0:11.23)		
12	6	SHEZA FIRECRACKER	1	65.3	0:11.25	1:20.46 [12]	1:08.91 [9]	0:57.64 [9]	0:46.12 [8]	0:34.66 [6]	0:23.13 [6]	0:34.66	-6
		Bailey Wheeler		1200m	400m	(0:11.55)	(0:11.27)	(0:11.52)	(0:11.46)	(0:11.53)	(0:11.25)		

Report Created: Wed 28 February 2024 15:52 GMT (Note: Timing is based on position data)

- [] Ranking at each section and finish
- No data available at this section -0-----

No data available NA

SCN Saddle cloth number DNF Did not finish

DNT

Did not track



Page 2/16



### Race 5: GIRLS DAY OUT 2 MARCH BENCHMARK 70 Handicap - 1350m

28 February 2024 - 15:28



### Track Rating: Good 3, Weather: Fine, Rail Position: +7m Entire

Section Field		3				200m 0:11.44 (0:11.44)		Last 600m 0:34.55	ı
Rank	TAE	B Horse/Jockey	Barrier	Top Speed [km/h]	Fastest Section		Margin		Distance Travelled [m]
1	2	HE'S HEAVEN	4	66.9	0:10.89	0:11.44 [1]	1:19.53	0:34.25	
		Kirk Matheson		1200m	1200m	(0:11.44)			
2	3	MAXCALEMMA	6	67.0	0:11.00	0:11.55 [4]	1.85L	0:34.04	-1
		Kyle Wilson-Taylor		400m	400m	(0:11.55)			
3	8	HALF CROWN	2	68.9	0:11.03	0:11.08 [12]	1.9L	0:33.88	-4
		Michael Rodd		200m	400m	(0:11.08)			
4	10	WHISTLING SPIRIT	10	66.4	0:11.03	0:11.60 [3]	1.92L	0:34.35	+2
		Samantha Collett		1200m	1200m	(0:11.60)			
5	12	MENARI MAGIC	11	67.5	0:10.99	0:11.34 [7]	2.2L	0:33.90	-2
		Jim Byrne		400m	400m	(0:11.34)			
6	7	TWYFORD	5	66.1	0:11.08	0:11.49 [6]	2.42L	0:34.16	+2
		Robbie Dolan		400m	400m	(0:11.49)			
7	1	THE DROVER	7	67.7	0:11.00	0:11.45 [9]	3.34L	0:33.75	-5
		Cejay Graham		400m	400m	(0:11.45)			
8	9	ROSE OF SHIRAZ	12	68.9	0:10.70	0:12.02 [2]	3.46L	0:35.13	-4
		Jake Bayliss		1200m	1200m	(0:12.02)			
9	4	ZAIDIN	8	67.2	0:11.00	0:11.55 [10]	4.35L	0:33.90	-1
		James Orman		400m	400m	(0:11.55)			
10	5	LAUNCH PAD	9	69.9	0:10.82	0:12.10 [5]	5.14L	0:35.28	-2
		Georgina Cartwright		1200m	1200m	(0:12.10)			

Report Created: Wed 28 February 2024 15:52 GMT (Note: Timing is based on position data)

- [] Ranking at each section and finish
- -:--- No data available at this section

NA No data available

SCN Saddle cloth number DNF Did not finish

Did Hot IIIIs

DNT Did not track



Page 3/16



## Race 5: GIRLS DAY OUT 2 MARCH BENCHMARK 70 Handicap - 1350m

28 February 2024 - 15:28



### Track Rating: Good 3, Weather: Fine, Rail Position: +7m Entire

Section Field		5				200m 0:11.44 (0:11.44)		Last 600 0:34.55	
Rank	TAE	B Horse/Jockey	Barrier	Top Speed [km/h]	Fastest Section		Margin		Distance Travelled [m]
11	11	ASWAAT	3	66.0	0:11.22	0:11.71 [11]	5.4L	0:34.51	+1
		Mark Du Plessis		1200m	1200m	(0:11.71)			
12	6	SHEZA FIRECRACKER	1	65.3	0:11.25	0:11.88 [8]	5.5L	0:34.66	-6
		Bailey Wheeler		1200m	400m	(0:11.88)			

Report Created: Wed 28 February 2024 15:52 GMT (Note: Timing is based on position data)

- [] Ranking at each section and finish
- -:--- No data available at this section

NA No data available

SCN Saddle cloth number DNF Did not finish

**DNT** Did not track



Page 4/16

Horse/Jockey Name	He's Heaven
Final Rank	1
Fastest Section Time (Section)	0:10.89 (1200m)
Top Speed [km/h] (Section)	66.9 (1200m)
Race State	Finished



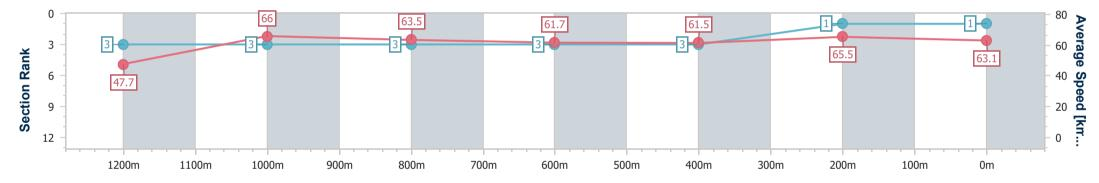
Race 5: GIRLS DAY OUT 2 MARCH BENCHMARK 70 Handicap -1350m

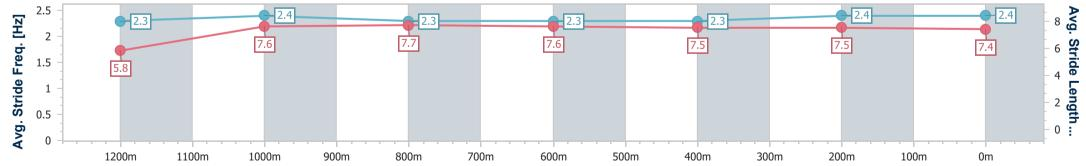


RACING CLUB

28 February 2024 - 15:28 Track Rating: Good 3, Weather: Fine, Rail Position: +7m Entire

Section	Overall	1200m	1000m	800m	600m	400m	200m			
Section Times	1:19.53 [1] (0:11.28)	1:08.25 [3] (0:10.89)	0:57.36 [3] (0:11.40)	0:45.96 [3] (0:11.71)	0:34.25 [3] (0:11.80)	0:22.45 [3] (0:11.01)	0:11.44 [1] (0:11.44)			
Average Speed [km/h]	47.7	66.0	63.5	61.7	61.5	65.5	63.1			
Top Speed [km/h]	64.4	66.9	65.0	64.0	64.6	66.2	66.1			
Avg. Dist. to Rail [m]	4.4	3.2	1.2	1.2	1.3	1.6	1.1			
Avg. Stride Freq. [Hz]	2.3	2.4	2.3	2.3	2.3	2.4	2.4			
Avg. Stride Length [m]	5.8	7.6	7.7	7.6	7.5	7.5	7.4			





Report Created: Wed 28 February 2024 15:52 GMT+10

[] Ranking at each section and finish

-:--- No data available at this section

NA No data available



Page 5/16

Horse/Jockey Name	Maxcalemma						
Final Rank	2						
Fastest Section Time (Section)	0:11.00 (400m)						
Top Speed [km/h] (Section)	67.0 (400m)						
Race State	Finished						

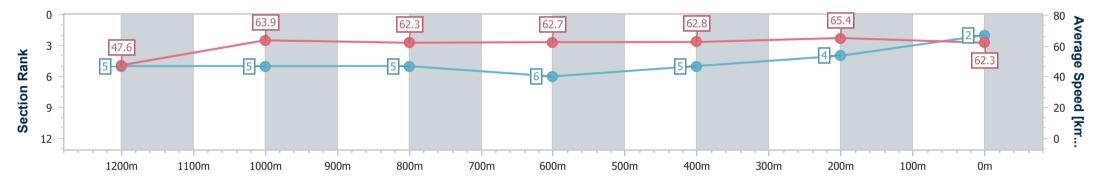


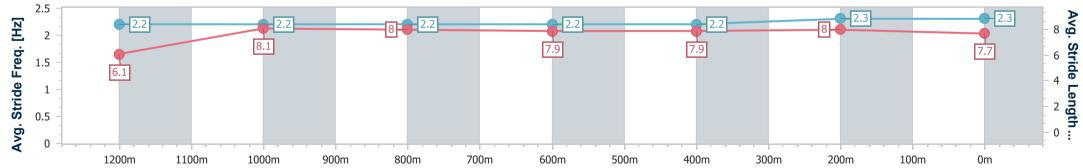
Race 5: GIRLS DAY OUT 2 MARCH BENCHMARK 70 Handicap -1350m



28 February 2024 - 15:28 Track Rating: Good 3, Weather: Fine, Rail Position: +7m Entire

Section	Overall	1200m	1000m	800m	600m	400m	200m			
Section Times	1:19.84 [2] (0:11.35)	1:08.49 [5] (0:11.25)	0:57.24 [5] (0:11.61)	0:45.63 [5] (0:11.59)	0:34.04 [6] (0:11.49)	0:22.55 [5] (0:11.00)	0:11.55 [4] (0:11.55)			
Average Speed [km/h]	47.6	63.9	62.3	62.7	62.8	65.4	62.3			
Top Speed [km/h]	63.3	65.3	63.5	64.1	63.9	67.0	65.1			
Avg. Dist. to Rail [m]	5.5	2.8	1.6	1.7	0.9	1.3	1.1			
Avg. Stride Freq. [Hz]	2.2	2.2	2.2	2.2	2.2	2.3	2.3			
Avg. Stride Length [m]	6.1	8.1	8.0	7.9	7.9	8.0	7.7			





Report Created: Wed 28 February 2024 15:52 GMT+10

[] Ranking at each section and finish

-:--- No data available at this section

NA No data available



Page 6/16

1	

Horse/Jockey Name	Half Crown
Final Rank	3
Fastest Section Time (Section)	0:11.03 (400m)
Top Speed [km/h] (Section)	68.9 (200m)
Race State	Finished



Race 5: GIRLS DAY OUT 2 MARCH BENCHMARK 70 Handicap -1350m



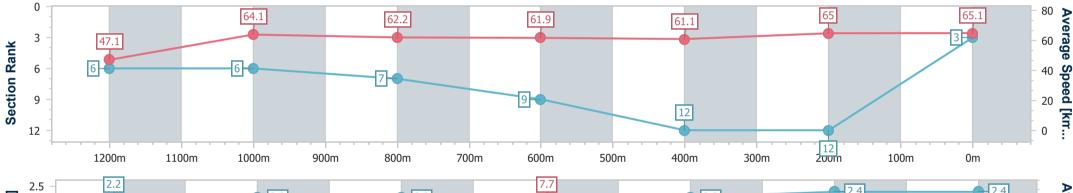
RACING CLUB

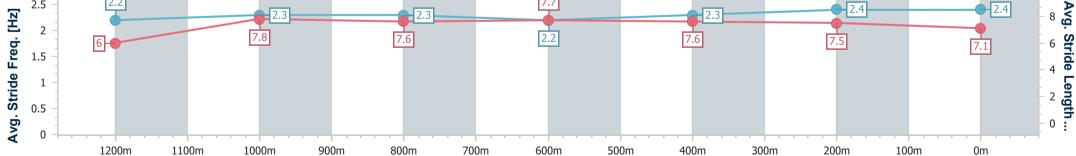
Page 7/16

data processed by

28 February 2024 - 15:28 Track Rating: Good 3, Weather: Fine, Rail Position: +7m Entire

Section	Overall	1200m	1000m	800m	600m	400m	200m			
Section Times	1:19.85 [3] (0:11.50)	1:08.35 [6] (0:11.22)	0:57.13 [6] (0:11.59)	0:45.54 [7] (0:11.66)	0:33.88 [9] (0:11.77)	0:22.11 [12] (0:11.03)	0:11.08 [12] (0:11.08)			
Average Speed [km/h]	47.1	64.1	62.2	61.9	61.1	65.0	65.1			
Top Speed [km/h]	64.3	65.4	64.2	63.2	62.8	68.8	68.9			
Avg. Dist. to Rail [m]	2.2	0.8	0.5	0.8	0.4	0.7	1.9			
Avg. Stride Freq. [Hz]	2.2	2.3	2.3	2.2	2.3	2.4	2.4			
Avg. Stride Length [m]	6.0	7.8	7.6	7.7	7.6	7.5	7.1			





#### Report Created: Wed 28 February 2024 15:52 GMT+10

[] Ranking at each section and finish

-:--- No data available at this section

NA No data available

	Horse/Jockey Name	Whistling Spirit				
	Final Rank	4				
	Fastest Section Time (Section)	0:11.03 (1200m)				
	Top Speed [km/h] (Section)	66.4 (1200m)				
	Race State	Finished				

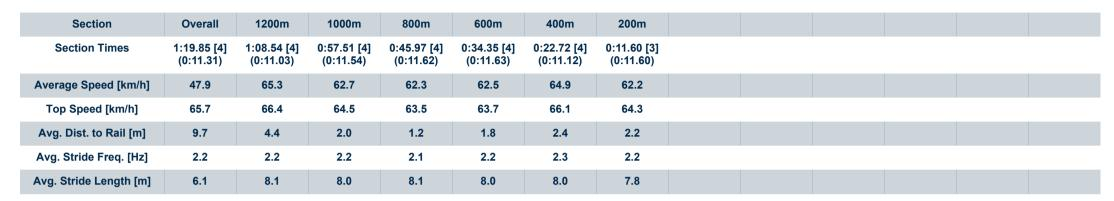


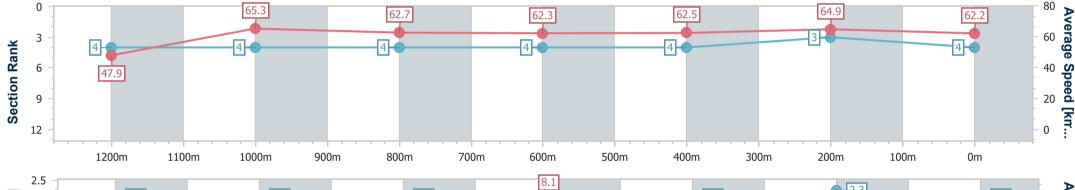
Race 5: GIRLS DAY OUT 2 MARCH BENCHMARK 70 Handicap -1350m

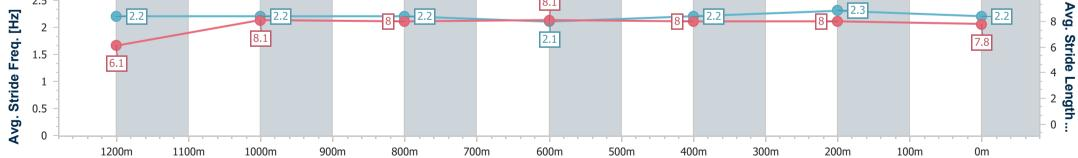
BRISBANE

RACING CLUB

28 February 2024 - 15:28 Track Rating: Good 3, Weather: Fine, Rail Position: +7m Entire







Report Created: Wed 28 February 2024 15:52 GMT+10

[] Ranking at each section and finish

-:--.- No data available at this section

NA No data available



Page 8/16

Horse/Jockey Name	Menari Magic
Final Rank	5
Fastest Section Time (Section)	0:10.99 (400m)
Top Speed [km/h] (Section)	67.5 (400m)
Race State	Finished



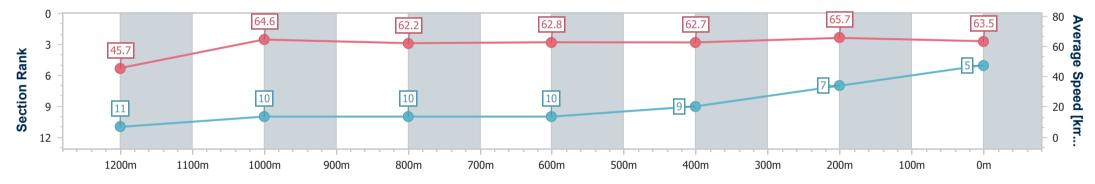
28 February 2024 - 15:28

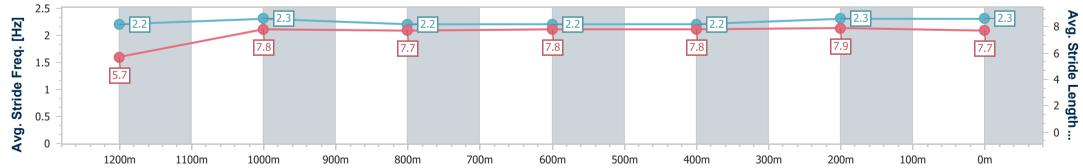
Race 5: GIRLS DAY OUT 2 MARCH BENCHMARK 70 Handicap -1350m



Track Rating: Good 3, Weather: Fine, Rail Position: +7m Entire

Section	Overall	1200m	1000m	800m	600m	400m	200m			
Section Times	1:19.90 [5] (0:11.79)	1:08.11 [11] (0:11.17)	0:56.94 [10] (0:11.47)	0:45.47 [10] (0:11.57)	0:33.90 [10] (0:11.57)	0:22.33 [9] (0:10.99)	0:11.34 [7] (0:11.34)			
Average Speed [km/h]	45.7	64.6	62.2	62.8	62.7	65.7	63.5			
Top Speed [km/h]	65.0	66.0	63.5	63.5	63.4	67.5	65.6			
Avg. Dist. to Rail [m]	8.3	1.1	2.6	1.5	2.0	1.9	2.3			
Avg. Stride Freq. [Hz]	2.2	2.3	2.2	2.2	2.2	2.3	2.3			
Avg. Stride Length [m]	5.7	7.8	7.7	7.8	7.8	7.9	7.7			





Report Created: Wed 28 February 2024 15:52 GMT+10

[] Ranking at each section and finish

-:--- No data available at this section

**NA** No data available



Page 9/16

	Horse/Jockey Name	Twyford				
	Final Rank	6				
	Fastest Section Time (Section)	0:11.08 (400m)				
	Top Speed [km/h] (Section)	66.1 (400m)				
	Race State	Finished				



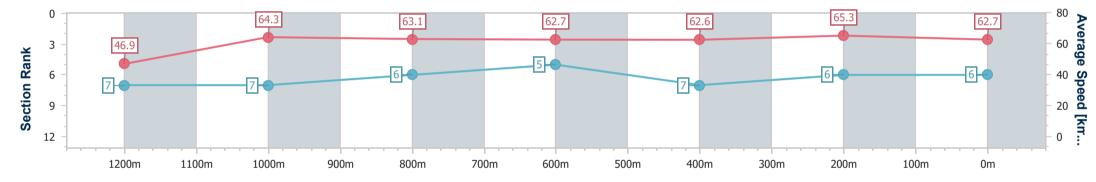
Race 5: GIRLS DAY OUT 2 MARCH BENCHMARK 70 Handicap -1350m

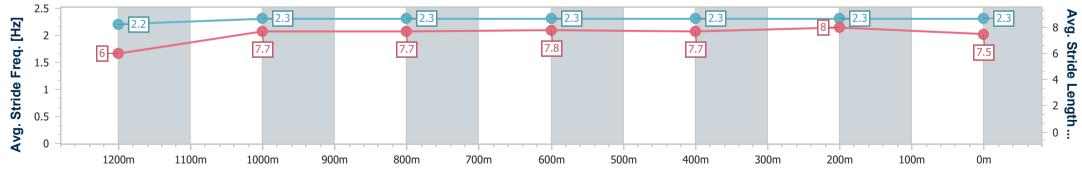


RACING CLUB

28 February 2024 - 15:28 Track Rating: Good 3, Weather: Fine, Rail Position: +7m Entire

Section Overall 1200m 1000m 800m 600m 400m 200m
Section Times 1:19.94 [6] 1:08.44 [7] 0:57.21 [7] 0:45.71 [6] 0:34.16 [5] 0:22.57 [7] 0:11.49 [6] (0:11.50) (0:11.23) (0:11.50) (0:11.55) (0:11.59) (0:11.08) (0:11.49)
Average Speed [km/h] 46.9 64.3 63.1 62.7 62.6 65.3 62.7
Top Speed [km/h] 64.2 65.4 63.9 63.6 63.7 66.1 64.7
Avg. Dist. to Rail [m] 5.0 3.6 2.6 1.9 1.2 3.0 5.0
Avg. Stride Freq. [Hz] 2.2 2.3 2.3 2.3 2.3 2.3 2.3
Avg. Stride Length [m] 6.0 7.7 7.8 7.7 8.0 7.5





Report Created: Wed 28 February 2024 15:52 GMT+10

[] Ranking at each section and finish

-:--- No data available at this section

NA No data available



Page 10/16

Horse/Jockey Name	The Drover				
Final Rank	7				
Fastest Section Time (Section)	0:11.00 (400m)				
Top Speed [km/h] (Section)	67.7 (400m)				
Race State	Finished				



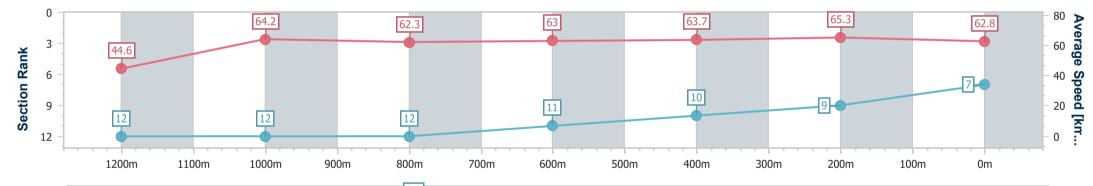
Race 5: GIRLS DAY OUT 2 MARCH BENCHMARK 70 Handicap -1350m

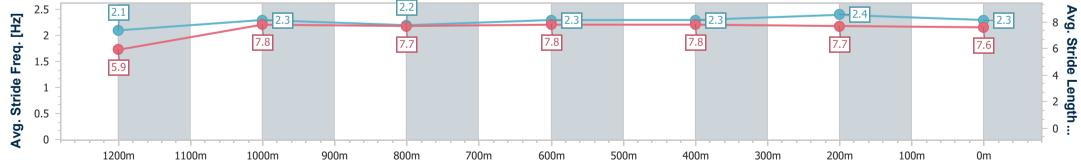


RACING CLUB

28 February 2024 - 15:28 Track Rating: Good 3, Weather: Fine, Rail Position: +7m Entire

Section	Overall	1200m	1000m	800m	600m	400m	200m
Section Times	1:20.09 [7] (0:12.13)	1:07.96 [12] (0:11.21)	0:56.75 [12] (0:11.59)	0:45.16 [12] (0:11.41)	0:33.75 [11] (0:11.30)	0:22.45 [10] (0:11.00)	0:11.45 [9] (0:11.45)
Average Speed [km/h]	44.6	64.2	62.3	63.0	63.7	65.3	62.8
Top Speed [km/h]	62.5	65.5	63.7	64.1	64.2	67.7	66.8
Avg. Dist. to Rail [m]	6.2	0.9	0.3	0.3	0.4	0.4	0.5
Avg. Stride Freq. [Hz]	2.1	2.3	2.2	2.3	2.3	2.4	2.3
Avg. Stride Length [m]	5.9	7.8	7.7	7.8	7.8	7.7	7.6





Report Created: Wed 28 February 2024 15:52 GMT+10

[] Ranking at each section and finish

-:--- No data available at this section

NA No data available



Page 11/16

1	

Horse/Jockey Name	Rose Of Shiraz
Final Rank	8
Fastest Section Time (Section)	0:10.70 (1200m)
Top Speed [km/h] (Section)	68.9 (1200m)
Race State	Finished



Doomben QLD Professional

Race 5: GIRLS DAY OUT 2 MARCH BENCHMARK 70 Handicap 1350m



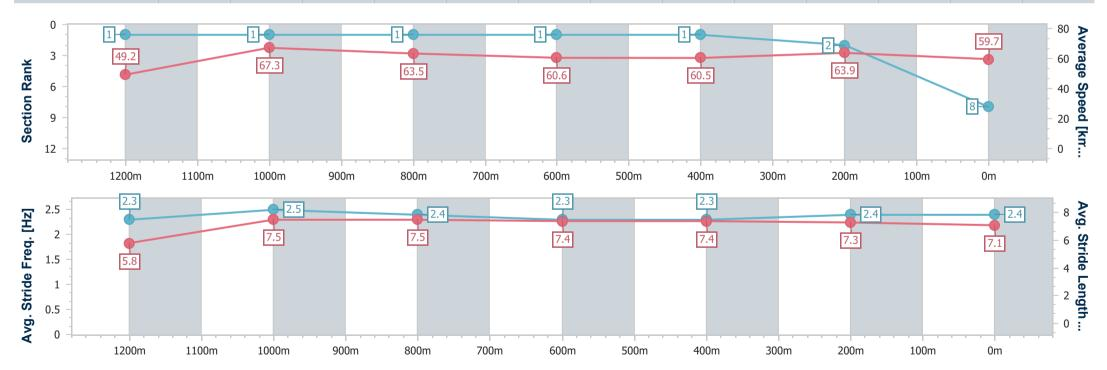
BRISBANE RACING CLUB

Page 12/16

data processed by

28 February 2024 - 15:28 Track Rating: Good 3, Weather: Fine, Rail Position: +7m Entire

Section	Overall	1200m	1000m	800m	600m	400m	200m			
Section Times	1:20.11 [8] (0:11.00)	1:09.11 [1] (0:10.70)	0:58.41 [1] (0:11.39)	0:47.02 [1] (0:11.89)	0:35.13 [1] (0:11.87)	0:23.26 [1] (0:11.24)	0:12.02 [2] (0:12.02)			
Average Speed [km/h]	49.2	67.3	63.5	60.6	60.5	63.9	59.7			
Top Speed [km/h]	67.8	68.9	65.8	63.0	62.4	64.6	62.3			
Avg. Dist. to Rail [m]	11.3	4.3	1.5	0.9	0.9	0.8	0.3			
Avg. Stride Freq. [Hz]	2.3	2.5	2.4	2.3	2.3	2.4	2.4			
Avg. Stride Length [m]	5.8	7.5	7.5	7.4	7.4	7.3	7.1			



Report Created: Wed 28 February 2024 15:52 GMT+10

[] Ranking at each section and finish

No data available at this section (-1) =

No data available NA

1	

Horse/Jockey Name	Zaidin
Final Rank	9
Fastest Section Time (Section)	0:11.00 (400m)
Top Speed [km/h] (Section)	67.2 (400m)
Race State	Finished

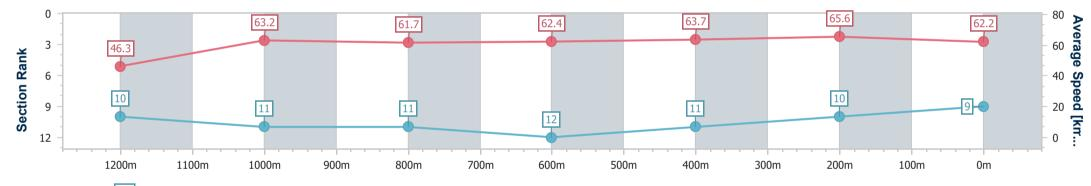


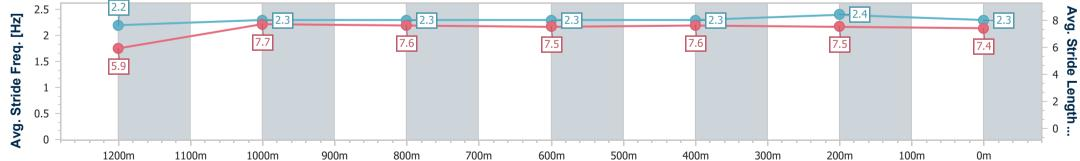
Race 5: GIRLS DAY OUT 2 MARCH BENCHMARK 70 Handicap -1350m



28 February 2024 - 15:28 Track Rating: Good 3, Weather: Fine, Rail Position: +7m Entire

Section	Overall	1200m	1000m	800m	600m	400m	200m			
Section Times	1:20.27 [9] (0:11.66)	1:08.61 [10] (0:11.42)	0:57.19 [11] (0:11.70)	0:45.49 [11] (0:11.59)	0:33.90 [12] (0:11.35)	0:22.55 [11] (0:11.00)	0:11.55 [10] (0:11.55)			
Average Speed [km/h]	46.3	63.2	61.7	62.4	63.7	65.6	62.2			
Top Speed [km/h]	60.8	63.9	63.3	64.1	66.1	67.2	64.5			
Avg. Dist. to Rail [m]	6.6	2.0	1.0	1.1	0.7	3.4	4.9			
Avg. Stride Freq. [Hz]	2.2	2.3	2.3	2.3	2.3	2.4	2.3			
Avg. Stride Length [m]	5.9	7.7	7.6	7.5	7.6	7.5	7.4			





Report Created: Wed 28 February 2024 15:52 GMT+10

[] Ranking at each section and finish

-:--.- No data available at this section

NA No data available



Page 13/16

E

Т

lorse/Jockey Name	Launch Pad
Final Rank	10
astest Section Time (Section)	0:10.82 (1200m)
[op Speed [km/h] (Section)	69.9 (1200m)
Race State	Finished



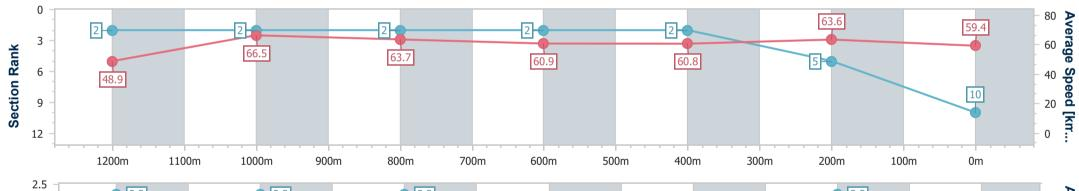
Doomben QLD Professional

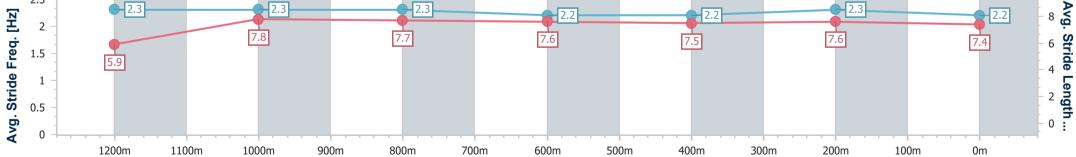
Race 5: GIRLS DAY OUT 2 MARCH BENCHMARK 70 Handicap -1350m



28 February 2024 - 15:28 Track Rating: Good 3, Weather: Fine, Rail Position: +7m Entire

Section	Overall	1200m	1000m	800m	600m	400m	200m
Section Times	1:20.40 [10] (0:11.06)	1:09.34 [2] (0:10.82)	0:58.52 [2] (0:11.35)	0:47.17 [2] (0:11.89)	0:35.28 [2] (0:11.87)	0:23.41 [2] (0:11.31)	0:12.10 [5] (0:12.10)
Average Speed [km/h]	48.9	66.5	63.7	60.9	60.8	63.6	59.4
Top Speed [km/h]	65.9	69.9	65.0	62.2	62.5	64.5	62.8
Avg. Dist. to Rail [m]	8.4	2.7	1.4	1.5	0.5	0.3	0.7
Avg. Stride Freq. [Hz]	2.3	2.3	2.3	2.2	2.2	2.3	2.2
Avg. Stride Length [m]	5.9	7.8	7.7	7.6	7.5	7.6	7.4





Report Created: Wed 28 February 2024 15:52 GMT+10

[] Ranking at each section and finish

-:--- No data available at this section

NA No data available



Page 14/16

	Horse/Jockey Name	Aswaat
	Final Rank	11
	Fastest Section Time (Section)	0:11.22 (1200m)
	Top Speed [km/h] (Section)	66.0 (1200m)
	Race State	Finished

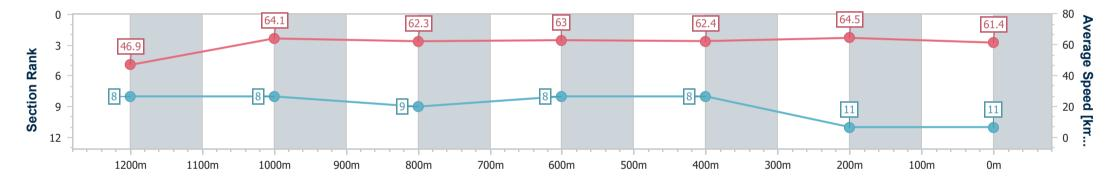


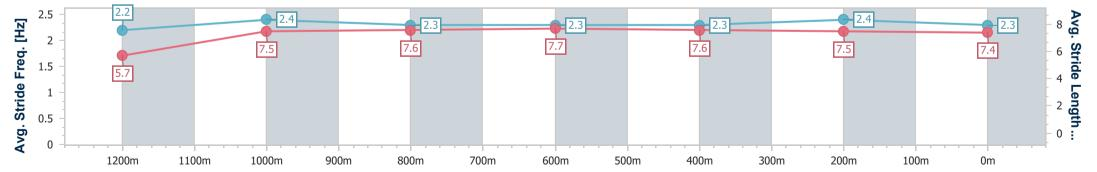
Race 5: GIRLS DAY OUT 2 MARCH BENCHMARK 70 Handicap -1350m



28 February 2024 - 15:28 Track Rating: Good 3, Weather: Fine, Rail Position: +7m Entire

Section	Overall	1200m	1000m	800m	600m	400m	200m
Section Times	1:20.44 [11] (0:11.55)	1:08.89 [8] (0:11.22)	0:57.67 [8] (0:11.62)	0:46.05 [9] (0:11.54)	0:34.51 [8] (0:11.57)	0:22.94 [8] (0:11.23)	0:11.71 [11] (0:11.71)
Average Speed [km/h]	46.9	64.1	62.3	63.0	62.4	64.5	61.4
Top Speed [km/h]	62.1	66.0	63.9	63.4	63.1	65.6	63.8
Avg. Dist. to Rail [m]	3.8	1.9	1.2	1.6	1.2	3.2	3.7
Avg. Stride Freq. [Hz]	2.2	2.4	2.3	2.3	2.3	2.4	2.3
Avg. Stride Length [m]	5.7	7.5	7.6	7.7	7.6	7.5	7.4





Report Created: Wed 28 February 2024 15:52 GMT+10

[] Ranking at each section and finish

-:--- No data available at this section

NA No data available



Page 15/16

Horse/Jockey Name	Sheza Firecracker
Final Rank	12
Fastest Section Time (Section)	0:11.25 (400m)
Top Speed [km/h] (Section)	65.3 (1200m)
Race State	Finished



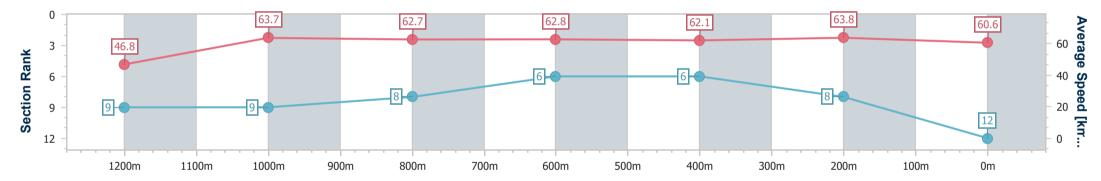
Race 5: GIRLS DAY OUT 2 MARCH BENCHMARK 70 Handicap -1350m

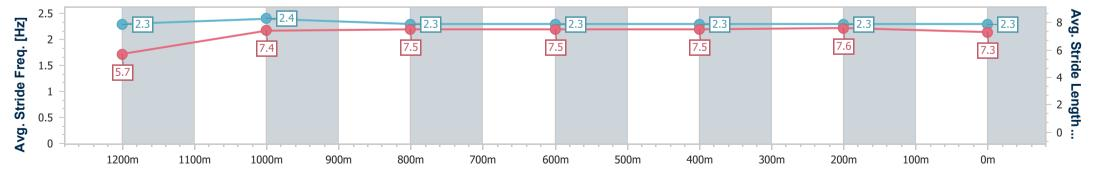


RACING CLUB

28 February 2024 - 15:28 Track Rating: Good 3, Weather: Fine, Rail Position: +7m Entire

Section	Overall	1200m	1000m	800m	600m	400m	200m
Section Times	1:20.46 [12] (0:11.55)	1:08.91 [9] (0:11.27)	0:57.64 [9] (0:11.52)	0:46.12 [8] (0:11.46)	0:34.66 [6] (0:11.53)	0:23.13 [6] (0:11.25)	0:11.88 [8] (0:11.88)
Average Speed [km/h]	46.8	63.7	62.7	62.8	62.1	63.8	60.6
Top Speed [km/h]	61.8	65.3	63.9	64.5	63.6	64.8	64.7
Avg. Dist. to Rail [m]	1.6	0.9	1.0	0.2	1.1	1.3	1.9
Avg. Stride Freq. [Hz]	2.3	2.4	2.3	2.3	2.3	2.3	2.3
Avg. Stride Length [m]	5.7	7.4	7.5	7.5	7.5	7.6	7.3





Report Created: Wed 28 February 2024 15:52 GMT+10

[] Ranking at each section and finish

-:--- No data available at this section

NA No data available



Page 16/16



## Doomben QLD Professional Race 6: MAGIC MILLIONS 11-12 MARCH BENCHMARK 70 Handicap -1350m 28 February 2024 - 16:03



#### Track Rating: Good 3, Weather: Fine, Rail Position: +7m Entire

Section Field		5				Overall 1:20.79 (0:11.10)	1200m 1:09.69 (0:11.48)	1000m 0:58.21 (0:12.16)	800m 0:46.05 (0:12.17)	600m 0:33.88 (0:11.54)	400m 0:22.34 (0:10.89)	Last 600m 0:33.88	
Rank	TAE	B Horse/Jockey	Barrier	Top Speed [km/h]	Fastest Section								Distance Travelled [m]
1	8	IVERSON	8	68.2	0:10.85	1:20.79 [1]	1:09.10 [8]	0:57.09 [9]	0:44.93 [10]	0:33.14 [9]	0:21.85 [7]	0:33.14	
		Michael Rodd		400m	400m	(0:11.69)	(0:12.01)	(0:12.16)	(0:11.79)	(0:11.29)	(0:10.85)		
2	4	BANDIT	7	66.6	0:10.89	1:20.89 [2]	1:09.79 [1]	0:58.31 [1]	0:46.15 [1]	0:33.98 [1]	0:22.44 [1]	0:33.98	-7
		Yvette Lewis		400m	400m	(0:11.10)	(0:11.48)	(0:12.16)	(0:12.17)	(0:11.54)	(0:10.89)		
3	6	REGAL EDITION	4	68.3	0:10.77	1:21.01 [3]	1:09.37 [7]	0:57.46 [8]	0:45.31 [8]	0:33.46 [7]	0:21.99 [10]	0:33.46	+1
		Angela Jones		400m	400m	(0:11.64)	(0:11.91)	(0:12.15)	(0:11.85)	(0:11.47)	(0:10.77)		
4	9	SELLING SUNSET	5	68.3	0:10.85	1:21.03 [4]	1:09.13 [9]	0:57.20 [10]	0:45.31 [9]	0:33.35 [10]	0:22.02 [9]	0:33.35	-5
		Casey Waddell		400m	400m	(0:11.90)	(0:11.93)	(0:11.89)	(0:11.96)	(0:11.33)	(0:10.85)		
5	3	THIS'LLBETHEONE	1	66.3	0:11.00	1:21.05 [5]	1:09.84 [2]	0:58.24 [2]	0:46.11 [2]	0:34.02 [2]	0:22.56 [2]	0:34.02	-4
		James Orman		400m	400m	(0:11.21)	(0:11.60)	(0:12.13)	(0:12.09)	(0:11.46)	(0:11.00)		
6	2	TIP OF THE SPEAR	11	66.8	0:10.96	1:21.15 [6]	1:09.79 [4]	0:58.02 [4]	0:45.88 [5]	0:34.00 [3]	0:22.57 [3]	0:34.00	+2
		Ryan Maloney		400m	400m	(0:11.36)	(0:11.77)	(0:12.14)	(0:11.88)	(0:11.43)	(0:10.96)		
7	11	VALLEY'S SISTER	2	66.2	0:11.02	1:21.23 [7]	1:09.65 [5]	0:58.07 [5]	0:46.09 [3]	0:34.05 [4]	0:22.52 [4]	0:34.05	-6
		Melea Castle		400m	400m	(0:11.58)	(0:11.58)	(0:11.98)	(0:12.04)	(0:11.53)	(0:11.02)		
8	7	TIME TO TESTIFY	6	67.6	0:10.93	1:21.31 [8]	1:09.96 [3]	0:58.23 [3]	0:46.15 [4]	0:34.04 [5]	0:22.49 [5]	0:34.04	-2
		Mark Du Plessis		400m	400m	(0:11.35)	(0:11.73)	(0:12.08)	(0:12.11)	(0:11.55)	(0:10.93)		
9	10	QUADRI	12	67.0	0:10.99	1:21.32 [9]	1:09.41 [10]	0:57.94 [7]	0:45.89 [7]	0:33.77 [8]	0:22.38 [8]	0:33.77	-6
		Kyle Wilson-Taylor		400m	400m	(0:11.91)	(0:11.47)	(0:12.05)	(0:12.12)	(0:11.39)	(0:10.99)		
10	1	OUTBACK ACTION	3	68.0	0:10.83	1:21.33 [10]	1:09.74 [6]	0:58.02 [6]	0:45.94 [6]	0:33.88 [6]	0:22.46 [6]	0:33.88	-2
		Bailey Wheeler		400m	400m	(0:11.59)	(0:11.72)	(0:12.08)	(0:12.06)	(0:11.42)	(0:10.83)		

Scratched: Naval Trader (#5), Just Jacky (#12)

Report Created: Wed 28 February 2024 17:39 GMT (Note: Timing is based on position data)

- [] Ranking at each section and finish
- -:--- No data available at this section

NA No data available

SCN Saddle cloth number

**DNF** Did not finish

**DNT** Did not track



Page 1/12



Doomben QLD Professional Race 6: MAGIC MILLIONS 11-12 MARCH BENCHMARK 70 Handicap -1350m 28 February 2024 - 16:03



#### Track Rating: Good 3, Weather: Fine, Rail Position: +7m Entire

Section Field		5				200m 0:11.45 (0:11.45)			Last 600m 0:33.88	
Rank	TAE	B Horse/Jockey	Barrier	Top Speed [km/h]	Fastest Section		Margin			Distance Travelled [m]
1	8	IVERSON	8	68.2	0:10.85	0:11.00 [7]	1:20.79		0:33.14	
		Michael Rodd		400m	400m	(0:11.00)				
2	4	BANDIT	7	66.6	0:10.89	0:11.55 [1]	0.59L		0:33.98	-7
		Yvette Lewis		400m	400m	(0:11.55)				
3	6	REGAL EDITION	4	68.3	0:10.77	0:11.22 [8]	1.29L		0:33.46	+1
		Angela Jones		400m	400m	(0:11.22)				
4	9	SELLING SUNSET	5	68.3	0:10.85	0:11.17 [9]	1.4L		0:33.35	-5
		Casey Waddell		400m	400m	(0:11.17)				
5	3	THIS'LLBETHEONE	1	66.3	0:11.00	0:11.56 [2]	1.49L		0:34.02	-4
		James Orman		400m	400m	(0:11.56)				
6	2	TIP OF THE SPEAR	11	66.8	0:10.96	0:11.61 [3]	2.11L		0:34.00	+2
		Ryan Maloney		400m	400m	(0:11.61)				
7	11	VALLEY'S SISTER	2	66.2	0:11.02	0:11.50 [5]	2.56L		0:34.05	-6
		Melea Castle		400m	400m	(0:11.50)				
8	7	TIME TO TESTIFY	6	67.6	0:10.93	0:11.56 [6]	3.06L		0:34.04	-2
		Mark Du Plessis		400m	400m	(0:11.56)				
9	10	QUADRI	12	67.0	0:10.99	0:11.39 [10]	3.11L		0:33.77	-6
		Kyle Wilson-Taylor		400m	400m	(0:11.39)				
10	1	OUTBACK ACTION	3	68.0	0:10.83	0:11.63 [4]	3.12L		0:33.88	-2
		Bailey Wheeler		400m	400m	(0:11.63)				

Scratched: Naval Trader (#5), Just Jacky (#12)

Report Created: Wed 28 February 2024 17:39 GMT (Note: Timing is based on position data)

- [] Ranking at each section and finish
- -:--- No data available at this section

NA No data available

SCN Saddle cloth number DNF Did not finish

**DNT** Did not track



Page 2/12

Horse/Jockey Name	Iverson
Final Rank	1
Fastest Section Time (Section)	0:10.85 (400m)
Top Speed [km/h] (Section)	68.2 (400m)
Race State	Finished



Doomben QLD Professional Race 6: MAGIC MILLIONS 11-12 MARCH BENCHMARK 70 Handicap - 1350m



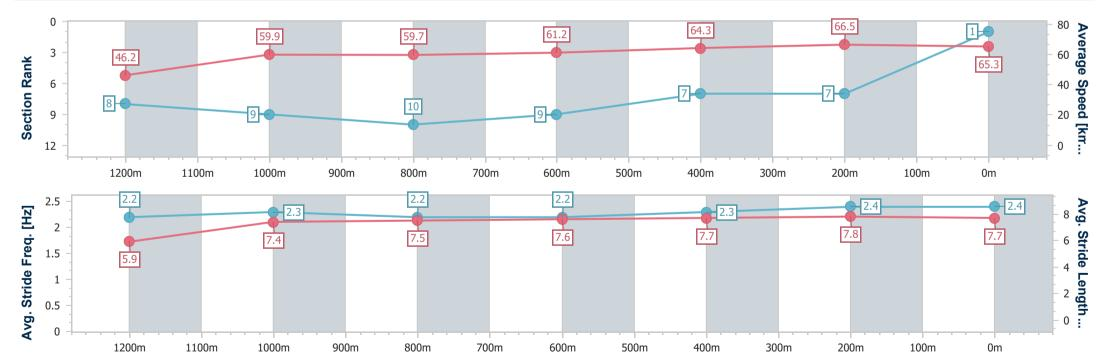
Page 3/12

data processed by

Track Rating: Good 3, Weather: Fine, Rail Position: +7m Entire

28 February 2024 - 16:03

Section	Overall	1200m	1000m	800m	600m	400m	200m
Section Times	1:20.79 [1] (0:11.69)	1:09.10 [8] (0:12.01)	0:57.09 [9] (0:12.16)	0:44.93 [10] (0:11.79)	0:33.14 [9] (0:11.29)	0:21.85 [7] (0:10.85)	0:11.00 [7] (0:11.00)
Average Speed [km/h]	46.2	59.9	59.7	61.2	64.3	66.5	65.3
Top Speed [km/h]	60.2	61.5	60.6	64.7	65.0	68.2	67.6
Avg. Dist. to Rail [m]	6.6	2.8	1.9	1.0	1.1	2.0	4.1
Avg. Stride Freq. [Hz]	2.2	2.3	2.2	2.2	2.3	2.4	2.4
Avg. Stride Length [m]	5.9	7.4	7.5	7.6	7.7	7.8	7.7



Report Created: Wed 28 February 2024 17:39 GMT+10

[] Ranking at each section and finish

-:--- No data available at this section

**NA** No data available

Horse/Jockey Name	Bandit
Final Rank	2
Fastest Section Time (Section)	0:10.89 (400m)
Top Speed [km/h] (Section)	66.6 (400m)
Race State	Finished



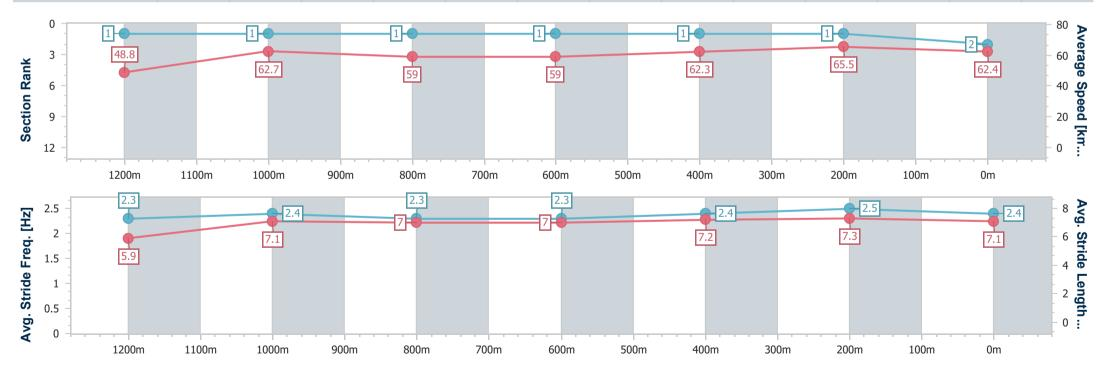


Page 4/12

28 February 2024 - 16:03 Track Rating: Good 3, Weather: Fine, Rail Position: +7m Entire

data processed by

Section	Overall	1200m	1000m	800m	600m	400m	200m			
Section Times	1:20.89 [2] (0:11.10)	1:09.79 [1] (0:11.48)	0:58.31 [1] (0:12.16)	0:46.15 [1] (0:12.17)	0:33.98 [1] (0:11.54)	0:22.44 [1] (0:10.89)	0:11.55 [1] (0:11.55)			
Average Speed [km/h]	48.8	62.7	59.0	59.0	62.3	65.5	62.4			
Top Speed [km/h]	63.5	63.5	61.9	61.6	65.6	66.6	64.7			
Avg. Dist. to Rail [m]	5.0	0.4	0.5	0.7	1.0	2.6	2.3			
Avg. Stride Freq. [Hz]	2.3	2.4	2.3	2.3	2.4	2.5	2.4			
Avg. Stride Length [m]	5.9	7.1	7.0	7.0	7.2	7.3	7.1			



Report Created: Wed 28 February 2024 17:39 GMT+10

[] Ranking at each section and finish

-:--- No data available at this section

**NA** No data available

Horse/Jockey Name	Regal Edition
Final Rank	3
Fastest Section Time (Section)	0:10.77 (400m)
Top Speed [km/h] (Section)	68.3 (400m)
Race State	Finished



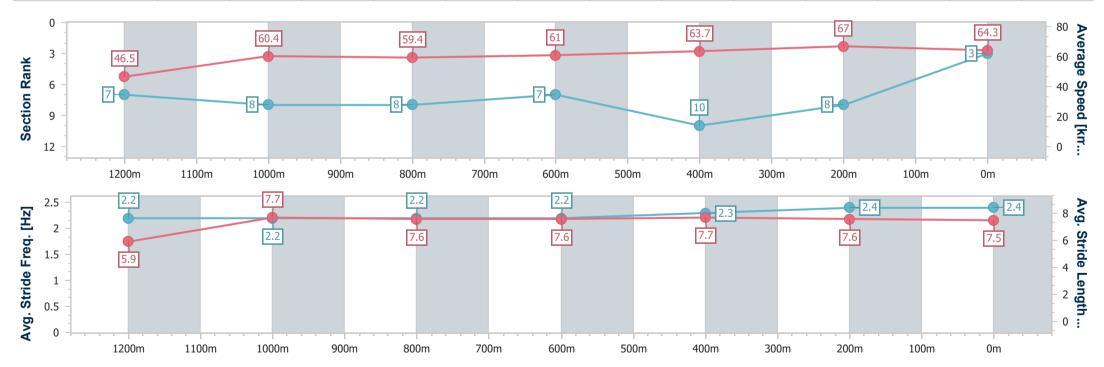


Page 5/12

data processed by

28 February 2024 - 16:03 Track Rating: Good 3, Weather: Fine, Rail Position: +7m Entire

Section	Overall	1200m	1000m	800m	600m	400m	200m
Section Times	1:21.01 [3] (0:11.64)	1:09.37 [7] (0:11.91)	0:57.46 [8] (0:12.15)	0:45.31 [8] (0:11.85)	0:33.46 [7] (0:11.47)	0:21.99 [10] (0:10.77)	0:11.22 [8] (0:11.22)
Average Speed [km/h]	46.5	60.4	59.4	61.0	63.7	67.0	64.3
Top Speed [km/h]	61.2	60.9	60.8	64.7	64.7	68.3	67.4
Avg. Dist. to Rail [m]	3.7	1.6	0.9	0.9	2.1	3.5	4.8
Avg. Stride Freq. [Hz]	2.2	2.2	2.2	2.2	2.3	2.4	2.4
Avg. Stride Length [m]	5.9	7.7	7.6	7.6	7.7	7.6	7.5



Report Created: Wed 28 February 2024 17:39 GMT+10

[] Ranking at each section and finish

-:--- No data available at this section

**NA** No data available

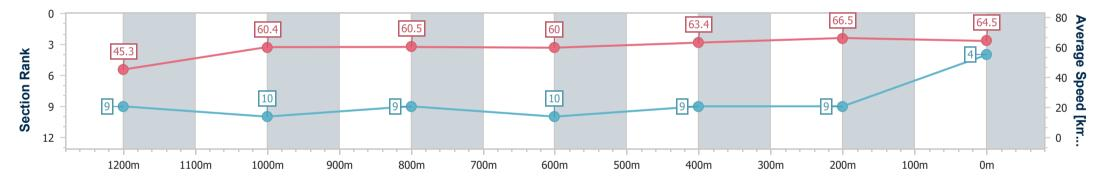
	Horse/Jockey Name	Selling Sunset
	Final Rank	4
	Fastest Section Time (Section)	0:10.85 (400m)
	Top Speed [km/h] (Section)	68.3 (400m)
	Race State	Finished

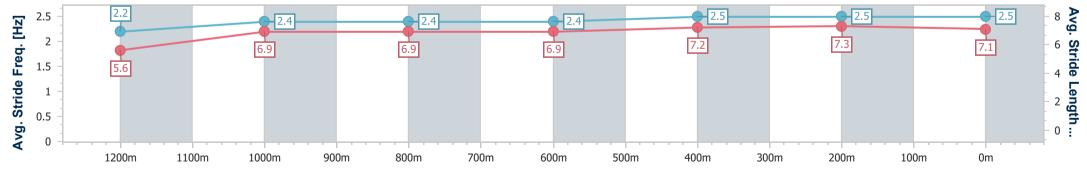




28 February 2024 - 16:03 Track Rating: Good 3, Weather: Fine, Rail Position: +7m Entire

Section	Overall	1200m	1000m	800m	600m	400m	200m			
Section Times	1:21.03 [4] (0:11.90)	1:09.13 [9] (0:11.93)	0:57.20 [10] (0:11.89)	0:45.31 [9] (0:11.96)	0:33.35 [10] (0:11.33)	0:22.02 [9] (0:10.85)	0:11.17 [9] (0:11.17)			
Average Speed [km/h]	45.3	60.4	60.5	60.0	63.4	66.5	64.5			
Top Speed [km/h]	58.5	62.1	62.2	61.9	65.2	68.3	66.3			
Avg. Dist. to Rail [m]	3.6	0.5	0.3	0.6	0.6	1.4	3.4			
Avg. Stride Freq. [Hz]	2.2	2.4	2.4	2.4	2.5	2.5	2.5			
Avg. Stride Length [m]	5.6	6.9	6.9	6.9	7.2	7.3	7.1			





Report Created: Wed 28 February 2024 17:39 GMT+10

[] Ranking at each section and finish

-:--- No data available at this section

NA No data available



Page 6/12

Horse/Jockey Name	This'llbetheone
Final Rank	5
Fastest Section Time (Section)	0:11.00 (400m)
Top Speed [km/h] (Section)	66.3 (400m)
Race State	Finished



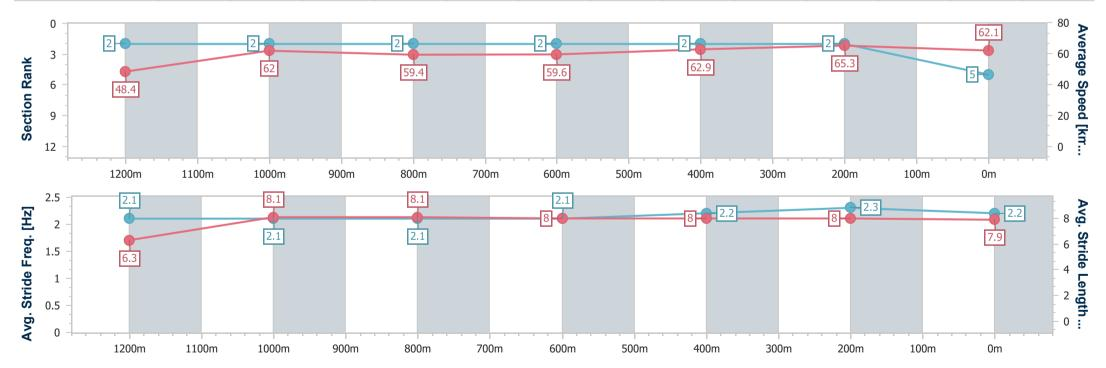


Page 7/12

28 February 2024 - 16:03 Track Rating: Good 3, Weather: Fine, Rail Position: +7m Entire

data processed by

Section	Overall	1200m	1000m	800m	600m	400m	200m
Section Times	1:21.05 [5] (0:11.21)	1:09.84 [2] (0:11.60)	0:58.24 [2] (0:12.13)	0:46.11 [2] (0:12.09)	0:34.02 [2] (0:11.46)	0:22.56 [2] (0:11.00)	0:11.56 [2] (0:11.56)
Average Speed [km/h]	48.4	62.0	59.4	59.6	62.9	65.3	62.1
Top Speed [km/h]	62.7	62.8	61.1	61.1	64.0	66.3	64.9
Avg. Dist. to Rail [m]	1.7	0.8	1.1	0.3	0.5	0.8	0.2
Avg. Stride Freq. [Hz]	2.1	2.1	2.1	2.1	2.2	2.3	2.2
Avg. Stride Length [m]	6.3	8.1	8.1	8.0	8.0	8.0	7.9



Report Created: Wed 28 February 2024 17:39 GMT+10

[] Ranking at each section and finish

-:--- No data available at this section

**NA** No data available

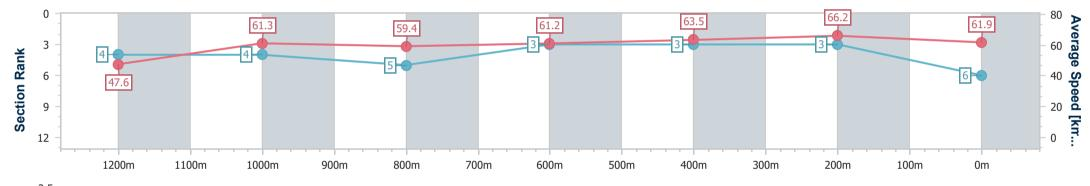
Horse/Jockey Name	Tip Of The Spear
Final Rank	6
Fastest Section Time (Section)	0:10.96 (400m)
Top Speed [km/h] (Section)	66.8 (400m)
Race State	Finished

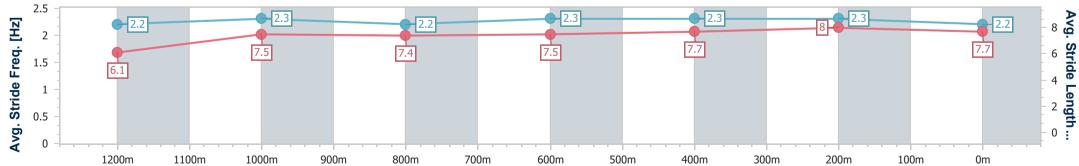




28 February 2024 - 16:03 Track Rating: Good 3, Weather: Fine, Rail Position: +7m Entire

Section	Overall	1200m	1000m	800m	600m	400m	200m
Section Times	1:21.15 [6] (0:11.36)	1:09.79 [4] (0:11.77)	0:58.02 [4] (0:12.14)	0:45.88 [5] (0:11.88)	0:34.00 [3] (0:11.43)	0:22.57 [3] (0:10.96)	0:11.61 [3] (0:11.61)
Average Speed [km/h]	47.6	61.3	59.4	61.2	63.5	66.2	61.9
Top Speed [km/h]	62.7	62.1	60.7	64.4	65.3	66.8	64.6
Avg. Dist. to Rail [m]	6.2	2.3	2.0	1.7	1.9	2.2	2.0
Avg. Stride Freq. [Hz]	2.2	2.3	2.2	2.3	2.3	2.3	2.2
Avg. Stride Length [m]	6.1	7.5	7.4	7.5	7.7	8.0	7.7





Report Created: Wed 28 February 2024 17:39 GMT+10

[] Ranking at each section and finish

-:--- No data available at this section

NA No data available



Page 8/12

Horse/Jockey Name	Valley's Sister
Final Rank	7
Fastest Section Time (Section)	0:11.02 (400m)
Top Speed [km/h] (Section)	66.2 (400m)
Race State	Finished



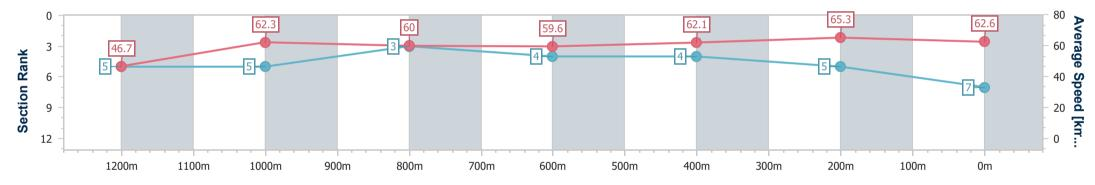
Doomben QLD Professional Race 6: MAGIC MILLIONS 11-12 MARCH BENCHMARK 70 Handicap - 1350m

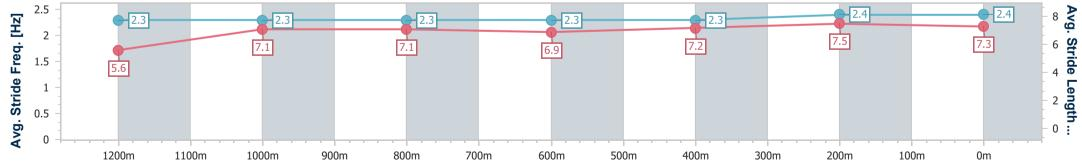


Track Rating: Good 3, Weather: Fine, Rail Position: +7m Entire

28 February 2024 - 16:03

Section	Overall	1200m	1000m	800m	600m	400m	200m			
Section Times	1:21.23 [7] (0:11.58)	1:09.65 [5] (0:11.58)	0:58.07 [5] (0:11.98)	0:46.09 [3] (0:12.04)	0:34.05 [4] (0:11.53)	0:22.52 [4] (0:11.02)	0:11.50 [5] (0:11.50)			
Average Speed [km/h]	46.7	62.3	60.0	59.6	62.1	65.3	62.6			
Top Speed [km/h]	61.8	63.0	61.3	61.3	64.4	66.2	64.9			
Avg. Dist. to Rail [m]	2.6	0.3	0.2	0.4	0.8	1.6	1.8			
Avg. Stride Freq. [Hz]	2.3	2.3	2.3	2.3	2.3	2.4	2.4			
Avg. Stride Length [m]	5.6	7.1	7.1	6.9	7.2	7.5	7.3			





Report Created: Wed 28 February 2024 17:39 GMT+10

[] Ranking at each section and finish

No data available at this section  $\{a_i^*\}_{i=1,\dots,n-1}$ 

No data available NA



Page 9/12

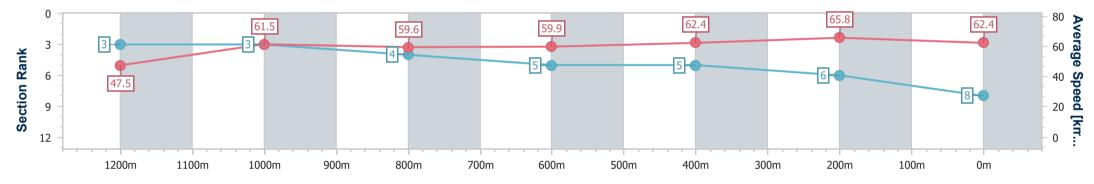
Horse/Jockey Name	Time To Testify
Final Rank	8
Fastest Section Time (Section)	0:10.93 (400m)
Top Speed [km/h] (Section)	67.6 (400m)
Race State	Finished

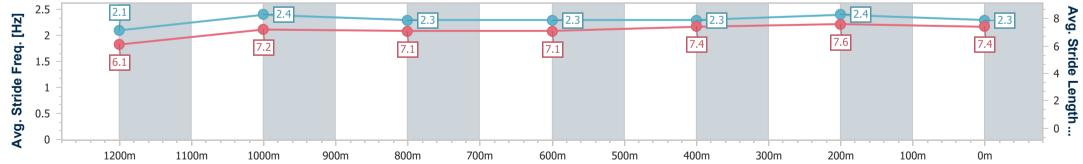




Track Rating: Good 3, Weather: Fine, Rail Position: +7m Entire

Section	Overall	1200m	1000m	800m	600m	400m	200m
Section Times	1:21.31 [8] (0:11.35)	1:09.96 [3] (0:11.73)	0:58.23 [3] (0:12.08)	0:46.15 [4] (0:12.11)	0:34.04 [5] (0:11.55)	0:22.49 [5] (0:10.93)	0:11.56 [6] (0:11.56)
Average Speed [km/h]	47.5	61.5	59.6	59.9	62.4	65.8	62.4
Top Speed [km/h]	61.1	62.3	61.1	61.9	64.1	67.6	64.9
Avg. Dist. to Rail [m]	4.5	1.3	0.9	0.7	0.3	1.3	0.5
Avg. Stride Freq. [Hz]	2.1	2.4	2.3	2.3	2.3	2.4	2.3
Avg. Stride Length [m]	6.1	7.2	7.1	7.1	7.4	7.6	7.4





Report Created: Wed 28 February 2024 17:39 GMT+10

[] Ranking at each section and finish

No data available at this section  $\{a_i^*\}_{i=1,\dots,n-1}$ 

No data available NA



Page 10/12

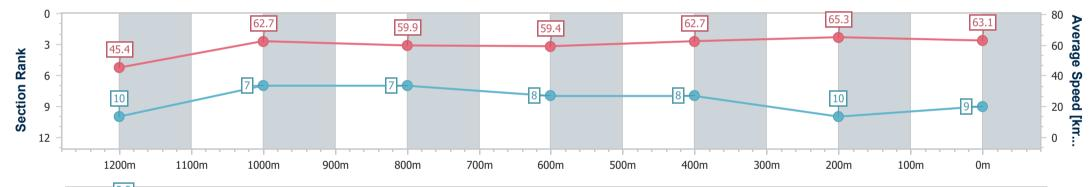
Horse/Jockey Name	Quadri
Final Rank	9
Fastest Section Time (Section)	0:10.99 (400m)
Top Speed [km/h] (Section)	67.0 (400m)
Race State	Finished

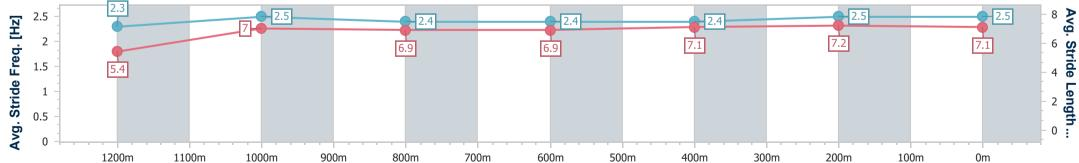




28 February 2024 - 16:03 Track Rating: Good 3, Weather: Fine, Rail Position: +7m Entire

Section	Overall	1200m	1000m	800m	600m	400m	200m			
Section Times	1:21.32 [9] (0:11.91)	1:09.41 [10] (0:11.47)	0:57.94 [7] (0:12.05)	0:45.89 [7] (0:12.12)	0:33.77 [8] (0:11.39)	0:22.38 [8] (0:10.99)	0:11.39 [10] (0:11.39)			
Average Speed [km/h]	45.4	62.7	59.9	59.4	62.7	65.3	63.1			
Top Speed [km/h]	64.0	63.5	61.8	61.4	63.9	67.0	66.2			
Avg. Dist. to Rail [m]	5.3	0.5	0.7	0.7	1.7	2.6	2.5			
Avg. Stride Freq. [Hz]	2.3	2.5	2.4	2.4	2.4	2.5	2.5			
Avg. Stride Length [m]	5.4	7.0	6.9	6.9	7.1	7.2	7.1			





Report Created: Wed 28 February 2024 17:39 GMT+10

[] Ranking at each section and finish

-:--- No data available at this section

NA No data available



Page 11/12

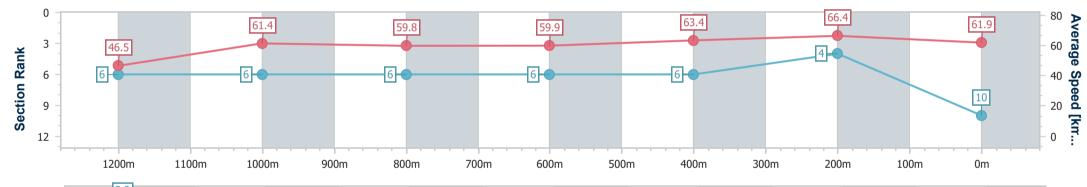
Horse/Jockey Name	Outback Action
Final Rank	10
Fastest Section Time (Section)	0:10.83 (400m)
Top Speed [km/h] (Section)	68.0 (400m)
Race State	Finished

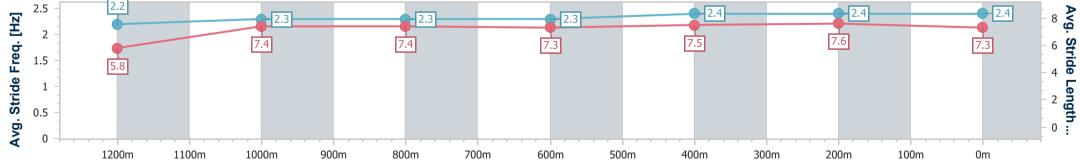




28 February 2024 - 16:03 Track Rating: Good 3, Weather: Fine, Rail Position: +7m Entire

Section	Overall	1200m	1000m	800m	600m	400m	200m			
Section Times	1:21.33 [10] (0:11.59)	1:09.74 [6] (0:11.72)	0:58.02 [6] (0:12.08)	0:45.94 [6] (0:12.06)	0:33.88 [6] (0:11.42)	0:22.46 [6] (0:10.83)	0:11.63 [4] (0:11.63)			
Average Speed [km/h]	46.5	61.4	59.8	59.9	63.4	66.4	61.9			
Top Speed [km/h]	61.0	63.2	61.4	63.7	65.5	68.0	64.9			
Avg. Dist. to Rail [m]	2.5	0.6	0.6	0.5	1.4	2.3	3.7			
Avg. Stride Freq. [Hz]	2.2	2.3	2.3	2.3	2.4	2.4	2.4			
Avg. Stride Length [m]	5.8	7.4	7.4	7.3	7.5	7.6	7.3			





Report Created: Wed 28 February 2024 17:39 GMT+10

[] Ranking at each section and finish

-:--- No data available at this section

NA No data available



Page 12/12



## Doomben QLD Professional

### Race 7: XXXX GOLD Class 5 Handicap - 1640m

28 February 2024 - 16:37



#### Track Rating: Good 3, Weather: Fine, Rail Position: +7m Entire

Section Field		S				Overall 1:37.33 (0:15.69)	1400m 1:21.64 (0:11.37)	1200m 1:10.27 (0:11.61)	1000m 0:58.66 (0:11.83)	800m 0:46.83 (0:11.61)	600m 0:35.22 (0:11.76)	400m 0:23.46 (0:11.49)	Last 600m 0:35.22	
Rank	TAI	B Horse/Jockey	Barrier	Top Speed [km/h]	Fastest Section									Distance Travelled [m]
1	11	GOLDEEL	1	65.5	0:11.34	1:37.33 [1]	1:21.37 [2]	1:10.03 [3]	0:58.40 [3]	0:46.58 [3]	0:34.91 [3]	0:23.15 [3]	0:34.91	
		Angela Jones		Overall	1400m	(0:15.96)	(0:11.34)	(0:11.63)	(0:11.82)	(0:11.67)	(0:11.76)	(0:11.36)		
2	9	LE HEROS	13	66.8	0:11.11	1:37.43 [2]	1:21.47 [3]	1:10.36 [2]	0:58.67 [2]	0:46.85 [2]	0:35.20 [2]	0:23.54 [2]	0:35.20	+7
		Casey Waddell		1400m	1400m	(0:15.96)	(0:11.11)	(0:11.69)	(0:11.82)	(0:11.65)	(0:11.66)	(0:11.47)		
3	8	RED TOP	3	65.9	0:11.33	1:37.53 [3]	1:21.26 [5]	1:09.82 [7]	0:58.12 [8]	0:46.35 [7]	0:34.80 [5]	0:23.23 [5]	0:34.80	+14
		Cejay Graham		Overall	400m	(0:16.27)	(0:11.44)	(0:11.70)	(0:11.77)	(0:11.55)	(0:11.57)	(0:11.33)		
4	4	COMMODUS	4	66.5	0:11.30	1:37.61 [4]	1:21.16 [7]	1:09.86 [8]	0:58.27 [7]	0:46.39 [8]	0:34.73 [8]	0:23.24 [6]	0:34.73	+4
		Marnu Potgieter		Overall	1400m	(0:16.45)	(0:11.30)	(0:11.59)	(0:11.88)	(0:11.66)	(0:11.49)	(0:11.35)		
5	3	BINDING	5	66.4	0:11.37	1:37.64 [5]	1:21.95 [1]	1:10.58 [1]	0:58.97 [1]	0:47.14 [1]	0:35.53 [1]	0:23.77 [1]	0:35.53	+8
		Melea Castle		Overall	1400m	(0:15.69)	(0:11.37)	(0:11.61)	(0:11.83)	(0:11.61)	(0:11.76)	(0:11.58)		
6	7	DIACO	10	67.6	0:11.20	1:37.83 [6]	1:21.36 [8]	1:10.16 [6]	0:58.59 [6]	0:46.73 [6]	0:34.94 [9]	0:23.32 [8]	0:34.94	+13
		Kyle Wilson-Taylor		Overall	1400m	(0:16.47)	(0:11.20)	(0:11.57)	(0:11.86)	(0:11.79)	(0:11.62)	(0:11.36)		
7	1	TONY BE	9	66.2	0:11.06	1:37.85 [7]	1:20.67 [10]	1:09.61 [10]	0:58.09 [10]	0:46.22 [10]	0:34.65 [10]	0:23.07 [10]	0:34.65	+11
		Tahlia Fenlon		1400m	1400m	(0:17.18)	(0:11.06)	(0:11.52)	(0:11.87)	(0:11.57)	(0:11.58)	(0:11.35)		
8	6	SCANTOON	2	66.5	0:11.34	1:37.86 [8]	1:21.74 [4]	1:10.39 [4]	0:58.78 [5]	0:46.84 [5]	0:35.06 [6]	0:23.35 [9]	0:35.06	+11
		James Orman		1400m	400m	(0:16.12)	(0:11.35)	(0:11.61)	(0:11.94)	(0:11.78)	(0:11.71)	(0:11.34)		
9	2	MOB BUSTER	7	65.5	0:11.37	1:37.90 [9]	1:21.35 [9]	1:09.98 [9]	0:58.41 [9]	0:46.54 [9]	0:35.03 [7]	0:23.42 [7]	0:35.03	+12
		Bailey Wheeler		1400m	1400m	(0:16.55)	(0:11.37)	(0:11.57)	(0:11.87)	(0:11.51)	(0:11.61)	(0:11.48)		
10	10	RUSSIAN WARRIOR	8	68.1	0:11.25	1:39.63 [10]	1:23.35 [6]	1:12.10 [5]	1:00.68 [4]	0:48.84 [4]	0:37.17 [4]	0:25.38 [4]	0:37.17	+13
		Anthony Allen		Overall	1400m	(0:16.28)	(0:11.25)	(0:11.42)	(0:11.84)	(0:11.67)	(0:11.79)	(0:11.86)		

Scratched: Olympic Class (#5), Sizzling Gal (#12), A Deel Of Humour (#13), Unlikelyoccurrence (#14)

Report Created: Wed 28 February 2024 17:41 GMT (Note: Timing is based on position data)

- [] Ranking at each section and finish
- -:---- No data available at this section
- NA No data available

- SCN Saddle cloth number DNF Did not finish
- Did not inits

**DNT** Did not track



Page 1/12



# Doomben QLD Professional

### Race 7: XXXX GOLD Class 5 Handicap - 1640m

28 February 2024 - 16:37



#### Track Rating: Good 3, Weather: Fine, Rail Position: +7m Entire

Sectio Field		S				200m 0:11.97 (0:11.97)			Last 600m 0:35.22	
Rank	TAE	3 Horse/Jockey	Barrier	Top Speed [km/h]	Fastest Section		Margin			Distance Travelled [m]
1	11	GOLDEEL	1	65.5	0:11.34	0:11.79 [3]	1:37.33		0:34.91	
		Angela Jones		Overall	1400m	(0:11.79)				
2	9	LE HEROS	13	66.8	0:11.11	0:12.07 [1]	0.6L		0:35.20	+7
		Casey Waddell		1400m	1400m	(0:12.07)				
3	8	RED TOP	3	65.9	0:11.33	0:11.90 [4]	1.17L		0:34.80	+14
		Cejay Graham		Overall	400m	(0:11.90)				
4	4	COMMODUS	4	66.5	0:11.30	0:11.89 [5]	1.66L		0:34.73	+4
		Marnu Potgieter		Overall	1400m	(0:11.89)				
5	3	BINDING	5	66.4	0:11.37	0:12.19 [2]	1.86L		0:35.53	+8
		Melea Castle		Overall	1400m	(0:12.19)				
6	7	DIACO	10	67.6	0:11.20	0:11.96 [7]	2.96L		0:34.94	+13
		Kyle Wilson-Taylor		Overall	1400m	(0:11.96)				
7	1	TONY BE	9	66.2	0:11.06	0:11.72 [10]	3.05L		0:34.65	+11
		Tahlia Fenlon		1400m	1400m	(0:11.72)				
8	6	SCANTOON	2	66.5	0:11.34	0:12.01 [6]	3.13L		0:35.06	+11
		James Orman		1400m	400m	(0:12.01)				
9	2	MOB BUSTER	7	65.5	0:11.37	0:11.94 [8]	3.38L		0:35.03	+12
		Bailey Wheeler		1400m	1400m	(0:11.94)				
10	10	RUSSIAN WARRIOR	8	68.1	0:11.25	0:13.52 [9]	13.54L		0:37.17	+13
		Anthony Allen		Overall	1400m	(0:13.52)				

Scratched: Olympic Class (#5), Sizzling Gal (#12), A Deel Of Humour (#13), Unlikelyoccurrence (#14)

Report Created: Wed 28 February 2024 17:41 GMT (Note: Timing is based on position data)

- [] Ranking at each section and finish
- -:--- No data available at this section

NA No data available

- SCN Saddle cloth number DNF Did not finish
- DNT Did not track

Page 2/12

'	

Horse/Jockey Name	Goldeel
Final Rank	1
Fastest Section Time (Section)	0:11.34 (1400m)
Top Speed [km/h] (Section)	65.5 (Overall)
Race State	Finished



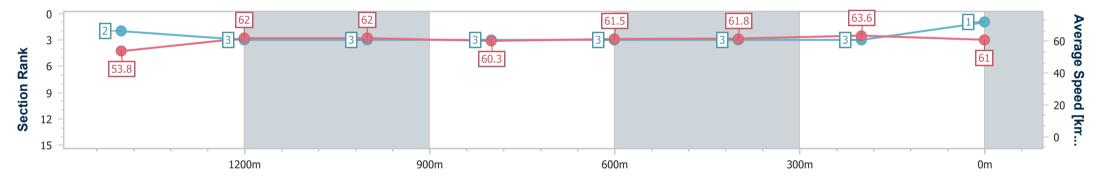
Race 7: XXXX GOLD Class 5 Handicap - 1640m

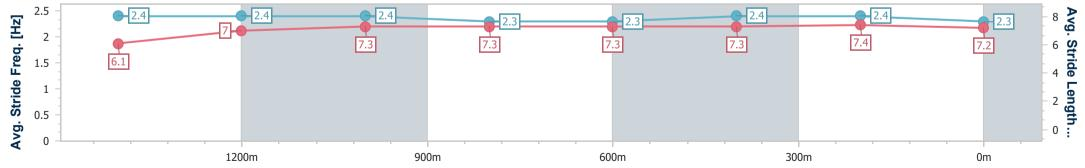


28 February 2024 - 16:37 Track Rating: Good 3, Weather: Fine, Rail Position: +7m Entire

Section	Overall	1400m	1200m	1000m	800m	600m	400m	200m	
Section Times	1:37.33 [1] (0:15.96)	1:21.37 [2] (0:11.34)	1:10.03 [3] (0:11.63)	0:58.40 [3] (0:11.82)	0:46.58 [3] (0:11.67)	0:34.91 [3] (0:11.76)	0:23.15 [3] (0:11.36)	0:11.79 [3] (0:11.79)	
Average Speed [km/h]	53.8	62.0	62.0	60.3	61.5	61.8	63.6	61.0	
Top Speed [km/h]	65.5	64.9	63.0	61.7	63.2	63.1	65.0	62.6	
Avg. Dist. to Rail [m]	3.5	3.9	2.6	2.6	1.4	1.7	2.7	3.2	
Avg. Stride Freq. [Hz]	2.4	2.4	2.4	2.3	2.3	2.4	2.4	2.3	
Avg. Stride Length [m]	6.1	7.0	7.3	7.3	7.3	7.3	7.4	7.2	

TAB





Report Created: Wed 28 February 2024 17:41 GMT+10

[] Ranking at each section and finish

-:--- No data available at this section

**NA** No data available



Page 3/12

Horse/Jockey Name	Le Heros
Final Rank	2
Fastest Section Time (Section)	0:11.11 (1400m)
Top Speed [km/h] (Section)	66.8 (1400m)
Race State	Finished



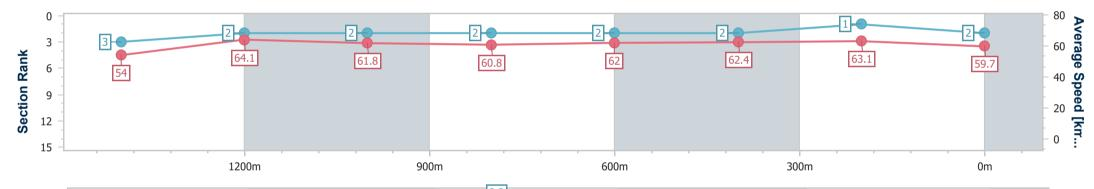
Race 7: XXXX GOLD Class 5 Handicap - 1640m

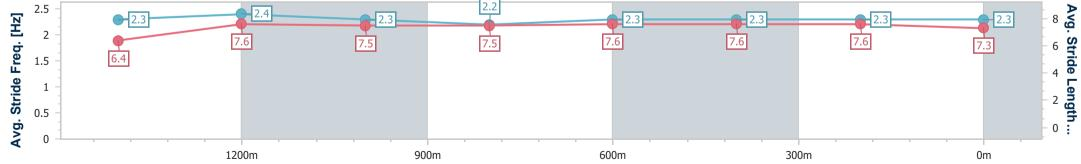


28 February 2024 - 16:37 Track Rating: Good 3, Weather: Fine, Rail Position: +7m Entire

Section	Overall	1400m	1200m	1000m	800m	600m	400m	200m			
Section Times	1:37.43 [2] (0:15.96)	1:21.47 [3] (0:11.11)	1:10.36 [2] (0:11.69)	0:58.67 [2] (0:11.82)	0:46.85 [2] (0:11.65)	0:35.20 [2] (0:11.66)	0:23.54 [2] (0:11.47)	0:12.07 [1] (0:12.07)			
Average Speed [km/h]	54.0	64.1	61.8	60.8	62.0	62.4	63.1	59.7			
Top Speed [km/h]	66.7	66.8	63.1	61.8	63.3	63.2	63.6	61.7			
Avg. Dist. to Rail [m]	3.7	1.6	0.3	0.3	1.1	1.9	1.0	0.5			
Avg. Stride Freq. [Hz]	2.3	2.4	2.3	2.2	2.3	2.3	2.3	2.3			
Avg. Stride Length [m]	6.4	7.6	7.5	7.5	7.6	7.6	7.6	7.3			

TAB





Report Created: Wed 28 February 2024 17:41 GMT+10

Ranking at each section and finish 11

No data available at this section -0----

No data available NA



Page 4/12

Horse/Jockey Name	Red Top
Final Rank	3
Fastest Section Time (Section)	0:11.33 (400m)
Top Speed [km/h] (Section)	65.9 (Overall)
Race State	Finished



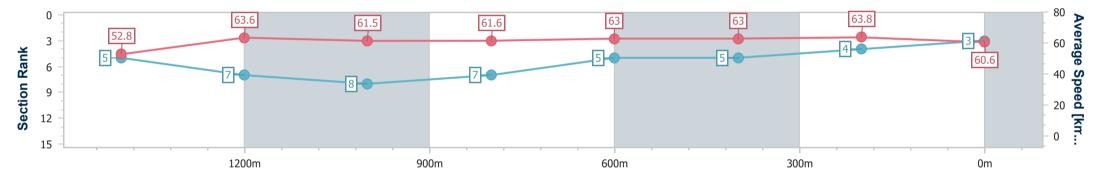
Race 7: XXXX GOLD Class 5 Handicap - 1640m

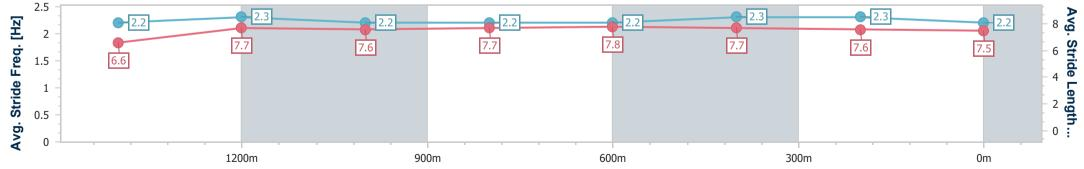


28 February 2024 - 16:37 Track Rating: Good 3, Weather: Fine, Rail Position: +7m Entire

Section	Overall	1400m	1200m	1000m	800m	600m	400m	200m		
Section Times	1:37.53 [3] (0:16.27)	1:21.26 [5] (0:11.44)	1:09.82 [7] (0:11.70)	0:58.12 [8] (0:11.77)	0:46.35 [7] (0:11.55)	0:34.80 [5] (0:11.57)	0:23.23 [5] (0:11.33)	0:11.90 [4] (0:11.90)		
Average Speed [km/h]	52.8	63.6	61.5	61.6	63.0	63.0	63.8	60.6		
Top Speed [km/h]	65.9	64.8	62.0	63.3	63.6	63.9	64.9	62.2		
Avg. Dist. to Rail [m]	1.1	1.6	3.8	2.5	2.0	2.5	2.4	1.1		
Avg. Stride Freq. [Hz]	2.2	2.3	2.2	2.2	2.2	2.3	2.3	2.2		
Avg. Stride Length [m]	6.6	7.7	7.6	7.7	7.8	7.7	7.6	7.5		

TAB





Report Created: Wed 28 February 2024 17:41 GMT+10

Ranking at each section and finish 11

No data available at this section -0----

No data available NA



Page 5/12

Horse/Jockey Name	Commodus
Final Rank	4
Fastest Section Time (Section)	0:11.30 (1400m)
Top Speed [km/h] (Section)	66.5 (Overall)
Race State	Finished

#### Doomben QLD Professional

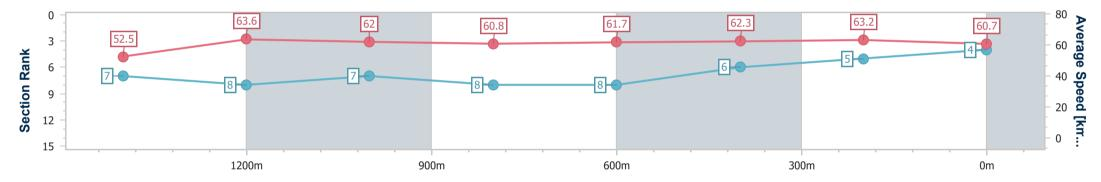
Race 7: XXXX GOLD Class 5 Handicap - 1640m

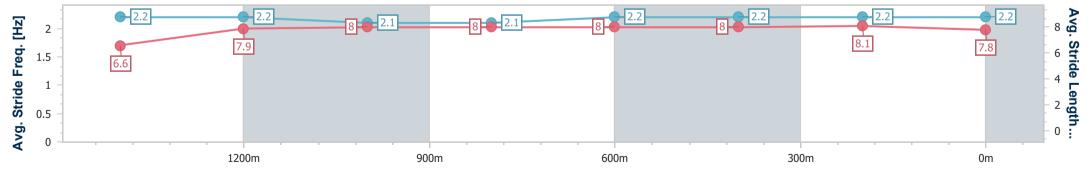


28 February 2024 - 16:37 Track Rating: Good 3, Weather: Fine, Rail Position: +7m Entire

Section	Overall	1400m	1200m	1000m	800m	600m	400m	200m			
Section Times	1:37.61 [4] (0:16.45)	1:21.16 [7] (0:11.30)	1:09.86 [8] (0:11.59)	0:58.27 [7] (0:11.88)	0:46.39 [8] (0:11.66)	0:34.73 [8] (0:11.49)	0:23.24 [6] (0:11.35)	0:11.89 [5] (0:11.89)			
Average Speed [km/h]	52.5	63.6	62.0	60.8	61.7	62.3	63.2	60.7			
Top Speed [km/h]	66.5	66.3	64.0	61.8	62.9	63.1	64.7	62.1			
Avg. Dist. to Rail [m]	1.7	0.4	0.2	0.2	0.1	0.8	1.0	1.9			
Avg. Stride Freq. [Hz]	2.2	2.2	2.1	2.1	2.2	2.2	2.2	2.2			
Avg. Stride Length [m]	6.6	7.9	8.0	8.0	8.0	8.0	8.1	7.8			

TAB





Report Created: Wed 28 February 2024 17:41 GMT+10

Ranking at each section and finish 11

No data available at this section -0----

No data available NA



Page 6/12

Horse/Jockey Name	Binding
Final Rank	5
Fastest Section Time (Section)	0:11.37 (1400m)
Top Speed [km/h] (Section)	66.4 (Overall)
Race State	Finished



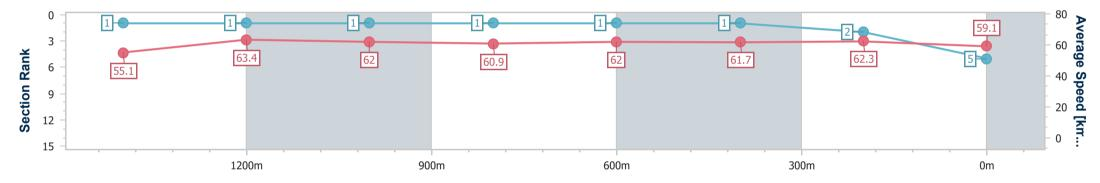
Race 7: XXXX GOLD Class 5 Handicap - 1640m 28 February 2024 - 16:37

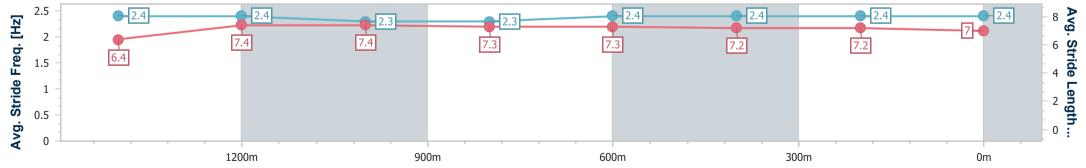


Track Rating: Good 3, Weather: Fine, Rail Position: +7m Entire

Section	Overall	1400m	1200m	1000m	800m	600m	400m	200m			
Section Times	1:37.64 [5] (0:15.69)	1:21.95 [1] (0:11.37)	1:10.58 [1] (0:11.61)	0:58.97 [1] (0:11.83)	0:47.14 [1] (0:11.61)	0:35.53 [1] (0:11.76)	0:23.77 [1] (0:11.58)	0:12.19 [2] (0:12.19)			
Average Speed [km/h]	55.1	63.4	62.0	60.9	62.0	61.7	62.3	59.1			
Top Speed [km/h]	66.4	64.5	63.5	62.0	63.8	63.8	63.3	61.0			
Avg. Dist. to Rail [m]	1.6	0.3	0.3	0.4	0.7	1.3	0.4	0.2			
Avg. Stride Freq. [Hz]	2.4	2.4	2.3	2.3	2.4	2.4	2.4	2.4			
Avg. Stride Length [m]	6.4	7.4	7.4	7.3	7.3	7.2	7.2	7.0			

TAB





Report Created: Wed 28 February 2024 17:41 GMT+10

Ranking at each section and finish 11

No data available at this section -0----

No data available NA



Page 7/12

Horse/Jockey Name	Diaco
Final Rank	6
Fastest Section Time (Section)	0:11.20 (1400m)
Top Speed [km/h] (Section)	67.6 (Overall)
Race State	Finished



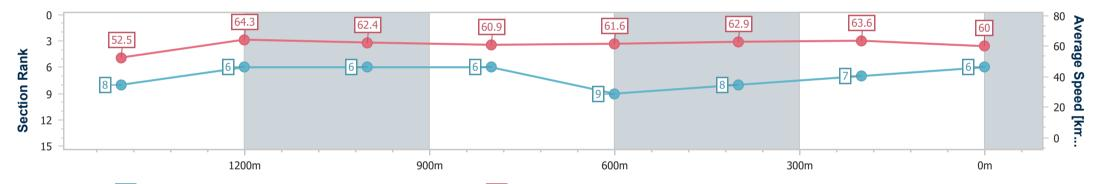
Race 7: XXXX GOLD Class 5 Handicap - 1640m

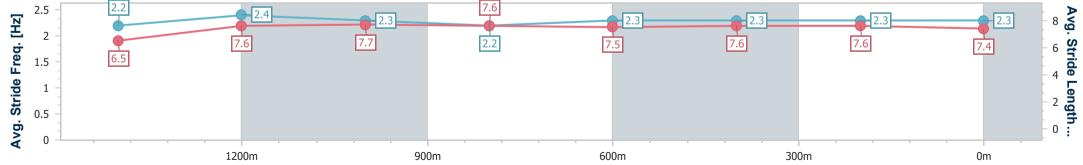


28 February 2024 - 16:37 Track Rating: Good 3, Weather: Fine, Rail Position: +7m Entire

Section	Overall	1400m	1200m	1000m	800m	600m	400m	200m	
Section Times	1:37.83 [6] (0:16.47)	1:21.36 [8] (0:11.20)	1:10.16 [6] (0:11.57)	0:58.59 [6] (0:11.86)	0:46.73 [6] (0:11.79)	0:34.94 [9] (0:11.62)	0:23.32 [8] (0:11.36)	0:11.96 [7] (0:11.96)	
Average Speed [km/h]	52.5	64.3	62.4	60.9	61.6	62.9	63.6	60.0	
Top Speed [km/h]	67.6	66.3	64.1	61.9	63.8	64.1	65.2	62.9	
Avg. Dist. to Rail [m]	3.1	0.8	0.9	1.0	2.2	2.4	2.3	3.1	
Avg. Stride Freq. [Hz]	2.2	2.4	2.3	2.2	2.3	2.3	2.3	2.3	
Avg. Stride Length [m]	6.5	7.6	7.7	7.6	7.5	7.6	7.6	7.4	

TAB





Report Created: Wed 28 February 2024 17:41 GMT+10

[] Ranking at each section and finish

-:--- No data available at this section

**NA** No data available



Page 8/12

- 8	

Horse/Jockey Name	Tony Be
Final Rank	7
Fastest Section Time (Section)	0:11.06 (1400m)
Top Speed [km/h] (Section)	66.2 (1400m)
Race State	Finished



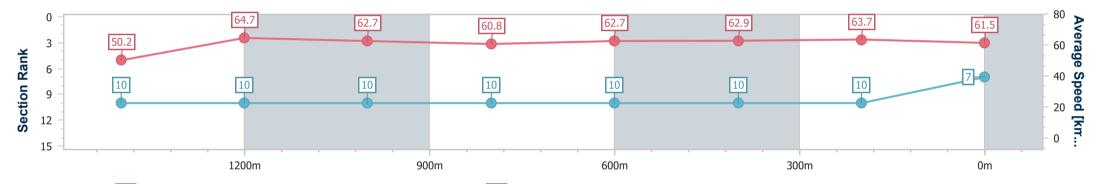
Race 7: XXXX GOLD Class 5 Handicap - 1640m 28 February 2024 - 16:37

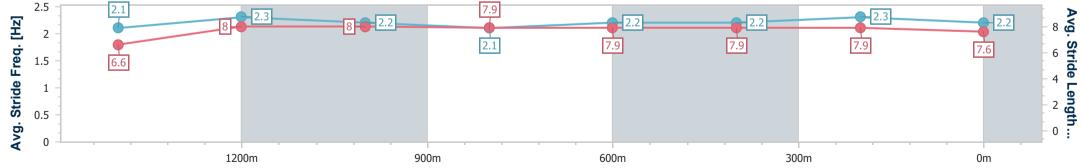


Track Rating: Good 3, Weather: Fine, Rail Position: +7m Entire

Section	Overall	1400m	1200m	1000m	800m	600m	400m	200m			
Section Times	1:37.85 [7] (0:17.18)	1:20.67 [10] (0:11.06)	1:09.61 [10] (0:11.52)	0:58.09 [10] (0:11.87)	0:46.22 [10] (0:11.57)	0:34.65 [10] (0:11.58)	0:23.07 [10] (0:11.35)	0:11.72 [10] (0:11.72)			
Average Speed [km/h]	50.2	64.7	62.7	60.8	62.7	62.9	63.7	61.5			
Top Speed [km/h]	65.4	66.2	64.2	61.4	64.3	64.3	64.4	63.9			
Avg. Dist. to Rail [m]	3.1	1.3	1.4	0.5	2.0	2.4	3.4	3.1			
Avg. Stride Freq. [Hz]	2.1	2.3	2.2	2.1	2.2	2.2	2.3	2.2			
Avg. Stride Length [m]	6.6	8.0	8.0	7.9	7.9	7.9	7.9	7.6			

TAB





#### Report Created: Wed 28 February 2024 17:41 GMT+10

Ranking at each section and finish 11

No data available at this section -0----

No data available NA



Page 9/12

'	

Horse/Jockey Name	Scantoon
Final Rank	8
Fastest Section Time (Section)	0:11.34 (400m)
Top Speed [km/h] (Section)	66.5 (1400m)
Race State	Finished



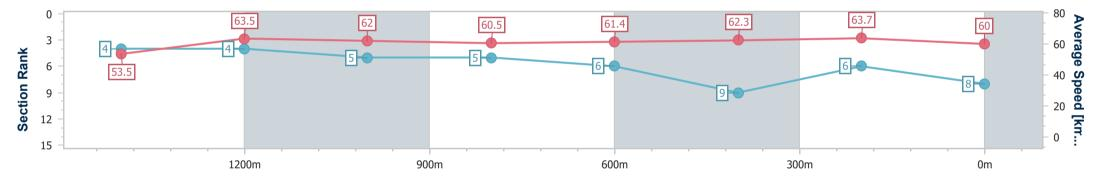
Race 7: XXXX GOLD Class 5 Handicap - 1640m

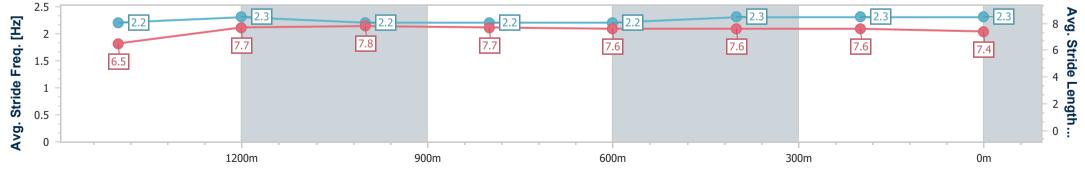


28 February 2024 - 16:37 Track Rating: Good 3, Weather: Fine, Rail Position: +7m Entire

Section	Overall	1400m	1200m	1000m	800m	600m	400m	200m			
Section Times	1:37.86 [8] (0:16.12)	1:21.74 [4] (0:11.35)	1:10.39 [4] (0:11.61)	0:58.78 [5] (0:11.94)	0:46.84 [5] (0:11.78)	0:35.06 [6] (0:11.71)	0:23.35 [9] (0:11.34)	0:12.01 [6] (0:12.01)			
Average Speed [km/h]	53.5	63.5	62.0	60.5	61.4	62.3	63.7	60.0			
Top Speed [km/h]	66.5	66.5	63.5	62.2	62.3	64.2	64.9	61.8			
Avg. Dist. to Rail [m]	2.2	1.4	3.6	1.3	1.7	2.6	1.4	1.5			
Avg. Stride Freq. [Hz]	2.2	2.3	2.2	2.2	2.2	2.3	2.3	2.3			
Avg. Stride Length [m]	6.5	7.7	7.8	7.7	7.6	7.6	7.6	7.4			

TAB





#### Report Created: Wed 28 February 2024 17:41 GMT+10

Ranking at each section and finish 11

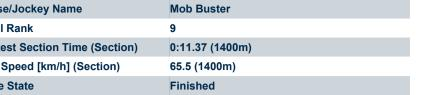
No data available at this section -0----

No data available NA



Page 10/12

	Horse/Jockey Name	Mo
	Final Rank	9
	Fastest Section Time (Section)	0:1
	Top Speed [km/h] (Section)	65
	Race State	Fir





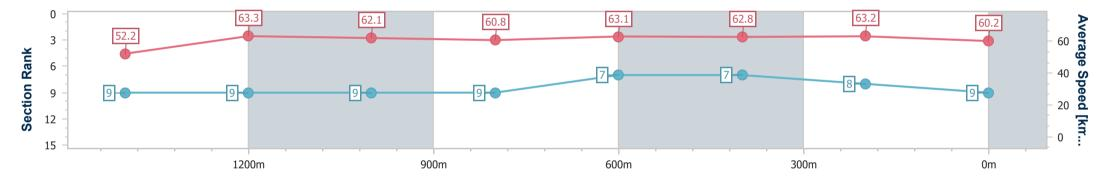
Race 7: XXXX GOLD Class 5 Handicap - 1640m

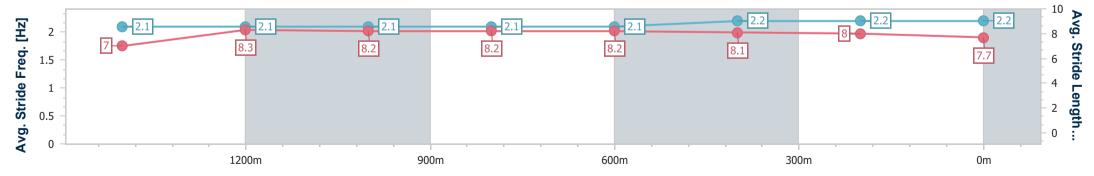


28 February 2024 - 16:37 Track Rating: Good 3, Weather: Fine, Rail Position: +7m Entire

Section	Overall	1400m	1200m	1000m	800m	600m	400m	200m			
Section Times	1:37.90 [9] (0:16.55)	1:21.35 [9] (0:11.37)	1:09.98 [9] (0:11.57)	0:58.41 [9] (0:11.87)	0:46.54 [9] (0:11.51)	0:35.03 [7] (0:11.61)	0:23.42 [7] (0:11.48)	0:11.94 [8] (0:11.94)			
Average Speed [km/h]	52.2	63.3	62.1	60.8	63.1	62.8	63.2	60.2			
Top Speed [km/h]	63.7	65.5	64.5	62.1	65.1	63.4	63.8	62.6			
Avg. Dist. to Rail [m]	1.9	0.5	0.9	1.3	1.8	2.3	3.9	4.0			
Avg. Stride Freq. [Hz]	2.1	2.1	2.1	2.1	2.1	2.2	2.2	2.2			
Avg. Stride Length [m]	7.0	8.3	8.2	8.2	8.2	8.1	8.0	7.7			

TAB





Report Created: Wed 28 February 2024 17:41 GMT+10

Ranking at each section and finish 11

No data available at this section  $\{a_i^*\}_{i=1,\dots,n-1}$ 

No data available NA



Page 11/12

Horse/Jockey Name	Russian Warrior
Final Rank	10
Fastest Section Time (Section)	0:11.25 (1400m)
Top Speed [km/h] (Section)	68.1 (Overall)
Race State	Finished



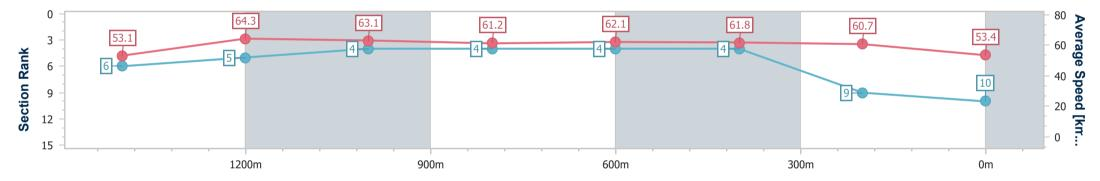
Race 7: XXXX GOLD Class 5 Handicap - 1640m

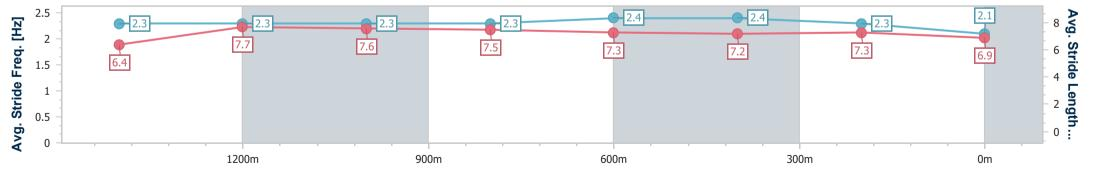


28 February 2024 - 16:37 Track Rating: Good 3, Weather: Fine, Rail Position: +7m Entire

Section	Overall	1400m	1200m	1000m	800m	600m	400m	200m			
Section Times	1:39.63 [10] (0:16.28)	1:23.35 [6] (0:11.25)	1:12.10 [5] (0:11.42)	1:00.68 [4] (0:11.84)	0:48.84 [4] (0:11.67)	0:37.17 [4] (0:11.79)	0:25.38 [4] (0:11.86)	0:13.52 [9] (0:13.52)			
Average Speed [km/h]	53.1	64.3	63.1	61.2	62.1	61.8	60.7	53.4			
Top Speed [km/h]	68.1	66.7	63.6	62.8	64.0	64.4	62.2	57.5			
Avg. Dist. to Rail [m]	2.9	0.9	1.9	1.9	1.8	2.2	1.5	0.9			
Avg. Stride Freq. [Hz]	2.3	2.3	2.3	2.3	2.4	2.4	2.3	2.1			
Avg. Stride Length [m]	6.4	7.7	7.6	7.5	7.3	7.2	7.3	6.9			

TAB





Report Created: Wed 28 February 2024 17:41 GMT+10

[] Ranking at each section and finish

-:--- No data available at this section

NA No data available



Page 12/12



# Doomben QLD Professional

## Race 8: LADBROKES LIVE BETTING Class 2 Plate - 1200m

28 February 2024 - 17:17



#### Track Rating: Good 3, Weather: Fine, Rail Position: +7m Entire

Section Field		S				Overall 1:09.50 (0:13.51)	1000m 0:55.99 (0:10.75)	800m 0:45.24 (0:11.29)	600m 0:33.95 (0:11.16)	400m 0:22.79 (0:10.89)	200m 0:11.90 (0:11.90)		Last 600m 0:33.95	
Rank	TAE	3 Horse/Jockey	Barrier	Top Speed [km/h]	Fastest Section							Margin		Distance Travelled [m]
1	4	TARPS	14	69.8	0:10.75	1:09.50 [1]	0:55.99 [1]	0:45.24 [1]	0:33.95 [1]	0:22.79 [1]	0:11.90 [1]	1:09.50	0:33.95	
		Bailey Wheeler		1000m	1000m	(0:13.51)	(0:10.75)	(0:11.29)	(0:11.16)	(0:10.89)	(0:11.90)			
2	8	AMATHUBA	2	67.9	0:10.91	1:09.63 [2]	0:55.83 [4]	0:44.92 [5]	0:33.71 [5]	0:22.52 [4]	0:11.45 [4]	0.8L	0:33.71	+1
		James Orman		400m	1000m	(0:13.80)	(0:10.91)	(0:11.21)	(0:11.19)	(0:11.07)	(0:11.45)			
3	11	BANANA SLIDE	11	68.2	0:10.77	1:09.73 [3]	0:55.34 [8]	0:44.44 [9]	0:33.16 [9]	0:22.13 [9]	0:11.36 [7]	1.37L	0:33.16	-3
		Kyle Wilson-Taylor		400m	400m	(0:14.39)	(0:10.90)	(0:11.28)	(0:11.03)	(0:10.77)	(0:11.36)			
4	6	RUSTIC BOOM	6	67.8	0:10.91	1:09.83 [4]	0:56.27 [2]	0:45.36 [3]	0:34.05 [3]	0:22.81 [3]	0:11.80 [3]	1.94L	0:34.05	-5
		Angela Jones		1000m	1000m	(0:13.56)	(0:10.91)	(0:11.31)	(0:11.24)	(0:11.01)	(0:11.80)			
5	7	SIR CARTER	9	68.3	0:10.74	1:10.07 [5]	0:56.46 [3]	0:45.72 [2]	0:34.50 [2]	0:23.34 [2]	0:12.16 [2]	3.39L	0:34.50	+1
		Cejay Graham		1000m	1000m	(0:13.61)	(0:10.74)	(0:11.22)	(0:11.16)	(0:11.18)	(0:12.16)			
6	1	DAMO DAYZ	8	69.1	0:10.71	1:10.13 [6]	0:55.98 [7]	0:45.27 [6]	0:34.17 [6]	0:22.96 [6]	0:11.86 [5]	3.74L	0:34.17	+6
		Ryan Maloney		1000m	1000m	(0:14.15)	(0:10.71)	(0:11.10)	(0:11.21)	(0:11.10)	(0:11.86)			
7	10	WISH I HAD	3	68.6	0:10.79	1:10.33 [7]	0:56.47 [5]	0:45.68 [4]	0:34.44 [4]	0:23.22 [5]	0:12.02 [6]	4.89L	0:34.44	+3
		Melea Castle		1000m	1000m	(0:13.86)	(0:10.79)	(0:11.24)	(0:11.22)	(0:11.20)	(0:12.02)			
8	9	SHAPIN POWER	7	67.7	0:10.78	1:10.37 [8]	0:56.28 [6]	0:45.50 [7]	0:34.28 [7]	0:23.05 [7]	0:11.95 [8]	5.14L	0:34.28	+0
		Robbie Dolan		1000m	1000m	(0:14.09)	(0:10.78)	(0:11.22)	(0:11.23)	(0:11.10)	(0:11.95)			
9	14	SIGNITA	16	67.5	0:10.89	1:10.61 [9]	0:55.87 [10]	0:44.98 [10]	0:33.74 [10]	0:22.74 [10]	0:11.69 [10]	6.58L	0:33.74	+2
		Damien Thornton		600m	1000m	(0:14.74)	(0:10.89)	(0:11.24)	(0:11.00)	(0:11.05)	(0:11.69)			
10	17	SUKICHE	12	67.6	0:10.71	1:10.95 [10]	0:56.44 [9]	0:45.73 [8]	0:34.59 [8]	0:23.47 [8]	0:12.18 [9]	8.53L	0:34.59	+5
		Samantha Collett		1000m	1000m	(0:14.51)	(0:10.71)	(0:11.14)	(0:11.12)	(0:11.29)	(0:12.18)			

Scratched: Selous (#2), Tango Fame (#3), The Inflictor (#5), Denied (#12), Hello In There (#13), Beauty Bound (#16)

Report Created: Wed 28 February 2024 17:49 GMT (Note: Timing is based on position data)

- [] Ranking at each section and finish
- -:--- No data available at this section

NA No data available

SCN Saddle cloth number

**DNF** Did not finish

**DNT** Did not track



Page 1/13



# Doomben QLD Professional

## Race 8: LADBROKES LIVE BETTING Class 2 Plate - 1200m

28 February 2024 - 17:17



### Track Rating: Good 3, Weather: Fine, Rail Position: +7m Entire

Secti Field	on Times					Overall 1:09.50 (0:13.51)	1000m 0:55.99 (0:10.75)	800m 0:45.24 (0:11.29)	600m 0:33.95 (0:11.16)	400m 0:22.79 (0:10.89)	200m 0:11.90 (0:11.90)		Last 600m 0:33.95	
Rank	TAB	Horse/Jockey	Barrier	Top Speed [km/h]	Fastest Section							Margin		Distance Travelled [m]
11	15	FLEUR DE ROSE	17	67.4	0:10.98	1:11.73 [11]	0:56.92 [11]	0:45.79 [11]	0:34.81 [11]	0:23.68 [11]	0:12.36 [11]	13.13L	0:34.81	+0
		Dan McGillivray		800m	800m	(0:14.81)	(0:11.13)	(0:10.98)	(0:11.13)	(0:11.32)	(0:12.36)			

Scratched: Selous (#2), Tango Fame (#3), The Inflictor (#5), Denied (#12), Hello In There (#13), Beauty Bound (#16)

Report Created: Wed 28 February 2024 17:49 GMT (Note: Timing is based on position data)

- [] Ranking at each section and finish
- -:--- No data available at this section

NA No data available

SCN Saddle cloth number DNF Did not finish

DNT Did not track



Page 2/13

'	

Horse/Jockey Name	Tarps
Final Rank	1
Fastest Section Time (Section)	0:10.75 (1000m)
Top Speed [km/h] (Section)	69.8 (1000m)
Race State	Finished

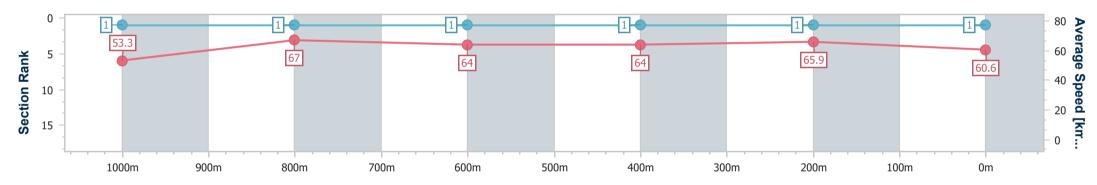


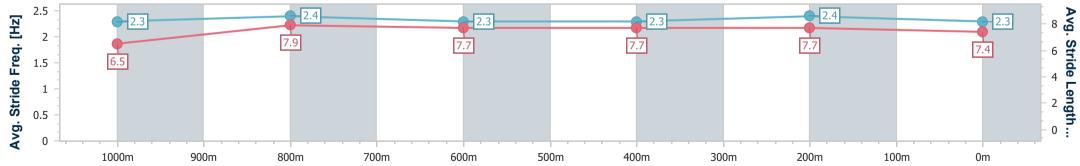


Track Rating: Good 3, Weather: Fine, Rail Position: +7m Entire

Section	Overall	1000m	800m	600m	400m	200m				
Section Times	1:09.50 [1] (0:13.51)	0:55.99 [1] (0:10.75)	0:45.24 [1] (0:11.29)	0:33.95 [1] (0:11.16)	0:22.79 [1] (0:10.89)	0:11.90 [1] (0:11.90)				
Average Speed [km/h]	53.3	67.0	64.0	64.0	65.9	60.6				
Top Speed [km/h]	69.8	69.8	64.6	65.0	67.1	64.2				
Avg. Dist. to Rail [m]	7.2	1.0	0.3	0.8	0.9	1.6				
Avg. Stride Freq. [Hz]	2.3	2.4	2.3	2.3	2.4	2.3				
Avg. Stride Length [m]	6.5	7.9	7.7	7.7	7.7	7.4				

TAB





Report Created: Wed 28 February 2024 17:49 GMT+10

[] Ranking at each section and finish

-:--- No data available at this section

NA No data available



Page 3/13

Horse/Jockey Name	Amathuba
Final Rank	2
Fastest Section Time (Section)	0:10.91 (1000m)
Top Speed [km/h] (Section)	67.9 (400m)
Race State	Finished

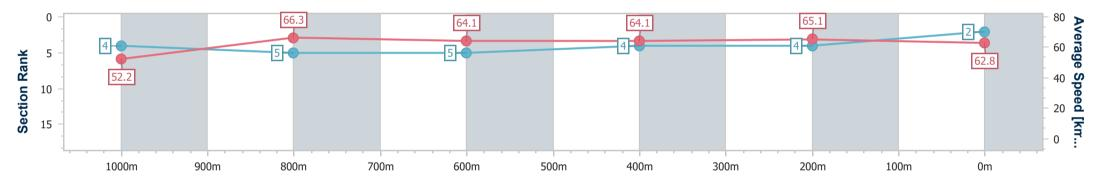


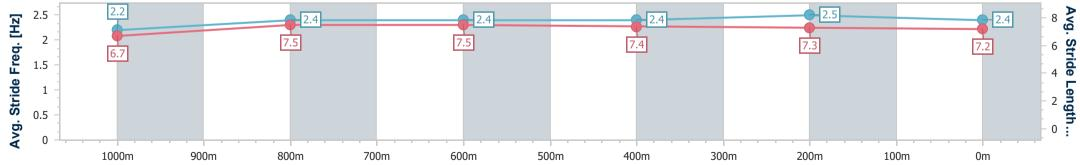


Track Rating: Good 3, Weather: Fine, Rail Position: +7m Entire

Section	Overall	1000m	800m	600m	400m	200m				
Section Times	1:09.63 [2] (0:13.80)	0:55.83 [4] (0:10.91)	0:44.92 [5] (0:11.21)	0:33.71 [5] (0:11.19)	0:22.52 [4] (0:11.07)	0:11.45 [4] (0:11.45)				
Average Speed [km/h]	52.2	66.3	64.1	64.1	65.1	62.8				
Top Speed [km/h]	66.8	67.1	66.3	65.4	67.9	65.7				
Avg. Dist. to Rail [m]	0.5	0.2	0.2	0.7	0.8	0.8				
Avg. Stride Freq. [Hz]	2.2	2.4	2.4	2.4	2.5	2.4				
Avg. Stride Length [m]	6.7	7.5	7.5	7.4	7.3	7.2				

TAB





Report Created: Wed 28 February 2024 17:49 GMT+10

[] Ranking at each section and finish

-:--- No data available at this section

**NA** No data available



Page 4/13

<u>ا</u>	

Horse/Jockey Name	Banana Slide
Final Rank	3
Fastest Section Time (Section)	0:10.77 (400m)
Top Speed [km/h] (Section)	68.2 (400m)
Race State	Finished

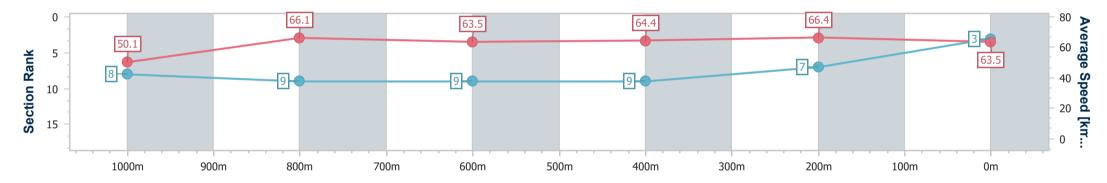


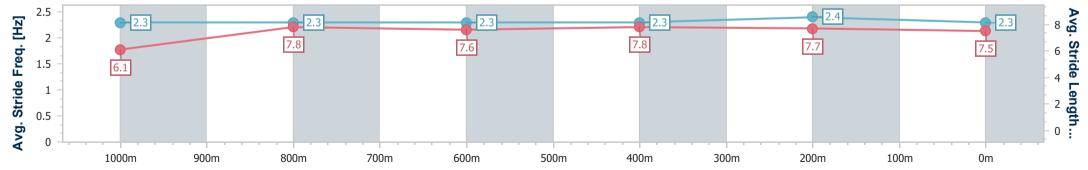


Track Rating: Good 3, Weather: Fine, Rail Position: +7m Entire

Section	Overall	1000m	800m	600m	400m	200m				
Section Times	1:09.73 [3] (0:14.39)	0:55.34 [8] (0:10.90)	0:44.44 [9] (0:11.28)	0:33.16 [9] (0:11.03)	0:22.13 [9] (0:10.77)	0:11.36 [7] (0:11.36)				
Average Speed [km/h]	50.1	66.1	63.5	64.4	66.4	63.5				
Top Speed [km/h]	64.1	67.0	65.9	67.4	68.2	66.6				
Avg. Dist. to Rail [m]	3.9	0.5	1.0	2.2	2.3	4.2				
Avg. Stride Freq. [Hz]	2.3	2.3	2.3	2.3	2.4	2.3				
Avg. Stride Length [m]	6.1	7.8	7.6	7.8	7.7	7.5				

TAB





Report Created: Wed 28 February 2024 17:49 GMT+10

[] Ranking at each section and finish

-:--- No data available at this section

NA No data available



Page 5/13

· \	

Horse/Jockey Name	Rustic Boom
Final Rank	4
Fastest Section Time (Section)	0:10.91 (1000m)
Top Speed [km/h] (Section)	67.8 (1000m)
Race State	Finished

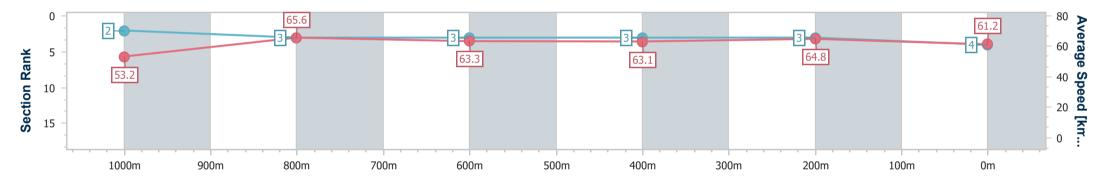


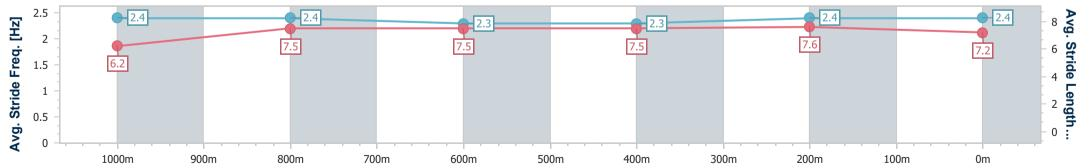


Track Rating: Good 3, Weather: Fine, Rail Position: +7m Entire

Section	Overall	1000m	800m	600m	400m	200m				
Section Times	1:09.83 [4] (0:13.56)	0:56.27 [2] (0:10.91)	0:45.36 [3] (0:11.31)	0:34.05 [3] (0:11.24)	0:22.81 [3] (0:11.01)	0:11.80 [3] (0:11.80)				
Average Speed [km/h]	53.2	65.6	63.3	63.1	64.8	61.2				
Top Speed [km/h]	67.0	67.8	65.0	64.7	66.3	65.2				
Avg. Dist. to Rail [m]	1.1	1.1	1.5	2.8	2.1	0.5				
Avg. Stride Freq. [Hz]	2.4	2.4	2.3	2.3	2.4	2.4				
Avg. Stride Length [m]	6.2	7.5	7.5	7.5	7.6	7.2				

TAB





Report Created: Wed 28 February 2024 17:49 GMT+10

[] Ranking at each section and finish

-:--- No data available at this section

NA No data available



Page 6/13

'	

Horse/Jockey Name	Sir Carter
Final Rank	5
Fastest Section Time (Section)	0:10.74 (1000m)
Top Speed [km/h] (Section)	68.3 (1000m)
Race State	Finished

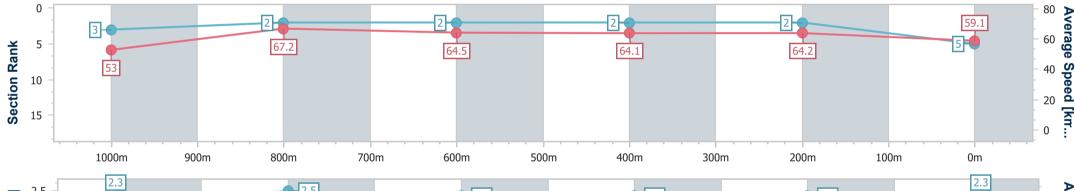


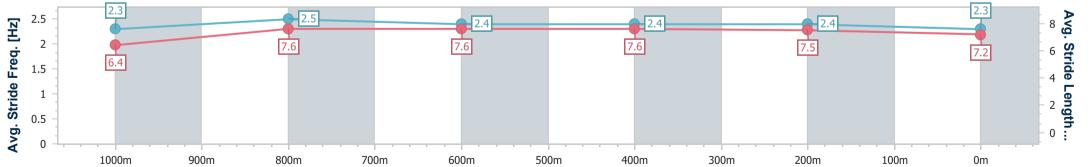


Track Rating: Good 3, Weather: Fine, Rail Position: +7m Entire

Section	Overall	1000m	800m	600m	400m	200m				
Section Times	1:10.07 [5] (0:13.61)	0:56.46 [3] (0:10.74)	0:45.72 [2] (0:11.22)	0:34.50 [2] (0:11.16)	0:23.34 [2] (0:11.18)	0:12.16 [2] (0:12.16)				
Average Speed [km/h]	53.0	67.2	64.5	64.1	64.2	59.1				
Top Speed [km/h]	67.1	68.3	66.4	65.4	65.5	62.9				
Avg. Dist. to Rail [m]	4.2	0.8	0.5	0.7	1.1	1.0				
Avg. Stride Freq. [Hz]	2.3	2.5	2.4	2.4	2.4	2.3				
Avg. Stride Length [m]	6.4	7.6	7.6	7.6	7.5	7.2				

TAB





Report Created: Wed 28 February 2024 17:49 GMT+10

[] Ranking at each section and finish

-:--- No data available at this section

NA No data available



Page 7/13

Horse/Jockey Name	Damo Dayz
Final Rank	6
Fastest Section Time (Section)	0:10.71 (1000m)
Top Speed [km/h] (Section)	69.1 (1000m)
Race State	Finished

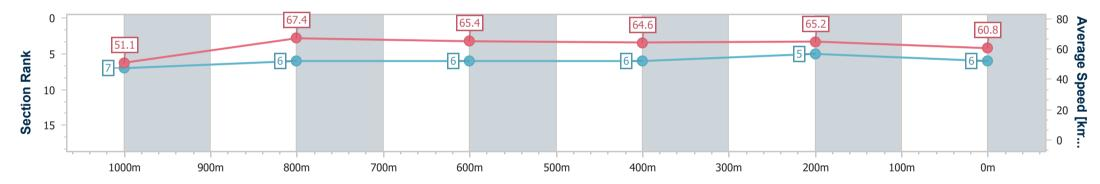


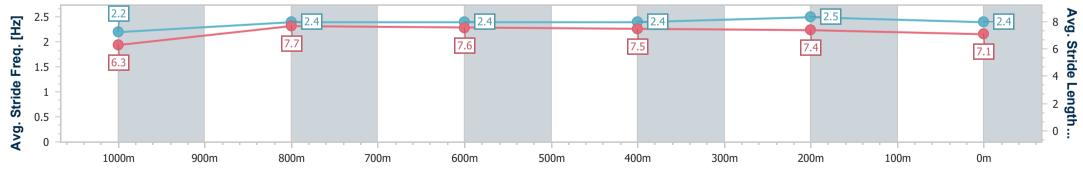


Track Rating: Good 3, Weather: Fine, Rail Position: +7m Entire

Section	Overall	1000m	800m	600m	400m	200m				
Section Times	1:10.13 [6] (0:14.15)	0:55.98 [7] (0:10.71)	0:45.27 [6] (0:11.10)	0:34.17 [6] (0:11.21)	0:22.96 [6] (0:11.10)	0:11.86 [5] (0:11.86)				
Average Speed [km/h]	51.1	67.4	65.4	64.6	65.2	60.8				
Top Speed [km/h]	68.7	69.1	66.5	65.5	66.0	64.4				
Avg. Dist. to Rail [m]	3.0	1.3	1.8	1.3	3.2	2.9				
Avg. Stride Freq. [Hz]	2.2	2.4	2.4	2.4	2.5	2.4				
Avg. Stride Length [m]	6.3	7.7	7.6	7.5	7.4	7.1				

TAB





Report Created: Wed 28 February 2024 17:49 GMT+10

[] Ranking at each section and finish

-:--.- No data available at this section

NA No data available



Page 8/13

'	

Horse/Jockey Name	Wish I Had
Final Rank	7
Fastest Section Time (Section)	0:10.79 (1000m)
Top Speed [km/h] (Section)	68.6 (1000m)
Race State	Finished

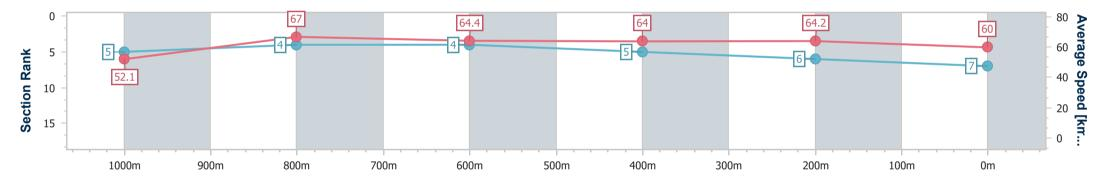


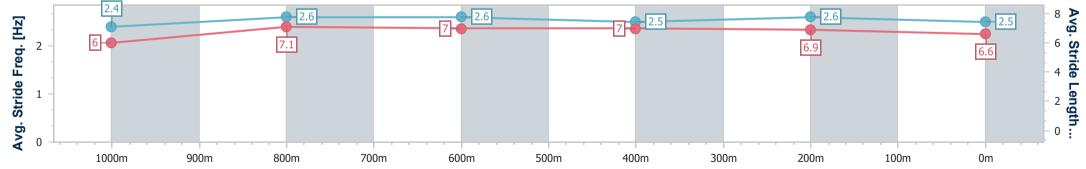


Track Rating: Good 3, Weather: Fine, Rail Position: +7m Entire

Section	Overall	1000m	800m	600m	400m	200m			
Section Times	1:10.33 [7] (0:13.86)	0:56.47 [5] (0:10.79)	0:45.68 [4] (0:11.24)	0:34.44 [4] (0:11.22)	0:23.22 [5] (0:11.20)	0:12.02 [6] (0:12.02)			
Average Speed [km/h]	52.1	67.0	64.4	64.0	64.2	60.0			
Top Speed [km/h]	68.1	68.6	65.7	65.1	65.7	63.8			
Avg. Dist. to Rail [m]	0.9	0.7	1.4	0.3	1.0	1.3			
Avg. Stride Freq. [Hz]	2.4	2.6	2.6	2.5	2.6	2.5			
Avg. Stride Length [m]	6.0	7.1	7.0	7.0	6.9	6.6			

TAB





Report Created: Wed 28 February 2024 17:49 GMT+10

[] Ranking at each section and finish

-:--- No data available at this section

**NA** No data available



Page 9/13

Horse/Jockey Name	Shapin Power
Final Rank	8
Fastest Section Time (Section)	0:10.78 (1000m)
Top Speed [km/h] (Section)	67.7 (1000m)
Race State	Finished

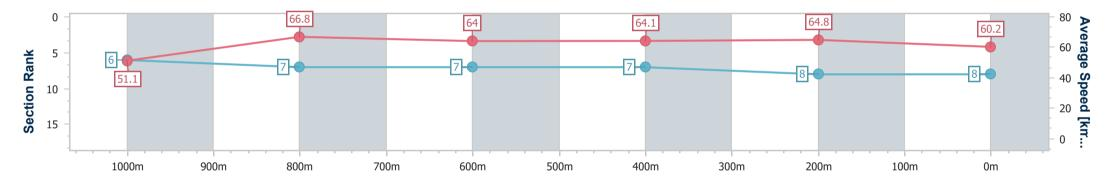


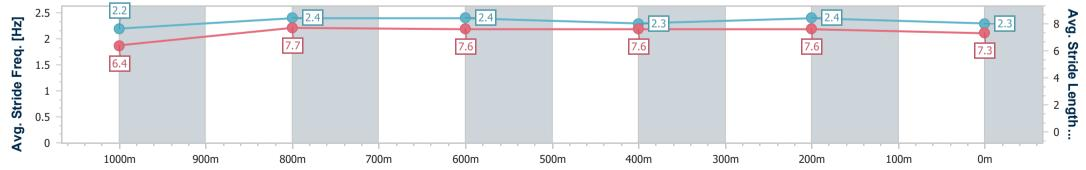


Track Rating: Good 3, Weather: Fine, Rail Position: +7m Entire

Section	Overall	1000m	800m	600m	400m	200m			
Section Times	1:10.37 [8] (0:14.09)	0:56.28 [6] (0:10.78)	0:45.50 [7] (0:11.22)	0:34.28 [7] (0:11.23)	0:23.05 [7] (0:11.10)	0:11.95 [8] (0:11.95)			
Average Speed [km/h]	51.1	66.8	64.0	64.1	64.8	60.2			
Top Speed [km/h]	66.3	67.7	65.8	65.3	66.2	65.8			
Avg. Dist. to Rail [m]	1.3	0.4	0.5	0.2	1.6	4.2			
Avg. Stride Freq. [Hz]	2.2	2.4	2.4	2.3	2.4	2.3			
Avg. Stride Length [m]	6.4	7.7	7.6	7.6	7.6	7.3			

TAB





Report Created: Wed 28 February 2024 17:49 GMT+10

[] Ranking at each section and finish

-:--- No data available at this section

NA No data available



Page 10/13

E

Т

Horse/Jockey Name	Signita
Final Rank	9
Fastest Section Time (Section)	0:10.89 (1000m)
Top Speed [km/h] (Section)	67.5 (600m)
Race State	Finished



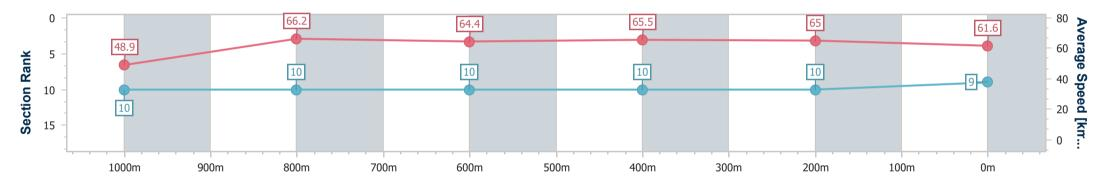
Race 8: LADBROKES LIVE BETTING Class 2 Plate - 1200m 28 February 2024 - 17:17

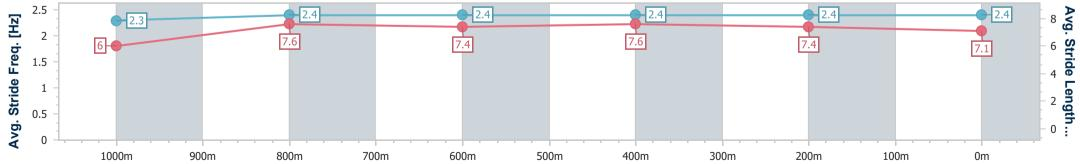


Track Rating: Good 3, Weather: Fine, Rail Position: +7m Entire

Section	Overall	1000m	800m	600m	400m	200m				
Section Times	1:10.61 [9] (0:14.74)	0:55.87 [10] (0:10.89)	0:44.98 [10] (0:11.24)	0:33.74 [10] (0:11.00)	0:22.74 [10] (0:11.05)	0:11.69 [10] (0:11.69)				
Average Speed [km/h]	48.9	66.2	64.4	65.5	65.0	61.6				
Top Speed [km/h]	62.6	67.1	66.9	67.5	66.5	64.5				
Avg. Dist. to Rail [m]	6.4	0.5	1.3	1.5	0.9	1.0				
Avg. Stride Freq. [Hz]	2.3	2.4	2.4	2.4	2.4	2.4				
Avg. Stride Length [m]	6.0	7.6	7.4	7.6	7.4	7.1				

TAB





Report Created: Wed 28 February 2024 17:49 GMT+10

[] Ranking at each section and finish

-:--- No data available at this section

NA No data available



Page 11/13

Horse/Jockey Name	Sukiche
Final Rank	10
Fastest Section Time (Section)	0:10.71 (1000m)
Top Speed [km/h] (Section)	67.6 (1000m)
Race State	Finished

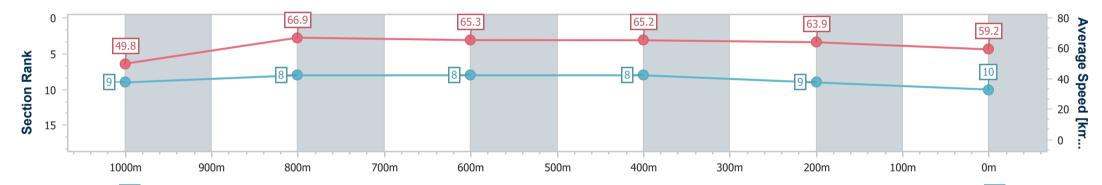


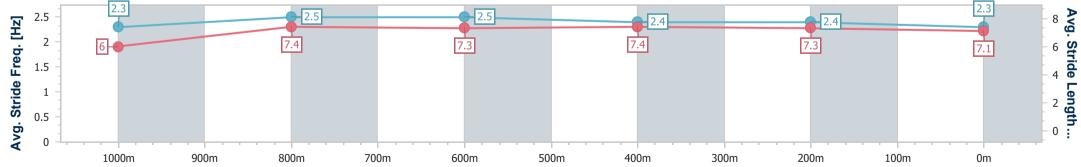


Track Rating: Good 3, Weather: Fine, Rail Position: +7m Entire

Section	Overall	1000m	800m	600m	400m	200m			
Section Times	1:10.95 [10] (0:14.51)	0:56.44 [9] (0:10.71)	0:45.73 [8] (0:11.14)	0:34.59 [8] (0:11.12)	0:23.47 [8] (0:11.29)	0:12.18 [9] (0:12.18)			
Average Speed [km/h]	49.8	66.9	65.3	65.2	63.9	59.2			
Top Speed [km/h]	64.6	67.6	66.4	66.0	65.1	62.8			
Avg. Dist. to Rail [m]	4.5	0.5	1.2	1.4	4.2	6.6			
Avg. Stride Freq. [Hz]	2.3	2.5	2.5	2.4	2.4	2.3			
Avg. Stride Length [m]	6.0	7.4	7.3	7.4	7.3	7.1			

TAB





#### Report Created: Wed 28 February 2024 17:49 GMT+10

[] Ranking at each section and finish

-:--- No data available at this section

**NA** No data available



Page 12/13

E

Т

Horse/Jockey Name	Fleur De Rose
Final Rank	11
Fastest Section Time (Section)	0:10.98 (800m)
Fop Speed [km/h] (Section)	67.4 (800m)
Race State	Finished



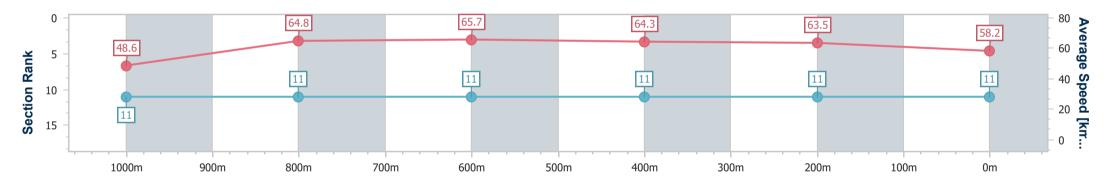
Race 8: LADBROKES LIVE BETTING Class 2 Plate - 1200m 28 February 2024 - 17:17

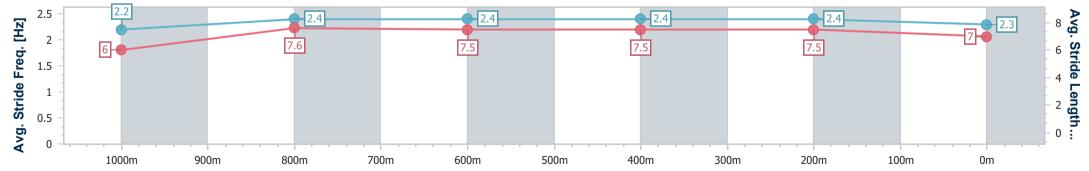


Track Rating: Good 3, Weather: Fine, Rail Position: +7m Entire

Section	Overall	1000m	800m	600m	400m	200m
Section Times	1:11.73 [11] (0:14.81)	0:56.92 [11] (0:11.13)	0:45.79 [11] (0:10.98)	0:34.81 [11] (0:11.13)	0:23.68 [11] (0:11.32)	0:12.36 [11] (0:12.36)
Average Speed [km/h]	48.6	64.8	65.7	64.3	63.5	58.2
Top Speed [km/h]	60.7	67.2	67.4	65.7	65.1	61.3
Avg. Dist. to Rail [m]	8.1	1.1	0.6	1.3	1.1	0.7
Avg. Stride Freq. [Hz]	2.2	2.4	2.4	2.4	2.4	2.3
Avg. Stride Length [m]	6.0	7.6	7.5	7.5	7.5	7.0

TAB





Report Created: Wed 28 February 2024 17:49 GMT+10

[] Ranking at each section and finish

-:--- No data available at this section

NA No data available



Page 13/13