

Ipswich QLD Professional

Race 1: THE BARN FAMILY RESTAURANT Maiden Plate - 800m

29 February 2024 - 12:57



Track Rating: Soft 5, Weather: Fine, Rail Position: +9.5m Entire

Section Field		s				Overall 0:46.26 (0:13.41)	600m 0:32.85 (0:10.54)	400m 0:22.31 (0:10.98)	200m 0:11.33 (0:11.33)		Last 600m 0:32.85	
Rank	ТА	B Horse/Jockey	Barrier	Top Speed [km/h]	Fastest Section					Margin		Distance Travelled [m]
1	4	EVELYN'S JOY	4	71.2	0:10.48	0:46.26 [1]	0:32.79 [2]	0:22.31 [1]	0:11.33 [1]	0:46.26	0:32.79	
		Angela Jones		600m	600m	(0:13.47)	(0:10.48)	(0:10.98)	(0:11.33)			
2	5	FLEUR DE VIE	5	69.8	0:10.59	0:46.73 [2]	0:33.32 [1]	0:22.73 [2]	0:11.60 [2]	2.72L	0:33.32	+1
		Jake Bayliss		Overall	600m	(0:13.41)	(0:10.59)	(0:11.13)	(0:11.60)			
3	7	STARSPANGLE PLANET	7	69.2	0:10.51	0:46.99 [3]	0:33.10 [10]	0:22.59 [8]	0:11.51 [6]	4.29L	0:33.10	-3
		Luke Miller		600m	600m	(0:13.89)	(0:10.51)	(0:11.08)	(0:11.51)			
4	11	LA HARRI	11	69.4	0:10.56	0:47.23 [4]	0:33.58 [4]	0:23.02 [4]	0:11.83 [4]	5.66L	0:33.58	+0
		Montanna Savva		600m	600m	(0:13.65)	(0:10.56)	(0:11.19)	(0:11.83)			
5	6	PRIDE OF NALA	6	69.6	0:10.65	0:47.27 [5]	0:33.71 [3]	0:23.06 [3]	0:11.90 [3]	5.94L	0:33.71	+1
		Samantha Collett		600m	600m	(0:13.56)	(0:10.65)	(0:11.16)	(0:11.90)			
6	8	STELLER EAGLE	8	71.0	0:10.55	0:47.36 [6]	0:33.60 [8]	0:23.05 [6]	0:11.91 [5]	6.44L	0:33.60	+4
		James Orman		Overall	600m	(0:13.76)	(0:10.55)	(0:11.14)	(0:11.91)			
7	13	OAKFIELD PANTHER	13	69.4	0:10.65	0:47.37 [7]	0:33.70 [5]	0:23.05 [7]	0:11.87 [7]	6.52L	0:33.70	+0
		Luke Tarrant		Overall	600m	(0:13.67)	(0:10.65)	(0:11.18)	(0:11.87)			
8	2	SQUEAK	2	71.1	0:10.57	0:47.50 [8]	0:33.82 [6]	0:23.25 [5]	0:11.97 [8]	7.28L	0:33.82	+5
		Justin Huxtable		600m	600m	(0:13.68)	(0:10.57)	(0:11.28)	(0:11.97)			
9	9	MAN TALK	9	69.8	0:11.00	0:47.51 [9]	0:33.80 [7]	0:22.80 [10]	0:11.42 [10]	7.31L	0:33.80	+3
		Les Tilley		Overall	600m	(0:13.71)	(0:11.00)	(0:11.38)	(0:11.42)			
10	1	CASUAL MAN	1	68.6	0:10.78	0:47.94 [10]	0:34.13 [9]	0:23.35 [9]	0:12.23 [9]	9.85L	0:34.13	+3
		Adin Thompson		600m	600m	(0:13.81)	(0:10.78)	(0:11.12)	(0:12.23)			

Scratched: Iron Power (#3), Mastercard (#10), Maltali (#14), Pass The Wine (#12)

Report Created: Thu 29 February 2024 15:45 GMT (Note: Timing is based on position data)

- [] Ranking at each section and finish
- -:--- No data available at this section

NA No data available

SCN Saddle cloth number DNF Did not finish

DNT Did not track



Page 1/11

E

Т

Horse/Jockey Name	Evelyn's Joy
Final Rank	1
Fastest Section Time (Section)	0:10.48 (600m)
Гор Speed [km/h] (Section)	71.2 (600m)
Race State	Finished



Race 1: THE BARN FAMILY RESTAURANT Maiden Plate - 800m



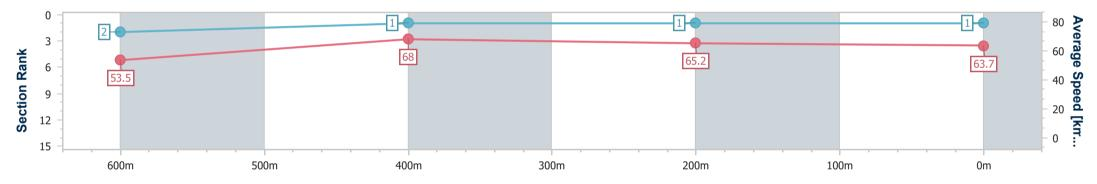
Page 2/11

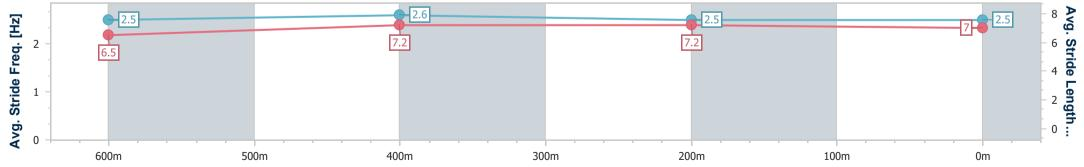
data processed by

29 February 2024 - 12:57 Track Rating: Soft 5, Weather: Fine, Rail Position: +9.5m Entire

Section	Overall	600m	400m	200m				
Section Times	0:46.26 [1] (0:13.47)	0:32.79 [2] (0:10.48)	0:22.31 [1] (0:10.98)	0:11.33 [1] (0:11.33)				
Average Speed [km/h]	53.5	68.0	65.2	63.7				
Top Speed [km/h]	71.0	71.2	65.9	66.0				
Avg. Dist. to Rail [m]	0.5	1.6	1.7	1.0				
Avg. Stride Freq. [Hz]	2.5	2.6	2.5	2.5				
Avg. Stride Length [m]	6.5	7.2	7.2	7.0				

RACING QUEENSLAND





Report Created: Thu 29 February 2024 15:45 GMT+10

[] Ranking at each section and finish

-:--- No data available at this section

NA No data available

Horse/Jockey Name	Fleur De Vie
Final Rank	2
Fastest Section Time (Section)	0:10.59 (600m)
Top Speed [km/h] (Section)	69.8 (Overall)
Race State	Finished



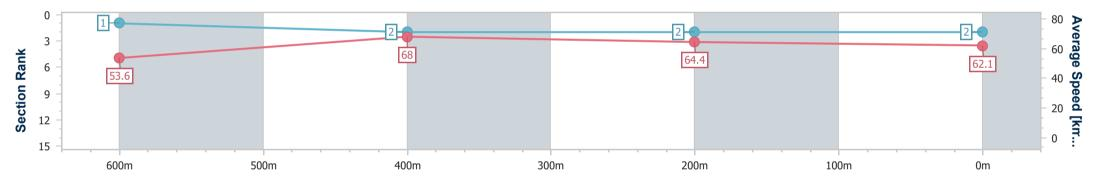
Race 1: THE BARN FAMILY RESTAURANT Maiden Plate - 800m

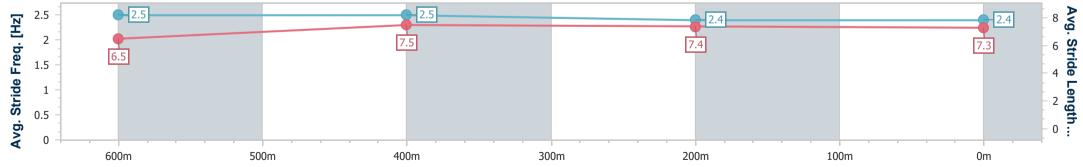


29 February 2024 - 12:57 Track Rating: Soft 5, Weather: Fine, Rail Position: +9.5m Entire

Section	Overall	600m	400m	200m				
Section Times	0:46.73 [2] (0:13.41)	0:33.32 [1] (0:10.59)	0:22.73 [2] (0:11.13)	0:11.60 [2] (0:11.60)				
Average Speed [km/h]	53.6	68.0	64.4	62.1				
Top Speed [km/h]	69.8	69.3	66.0	63.9				
Avg. Dist. to Rail [m]	1.4	0.8	0.3	0.4				
Avg. Stride Freq. [Hz]	2.5	2.5	2.4	2.4				
Avg. Stride Length [m]	6.5	7.5	7.4	7.3				

RACING QUEENSLAND





Report Created: Thu 29 February 2024 15:45 GMT+10

Ranking at each section and finish 11

No data available at this section -0----

No data available NA



Page 3/11

Horse/Jockey Name	Starspangle Planet
Final Rank	3
Fastest Section Time (Section)	0:10.51 (600m)
Top Speed [km/h] (Section)	69.2 (600m)
Race State	Finished

Ipswich QLD Professional

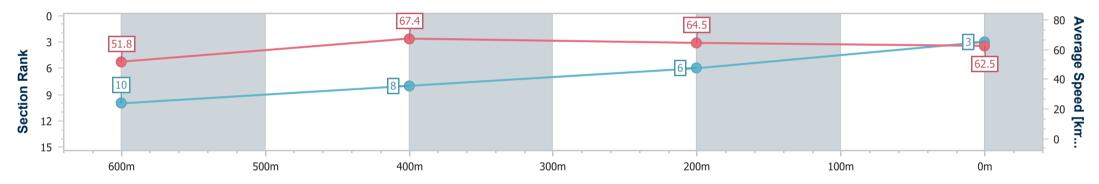
Race 1: THE BARN FAMILY RESTAURANT Maiden Plate - 800m

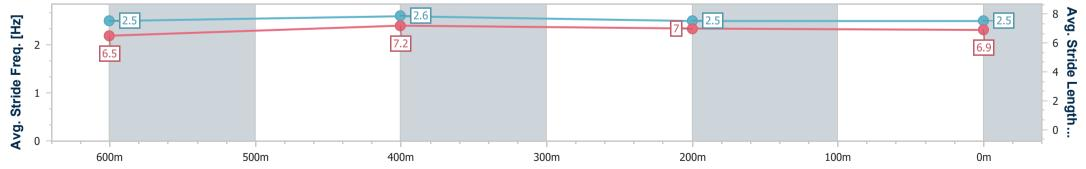


29 February 2024 - 12:57 Track Rating: Soft 5, Weather: Fine, Rail Position: +9.5m Entire

Section	Overall	600m	400m	200m					
Section Times	0:46.99 [3] (0:13.89)	0:33.10 [10] (0:10.51)	0:22.59 [8] (0:11.08)	0:11.51 [6] (0:11.51)					
Average Speed [km/h]	51.8	67.4	64.5	62.5					
Top Speed [km/h]	68.8	69.2	65.5	64.3					
Avg. Dist. to Rail [m]	0.7	3.6	2.2	0.6					
Avg. Stride Freq. [Hz]	2.5	2.6	2.5	2.5					
Avg. Stride Length [m]	6.5	7.2	7.0	6.9					

RACING QUEENSLAND





Report Created: Thu 29 February 2024 15:45 GMT+10

Ranking at each section and finish 11

No data available at this section -0----

No data available NA



Page 4/11

Horse/Jockey Name	La Harri
Final Rank	4
Fastest Section Time (Section)	0:10.56 (600m)
Top Speed [km/h] (Section)	69.4 (600m)
Race State	Finished

Ipswich QLD Professional

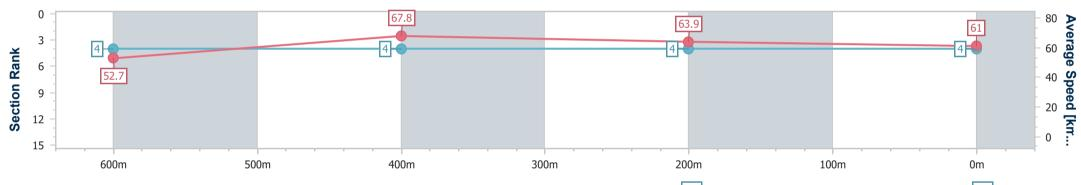
Race 1: THE BARN FAMILY RESTAURANT Maiden Plate - 800m

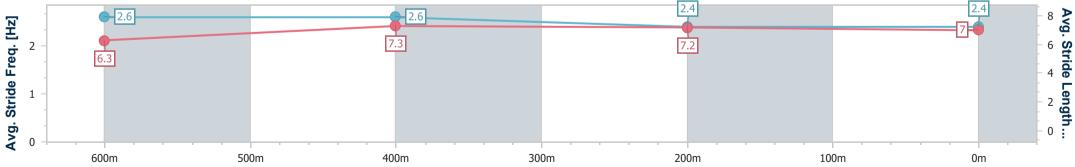


29 February 2024 - 12:57 Track Rating: Soft 5, Weather: Fine, Rail Position: +9.5m Entire

Section	Overall	600m	400m	200m				
Section Times	0:47.23 [4] (0:13.65)	0:33.58 [4] (0:10.56)	0:23.02 [4] (0:11.19)	0:11.83 [4] (0:11.83)				
Average Speed [km/h]	52.7	67.8	63.9	61.0				
Top Speed [km/h]	69.2	69.4	65.5	63.0				
Avg. Dist. to Rail [m]	0.6	1.7	1.2	1.7				
Avg. Stride Freq. [Hz]	2.6	2.6	2.4	2.4				
Avg. Stride Length [m]	6.3	7.3	7.2	7.0				

RACING QUEENSLAND





Report Created: Thu 29 February 2024 15:45 GMT+10

[] Ranking at each section and finish

-:--- No data available at this section

NA No data available



Page 5/11

Horse/Jockey Name	Pride Of Nala
Final Rank	5
Fastest Section Time (Section)	0:10.65 (600m)
Top Speed [km/h] (Section)	69.6 (600m)
Race State	Finished

Ipswich QLD Professional

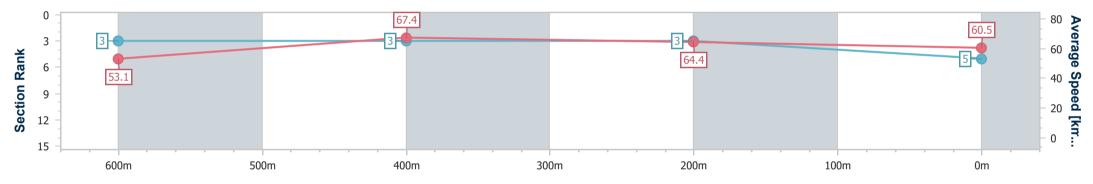
Race 1: THE BARN FAMILY RESTAURANT Maiden Plate - 800m

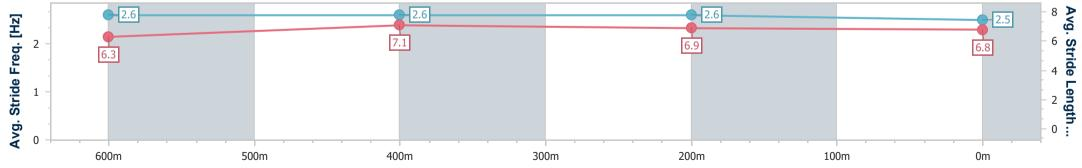


29 February 2024 - 12:57 Track Rating: Soft 5, Weather: Fine, Rail Position: +9.5m Entire

Section	Overall	600m	400m	200m					
Section Times	0:47.27 [5] (0:13.56)	0:33.71 [3] (0:10.65)	0:23.06 [3] (0:11.16)	0:11.90 [3] (0:11.90)					
Average Speed [km/h]	53.1	67.4	64.4	60.5					
Top Speed [km/h]	69.6	69.6	65.9	63.3					
Avg. Dist. to Rail [m]	4.0	1.1	0.7	1.7					
Avg. Stride Freq. [Hz]	2.6	2.6	2.6	2.5					
Avg. Stride Length [m]	6.3	7.1	6.9	6.8					

RACING QUEENSLAND





Report Created: Thu 29 February 2024 15:45 GMT+10

Ranking at each section and finish 11

No data available at this section -0----

No data available NA



Page 6/11

Steller Eagle
6
0:10.55 (600m)
71.0 (Overall)
Finished



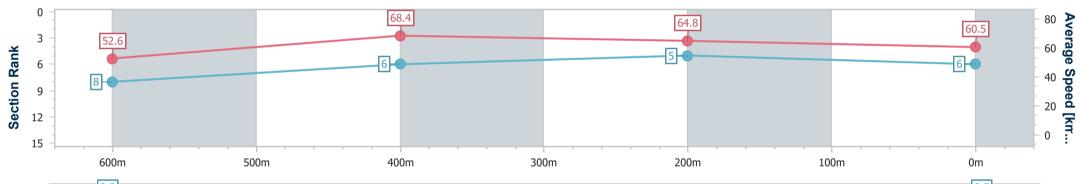
Race 1: THE BARN FAMILY RESTAURANT Maiden Plate - 800m

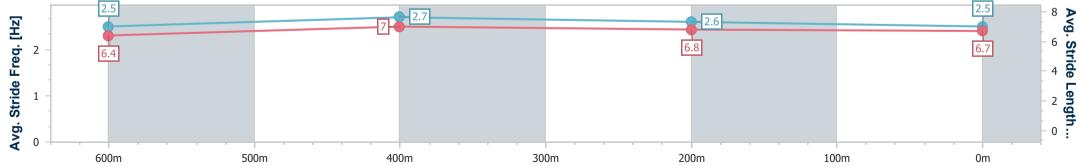


29 February 2024 - 12:57 Track Rating: Soft 5, Weather: Fine, Rail Position: +9.5m Entire

Section	Overall	600m	400m	200m					
Section Times	0:47.36 [6] (0:13.76)	0:33.60 [8] (0:10.55)	0:23.05 [6] (0:11.14)	0:11.91 [5] (0:11.91)					
Average Speed [km/h]	52.6	68.4	64.8	60.5					
Top Speed [km/h]	71.0	70.8	67.1	63.6					
Avg. Dist. to Rail [m]	5.0	1.3	2.2	4.1					
Avg. Stride Freq. [Hz]	2.5	2.7	2.6	2.5					
Avg. Stride Length [m]	6.4	7.0	6.8	6.7					

RACING QUEENSLAND





Report Created: Thu 29 February 2024 15:45 GMT+10

[] Ranking at each section and finish

-:--- No data available at this section

NA No data available



Page 7/11

Horse/Jockey Name	Oakfield Panther
Final Rank	7
Fastest Section Time (Section)	0:10.65 (600m)
Top Speed [km/h] (Section)	69.4 (Overall)
Race State	Finished



RACING QUEENSLAND

Ipswich QLD Professional

Race 1: THE BARN FAMILY RESTAURANT Maiden Plate - 800m

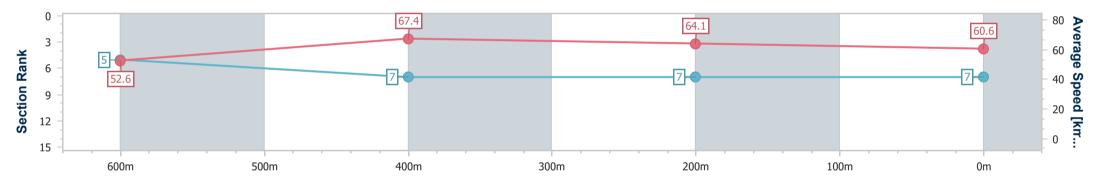


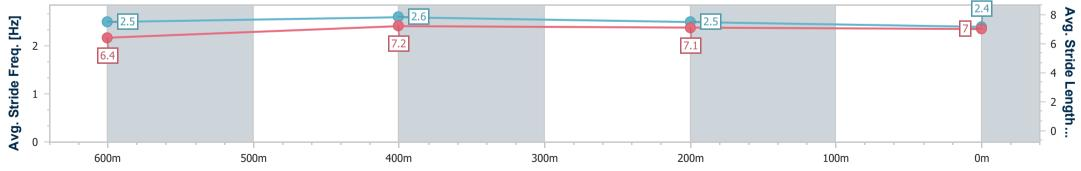
Page 8/11

data processed by

29 February 2024 - 12:57 Track Rating: Soft 5, Weather: Fine, Rail Position: +9.5m Entire

Section	Overall	600m	400m	200m				
Section Times	0:47.37 [7] (0:13.67)	0:33.70 [5] (0:10.65)	0:23.05 [7] (0:11.18)	0:11.87 [7] (0:11.87)				
Average Speed [km/h]	52.6	67.4	64.1	60.6				
Top Speed [km/h]	69.4	69.4	64.7	64.3				
Avg. Dist. to Rail [m]	2.3	1.2	0.6	1.3				
Avg. Stride Freq. [Hz]	2.5	2.6	2.5	2.4				
Avg. Stride Length [m]	6.4	7.2	7.1	7.0				





Report Created: Thu 29 February 2024 15:45 GMT+10

Ranking at each section and finish 11

No data available at this section -0----

NA No data available

Horse/Jockey Name	Squeak
Final Rank	8
Fastest Section Time (Section)	0:10.57 (600m)
Top Speed [km/h] (Section)	71.1 (600m)
Race State	Finished

Ipswich QLD Professional

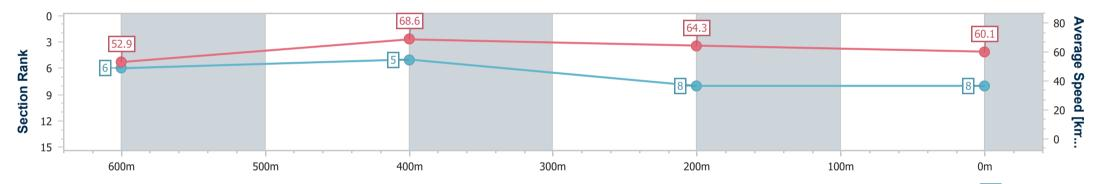
Race 1: THE BARN FAMILY RESTAURANT Maiden Plate - 800m

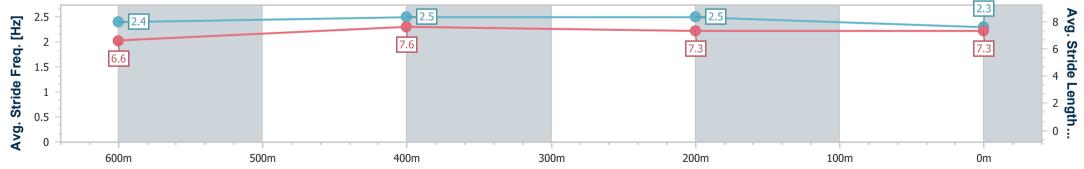


29 February 2024 - 12:57 Track Rating: Soft 5, Weather: Fine, Rail Position: +9.5m Entire

Section	Overall	600m	400m	200m					
Section Times	0:47.50 [8] (0:13.68)	0:33.82 [6] (0:10.57)	0:23.25 [5] (0:11.28)	0:11.97 [8] (0:11.97)					
Average Speed [km/h]	52.9	68.6	64.3	60.1					
Top Speed [km/h]	70.4	71.1	65.6	63.6					
Avg. Dist. to Rail [m]	8.6	3.3	2.9	5.1					
Avg. Stride Freq. [Hz]	2.4	2.5	2.5	2.3					
Avg. Stride Length [m]	6.6	7.6	7.3	7.3					

RACING QUEENSLAND





Report Created: Thu 29 February 2024 15:45 GMT+10

[] Ranking at each section and finish

-:--- No data available at this section

NA No data available



Page 9/11

Horse/Jockey Name	Man Talk
Final Rank	9
Fastest Section Time (Section)	0:11.00 (600m)
Top Speed [km/h] (Section)	69.8 (Overall)
Race State	Finished



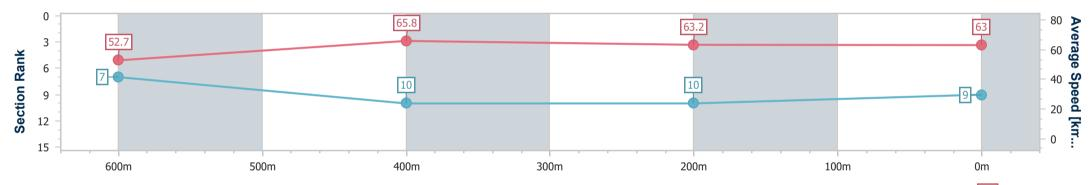
Race 1: THE BARN FAMILY RESTAURANT Maiden Plate - 800m

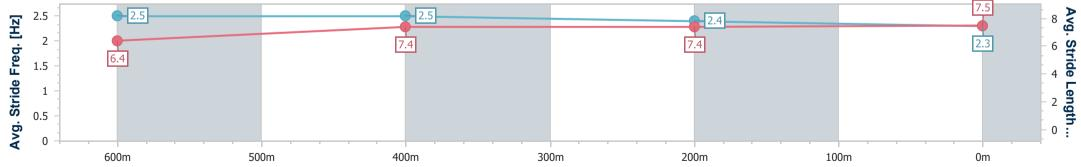


29 February 2024 - 12:57 Track Rating: Soft 5, Weather: Fine, Rail Position: +9.5m Entire

Section	Overall	600m	400m	200m					
Section Times	0:47.51 [9] (0:13.71)	0:33.80 [7] (0:11.00)	0:22.80 [10] (0:11.38)	0:11.42 [10] (0:11.42)					
Average Speed [km/h]	52.7	65.8	63.2	63.0					
Top Speed [km/h]	69.8	69.2	65.0	64.7					
Avg. Dist. to Rail [m]	6.5	2.2	0.9	1.1					
Avg. Stride Freq. [Hz]	2.5	2.5	2.4	2.3					
Avg. Stride Length [m]	6.4	7.4	7.4	7.5					

RACING QUEENSLAND





Report Created: Thu 29 February 2024 15:45 GMT+10

[] Ranking at each section and finish

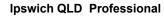
-:--- No data available at this section

NA No data available



Page 10/11

Horse/Jockey Name	Casual Man
Final Rank	10
Fastest Section Time (Section)	0:10.78 (600m)
Top Speed [km/h] (Section)	68.6 (600m)
Race State	Finished



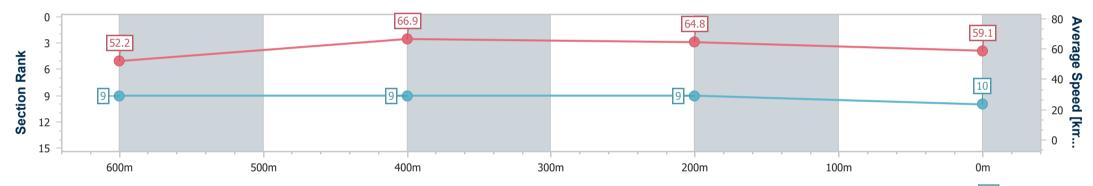
Race 1: THE BARN FAMILY RESTAURANT Maiden Plate - 800m

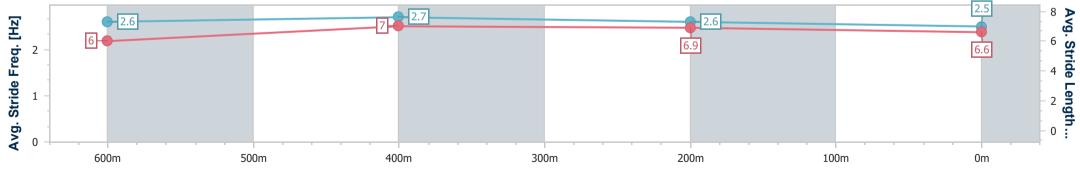


29 February 2024 - 12:57 Track Rating: Soft 5, Weather: Fine, Rail Position: +9.5m Entire

Section	Overall	600m	400m	200m					
Section Times	0:47.94 [10] (0:13.81)	0:34.13 [9] (0:10.78)	0:23.35 [9] (0:11.12)	0:12.23 [9] (0:12.23)					
Average Speed [km/h]	52.2	66.9	64.8	59.1					
Top Speed [km/h]	68.1	68.6	65.8	63.0					
Avg. Dist. to Rail [m]	5.0	1.4	1.3	2.2					
Avg. Stride Freq. [Hz]	2.6	2.7	2.6	2.5					
Avg. Stride Length [m]	6.0	7.0	6.9	6.6					

RACING QUEENSLAND





Report Created: Thu 29 February 2024 15:45 GMT+10

[] Ranking at each section and finish

-:--- No data available at this section

NA No data available



Page 11/11