

Race 1: JORDIES GETTING HITCHED Maiden Plate - 1600m



01 March 2024 - 18:00

Track Rating: Synthetic, Weather: Fine, Rail Position: True

Sectio Field 1						Overall 1:39.02 (0:13.68)	1400m 1:25.34 (0:11.36)	1200m 1:13.98 (0:11.46)	1000m 1:02.52 (0:11.59)	800m 0:50.93 (0:12.37)	600m 0:38.56 (0:12.55)	400m 0:26.01 (0:12.90)	Last 600m 0:38.56	
Rank	TAB	Horse/Jockey	Barrier	Top Speed [km/h]	Fastest Section									Distance Travelled [m]
1	7	NEVER BIRD	4	64.1	0:11.45	1:39.02 [1]	1:25.00 [4]	1:13.55 [4]	1:01.75 [5]	0:49.80 [5]	0:37.62 [5]	0:25.41 [4]	0:37.62	
		Corey Bayliss		Overall	1400m	(0:14.02)	(0:11.45)	(0:11.80)	(0:11.95)	(0:12.18)	(0:12.21)	(0:12.48)		
2	1	FLAWLESS AMBITION	2	65.4	0:11.27	1:39.44 [2]	1:25.61 [2]	1:14.34 [2]	1:02.94 [1]	0:51.35 [1]	0:38.98 [1]	0:26.43 [1]	0:38.98	-3
		Alexandra Bryan		Overall	1400m	(0:13.83)	(0:11.27)	(0:11.40)	(0:11.59)	(0:12.37)	(0:12.55)	(0:12.90)		
3	2	PUSH TURBO	6	64.2	0:11.45	1:39.94 [3]	1:26.01 [3]	1:14.56 [3]	1:02.94 [3]	0:51.15 [3]	0:38.99 [3]	0:26.65 [2]	0:38.99	-2
		Emily Lang		Overall	1400m	(0:13.93)	(0:11.45)	(0:11.62)	(0:11.79)	(0:12.16)	(0:12.34)	(0:12.94)		
4	5	HAWKWOOD	1	63.6	0:11.51	1:40.00 [4]	1:25.97 [5]	1:14.46 [5]	1:02.87 [4]	0:51.16 [4]	0:38.97 [4]	0:26.59 [3]	0:38.97	-7
		Justin Huxtable		1200m	1400m	(0:14.03)	(0:11.51)	(0:11.59)	(0:11.71)	(0:12.19)	(0:12.38)	(0:13.07)		
5	3	THE BEST BAD BOY	3	63.2	0:11.44	1:40.40 [5]	1:26.05 [6]	1:14.61 [6]	1:02.79 [6]	0:51.00 [6]	0:38.95 [6]	0:26.60 [5]	0:38.95	-11
		Jake Bayliss		1400m	1400m	(0:14.35)	(0:11.44)	(0:11.82)	(0:11.79)	(0:12.05)	(0:12.35)	(0:12.88)		
6	6	LUCIELLE	5	64.5	0:11.45	1:40.87 [6]	1:26.50 [7]	1:15.05 [7]	1:03.16 [7]	0:51.33 [7]	0:39.28 [7]	0:26.89 [7]	0:39.28	-1
		Micheal Hellyer		1400m	1400m	(0:14.37)	(0:11.45)	(0:11.89)	(0:11.83)	(0:12.05)	(0:12.39)	(0:13.02)		
7	4	BON'S ZEN	7	67.5	0:11.36	1:43.63 [7]	1:29.95 [1]	1:18.59 [1]	1:07.08 [2]	0:55.43 [2]	0:42.82 [2]	0:29.72 [6]	0:42.82	-4
		Minonette Kennedy		Overall	1400m	(0:13.68)	(0:11.36)	(0:11.51)	(0:11.65)	(0:12.61)	(0:13.10)	(0:14.36)		

Report Created: Fri 1 March 2024 18:12 GMT+10 (Note: Timing is based on position data)

Ranking at each section and finish No data available at this section

NA No data available

[]

SCN Saddle cloth number
DNF Did not finish
DNT Did not track





Race 1: JORDIES GETTING HITCHED Maiden Plate - 1600m



01 March 2024 - 18:00

Track Rating: Synthetic, Weather: Fine, Rail Position: True

 Section
 200m
 Last 600m

 Field Times
 0:13.11 (0:13.11)
 0:38.56

							,				
Corey Bayliss	Rank	TAB	Horse/Jockey	Barrier				Margin			Distance Travelled [m]
2 1 FLAWLESS AMBITION Alexandra Bryan Overall 1400m (0:13.53) 3 2 PUSH TURBO Emily Lang Overall 1400m (0:13.71 [3] 5.1L 5 HAWKWOOD Justin Huxtable Justin Huxtable Jake Bayliss Jake Bayliss 1400m 1400m (0:13.72) 6 6 LUCIELLE Micheal Hellyer 1400m 1400m (0:13.87) 7 4 BON'S ZEN 7 67.5 0:11.36 0:15.36 [7] 2.3L 0:38.98 0:31.51 (0:13.52) 5.1L 0:38.99 0:3	1	7	NEVER BIRD	4	64.1	0:11.45	0:12.93 [2]	1:39.02		0:37.62	
Alexandra Bryan			Corey Bayliss		Overall	1400m	(0:12.93)				
3 2 PUSH TURBO Emily Lang 6 64.2 0:11.45 0:13.71 [3] 5.1L 0:38.99 4 5 HAWKWOOD Justin Huxtable 1 63.6 0:11.51 0:13.52 [4] 5.3L 0:38.97 5 3 THE BEST BAD BOY Justin Huxtable 1200m 1400m (0:13.52) 7.6L 0:38.95 Jake Bayliss 1400m 1400m (0:13.72) 0:13.87 [6] 10.1L 0:39.28 6 6 LUCIELLE	2	1	FLAWLESS AMBITION	2	65.4	0:11.27	0:13.53 [1]	2.3L		0:38.98	-3
Emily Lang Overall 1400m (0:13.71) 4 5 HAWKWOOD 1 63.6 0:11.51 0:13.52 [4] 5.3L 0:38.97 Justin Huxtable 1200m 1400m (0:13.52) 5 3 THE BEST BAD BOY 3 63.2 0:11.44 0:13.72 [5] 7.6L 0:38.95 Jake Bayliss 1400m 1400m (0:13.72) 6 6 LUCIELLE 5 64.5 0:11.45 0:13.87 [6] 10.1L 0:39.28 Micheal Hellyer 1400m 1400m (0:13.87) 7 4 BON'S ZEN 7 67.5 0:11.36 0:15.36 [7] 26.4L 0:42.82			Alexandra Bryan		Overall	1400m	(0:13.53)				
4 5 HAWKWOOD 1 63.6 0:11.51 0:13.52 [4] 5.3L 0:38.97 Justin Huxtable 1200m 1400m (0:13.52) 5 3 THE BEST BAD BOY 3 63.2 0:11.44 0:13.72 [5] 7.6L 0:38.95 Jake Bayliss 1400m 1400m (0:13.72) 6 6 LUCIELLE 5 64.5 0:11.45 0:13.87 [6] 10.1L 0:39.28 Micheal Hellyer 1400m 1400m (0:13.87) 7 4 BON'S ZEN 7 67.5 0:11.36 0:15.36 [7] 26.4L 0:42.82	3	2	PUSH TURBO	6	64.2	0:11.45	0:13.71 [3]	5.1L		0:38.99	-2
Justin Huxtable 1200m 1400m (0:13.52) 5 3 THE BEST BAD BOY 3 63.2 0:11.44 0:13.72 [5] 7.6L 0:38.95 Jake Bayliss 1400m 1400m (0:13.72) 0:13.87 [6] 10.1L 0:39.28 Micheal Hellyer 1400m 1400m (0:13.87) 0:13.87 [7] 26.4L 0:42.82			Emily Lang		Overall	1400m	(0:13.71)				
5 3 THE BEST BAD BOY 3 63.2 0:11.44 0:13.72 [5] 7.6L 0:38.95 Jake Bayliss 1400m 1400m (0:13.72) 0:13.87 [6] 10.1L 0:39.28 Micheal Hellyer 1400m 1400m (0:13.87) 7 4 BON'S ZEN 7 67.5 0:11.36 0:15.36 [7] 26.4L 0:42.82	4	5	HAWKWOOD	1	63.6	0:11.51	0:13.52 [4]	5.3L		0:38.97	-7
Jake Bayliss 1400m 1400m 1400m 1400m 10.1L 0:39.28 Micheal Hellyer 1400m 1400m (0:13.87) 7 4 BON'S ZEN 7 67.5 0:11.36 0:15.36 [7] 26.4L 26.4L 0:42.82			Justin Huxtable		1200m	1400m	(0:13.52)				
6 6 LUCIELLE 5 64.5 0:11.45 0:13.87 [6] 10.1L 0:39.28 Micheal Hellyer 1400m 1400m (0:13.87) 7 4 BON'S ZEN 7 67.5 0:11.36 0:15.36 [7] 26.4L 0:42.82	5	3	THE BEST BAD BOY	3	63.2	0:11.44	0:13.72 [5]	7.6L		0:38.95	-11
Micheal Hellyer 1400m 1400m (0:13.87) 7 4 BON'S ZEN 7 67.5 0:11.36 0:15.36 [7] 26.4L 0:42.82			Jake Bayliss		1400m	1400m	(0:13.72)				
7 4 BON'S ZEN 7 67.5 0:11.36 0:15.36 [7] 26.4L 0:42.82	6	6	LUCIELLE	5	64.5	0:11.45	0:13.87 [6]	10.1L		0:39.28	-1
			Micheal Hellyer		1400m	1400m	(0:13.87)				
Minonette Kennedy Overall 1400m (0:15.36)	7	4	BON'S ZEN	7	67.5	0:11.36	0:15.36 [7]	26.4L		0:42.82	-4
			Minonette Kennedy		Overall	1400m	(0:15.36)				

Report Created: Fri 1 March 2024 18:12 GMT+10 (Note: Timing is based on position data)

[] Ranking at each section and finish .:-..- No data available at this section

No data available

NA

SCN Saddle cloth number
DNF Did not finish
DNT Did not track





Horse/Jockey Name Final Rank Fastest Section Time (Section) Top Speed [km/h] (Section) Race State Never Bird 0:11.45 (1400m) 64.1 (Overall) Finished



Sunshine Coast Poly Track QLD Professional

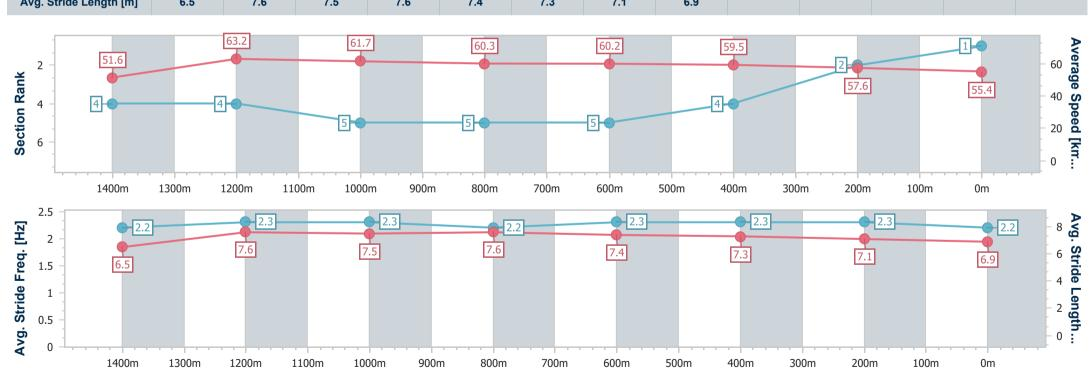
Race 1: JORDIES GETTING HITCHED Maiden Plate - 1600m



01 March 2024 - 18:00

Track Rating: Synthetic, Weather: Fine, Rail Position: True

Section	Overall	1400m	1200m	1000m	800m	600m	400m	200m			
Section Times	1:39.02 [1] (0:14.02)	1:25.00 [4] (0:11.45)	1:13.55 [4] (0:11.80)	1:01.75 [5] (0:11.95)	0:49.80 [5] (0:12.18)	0:37.62 [5] (0:12.21)	0:25.41 [4] (0:12.48)	0:12.93 [2] (0:12.93)			
Average Speed [km/h]	51.6	63.2	61.7	60.3	60.2	59.5	57.6	55.4			
Top Speed [km/h]	64.1	64.0	62.9	61.5	61.3	60.6	58.9	58.0			
Avg. Dist. to Rail [m]	3.4	2.5	3.9	4.2	2.6	1.3	3.3	1.4			
Avg. Stride Freq. [Hz]	2.2	2.3	2.3	2.2	2.3	2.3	2.3	2.2			
Avg. Stride Length [m]	6.5	7.6	7.5	7.6	7.4	7.3	7.1	6.9			



Report Created: Fri 1 March 2024 18:12 GMT+10

[] Ranking at each section and finish

-:--- No data available at this section

NA No data available



Page 3/9



Horse/Jockey Name Flawless Ambition Final Rank 2 Fastest Section Time (Section) 0:11.27 (1400m) Top Speed [km/h] (Section) 65.4 (Overall) Race State Finished



Sunshine Coast Poly Track QLD Professional

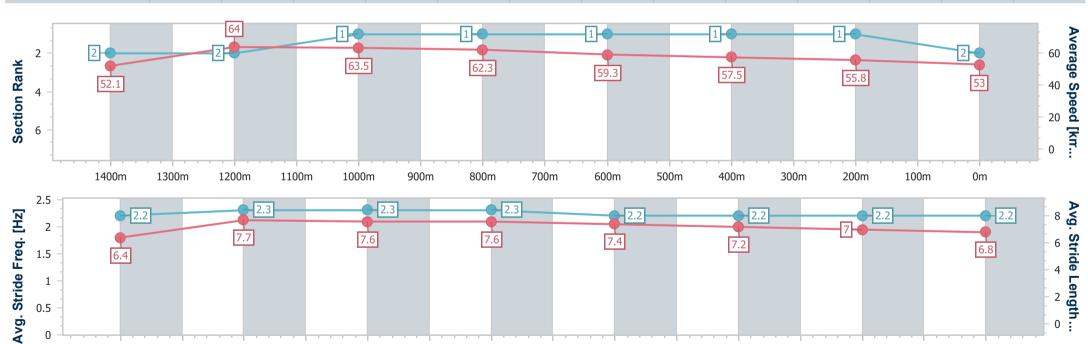
Race 1: JORDIES GETTING HITCHED Maiden Plate - 1600m



01 March 2024 - 18:00

Track Rating: Synthetic, Weather: Fine, Rail Position: True

Section	Overall	1400m	1200m	1000m	800m	600m	400m	200m			
Section Times	1:39.44 [2] (0:13.83)	1:25.61 [2] (0:11.27)	1:14.34 [2] (0:11.40)	1:02.94 [1] (0:11.59)	0:51.35 [1] (0:12.37)	0:38.98 [1] (0:12.55)	0:26.43 [1] (0:12.90)	0:13.53 [1] (0:13.53)			
Average Speed [km/h]	52.1	64.0	63.5	62.3	59.3	57.5	55.8	53.0			
Top Speed [km/h]	65.4	65.1	65.1	64.0	60.5	58.8	57.2	55.1			
Avg. Dist. to Rail [m]	2.5	0.4	2.0	2.4	2.9	0.8	0.9	2.4			
Avg. Stride Freq. [Hz]	2.2	2.3	2.3	2.3	2.2	2.2	2.2	2.2			
Avg. Stride Length [m]	6.4	7.7	7.6	7.6	7.4	7.2	7.0	6.8			



700m

600m

500m

400m

300m

200m

Report Created: Fri 1 March 2024 18:12 GMT+10

1300m

1200m

1100m

1000m

900m

800m

[] Ranking at each section and finish

-:--- No data available at this section

1400m

NA No data available



100m

0m



Horse/Jockey Name Push Turbo Final Rank 3 Fastest Section Time (Section) 0:11.45 (1400m) Top Speed [km/h] (Section) 64.2 (Overall) Race State Finished



Sunshine Coast Poly Track QLD Professional

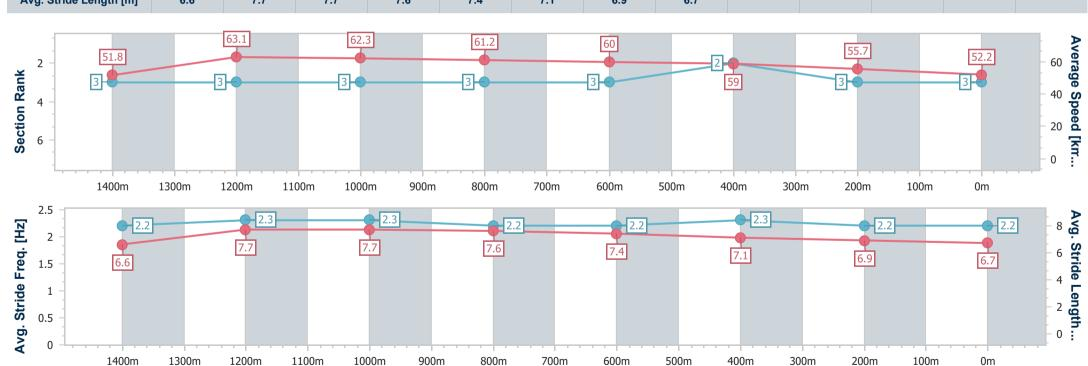
Race 1: JORDIES GETTING HITCHED Maiden Plate - 1600m



01 March 2024 - 18:00

Track Rating: Synthetic, Weather: Fine, Rail Position: True

Section	Overall	1400m	1200m	1000m	800m	600m	400m	200m			
Section Times	1:39.94 [3] (0:13.93)	1:26.01 [3] (0:11.45)	1:14.56 [3] (0:11.62)	1:02.94 [3] (0:11.79)	0:51.15 [3] (0:12.16)	0:38.99 [3] (0:12.34)	0:26.65 [2] (0:12.94)	0:13.71 [3] (0:13.71)			
Average Speed [km/h]	51.8	63.1	62.3	61.2	60.0	59.0	55.7	52.2			
Top Speed [km/h]	64.2	63.9	63.0	61.6	61.0	60.1	57.8	53.7			
Avg. Dist. to Rail [m]	2.8	1.8	2.8	2.8	1.8	1.7	3.1	3.3			
Avg. Stride Freq. [Hz]	2.2	2.3	2.3	2.2	2.2	2.3	2.2	2.2			
Avg. Stride Length [m]	6.6	7.7	7.7	7.6	7.4	7.1	6.9	6.7			



Report Created: Fri 1 March 2024 18:12 GMT+10

[] Ranking at each section and finish

-:--- No data available at this section

NA No data available



Page 5/9



Horse/Jockey Name	Hawkwood
Final Rank	4
Fastest Section Time (Section)	0:11.51 (1400m)
Top Speed [km/h] (Section)	63.6 (1200m)
Race State	Finished



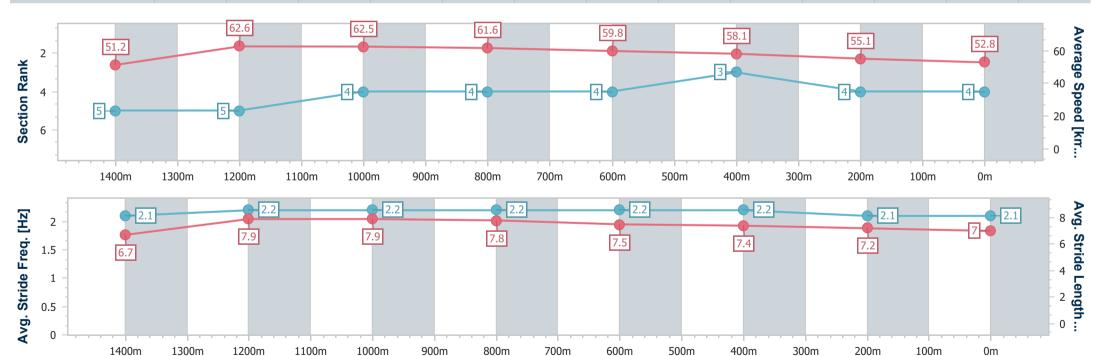
Race 1: JORDIES GETTING HITCHED Maiden Plate - 1600m



01 March 2024 - 18:00

Track Rating: Synthetic, Weather: Fine, Rail Position: True

Section	Overall	1400m	1200m	1000m	800m	600m	400m	200m			
Section Times	1:40.00 [4] (0:14.03)	1:25.97 [5] (0:11.51)	1:14.46 [5] (0:11.59)	1:02.87 [4] (0:11.71)	0:51.16 [4] (0:12.19)	0:38.97 [4] (0:12.38)	0:26.59 [3] (0:13.07)	0:13.52 [4] (0:13.52)			
Average Speed [km/h]	51.2	62.6	62.5	61.6	59.8	58.1	55.1	52.8			
Top Speed [km/h]	63.4	63.3	63.6	62.7	61.3	60.5	56.5	53.8			
Avg. Dist. to Rail [m]	1.1	0.8	2.2	2.6	2.1	0.4	0.8	1.1			
Avg. Stride Freq. [Hz]	2.1	2.2	2.2	2.2	2.2	2.2	2.1	2.1			
Avg. Stride Length [m]	6.7	7.9	7.9	7.8	7.5	7.4	7.2	7.0			



Report Created: Fri 1 March 2024 18:12 GMT+10

[] Ranking at each section and finish

-:--- No data available at this section

NA No data available



Page 6/9



Horse/Jockey Name The Best Bad Boy Final Rank 5 Fastest Section Time (Section) 0:11.44 (1400m) Top Speed [km/h] (Section) 63.2 (1400m)

Finished



Sunshine Coast Poly Track QLD Professional

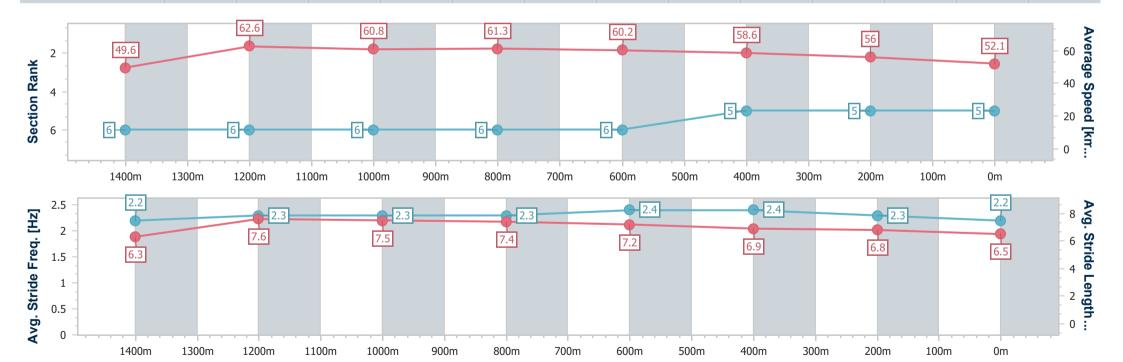
Race 1: JORDIES GETTING HITCHED Maiden Plate - 1600m



01 March 2024 - 18:00

Track Rating: Synthetic, Weather: Fine, Rail Position: True

Section	Overall	1400m	1200m	1000m	800m	600m	400m	200m			
Section Times	1:40.40 [5] (0:14.35)	1:26.05 [6] (0:11.44)	1:14.61 [6] (0:11.82)	1:02.79 [6] (0:11.79)	0:51.00 [6] (0:12.05)	0:38.95 [6] (0:12.35)	0:26.60 [5] (0:12.88)	0:13.72 [5] (0:13.72)			
Average Speed [km/h]	49.6	62.6	60.8	61.3	60.2	58.6	56.0	52.1			
Top Speed [km/h]	62.8	63.2	61.5	62.0	61.1	60.9	57.9	54.0			
Avg. Dist. to Rail [m]	2.9	2.5	0.6	1.5	1.6	0.5	3.0	4.1			
Avg. Stride Freq. [Hz]	2.2	2.3	2.3	2.3	2.4	2.4	2.3	2.2			
Avg. Stride Length [m]	6.3	7.6	7.5	7.4	7.2	6.9	6.8	6.5			



Report Created: Fri 1 March 2024 18:12 GMT+10

[] Ranking at each section and finish

-:--- No data available at this section

NA No data available



Page 7/9



Horse/Jockey Name Lucielle Final Rank 6 Fastest Section Time (Section) Top Speed [km/h] (Section) Race State Lucielle 6 6 6 6 6 6 6 Finished



Sunshine Coast Poly Track QLD Professional

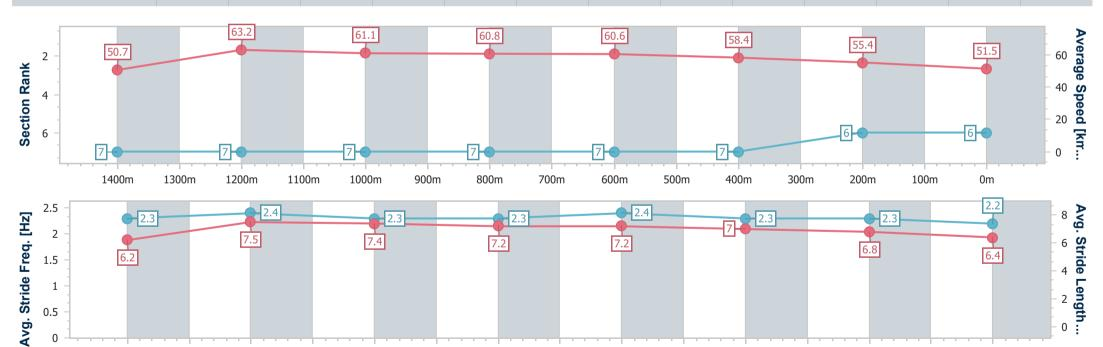
Race 1: JORDIES GETTING HITCHED Maiden Plate - 1600m



01 March 2024 - 18:00

Track Rating: Synthetic, Weather: Fine, Rail Position: True

Section	Overall	1400m	1200m	1000m	800m	600m	400m	200m			
Section Times	1:40.87 [6] (0:14.37)	1:26.50 [7] (0:11.45)	1:15.05 [7] (0:11.89)	1:03.16 [7] (0:11.83)	0:51.33 [7] (0:12.05)	0:39.28 [7] (0:12.39)	0:26.89 [7] (0:13.02)	0:13.87 [6] (0:13.87)			
Average Speed [km/h]	50.7	63.2	61.1	60.8	60.6	58.4	55.4	51.5			
Top Speed [km/h]	63.2	64.5	62.0	62.2	60.9	60.4	56.0	54.5			
Avg. Dist. to Rail [m]	4.7	2.8	3.5	3.4	2.1	0.8	2.9	3.5			
Avg. Stride Freq. [Hz]	2.3	2.4	2.3	2.3	2.4	2.3	2.3	2.2			
Avg. Stride Length [m]	6.2	7.5	7.4	7.2	7.2	7.0	6.8	6.4			



700m

600m

500m

400m

300m

200m

Report Created: Fri 1 March 2024 18:12 GMT+10

1300m

1200m

1100m

1000m

900m

800m

[] Ranking at each section and finish

-:--- No data available at this section

1400m

NA No data available



100m

0m



Horse/Jockey Name	Bon's Zen
Final Rank	7
Fastest Section Time (Section)	0:11.36 (1400m)
Top Speed [km/h] (Section)	67.5 (Overall)
Race State	Finished



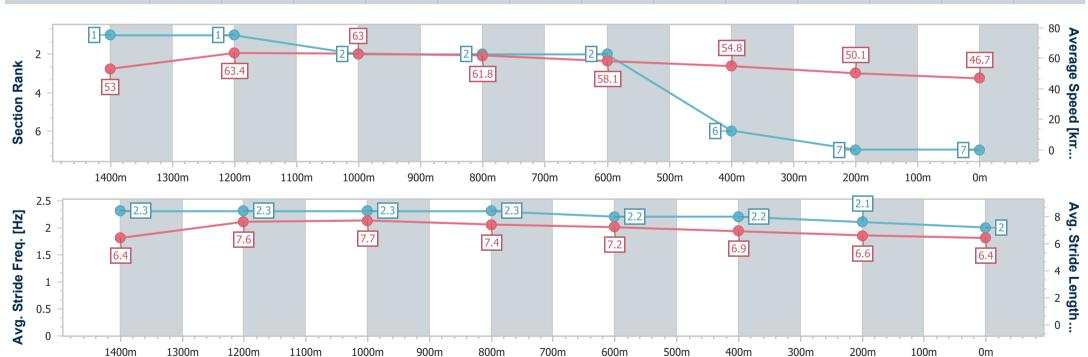
Race 1: JORDIES GETTING HITCHED Maiden Plate - 1600m



01 March 2024 - 18:00

Track Rating: Synthetic, Weather: Fine, Rail Position: True

Section	Overall	1400m	1200m	1000m	800m	600m	400m	200m			
Section Times	1:43.63 [7] (0:13.68)	1:29.95 [1] (0:11.36)	1:18.59 [1] (0:11.51)	1:07.08 [2] (0:11.65)	0:55.43 [2] (0:12.61)	0:42.82 [2] (0:13.10)	0:29.72 [6] (0:14.36)	0:15.36 [7] (0:15.36)			
Average Speed [km/h]	53.0	63.4	63.0	61.8	58.1	54.8	50.1	46.7			
Top Speed [km/h]	67.5	64.6	63.4	63.2	60.2	56.5	52.5	48.6			
Avg. Dist. to Rail [m]	4.9	1.0	1.9	2.3	2.2	0.4	2.5	3.4			
Avg. Stride Freq. [Hz]	2.3	2.3	2.3	2.3	2.2	2.2	2.1	2.0			
Avg. Stride Length [m]	6.4	7.6	7.7	7.4	7.2	6.9	6.6	6.4			



Report Created: Fri 1 March 2024 18:12 GMT+10

[] Ranking at each section and finish

-:--- No data available at this section





Sunshine Coast Poly Track QLD Professional Race 2: KINGSLEY ST CLAIR MEMORIAL BENCHMARK 58 Handicap - 1600m



01 March 2024 - 18:31

Track Rating: Synthetic, Weather: Fine, Rail Position: True

Section Field		5				Overall 1:39.61 (0:13.93)	1400m 1:25.68 (0:12.33)	1200m 1:13.35 (0:12.67)	1000m 1:00.68 (0:13.02)	800m 0:47.66 (0:13.02)	600m 0:34.64 (0:11.78)	400m 0:22.86 (0:11.27)	Last 600m 0:34.64	
Rank	TAB	Horse/Jockey	Barrier	Top Speed [km/h]	Fastest Section									Distance Travelled [m]
1	1	SKATER	3	64.9	0:11.27	1:39.61 [1]	1:25.68 [1]	1:13.35 [1]	1:00.68 [1]	0:47.66 [1]	0:34.64 [1]	0:22.86 [1]	0:34.64	
		Damien Thornton		400m	400m	(0:13.93)	(0:12.33)	(0:12.67)	(0:13.02)	(0:13.02)	(0:11.78)	(0:11.27)		
2	5	BLUE SWIMMER	4	65.0	0:11.29	1:40.32 [2]	1:26.29 [2]	1:13.91 [2]	1:01.19 [2]	0:48.20 [2]	0:35.30 [2]	0:23.37 [2]	0:35.30	+9
		Jake Bayliss		400m	400m	(0:14.03)	(0:12.38)	(0:12.72)	(0:12.99)	(0:12.90)	(0:11.93)	(0:11.29)		
3	4	CALL ME HILTON	5	64.9	0:11.32	1:40.61 [3]	1:26.35 [4]	1:14.00 [3]	1:01.21 [3]	0:48.30 [3]	0:35.31 [4]	0:23.34 [4]	0:35.31	+9
		Nikita Beriman		400m	400m	(0:14.26)	(0:12.35)	(0:12.79)	(0:12.91)	(0:12.99)	(0:11.97)	(0:11.32)		
4	2	HARD OFFER	6	63.0	0:11.60	1:41.12 [4]	1:26.65 [6]	1:14.15 [6]	1:01.32 [6]	0:48.47 [6]	0:35.65 [6]	0:23.65 [5]	0:35.65	+11
		Sean Cormack		400m	400m	(0:14.47)	(0:12.50)	(0:12.83)	(0:12.85)	(0:12.82)	(0:12.00)	(0:11.60)		
5	6	ENTERPRISE PHOENIX	1	62.4	0:11.81	1:41.21 [5]	1:26.96 [3]	1:14.58 [4]	1:01.70 [4]	0:48.74 [4]	0:36.07 [3]	0:24.03 [3]	0:36.07	-4
		Emily Lang		600m	400m	(0:14.25)	(0:12.38)	(0:12.88)	(0:12.96)	(0:12.67)	(0:12.04)	(0:11.81)		
6	7	PERSUAL	7	62.6	0:11.76	1:41.48 [6]	1:27.03 [5]	1:14.70 [5]	1:01.87 [5]	0:48.93 [5]	0:36.08 [5]	0:23.95 [6]	0:36.08	-1
		Micheal Hellyer		400m	400m	(0:14.45)	(0:12.33)	(0:12.83)	(0:12.94)	(0:12.85)	(0:12.13)	(0:11.76)		

Scratched: Zattastar (#3)

Report Created: Fri 1 March 2024 18:44 GMT+10 (Note: Timing is based on position data)

[] Ranking at each section and finish:---- No data available at this sectionNo data available

SCN Saddle cloth number
DNF Did not finish
DNT Did not track





Sunshine Coast Poly Track QLD Professional 2: KINGSLEY ST CLAIR MEMORIAL BENCHMARK 58 Handical

Race 2: KINGSLEY ST CLAIR MEMORIAL BENCHMARK 58 Handicap - 1600m



01 March 2024 - 18:31

Track Rating: Synthetic, Weather: Fine, Rail Position: True

Section	200m	Last 600m
Field Times	0:11.59 (0:11.59)	0:34.64
	, ,	

Rank	TAE	3 Horse/Jockey	Barrier	Top Speed [km/h]	Fastest Section		Margin		Distance Travelled [m]
1	1	SKATER	3	64.9	0:11.27	0:11.59 [1]	1:39.61	0:34.64	
		Damien Thornton		400m	400m	(0:11.59)			
2	5	BLUE SWIMMER	4	65.0	0:11.29	0:12.08 [2]	4L	0:35.30	+9
		Jake Bayliss		400m	400m	(0:12.08)			
3	4	CALL ME HILTON	5	64.9	0:11.32	0:12.02 [3]	5.5L	0:35.31	+9
		Nikita Beriman		400m	400m	(0:12.02)			
4	2	HARD OFFER	6	63.0	0:11.60	0:12.05 [5]	8.5L	0:35.65	+11
		Sean Cormack		400m	400m	(0:12.05)			
5	6	ENTERPRISE PHOENIX	1	62.4	0:11.81	0:12.22 [4]	8.9L	0:36.07	-4
		Emily Lang		600m	400m	(0:12.22)			
6	7	PERSUAL	7	62.6	0:11.76	0:12.19 [6]	10.4L	0:36.08	-1
		Micheal Hellyer		400m	400m	(0:12.19)			

Scratched: Zattastar (#3)

Report Created: Fri 1 March 2024 18:44 GMT+10 (Note: Timing is based on position data)

[] Ranking at each section and finish:---- No data available at this sectionNo data available

SCN Saddle cloth number
DNF Did not finish
DNT Did not track





Horse/Jockey Name Final Rank 1 Fastest Section Time (Section) Top Speed [km/h] (Section) Race State Skater 0:11.27 (400m) 64.9 (400m) Finished



Sunshine Coast Poly Track QLD Professional

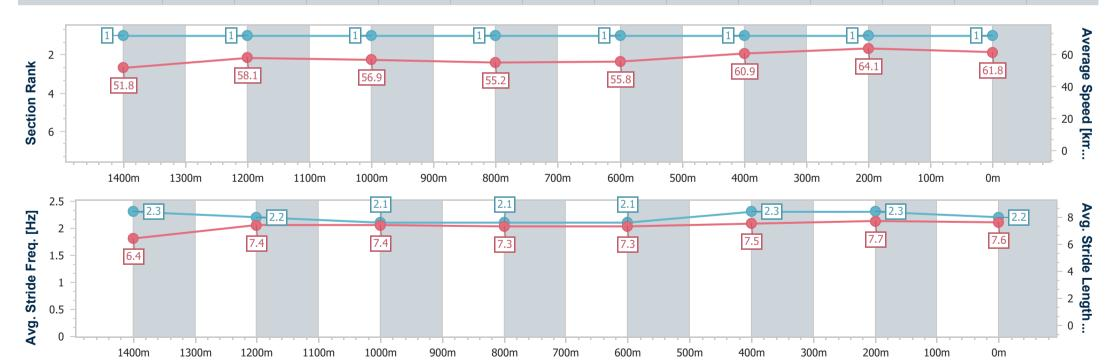
Race 2: KINGSLEY ST CLAIR MEMORIAL BENCHMARK 58 Handicap - 1600m



01 March 2024 - 18:31

Track Rating: Synthetic, Weather: Fine, Rail Position: True

Section	Overall	1400m	1200m	1000m	800m	600m	400m	200m			
Section Times	1:39.61 [1] (0:13.93)	1:25.68 [1] (0:12.33)	1:13.35 [1] (0:12.67)	1:00.68 [1] (0:13.02)	0:47.66 [1] (0:13.02)	0:34.64 [1] (0:11.78)	0:22.86 [1] (0:11.27)	0:11.59 [1] (0:11.59)			
Average Speed [km/h]	51.8	58.1	56.9	55.2	55.8	60.9	64.1	61.8			
Top Speed [km/h]	61.1	60.5	57.3	56.0	57.8	63.3	64.9	63.0			
Avg. Dist. to Rail [m]	2.3	0.3	0.7	1.2	1.1	0.2	0.2	0.3			
Avg. Stride Freq. [Hz]	2.3	2.2	2.1	2.1	2.1	2.3	2.3	2.2			
Avg. Stride Length [m]	6.4	7.4	7.4	7.3	7.3	7.5	7.7	7.6			



Report Created: Fri 1 March 2024 18:44 GMT+10

[] Ranking at each section and finish

-:--- No data available at this section

NA No data available



Page 3/8



Horse/Jockey Name	Blue Swimmer
Final Rank	2
Fastest Section Time (Section)	0:11.29 (400m)
Top Speed [km/h] (Section)	65.0 (400m)
Race State	Finished



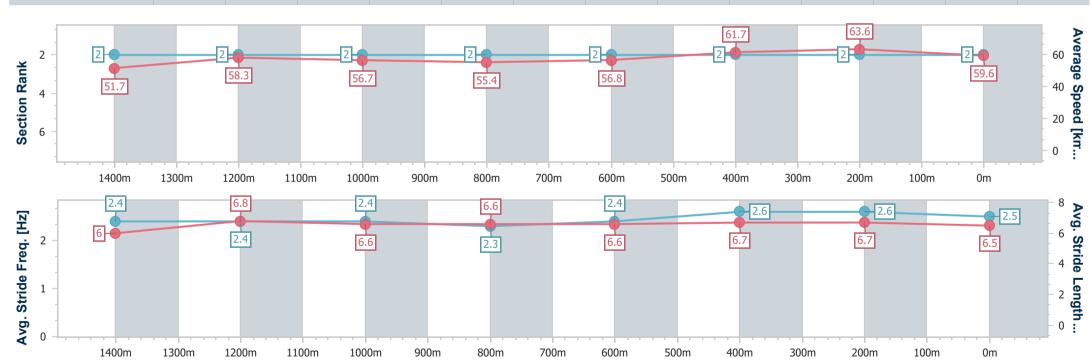
Race 2: KINGSLEY ST CLAIR MEMORIAL BENCHMARK 58 Handicap - 1600m



01 March 2024 - 18:31

Track Rating: Synthetic, Weather: Fine, Rail Position: True

Section	Overall	1400m	1200m	1000m	800m	600m	400m	200m			
Section Times	1:40.32 [2] (0:14.03)	1:26.29 [2] (0:12.38)	1:13.91 [2] (0:12.72)	1:01.19 [2] (0:12.99)	0:48.20 [2] (0:12.90)	0:35.30 [2] (0:11.93)	0:23.37 [2] (0:11.29)	0:12.08 [2] (0:12.08)			
Average Speed [km/h]	51.7	58.3	56.7	55.4	56.8	61.7	63.6	59.6			
Top Speed [km/h]	62.3	60.5	57.5	56.5	59.0	64.0	65.0	62.7			
Avg. Dist. to Rail [m]	2.8	1.2	1.2	1.0	2.3	3.1	2.0	1.0			
Avg. Stride Freq. [Hz]	2.4	2.4	2.4	2.3	2.4	2.6	2.6	2.5			
Avg. Stride Length [m]	6.0	6.8	6.6	6.6	6.6	6.7	6.7	6.5			



Report Created: Fri 1 March 2024 18:44 GMT+10

[] Ranking at each section and finish

-:--.- No data available at this section





Horse/Jockey Name	Call Me Hilton
Final Rank	3
Fastest Section Time (Section)	0:11.32 (400m)
Top Speed [km/h] (Section)	64.9 (400m)
Race State	Finished



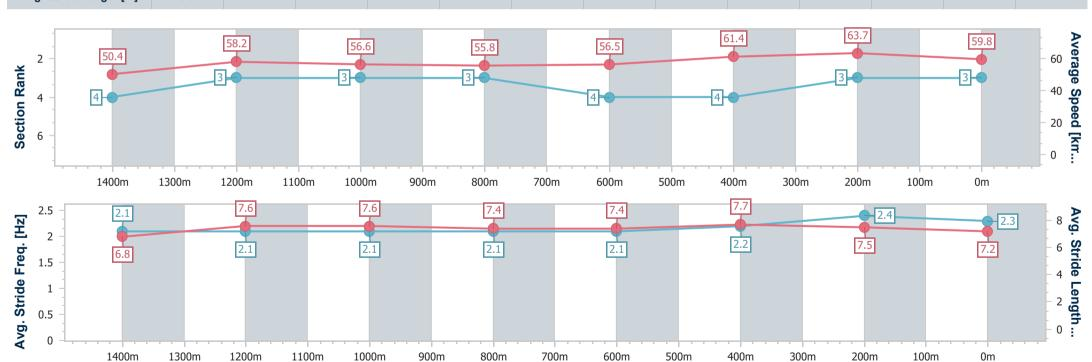
Race 2: KINGSLEY ST CLAIR MEMORIAL BENCHMARK 58 Handicap - 1600m



01 March 2024 - 18:31

Track Rating: Synthetic, Weather: Fine, Rail Position: True

Section	Overall	1400m	1200m	1000m	800m	600m	400m	200m			
Section Times	1:40.61 [3] (0:14.26)	1:26.35 [4] (0:12.35)	1:14.00 [3] (0:12.79)	1:01.21 [3] (0:12.91)	0:48.30 [3] (0:12.99)	0:35.31 [4] (0:11.97)	0:23.34 [4] (0:11.32)	0:12.02 [3] (0:12.02)			
Average Speed [km/h]	50.4	58.2	56.6	55.8	56.5	61.4	63.7	59.8			
Top Speed [km/h]	59.8	60.0	57.1	56.6	58.1	64.7	64.9	61.8			
Avg. Dist. to Rail [m]	2.5	0.6	2.3	2.5	2.5	3.3	5.0	5.2			
Avg. Stride Freq. [Hz]	2.1	2.1	2.1	2.1	2.1	2.2	2.4	2.3			
Avg. Stride Length [m]	6.8	7.6	7.6	7.4	7.4	7.7	7.5	7.2			



Report Created: Fri 1 March 2024 18:44 GMT+10

[] Ranking at each section and finish

-:--- No data available at this section

NA No data available



Page 5/8



Horse/Jockey Name	Hard Offer
Final Rank	4
Fastest Section Time (Section)	0:11.60 (400m)
Top Speed [km/h] (Section)	63.0 (400m)
Race State	Finished



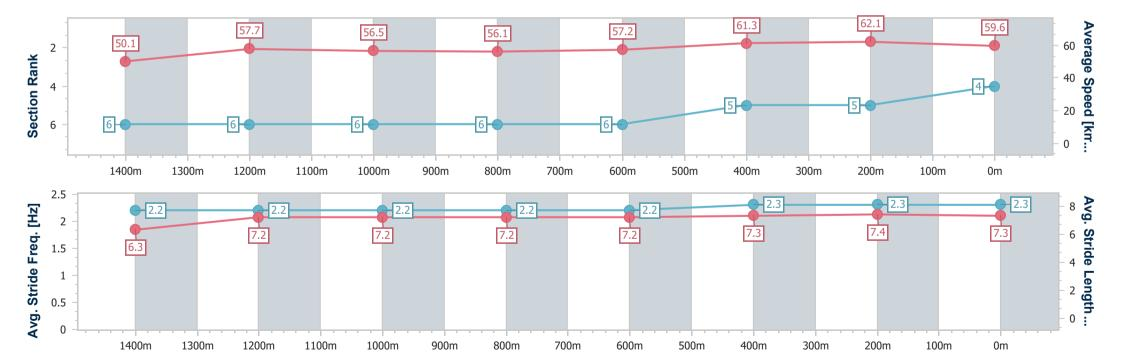
Race 2: KINGSLEY ST CLAIR MEMORIAL BENCHMARK 58 Handicap - 1600m



01 March 2024 - 18:31

Track Rating: Synthetic, Weather: Fine, Rail Position: True

Section	Overall	1400m	1200m	1000m	800m	600m	400m	200m			
Section Times	1:41.12 [4] (0:14.47)	1:26.65 [6] (0:12.50)	1:14.15 [6] (0:12.83)	1:01.32 [6] (0:12.85)	0:48.47 [6] (0:12.82)	0:35.65 [6] (0:12.00)	0:23.65 [5] (0:11.60)	0:12.05 [5] (0:12.05)			
Average Speed [km/h]	50.1	57.7	56.5	56.1	57.2	61.3	62.1	59.6			
Top Speed [km/h]	60.2	60.0	57.5	57.0	59.7	62.6	63.0	60.9			
Avg. Dist. to Rail [m]	3.9	1.6	2.0	2.2	2.5	3.2	4.6	5.4			
Avg. Stride Freq. [Hz]	2.2	2.2	2.2	2.2	2.2	2.3	2.3	2.3			
Avg. Stride Length [m]	6.3	7.2	7.2	7.2	7.2	7.3	7.4	7.3			



Report Created: Fri 1 March 2024 18:44 GMT+10

[] Ranking at each section and finish

-:--.- No data available at this section

NA No data available



Page 6/8



Horse/Jockey Name	Enterprise Phoenix
Final Rank	5
Fastest Section Time (Section)	0:11.81 (400m)
Top Speed [km/h] (Section)	62.4 (600m)
Race State	Finished



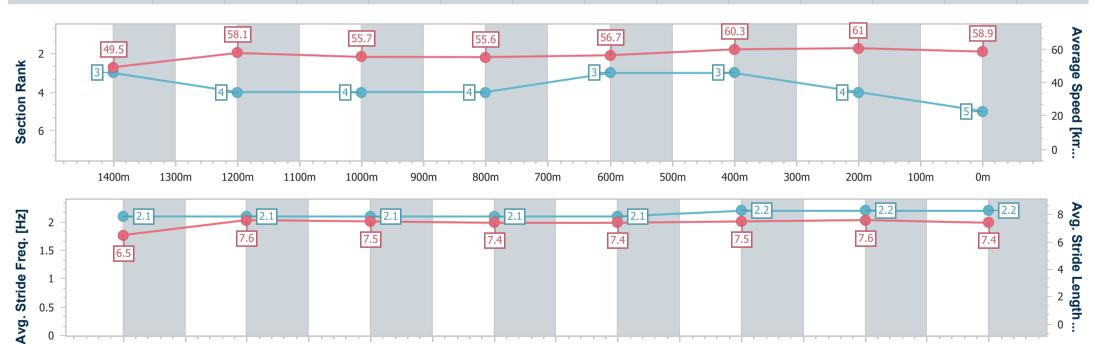
Race 2: KINGSLEY ST CLAIR MEMORIAL BENCHMARK 58 Handicap - 1600m



01 March 2024 - 18:31

Track Rating: Synthetic, Weather: Fine, Rail Position: True

Section	Overall	1400m	1200m	1000m	800m	600m	400m	200m			
Section Times	1:41.21 [5] (0:14.25)	1:26.96 [3] (0:12.38)	1:14.58 [4] (0:12.88)	1:01.70 [4] (0:12.96)	0:48.74 [4] (0:12.67)	0:36.07 [3] (0:12.04)	0:24.03 [3] (0:11.81)	0:12.22 [4] (0:12.22)			
Average Speed [km/h]	49.5	58.1	55.7	55.6	56.7	60.3	61.0	58.9			
Top Speed [km/h]	60.0	59.7	57.7	56.7	58.0	62.4	61.8	59.8			
Avg. Dist. to Rail [m]	4.2	0.9	0.4	1.1	1.0	1.6	1.8	0.4			
Avg. Stride Freq. [Hz]	2.1	2.1	2.1	2.1	2.1	2.2	2.2	2.2			
Avg. Stride Length [m]	6.5	7.6	7.5	7.4	7.4	7.5	7.6	7.4			



700m

600m

500m

400m

300m

Report Created: Fri 1 March 2024 18:44 GMT+10

1300m

1200m

1100m

1000m

900m

800m

[] Ranking at each section and finish

-:--- No data available at this section

1400m

NA No data available



100m

0m

200m



Horse/Jockey Name	Persual
Final Rank	6
Fastest Section Time (Section)	0:11.76 (400m)
Top Speed [km/h] (Section)	62.6 (400m)
Race State	Finished



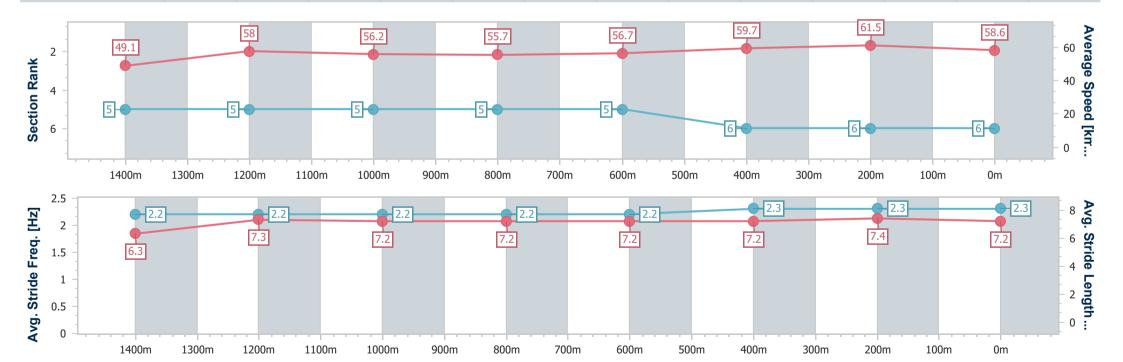
Race 2: KINGSLEY ST CLAIR MEMORIAL BENCHMARK 58 Handicap - 1600m



01 March 2024 - 18:31

Track Rating: Synthetic, Weather: Fine, Rail Position: True

Section	Overall	1400m	1200m	1000m	800m	600m	400m	200m			
Section Times	1:41.48 [6] (0:14.45)	1:27.03 [5] (0:12.33)	1:14.70 [5] (0:12.83)	1:01.87 [5] (0:12.94)	0:48.93 [5] (0:12.85)	0:36.08 [5] (0:12.13)	0:23.95 [6] (0:11.76)	0:12.19 [6] (0:12.19)			
Average Speed [km/h]	49.1	58.0	56.2	55.7	56.7	59.7	61.5	58.6			
Top Speed [km/h]	61.8	59.5	58.3	56.3	58.9	60.9	62.6	60.6			
Avg. Dist. to Rail [m]	3.4	2.9	1.2	1.0	1.7	1.4	2.2	2.4			
Avg. Stride Freq. [Hz]	2.2	2.2	2.2	2.2	2.2	2.3	2.3	2.3			
Avg. Stride Length [m]	6.3	7.3	7.2	7.2	7.2	7.2	7.4	7.2			



Report Created: Fri 1 March 2024 18:44 GMT+10

[] Ranking at each section and finish

-:--- No data available at this section

NA No data available



Page 8/8



Race 3: KENNARDS HIRE BENCHMARK 62 Handicap - 1400m



01 March 2024 - 19:00

Track Rating: Synthetic, Weather: Fine, Rail Position: True

Section Field		s				Overall 1:25.52 (0:13.89)	1200m 1:11.63 (0:11.63)	1000m 1:00.00 (0:11.87)	800m 0:48.13 (0:12.14)	600m 0:35.99 (0:11.76)	400m 0:24.23 (0:11.65)	Last 600m 0:35.99	
Rank	TAB	3 Horse/Jockey	Barrier	Top Speed [km/h]	Fastest Section								Distance Travelled [m]
1	6	BAMBALAM	2	64.5	0:11.36	1:25.52 [1]	1:11.17 [5]	0:59.81 [3]	0:48.05 [3]	0:35.89 [3]	0:24.23 [1]	0:35.89	
		Shania Willis		1200m	1200m	(0:14.35)	(0:11.36)	(0:11.76)	(0:12.16)	(0:11.66)	(0:11.65)		
2	3	ENTERPRISE LASSIE	1	63.2	0:11.63	1:25.59 [2]	1:11.70 [1]	1:00.07 [1]	0:48.20 [1]	0:36.06 [1]	0:24.25 [2]	0:36.06	+1
		Robbie Dolan		Overall	1200m	(0:13.89)	(0:11.63)	(0:11.87)	(0:12.14)	(0:11.81)	(0:11.73)		
3	5	SISTA ELENORE	4	64.2	0:11.58	1:25.93 [3]	1:11.62 [4]	1:00.04 [5]	0:48.16 [5]	0:35.96 [5]	0:24.14 [5]	0:35.96	+2
		Jake Bayliss		1200m	1200m	(0:14.31)	(0:11.58)	(0:11.88)	(0:12.20)	(0:11.82)	(0:11.68)		
4	1	GENTLE PRINCE	3	64.0	0:11.51	1:26.17 [4]	1:12.02 [2]	1:00.51 [2]	0:48.70 [2]	0:36.57 [2]	0:24.66 [3]	0:36.57	+4
		Yvette Lewis		1200m	1200m	(0:14.15)	(0:11.51)	(0:11.81)	(0:12.13)	(0:11.91)	(0:11.92)		
5	4	PRETTY LITTLE LASS	6	63.7	0:11.57	1:26.26 [5]	1:11.98 [3]	1:00.41 [4]	0:48.57 [4]	0:36.46 [4]	0:24.51 [4]	0:36.46	+7
		Sean Cormack		1200m	1200m	(0:14.28)	(0:11.57)	(0:11.84)	(0:12.11)	(0:11.95)	(0:11.79)		
6	2	UNLIKELYOCCURRENCE	5	64.4	0:11.42	1:27.50 [6]	1:12.74 [6]	1:01.32 [6]	0:49.56 [6]	0:37.48 [6]	0:25.49 [6]	0:37.48	+3
		Emily Lang		Overall	1200m	(0:14.76)	(0:11.42)	(0:11.76)	(0:12.08)	(0:11.99)	(0:12.00)		

Report Created: Fri 1 March 2024 19:34 GMT+10

[] Ranking at each section and finish .:-..- No data available at this section

No data available

NA

SCN Saddle cloth number
DNF Did not finish
DNT Did not track

(Note: Timing is based on position data)





Race 3: KENNARDS HIRE BENCHMARK 62 Handicap - 1400m



01 March 2024 - 19:00

Track Rating: Synthetic, Weather: Fine, Rail Position: True

 Section
 200m
 Last 600m

 Field Times
 0:12.58 (0:12.58)
 0:35.99

						,				
Rank	TAB	Horse/Jockey	Barrier	Top Speed [km/h]	Fastest Section		Margin			Distance Travelled [m]
1	6	BAMBALAM	2	64.5	0:11.36	0:12.58 [1]	1:25.52	0:	:35.89	
		Shania Willis		1200m	1200m	(0:12.58)				
2	3	ENTERPRISE LASSIE	1	63.2	0:11.63	0:12.52 [2]	0.3L	0:	:36.06	+1
		Robbie Dolan		Overall	1200m	(0:12.52)				
3	5	SISTA ELENORE	4	64.2	0:11.58	0:12.46 [4]	2.3L	0:	:35.96	+2
		Jake Bayliss		1200m	1200m	(0:12.46)				
4	1	GENTLE PRINCE	3	64.0	0:11.51	0:12.74 [3]	3.6L	0:	:36.57	+4
		Yvette Lewis		1200m	1200m	(0:12.74)				
5	4	PRETTY LITTLE LASS	6	63.7	0:11.57	0:12.72 [5]	4L	0:	:36.46	+7
		Sean Cormack		1200m	1200m	(0:12.72)				
6	2	UNLIKELYOCCURRENCE	5	64.4	0:11.42	0:13.49 [6]	11.3L	0:	:37.48	+3
		Emily Lang		Overall	1200m	(0:13.49)				

Report Created: Fri 1 March 2024 19:34 GMT+10 (Note: Timing is based on position data)

[] Ranking at each section and finish:---- No data available at this sectionNA No data available

SCN Saddle cloth number
DNF Did not finish
DNT Did not track





Horse/Jockey Name	Bambalam
Final Rank	1
Fastest Section Time (Section)	0:11.36 (1200m)
Top Speed [km/h] (Section)	64.5 (1200m)
Race State	Finished



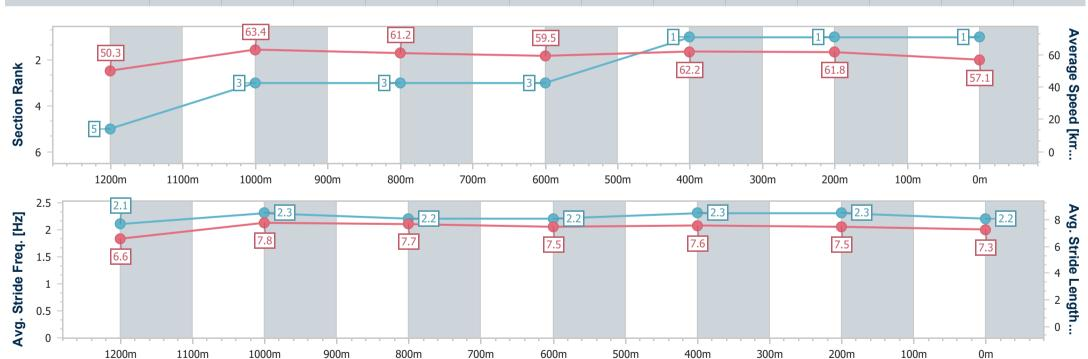
Race 3: KENNARDS HIRE BENCHMARK 62 Handicap - 1400m



01 March 2024 - 19:00

Track Rating: Synthetic, Weather: Fine, Rail Position: True

Section	Overall	1200m	1000m	800m	600m	400m	200m
Section Times	1:25.52 [1] (0:14.35)	1:11.17 [5] (0:11.36)	0:59.81 [3] (0:11.76)	0:48.05 [3] (0:12.16)	0:35.89 [3] (0:11.66)	0:24.23 [1] (0:11.65)	0:12.58 [1] (0:12.58)
Average Speed [km/h]	50.3	63.4	61.2	59.5	62.2	61.8	57.1
Top Speed [km/h]	63.8	64.5	62.1	61.0	63.2	62.7	60.7
Avg. Dist. to Rail [m]	3.4	0.3	0.5	1.0	0.5	1.1	0.8
Avg. Stride Freq. [Hz]	2.1	2.3	2.2	2.2	2.3	2.3	2.2
Avg. Stride Length [m]	6.6	7.8	7.7	7.5	7.6	7.5	7.3



Report Created: Fri 1 March 2024 19:34 GMT+10

[] Ranking at each section and finish

-:--- No data available at this section





Horse/Jockey Name Enterprise Lassie Final Rank 2 Fastest Section Time (Section) 0:11.63 (1200m) Top Speed [km/h] (Section) 63.2 (Overall) Race State Finished



Sunshine Coast Poly Track QLD Professional

Race 3: KENNARDS HIRE BENCHMARK 62 Handicap - 1400m



01 March 2024 - 19:00

Track Rating: Synthetic, Weather: Fine, Rail Position: True

Section	Overall	1200m	1000m	800m	600m	400m	200m
Section Times	1:25.59 [2] (0:13.89)	1:11.70 [1] (0:11.63)	1:00.07 [1] (0:11.87)	0:48.20 [1] (0:12.14)	0:36.06 [1] (0:11.81)	0:24.25 [2] (0:11.73)	0:12.52 [2] (0:12.52)
Average Speed [km/h]	51.9	62.3	60.5	59.9	61.1	61.2	57.6
Top Speed [km/h]	63.2	63.2	61.6	60.6	61.8	62.5	61.0
Avg. Dist. to Rail [m]	3.1	1.9	1.7	1.2	0.3	1.2	1.0
Avg. Stride Freq. [Hz]	2.2	2.3	2.3	2.3	2.3	2.3	2.2
Avg. Stride Length [m]	6.6	7.6	7.4	7.3	7.3	7.3	7.1



Report Created: Fri 1 March 2024 19:34 GMT+10

[] Ranking at each section and finish

-:--- No data available at this section

NA No data available



Page 4/8



Horse/Jockey Name Sista Elenore Final Rank 3 Fastest Section Time (Section) Top Speed [km/h] (Section) 64.2 (1200m) Race State Finished



Sunshine Coast Poly Track QLD Professional

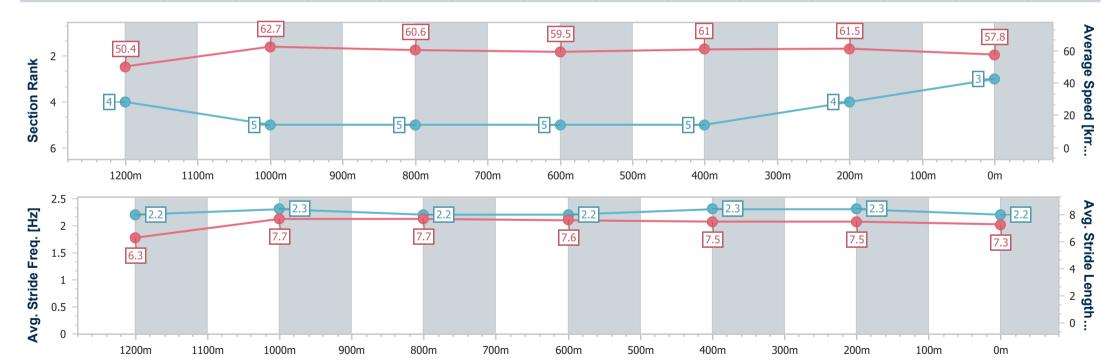
Race 3: KENNARDS HIRE BENCHMARK 62 Handicap - 1400m



01 March 2024 - 19:00

Track Rating: Synthetic, Weather: Fine, Rail Position: True

Section	Overall	1200m	1000m	800m	600m	400m	200m
Section Times	1:25.93 [3] (0:14.31)	1:11.62 [4] (0:11.58)	1:00.04 [5] (0:11.88)	0:48.16 [5] (0:12.20)	0:35.96 [5] (0:11.82)	0:24.14 [5] (0:11.68)	0:12.46 [4] (0:12.46)
Average Speed [km/h]	50.4	62.7	60.6	59.5	61.0	61.5	57.8
Top Speed [km/h]	63.5	64.2	61.6	60.5	61.8	62.5	59.9
Avg. Dist. to Rail [m]	3.8	2.7	2.7	1.4	0.2	0.3	0.6
Avg. Stride Freq. [Hz]	2.2	2.3	2.2	2.2	2.3	2.3	2.2
Avg. Stride Length [m]	6.3	7.7	7.7	7.6	7.5	7.5	7.3



Report Created: Fri 1 March 2024 19:34 GMT+10

[] Ranking at each section and finish

-:--- No data available at this section





Horse/Jockey Name	Gentle Prince
Final Rank	4
Fastest Section Time (Section)	0:11.51 (1200m)
Top Speed [km/h] (Section)	64.0 (1200m)
Race State	Finished



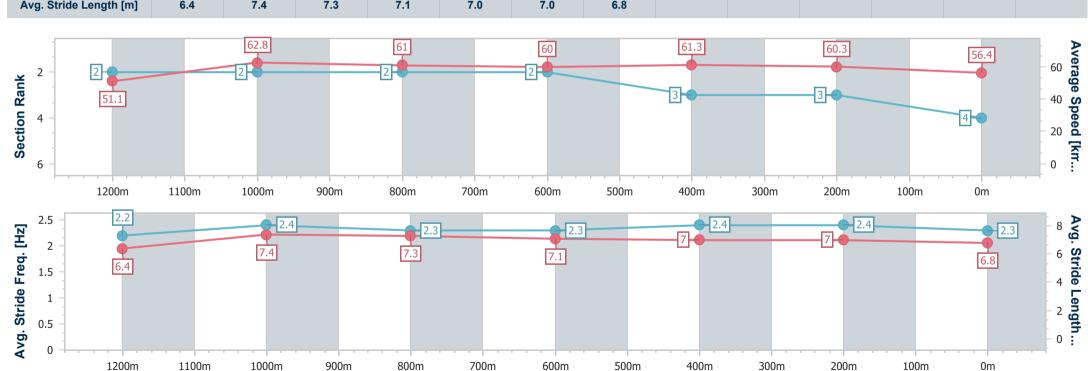
Race 3: KENNARDS HIRE BENCHMARK 62 Handicap - 1400m



01 March 2024 - 19:00

Track Rating: Synthetic, Weather: Fine, Rail Position: True

Section	Overall	1200m	1000m	800m	600m	400m	200m
Section Times	1:26.17 [4] (0:14.15)	1:12.02 [2] (0:11.51)	1:00.51 [2] (0:11.81)	0:48.70 [2] (0:12.13)	0:36.57 [2] (0:11.91)	0:24.66 [3] (0:11.92)	0:12.74 [3] (0:12.74)
Average Speed [km/h]	51.1	62.8	61.0	60.0	61.3	60.3	56.4
Top Speed [km/h]	63.7	64.0	62.1	60.9	62.7	61.7	60.0
Avg. Dist. to Rail [m]	4.6	1.7	1.9	1.6	2.0	3.6	3.6
Avg. Stride Freq. [Hz]	2.2	2.4	2.3	2.3	2.4	2.4	2.3
Avg. Stride Length [m]	6.4	7.4	7.3	7.1	7.0	7.0	6.8



Report Created: Fri 1 March 2024 19:34 GMT+10

[] Ranking at each section and finish

-:--- No data available at this section





Horse/Jockey Name	Pretty Little Lass
Final Rank	5
Fastest Section Time (Section)	0:11.57 (1200m)
Top Speed [km/h] (Section)	63.7 (1200m)
Race State	Finished



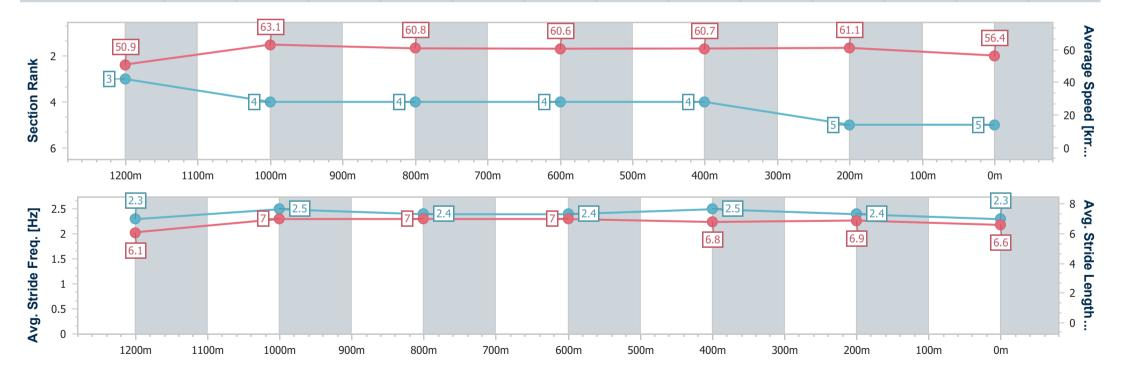
Race 3: KENNARDS HIRE BENCHMARK 62 Handicap - 1400m



01 March 2024 - 19:00

Track Rating: Synthetic, Weather: Fine, Rail Position: True

Section	Overall	1200m	1000m	800m	600m	400m	200m
Section Times	1:26.26 [5] (0:14.28)	1:11.98 [3] (0:11.57)	1:00.41 [4] (0:11.84)	0:48.57 [4] (0:12.11)	0:36.46 [4] (0:11.95)	0:24.51 [4] (0:11.79)	0:12.72 [5] (0:12.72)
Average Speed [km/h]	50.9	63.1	60.8	60.6	60.7	61.1	56.4
Top Speed [km/h]	63.3	63.7	63.2	61.3	61.8	62.6	59.3
Avg. Dist. to Rail [m]	9.8	5.1	3.6	2.6	1.3	2.7	2.7
Avg. Stride Freq. [Hz]	2.3	2.5	2.4	2.4	2.5	2.4	2.3
Avg. Stride Length [m]	6.1	7.0	7.0	7.0	6.8	6.9	6.6



Report Created: Fri 1 March 2024 19:34 GMT+10

[] Ranking at each section and finish

-:--- No data available at this section





Horse/Jockey Name Unlikelyoccurrence Final Rank 6 Fastest Section Time (Section) Top Speed [km/h] (Section) Race State Unlikelyoccurrence 6 6 6 0:11.42 (1200m) Finished



Sunshine Coast Poly Track QLD Professional

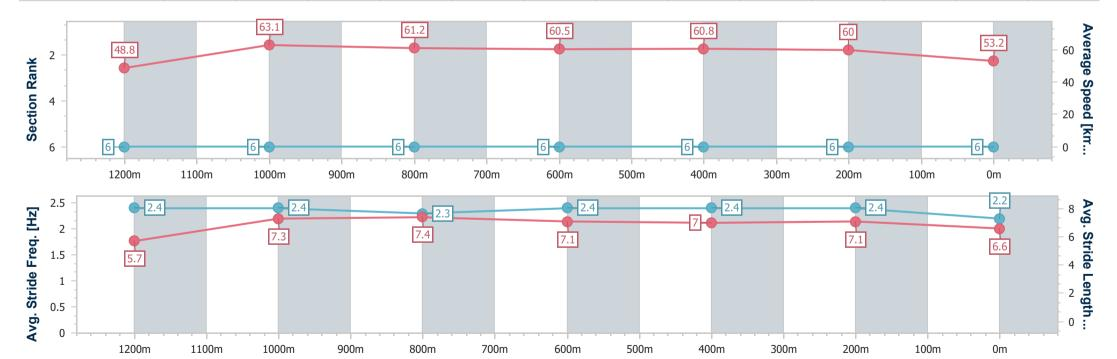
Race 3: KENNARDS HIRE BENCHMARK 62 Handicap - 1400m



01 March 2024 - 19:00

Track Rating: Synthetic, Weather: Fine, Rail Position: True

Section	Overall	1200m	1000m	800m	600m	400m	200m
Section Times	1:27.50 [6] (0:14.76)	1:12.74 [6] (0:11.42)	1:01.32 [6] (0:11.76)	0:49.56 [6] (0:12.08)	0:37.48 [6] (0:11.99)	0:25.49 [6] (0:12.00)	0:13.49 [6] (0:13.49)
Average Speed [km/h]	48.8	63.1	61.2	60.5	60.8	60.0	53.2
Top Speed [km/h]	64.4	64.3	61.9	61.5	61.8	60.9	58.7
Avg. Dist. to Rail [m]	4.2	0.9	0.7	1.9	2.0	2.8	1.6
Avg. Stride Freq. [Hz]	2.4	2.4	2.3	2.4	2.4	2.4	2.2
Avg. Stride Length [m]	5.7	7.3	7.4	7.1	7.0	7.1	6.6



Report Created: Fri 1 March 2024 19:34 GMT+10

[] Ranking at each section and finish

-:--- No data available at this section

NA No data available



Page 8/8



Race 4: Alex SC Geoff Drummond Memorial BM58 Hcp BENCHMARK 58 Handicap - 1400m

01 March 2024 - 19:30



Track Rating: Synthetic, Weather: Fine, Rail Position: True

Section Field		s				Overall 1:25.43 (0:14.01)	1200m 1:11.42 (0:11.33)	1000m 1:00.09 (0:11.77)	800m 0:48.32 (0:12.38)	600m 0:35.94 (0:12.21)	400m 0:23.73 (0:11.56)	Last 600m 0:35.94	
Rank	TAE	B Horse/Jockey	Barrier	Top Speed [km/h]	Fastest Section								Distance Travelled [m]
1	2	HE'S ESSENTIAL	8	65.1	0:11.33	1:25.43 [1]	1:11.42 [1]	1:00.09 [1]	0:48.32 [1]	0:35.94 [1]	0:23.73 [1]	0:35.94	
		Nikita Beriman		1200m	1200m	(0:14.01)	(0:11.33)	(0:11.77)	(0:12.38)	(0:12.21)	(0:11.56)		
2	4	PALATIAL PRINCE	4	63.9	0:11.52	1:25.44 [2]	1:11.35 [2]	0:59.83 [3]	0:47.97 [3]	0:35.57 [3]	0:23.49 [3]	0:35.57	+0
		Jake Bayliss		400m	1200m	(0:14.09)	(0:11.52)	(0:11.86)	(0:12.40)	(0:12.08)	(0:11.53)		
3	5	ASTERN VILLA	5	64.1	0:11.53	1:25.84 [3]	1:11.74 [3]	1:00.21 [4]	0:48.35 [4]	0:35.86 [4]	0:23.86 [4]	0:35.86	+5
		Mark Du Plessis		1200m	1200m	(0:14.10)	(0:11.53)	(0:11.86)	(0:12.49)	(0:12.00)	(0:11.62)		
4	3	IN THE BLINK	9	67.1	0:11.30	1:25.91 [4]	1:11.78 [4]	1:00.48 [2]	0:48.68 [2]	0:36.28 [2]	0:24.10 [2]	0:36.28	+4
		Damien Thornton		1200m	1200m	(0:14.13)	(0:11.30)	(0:11.80)	(0:12.40)	(0:12.18)	(0:11.64)		
5	7	AU REVOIR	6	65.0	0:11.50	1:25.97 [5]	1:11.74 [5]	1:00.24 [5]	0:48.35 [5]	0:35.93 [5]	0:23.87 [5]	0:35.93	+7
		Corey Bayliss		1200m	1200m	(0:14.23)	(0:11.50)	(0:11.89)	(0:12.42)	(0:12.06)	(0:11.80)		
5	1	ROCKED	1	63.7	0:11.59	1:25.97 [5]	1:11.70 [6]	1:00.11 [6]	0:48.28 [6]	0:35.82 [7]	0:23.63 [7]	0:35.82	+0
		Chris Meehan		1200m	1200m	(0:14.27)	(0:11.59)	(0:11.83)	(0:12.46)	(0:12.19)	(0:11.68)		
7	8	UP THE COUNTRY	7	64.0	0:11.59	1:26.23 [7]	1:11.65 [9]	1:00.06 [8]	0:48.47 [7]	0:36.10 [6]	0:24.13 [6]	0:36.10	+8
		Robbie Dolan		1000m	1200m	(0:14.58)	(0:11.59)	(0:11.59)	(0:12.37)	(0:11.97)	(0:11.72)		
8	9	CLEARY ADONIS	2	63.3	0:11.67	1:26.84 [8]	1:12.38 [7]	1:00.70 [7]	0:49.03 [8]	0:36.62 [9]	0:24.38 [9]	0:36.62	+1
		Luke Tarrant		1200m	1000m	(0:14.46)	(0:11.68)	(0:11.67)	(0:12.41)	(0:12.24)	(0:11.87)		
9	6	ANOTHER DAZZLER	3	62.9	0:11.71	1:27.07 [9]	1:12.60 [8]	1:00.89 [9]	0:49.16 [9]	0:36.87 [8]	0:24.72 [8]	0:36.87	+0
		Micheal Hellyer		1000m	1200m	(0:14.47)	(0:11.71)	(0:11.73)	(0:12.29)	(0:12.15)	(0:11.97)		

Report Created: Fri 1 March 2024 20:22 GMT+10

Ranking at each section and finish

No data available at this section

No data available

[]

NA

SCN Saddle cloth number
DNF Did not finish
DNT Did not track

(Note: Timing is based on position data)





Race 4: Alex SC Geoff Drummond Memorial BM58 Hcp BENCHMARK 58 Handicap - 1400m



01 March 2024 - 19:30

Track Rating: Synthetic, Weather: Fine, Rail Position: True

 Section
 200m
 Last 600m

 Field Times
 0:12.17 (0:12.17)
 0:35.94

						,			
Rank	TAB	B Horse/Jockey	Barrier	Top Speed [km/h]	Fastest Section		Margin		Distance Travelled [m]
1	2	HE'S ESSENTIAL	8	65.1	0:11.33	0:12.17 [1]	1:25.43	0:35	5.94
		Nikita Beriman		1200m	1200m	(0:12.17)			
2	4	PALATIAL PRINCE	4	63.9	0:11.52	0:11.96 [3]	0.1L	0:35	5.57 +0
		Jake Bayliss		400m	1200m	(0:11.96)			
3	5	ASTERN VILLA	5	64.1	0:11.53	0:12.24 [4]	2.4L	0:35	5.86 +5
		Mark Du Plessis		1200m	1200m	(0:12.24)			
4	3	IN THE BLINK	9	67.1	0:11.30	0:12.46 [2]	2.7L	0:36	5.28 +4
		Damien Thornton		1200m	1200m	(0:12.46)			
5	7	AU REVOIR	6	65.0	0:11.50	0:12.07 [6]	2.9L	0:35	5.93 +7
		Corey Bayliss		1200m	1200m	(0:12.07)			
5	1	ROCKED	1	63.7	0:11.59	0:11.95 [7]	2.9L	0:35	5.82 +0
		Chris Meehan		1200m	1200m	(0:11.95)			
7	8	UP THE COUNTRY	7	64.0	0:11.59	0:12.41 [5]	4.4L	0:36	5.10 +8
		Robbie Dolan		1000m	1200m	(0:12.41)			
8	9	CLEARY ADONIS	2	63.3	0:11.67	0:12.51 [9]	7.9L	0:36	6.62 +1
		Luke Tarrant		1200m	1000m	(0:12.51)			
9	6	ANOTHER DAZZLER	3	62.9	0:11.71	0:12.75 [8]	9.2L	0:36	5.87 +0
		Micheal Hellyer		1000m	1200m	(0:12.75)			

Report Created: Fri 1 March 2024 20:22 GMT+10 (Note: Timing is based on position data)

[] Ranking at each section and finish:---- No data available at this sectionNo data available

SCN Saddle cloth number
DNF Did not finish
DNT Did not track





Horse/Jockey Name	He's Essential
Final Rank	1
Fastest Section Time (Section)	0:11.33 (1200m)
Top Speed [km/h] (Section)	65.1 (1200m)
Race State	Finished



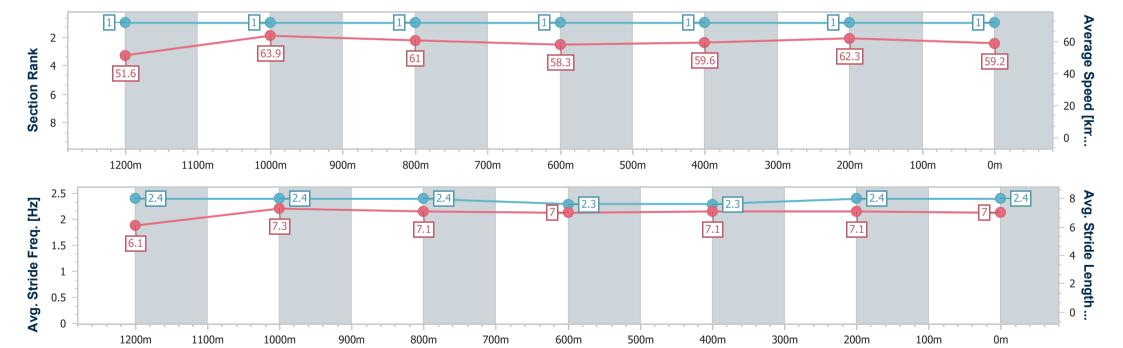
Race 4: Alex SC Geoff Drummond Memorial BM58 Hcp BENCHMARK 58 Handicap - 1400m



01 March 2024 - 19:30

Track Rating: Synthetic, Weather: Fine, Rail Position: True

Section	Overall	1200m	1000m	800m	600m	400m	200m	
Section Times	1:25.43 [1] (0:14.01)	1:11.42 [1] (0:11.33)	1:00.09 [1] (0:11.77)	0:48.32 [1] (0:12.38)	0:35.94 [1] (0:12.21)	0:23.73 [1] (0:11.56)	0:12.17 [1] (0:12.17)	
Average Speed [km/h]	51.6	63.9	61.0	58.3	59.6	62.3	59.2	
Top Speed [km/h]	64.1	65.1	63.0	59.4	61.5	64.1	61.4	
Avg. Dist. to Rail [m]	6.3	1.8	0.7	0.9	1.7	1.4	0.9	
Avg. Stride Freq. [Hz]	2.4	2.4	2.4	2.3	2.3	2.4	2.4	
Avg. Stride Length [m]	6.1	7.3	7.1	7.0	7.1	7.1	7.0	



Report Created: Fri 1 March 2024 20:22 GMT+10

[] Ranking at each section and finish

-:--- No data available at this section

NA No data available



Page 3/11



Horse/Jockey Name	Palatial Prince
Final Rank	2
Fastest Section Time (Section)	0:11.52 (1200m)
Top Speed [km/h] (Section)	63.9 (400m)
Race State	Finished



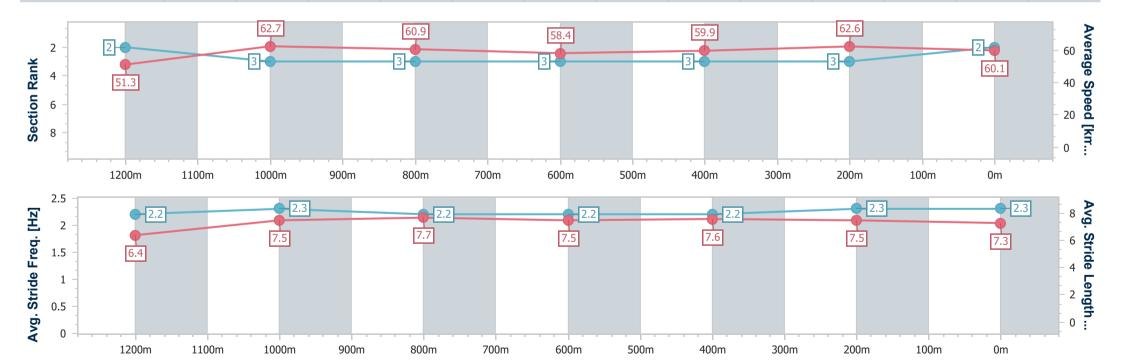
Race 4: Alex SC Geoff Drummond Memorial BM58 Hcp BENCHMARK 58 Handicap - 1400m



01 March 2024 - 19:30

Track Rating: Synthetic, Weather: Fine, Rail Position: True

Section	Overall	1200m	1000m	800m	600m	400m	200m	
Section Times	1:25.44 [2] (0:14.09)	1:11.35 [2] (0:11.52)	0:59.83 [3] (0:11.86)	0:47.97 [3] (0:12.40)	0:35.57 [3] (0:12.08)	0:23.49 [3] (0:11.53)	0:11.96 [3] (0:11.96)	
Average Speed [km/h]	51.3	62.7	60.9	58.4	59.9	62.6	60.1	
Top Speed [km/h]	62.5	63.4	62.5	59.6	61.1	63.9	62.2	
Avg. Dist. to Rail [m]	4.7	2.2	2.0	0.9	0.6	2.3	2.1	
Avg. Stride Freq. [Hz]	2.2	2.3	2.2	2.2	2.2	2.3	2.3	
Avg. Stride Length [m]	6.4	7.5	7.7	7.5	7.6	7.5	7.3	



Report Created: Fri 1 March 2024 20:22 GMT+10

[] Ranking at each section and finish

-:--- No data available at this section

NA No data available



Page 4/11



Horse/Jockey Name	Astern Villa
Final Rank	3
Fastest Section Time (Section)	0:11.53 (1200m)
Top Speed [km/h] (Section)	64.1 (1200m)
Race State	Finished



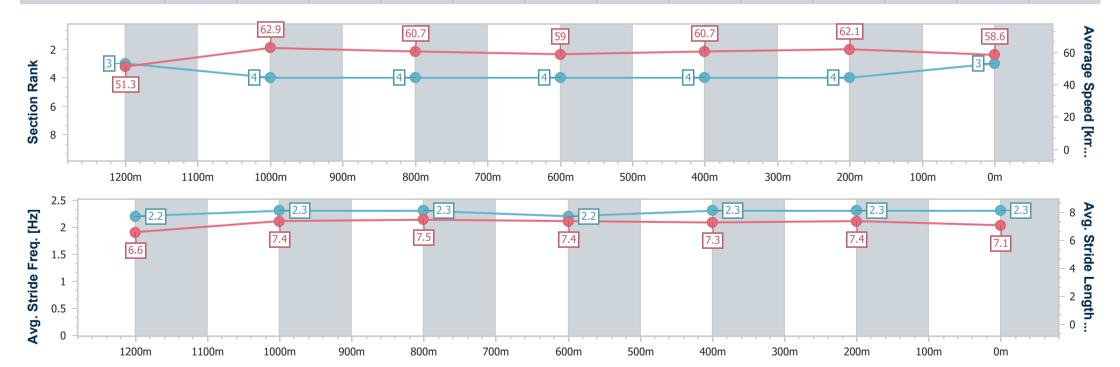
Race 4: Alex SC Geoff Drummond Memorial BM58 Hcp BENCHMARK 58 Handicap - 1400m



01 March 2024 - 19:30

Track Rating: Synthetic, Weather: Fine, Rail Position: True

Section	Overall	1200m	1000m	800m	600m	400m	200m	
Section Times	1:25.84 [3] (0:14.10)	1:11.74 [3] (0:11.53)	1:00.21 [4] (0:11.86)	0:48.35 [4] (0:12.49)	0:35.86 [4] (0:12.00)	0:23.86 [4] (0:11.62)	0:12.24 [4] (0:12.24)	
Average Speed [km/h]	51.3	62.9	60.7	59.0	60.7	62.1	58.6	
Top Speed [km/h]	63.3	64.1	62.7	59.9	62.7	62.8	60.8	
Avg. Dist. to Rail [m]	5.6	3.2	3.1	3.1	2.0	3.3	2.5	
Avg. Stride Freq. [Hz]	2.2	2.3	2.3	2.2	2.3	2.3	2.3	
Avg. Stride Length [m]	6.6	7.4	7.5	7.4	7.3	7.4	7.1	



Report Created: Fri 1 March 2024 20:22 GMT+10

[] Ranking at each section and finish

-:--- No data available at this section

NA No data available



Page 5/11



Horse/Jockey Name	In The Blink
Final Rank	4
Fastest Section Time (Section)	0:11.30 (1200m)
Top Speed [km/h] (Section)	67.1 (1200m)
Race State	Finished



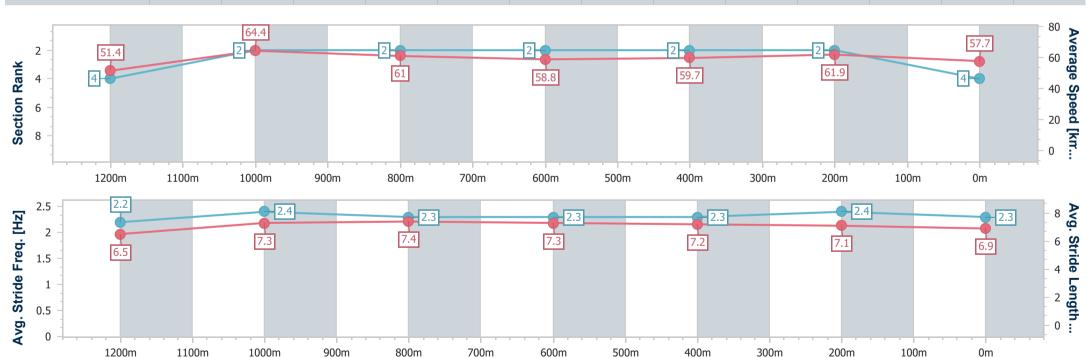
Race 4: Alex SC Geoff Drummond Memorial BM58 Hcp BENCHMARK 58 Handicap - 1400m



01 March 2024 - 19:30

Track Rating: Synthetic, Weather: Fine, Rail Position: True

Section	Overall	1200m	1000m	800m	600m	400m	200m	
Section Times	1:25.91 [4] (0:14.13)	1:11.78 [4] (0:11.30)	1:00.48 [2] (0:11.80)	0:48.68 [2] (0:12.40)	0:36.28 [2] (0:12.18)	0:24.10 [2] (0:11.64)	0:12.46 [2] (0:12.46)	
Average Speed [km/h]	51.4	64.4	61.0	58.8	59.7	61.9	57.7	
Top Speed [km/h]	66.7	67.1	62.4	60.0	61.5	63.3	60.9	
Avg. Dist. to Rail [m]	9.9	4.5	2.2	1.6	1.8	2.2	2.0	
Avg. Stride Freq. [Hz]	2.2	2.4	2.3	2.3	2.3	2.4	2.3	
Avg. Stride Length [m]	6.5	7.3	7.4	7.3	7.2	7.1	6.9	



Report Created: Fri 1 March 2024 20:22 GMT+10

[] Ranking at each section and finish

-:--- No data available at this section

NA No data available



Page 6/11



Horse/Jockey Name	Rocked
Final Rank	5
Fastest Section Time (Section)	0:11.59 (1200m)
Top Speed [km/h] (Section)	63.7 (1200m)
Race State	Finished



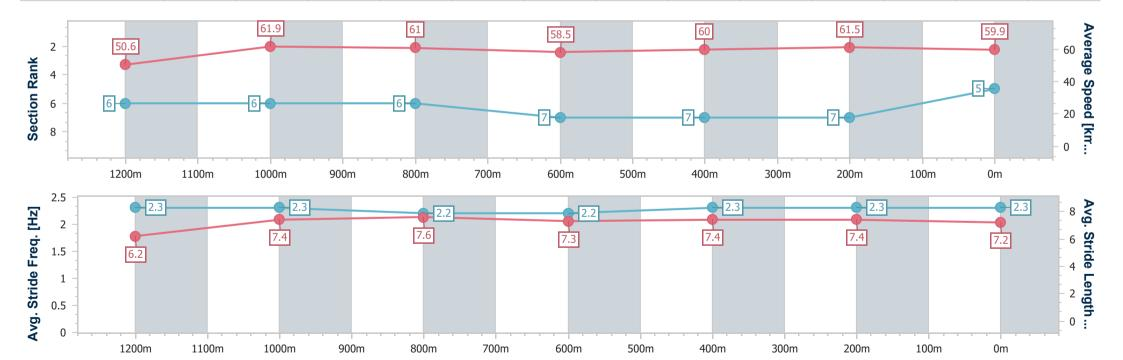
Race 4: Alex SC Geoff Drummond Memorial BM58 Hcp BENCHMARK 58 Handicap - 1400m



01 March 2024 - 19:30

Track Rating: Synthetic, Weather: Fine, Rail Position: True

Section	Overall	1200m	1000m	800m	600m	400m	200m
Section Times	1:25.97 [5] (0:14.27)	1:11.70 [6] (0:11.59)	1:00.11 [6] (0:11.83)	0:48.28 [6] (0:12.46)	0:35.82 [7] (0:12.19)	0:23.63 [7] (0:11.68)	0:11.95 [7] (0:11.95)
Average Speed [km/h]	50.6	61.9	61.0	58.5	60.0	61.5	59.9
Top Speed [km/h]	62.4	63.7	62.2	60.1	62.3	62.6	62.4
Avg. Dist. to Rail [m]	0.9	0.8	1.4	2.1	1.9	1.1	1.4
Avg. Stride Freq. [Hz]	2.3	2.3	2.2	2.2	2.3	2.3	2.3
Avg. Stride Length [m]	6.2	7.4	7.6	7.3	7.4	7.4	7.2



Report Created: Fri 1 March 2024 20:22 GMT+10

[] Ranking at each section and finish

-:--- No data available at this section

NA No data available



Page 7/11



Horse/Jockey Name	Au Revoir
Final Rank	5
Fastest Section Time (Section)	0:11.50 (1200m)
Top Speed [km/h] (Section)	65.0 (1200m)
Race State	Finished



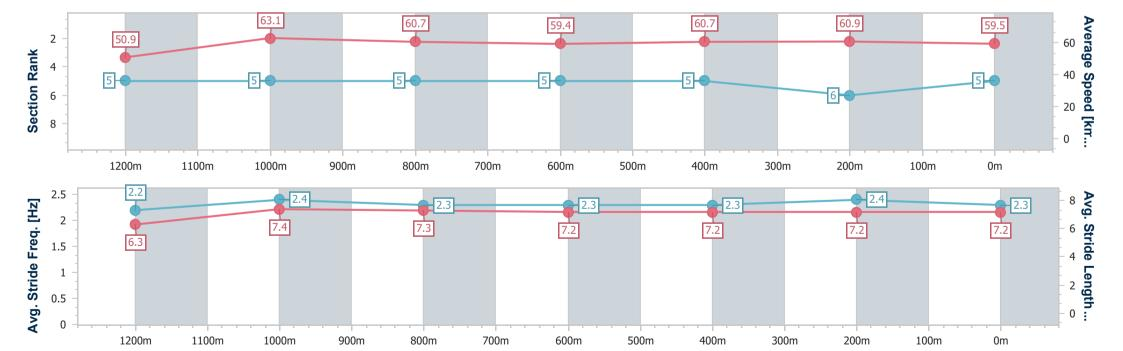
Race 4: Alex SC Geoff Drummond Memorial BM58 Hcp BENCHMARK 58 Handicap - 1400m



01 March 2024 - 19:30

Track Rating: Synthetic, Weather: Fine, Rail Position: True

Section	Overall	1200m	1000m	800m	600m	400m	200m
Section Times	1:25.97 [5] (0:14.23)	1:11.74 [5] (0:11.50)	1:00.24 [5] (0:11.89)	0:48.35 [5] (0:12.42)	0:35.93 [5] (0:12.06)	0:23.87 [5] (0:11.80)	0:12.07 [6] (0:12.07)
Average Speed [km/h]	50.9	63.1	60.7	59.4	60.7	60.9	59.5
Top Speed [km/h]	63.4	65.0	62.4	60.3	62.6	62.3	60.9
Avg. Dist. to Rail [m]	6.1	3.2	3.6	3.4	2.6	3.2	2.7
Avg. Stride Freq. [Hz]	2.2	2.4	2.3	2.3	2.3	2.4	2.3
Avg. Stride Length [m]	6.3	7.4	7.3	7.2	7.2	7.2	7.2



Report Created: Fri 1 March 2024 20:22 GMT+10

[] Ranking at each section and finish

-:--- No data available at this section

NA No data available



Page 8/11



Horse/Jockey Name Up The Country Final Rank 7 Fastest Section Time (Section) Top Speed [km/h] (Section) Race State Up The Country 64.0 (1200m) Finished



Sunshine Coast Poly Track QLD Professional

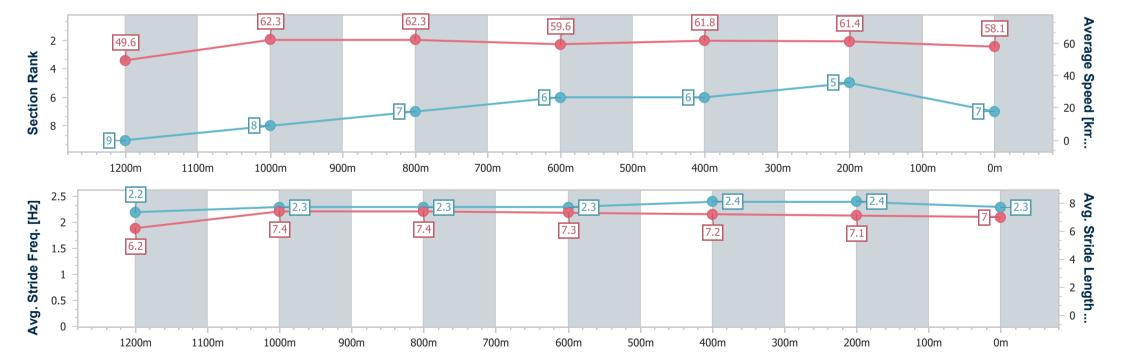
Race 4: Alex SC Geoff Drummond Memorial BM58 Hcp BENCHMARK 58 Handicap - 1400m



01 March 2024 - 19:30

Track Rating: Synthetic, Weather: Fine, Rail Position: True

Section	Overall	1200m	1000m	800m	600m	400m	200m
Section Times	1:26.23 [7] (0:14.58)	1:11.65 [9] (0:11.59)	1:00.06 [8] (0:11.59)	0:48.47 [7] (0:12.37)	0:36.10 [6] (0:11.97)	0:24.13 [6] (0:11.72)	0:12.41 [5] (0:12.41)
Average Speed [km/h]	49.6	62.3	62.3	59.6	61.8	61.4	58.1
Top Speed [km/h]	62.4	63.8	64.0	60.7	63.5	62.8	60.3
Avg. Dist. to Rail [m]	6.2	1.8	2.0	3.6	4.1	5.5	4.1
Avg. Stride Freq. [Hz]	2.2	2.3	2.3	2.3	2.4	2.4	2.3
Avg. Stride Length [m]	6.2	7.4	7.4	7.3	7.2	7.1	7.0



Report Created: Fri 1 March 2024 20:22 GMT+10

[] Ranking at each section and finish

-:--- No data available at this section

NA No data available



Page 9/11



Horse/Jockey Name	Cleary Adonis
Final Rank	8
Fastest Section Time (Section)	0:11.67 (1000m)
Top Speed [km/h] (Section)	63.3 (1200m)
Race State	Finished



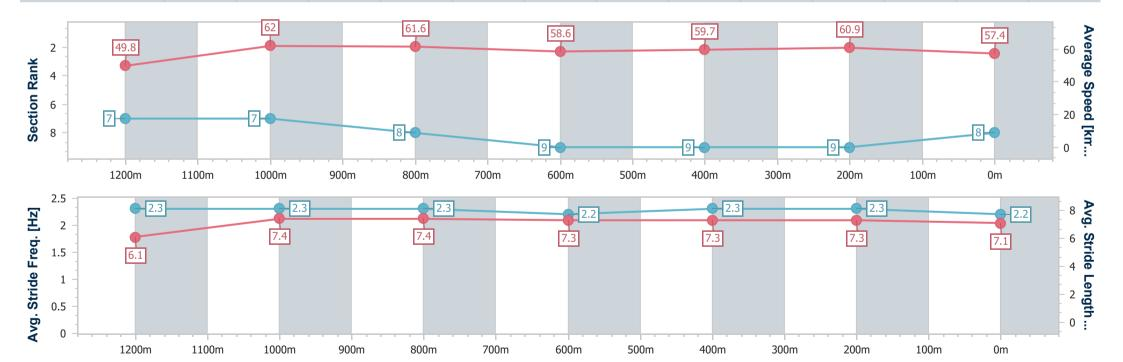
Race 4: Alex SC Geoff Drummond Memorial BM58 Hcp BENCHMARK 58 Handicap - 1400m



01 March 2024 - 19:30

Track Rating: Synthetic, Weather: Fine, Rail Position: True

Section	Overall	1200m	1000m	800m	600m	400m	200m	
Section Times	1:26.84 [8] (0:14.46)	1:12.38 [7] (0:11.68)	1:00.70 [7] (0:11.67)	0:49.03 [8] (0:12.41)	0:36.62 [9] (0:12.24)	0:24.38 [9] (0:11.87)	0:12.51 [9] (0:12.51)	
Average Speed [km/h]	49.8	62.0	61.6	58.6	59.7	60.9	57.4	
Top Speed [km/h]	62.9	63.3	62.9	60.1	60.6	61.5	59.6	
Avg. Dist. to Rail [m]	1.7	1.0	1.4	1.5	2.1	3.6	3.7	
Avg. Stride Freq. [Hz]	2.3	2.3	2.3	2.2	2.3	2.3	2.2	
Avg. Stride Length [m]	6.1	7.4	7.4	7.3	7.3	7.3	7.1	



Report Created: Fri 1 March 2024 20:22 GMT+10

No data available at this section

[] Ranking at each section and finish

NA No data available

-0----





Horse/Jockey Name	Another Dazzler
Final Rank	9
Fastest Section Time (Section)	0:11.71 (1200m)
Top Speed [km/h] (Section)	62.9 (1000m)
Race State	Finished



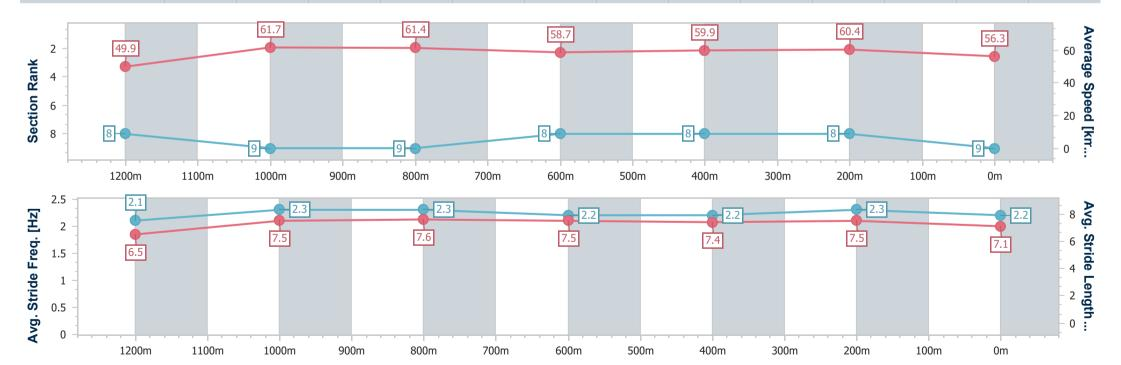
Race 4: Alex SC Geoff Drummond Memorial BM58 Hcp BENCHMARK 58 Handicap - 1400m



01 March 2024 - 19:30

Track Rating: Synthetic, Weather: Fine, Rail Position: True

Section	Overall	1200m	1000m	800m	600m	400m	200m
Section Times	1:27.07 [9] (0:14.47)	1:12.60 [8] (0:11.71)	1:00.89 [9] (0:11.73)	0:49.16 [9] (0:12.29)	0:36.87 [8] (0:12.15)	0:24.72 [8] (0:11.97)	0:12.75 [8] (0:12.75)
Average Speed [km/h]	49.9	61.7	61.4	58.7	59.9	60.4	56.3
Top Speed [km/h]	62.8	62.6	62.9	59.8	60.7	61.4	58.9
Avg. Dist. to Rail [m]	1.3	2.0	1.1	1.1	1.8	1.9	2.0
Avg. Stride Freq. [Hz]	2.1	2.3	2.3	2.2	2.2	2.3	2.2
Avg. Stride Length [m]	6.5	7.5	7.6	7.5	7.4	7.5	7.1



Report Created: Fri 1 March 2024 20:22 GMT+10

[] Ranking at each section and finish

-:--- No data available at this section

NA No data available



Page 11/11



Race 5: DALZIEL RACING Maiden Plate - 1000m





Track Rating: Synthetic, Weather: Fine, Rail Position: True

Section Field		5				Overall 0:59.11 (0:13.70)	800m 0:45.41 (0:11.00)	600m 0:34.41 (0:11.36)	400m 0:23.05 (0:11.29)	200m 0:11.76 (0:11.76)		Last 600m 0:34.41	
Rank	TAB	B Horse/Jockey	Barrier	Top Speed [km/h]	Fastest Section						Margin		Distance Travelled [m]
1	6	IRON POWER	6	69.2	0:10.78	0:59.11 [1]	0:45.19 [4]	0:34.41 [1]	0:23.05 [1]	0:11.76 [1]	0:59.11	0:34.41	
		Nikita Beriman		Overall	800m	(0:13.92)	(0:10.78)	(0:11.36)	(0:11.29)	(0:11.76)			
2	5	DAYU	7	67.4	0:11.04	0:59.33 [2]	0:44.82 [7]	0:33.78 [8]	0:22.65 [7]	0:11.57 [2]	1.3L	0:33.78	+6
		James Orman		Overall	800m	(0:14.51)	(0:11.04)	(0:11.13)	(0:11.08)	(0:11.57)			
3	2	PAPER COWBOY	9	67.8	0:11.07	1:00.42 [3]	0:46.66 [2]	0:35.59 [3]	0:24.24 [3]	0:12.62 [3]	7.6L	0:35.59	+7
		Sean Cormack		Overall	800m	(0:13.76)	(0:11.07)	(0:11.35)	(0:11.62)	(0:12.62)			
4	4	APATAT	1	67.7	0:11.15	1:00.63 [4]	0:46.93 [1]	0:35.78 [4]	0:24.45 [2]	0:12.75 [4]	8.6L	0:35.78	+0
		Justin Huxtable		Overall	800m	(0:13.70)	(0:11.15)	(0:11.33)	(0:11.70)	(0:12.75)			
5	1	PANTHER POWER	2	69.5	0:10.80	1:00.66 [5]	0:46.43 [5]	0:35.63 [5]	0:24.14 [6]	0:12.51 [6]	8.8L	0:35.63	-8
		Minonette Kennedy		Overall	800m	(0:14.23)	(0:10.80)	(0:11.49)	(0:11.63)	(0:12.51)			
6	10	SHOOT THE BOSS	8	69.2	0:10.89	1:00.89 [6]	0:46.98 [3]	0:36.09 [2]	0:24.61 [4]	0:12.80 [5]	10.1L	0:36.09	+3
		Chris Meehan		Overall	800m	(0:13.91)	(0:10.89)	(0:11.48)	(0:11.81)	(0:12.80)			
7	12	SUPERONIC	3	67.7	0:10.73	1:00.92 [7]	0:46.39 [8]	0:35.66 [6]	0:24.42 [5]	0:12.71 [7]	10.2L	0:35.66	+0
		Damien Thornton		800m	800m	(0:14.53)	(0:10.73)	(0:11.24)	(0:11.71)	(0:12.71)			
8	8	INSPIRED SHADOWS	4	69.0	0:10.85	1:01.63 [8]	0:47.19 [6]	0:36.34 [7]	0:24.86 [8]	0:12.92 [8]	14.2L	0:36.34	+5
		Micheal Hellyer		800m	800m	(0:14.44)	(0:10.85)	(0:11.48)	(0:11.94)	(0:12.92)			

Scratched: The Bigbang Theory (#3), Be Careful (#7), Richkiss (#9), Elaea (#11)

Report Created: Fri 1 March 2024 20:41 GMT+10 (Note: Timing is based on position data)

[] Ranking at each section and finish:---- No data available at this sectionNo data available

SCN Saddle cloth number
DNF Did not finish
DNT Did not track





Horse/Jockey Name Iron Power Final Rank 1 Fastest Section Time (Section) 0:10.78 (800m) Top Speed [km/h] (Section) 69.2 (Overall) Race State Finished



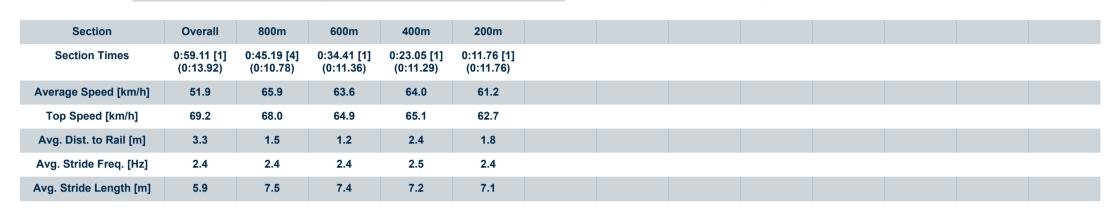
Sunshine Coast Poly Track QLD Professional

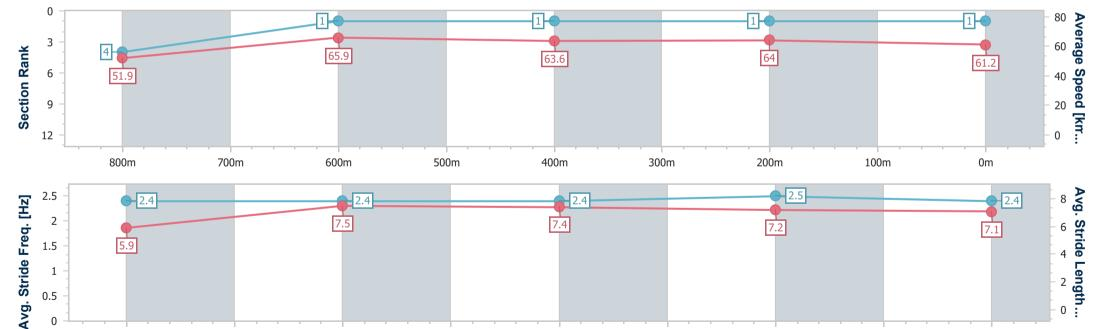
Race 5: DALZIEL RACING Maiden Plate - 1000m



01 March 2024 - 20:05

Track Rating: Synthetic, Weather: Fine, Rail Position: True





400m

300m

200m

Report Created: Fri 1 March 2024 20:41 GMT+10

700m

600m

500m

[] Ranking at each section and finish

-:--- No data available at this section

800m

NA No data available



0m



Horse/Jockey Name	Dayu
Final Rank	2
Fastest Section Time (Section)	0:11.04 (800m)
Top Speed [km/h] (Section)	67.4 (Overall)
Race State	Finished

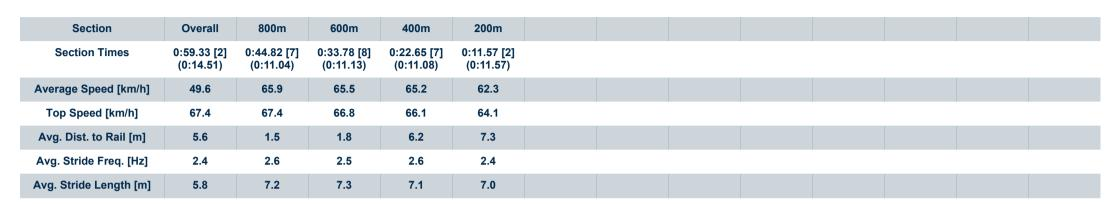


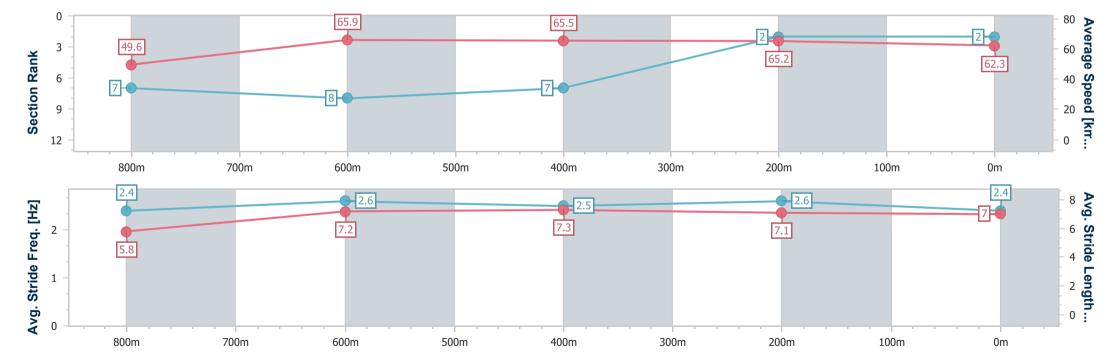
Race 5: DALZIEL RACING Maiden Plate - 1000m



01 March 2024 - 20:05

Track Rating: Synthetic, Weather: Fine, Rail Position: True





Report Created: Fri 1 March 2024 20:41 GMT+10

[] Ranking at each section and finish

-:--- No data available at this section





Horse/Jockey Name Paper Cowboy Final Rank 3 Fastest Section Time (Section) 0:11.07 (800m) Top Speed [km/h] (Section) 67.8 (Overall) Race State Finished



Sunshine Coast Poly Track QLD Professional

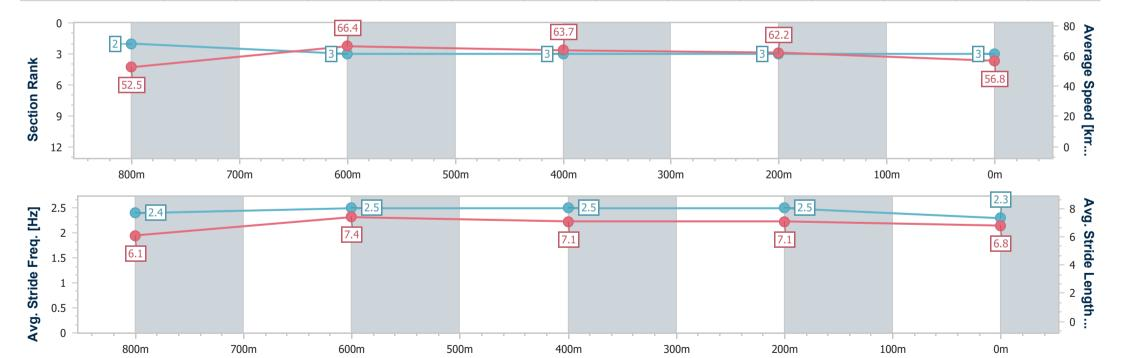
Race 5: DALZIEL RACING Maiden Plate - 1000m



01 March 2024 - 20:05

Track Rating: Synthetic, Weather: Fine, Rail Position: True

Section	Overall	800m	600m	400m	200m
Section Times	1:00.42 [3] (0:13.76)	0:46.66 [2] (0:11.07)	0:35.59 [3] (0:11.35)	0:24.24 [3] (0:11.62)	0:12.62 [3] (0:12.62)
Average Speed [km/h]	52.5	66.4	63.7	62.2	56.8
Top Speed [km/h]	67.8	67.8	65.7	62.8	60.2
Avg. Dist. to Rail [m]	6.8	2.6	1.2	2.4	2.0
Avg. Stride Freq. [Hz]	2.4	2.5	2.5	2.5	2.3
Avg. Stride Length [m]	6.1	7.4	7.1	7.1	6.8



Report Created: Fri 1 March 2024 20:41 GMT+10

[] Ranking at each section and finish

-:--- No data available at this section

NA No data available



Page 4/9



Horse/Jockey Name Apatat Final Rank 4 Fastest Section Time (Section) 0:11.15 (800m) Top Speed [km/h] (Section) 67.7 (Overall) Race State Finished



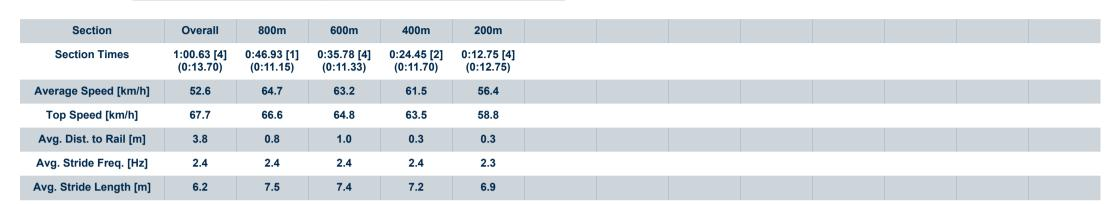
Sunshine Coast Poly Track QLD Professional

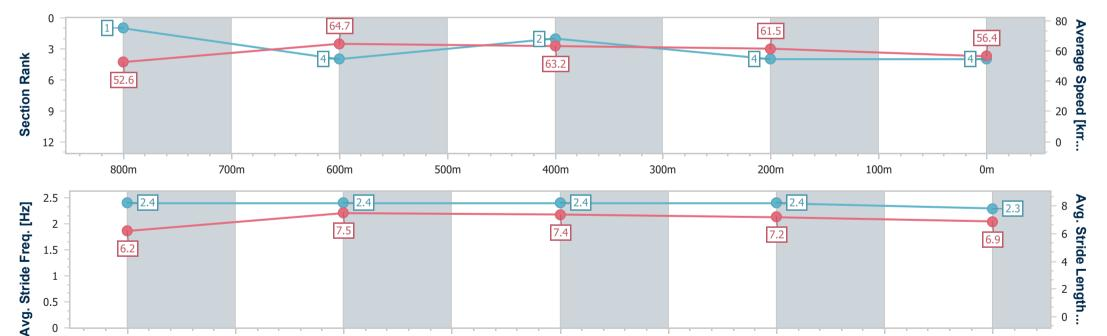
Race 5: DALZIEL RACING Maiden Plate - 1000m



01 March 2024 - 20:05

Track Rating: Synthetic, Weather: Fine, Rail Position: True





400m

300m

200m

Report Created: Fri 1 March 2024 20:41 GMT+10

700m

600m

500m

[] Ranking at each section and finish

-:--- No data available at this section

800m

NA No data available



0m



Horse/Jockey Name	Panther Power
Final Rank	5
Fastest Section Time (Section)	0:10.80 (800m)
Top Speed [km/h] (Section)	69.5 (Overall)
Race State	Finished



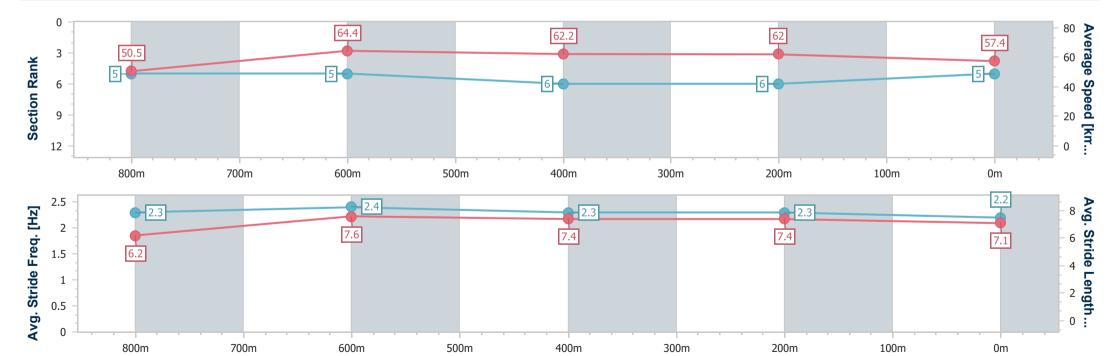
Race 5: DALZIEL RACING Maiden Plate - 1000m



01 March 2024 - 20:05

Track Rating: Synthetic, Weather: Fine, Rail Position: True

Section	Overall	800m	600m	400m	200m
Section Times	1:00.66 [5] (0:14.23)	0:46.43 [5] (0:10.80)	0:35.63 [5] (0:11.49)	0:24.14 [6] (0:11.63)	0:12.51 [6] (0:12.51)
Average Speed [km/h]	50.5	64.4	62.2	62.0	57.4
Top Speed [km/h]	69.5	68.0	63.6	63.3	59.3
Avg. Dist. to Rail [m]	6.4	4.6	0.7	0.9	2.5
Avg. Stride Freq. [Hz]	2.3	2.4	2.3	2.3	2.2
Avg. Stride Length [m]	6.2	7.6	7.4	7.4	7.1



Report Created: Fri 1 March 2024 20:41 GMT+10

[] Ranking at each section and finish

-:--- No data available at this section





Horse/Jockey Name	Shoot The Boss
Final Rank	6
Fastest Section Time (Section)	0:10.89 (800m)
Top Speed [km/h] (Section)	69.2 (Overall)
Race State	Finished



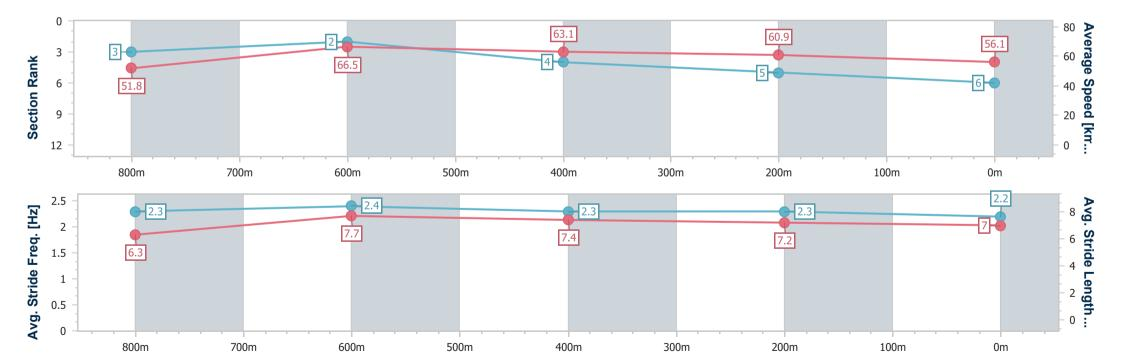
Race 5: DALZIEL RACING Maiden Plate - 1000m



01 March 2024 - 20:05

Track Rating: Synthetic, Weather: Fine, Rail Position: True

Section	Overall	800m	600m	400m	200m
Section Times	1:00.89 [6] (0:13.91)	0:46.98 [3] (0:10.89)	0:36.09 [2] (0:11.48)	0:24.61 [4] (0:11.81)	0:12.80 [5] (0:12.80)
Average Speed [km/h]	51.8	66.5	63.1	60.9	56.1
Top Speed [km/h]	69.2	68.6	64.3	62.8	58.6
Avg. Dist. to Rail [m]	5.0	0.5	1.2	1.6	2.0
Avg. Stride Freq. [Hz]	2.3	2.4	2.3	2.3	2.2
Avg. Stride Length [m]	6.3	7.7	7.4	7.2	7.0



Report Created: Fri 1 March 2024 20:41 GMT+10

[] Ranking at each section and finish

-:--- No data available at this section





Horse/Jockey Name	Superonic
Final Rank	7
Fastest Section Time (Section)	0:10.73 (800m)
Top Speed [km/h] (Section)	67.7 (800m)
Race State	Finished

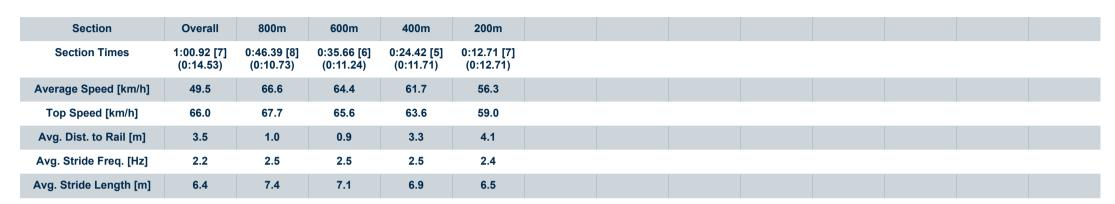


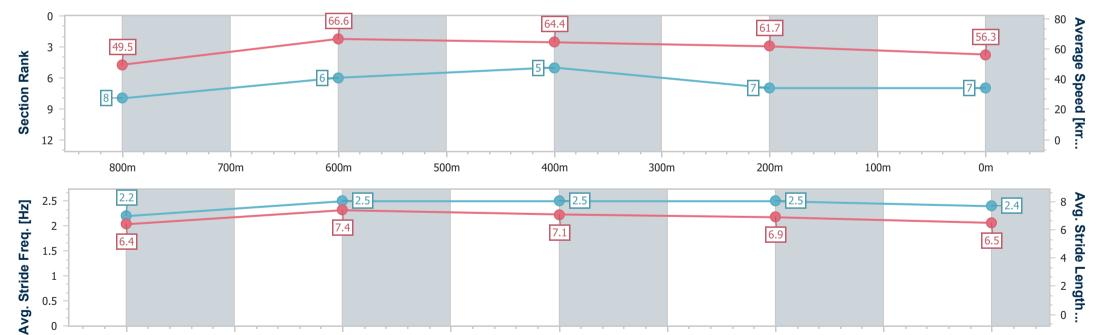
Race 5: DALZIEL RACING Maiden Plate - 1000m



01 March 2024 - 20:05

Track Rating: Synthetic, Weather: Fine, Rail Position: True





400m

300m

200m

Report Created: Fri 1 March 2024 20:41 GMT+10

700m

600m

500m

[] Ranking at each section and finish

-:--- No data available at this section

800m

NA No data available



0m



Horse/Jockey Name	Inspired Shadows
Final Rank	8
Fastest Section Time (Section)	0:10.85 (800m)
Top Speed [km/h] (Section)	69.0 (800m)
Race State	Finished



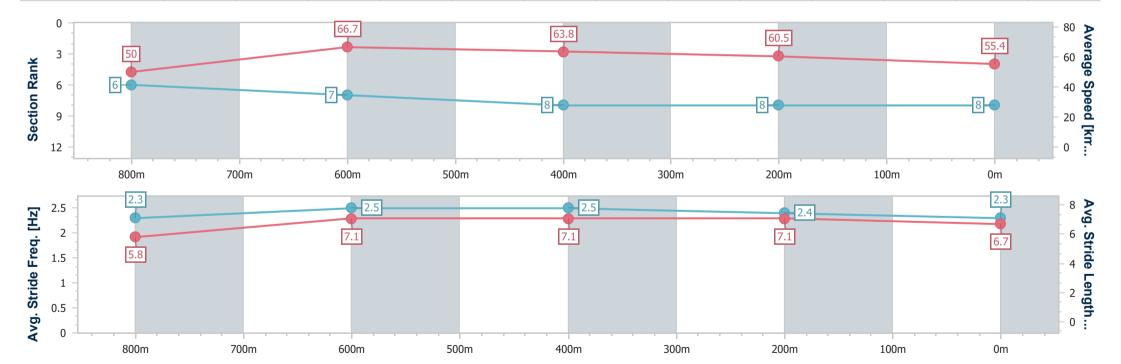
Race 5: DALZIEL RACING Maiden Plate - 1000m



01 March 2024 - 20:05

Track Rating: Synthetic, Weather: Fine, Rail Position: True

Section	Overall	800m	600m	400m	200m
Section Times	1:01.63 [8] (0:14.44)	0:47.19 [6] (0:10.85)	0:36.34 [7] (0:11.48)	0:24.86 [8] (0:11.94)	0:12.92 [8] (0:12.92)
Average Speed [km/h]	50.0	66.7	63.8	60.5	55.4
Top Speed [km/h]	68.5	69.0	65.2	61.6	58.4
Avg. Dist. to Rail [m]	2.8	1.2	2.2	4.5	6.0
Avg. Stride Freq. [Hz]	2.3	2.5	2.5	2.4	2.3
Avg. Stride Length [m]	5.8	7.1	7.1	7.1	6.7



Report Created: Fri 1 March 2024 20:41 GMT+10

[] Ranking at each section and finish

-:--- No data available at this section





Race 6: IN CURTAINS & BLINDS Class 1 Handicap - 1000m



01 March 2024 - 20:32

Track Rating: Synthetic, Weather: Fine, Rail Position: True

Section Field		5				Overall 0:59.39 (0:13.58)	800m 0:45.81 (0:11.21)	600m 0:34.60 (0:11.22)	400m 0:23.38 (0:11.37)	200m 0:12.01 (0:12.01)		Last 600m 0:34.60	
Rank	TAB	3 Horse/Jockey	Barrier	Top Speed [km/h]	Fastest Section						Margin		Distance Travelled [m]
1	7	READY TO TORQUE	5	68.0	0:11.21	0:59.39 [1]	0:45.81 [1]	0:34.60 [1]	0:23.38 [1]	0:12.01 [1]	0:59.39	0:34.60	
		Robbie Dolan		Overall	800m	(0:13.58)	(0:11.21)	(0:11.22)	(0:11.37)	(0:12.01)			
2	2	CHASETON	7	67.6	0:10.92	0:59.61 [2]	0:45.65 [5]	0:34.73 [2]	0:23.43 [2]	0:12.00 [3]	1.3L	0:34.73	+1
		Jim Byrne		800m	800m	(0:13.96)	(0:10.92)	(0:11.30)	(0:11.43)	(0:12.00)			
3	3	VANCOUVER QUEEN	3	67.2	0:11.16	0:59.66 [3]	0:45.79 [3]	0:34.63 [4]	0:23.39 [3]	0:12.15 [2]	1.5L	0:34.63	-3
		Justin Huxtable		Overall	800m	(0:13.87)	(0:11.16)	(0:11.24)	(0:11.24)	(0:12.15)			
4	11	TANTRUMS	11	67.0	0:11.14	1:00.10 [4]	0:46.30 [2]	0:35.16 [3]	0:23.79 [4]	0:12.41 [4]	4L	0:35.16	+5
		Dale Smith		Overall	800m	(0:13.80)	(0:11.14)	(0:11.37)	(0:11.38)	(0:12.41)			
5	10	CRUISING BILL	1	65.9	0:11.23	1:00.27 [5]	0:46.12 [6]	0:34.82 [7]	0:23.47 [7]	0:12.24 [6]	4.8L	0:34.82	-1
		Melea Castle		400m	400m	(0:14.15)	(0:11.30)	(0:11.35)	(0:11.23)	(0:12.24)			
6	8	CURRY LEGEND	6	66.7	0:11.26	1:00.82 [6]	0:46.93 [4]	0:35.67 [6]	0:24.35 [5]	0:12.79 [5]	7.8L	0:35.67	+2
		Jake Bayliss		Overall	800m	(0:13.89)	(0:11.26)	(0:11.32)	(0:11.56)	(0:12.79)			
7	4	WHAT'S UP HONEY	8	68.4	0:10.86	1:00.90 [7]	0:46.65 [7]	0:35.79 [5]	0:24.39 [6]	0:12.73 [7]	8.1L	0:35.79	+3
		Nikita Beriman		Overall	800m	(0:14.25)	(0:10.86)	(0:11.40)	(0:11.66)	(0:12.73)			

Scratched: Bonded Affair (#1), Just Looking (#5), Marleedoone (#6), On The Target (#9), You Ess Ess Are (#12)

Report Created: Fri 1 March 2024 21:05 GMT+10 (Note: Timing is based on position data)

Ranking at each section and finish

[] Ranking at each section and finis .:-.- No data available at this section

No data available

NA

SCN Saddle cloth number
DNF Did not finish
DNT Did not track





Horse/Jockey Name	Ready To Torque
Final Rank	1
Fastest Section Time (Section)	0:11.21 (800m)
Top Speed [km/h] (Section)	68.0 (Overall)
Race State	Finished

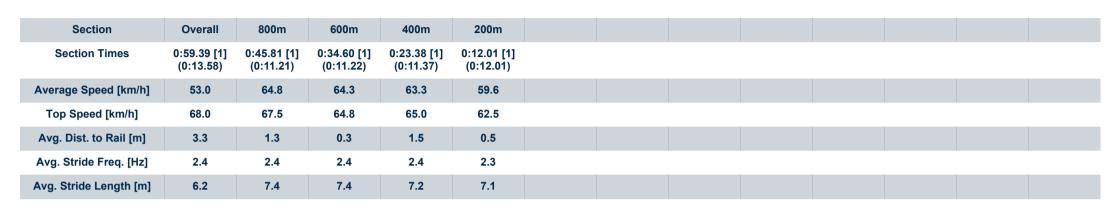


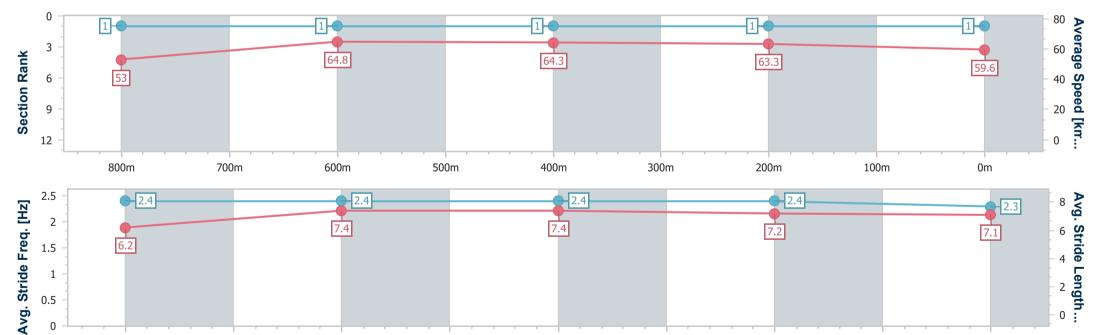
Race 6: IN CURTAINS & BLINDS Class 1 Handicap - 1000m



01 March 2024 - 20:32

Track Rating: Synthetic, Weather: Fine, Rail Position: True





400m

300m

200m

Report Created: Fri 1 March 2024 21:05 GMT+10

700m

600m

500m

[] Ranking at each section and finish

-:--- No data available at this section

800m

NA No data available



0m



Horse/Jockey Name	Chaseton
Final Rank	2
Fastest Section Time (Section)	0:10.92 (800m)
Top Speed [km/h] (Section)	67.6 (800m)
Race State	Finished

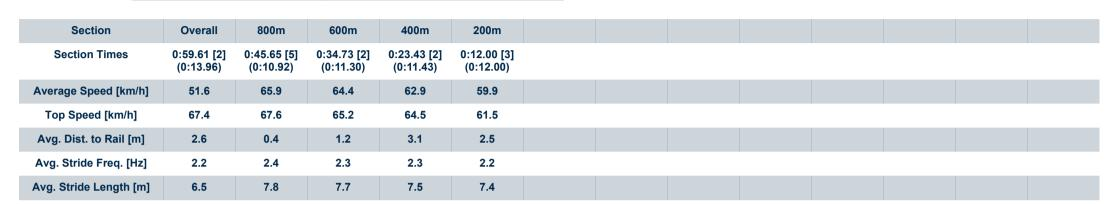


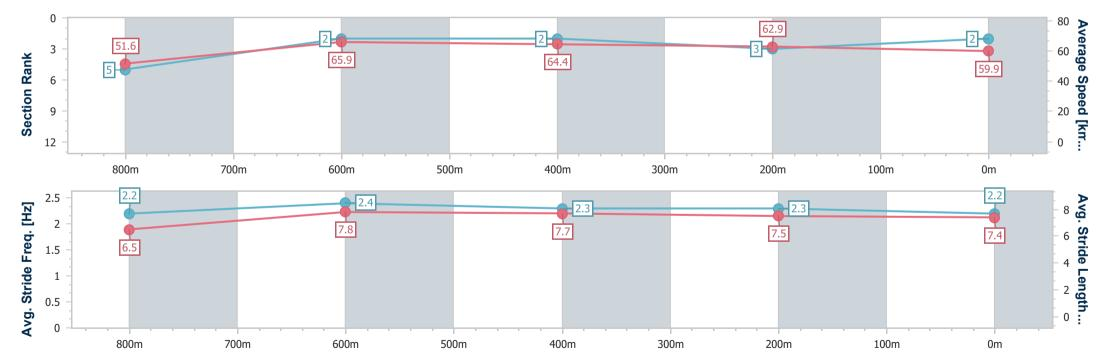
Race 6: IN CURTAINS & BLINDS Class 1 Handicap - 1000m



01 March 2024 - 20:32

Track Rating: Synthetic, Weather: Fine, Rail Position: True





Report Created: Fri 1 March 2024 21:05 GMT+10

[] Ranking at each section and finish

-:--.- No data available at this section





Horse/Jockey Name	Vancouver Queen
Final Rank	3
Fastest Section Time (Section)	0:11.16 (800m)
Top Speed [km/h] (Section)	67.2 (Overall)
Race State	Finished

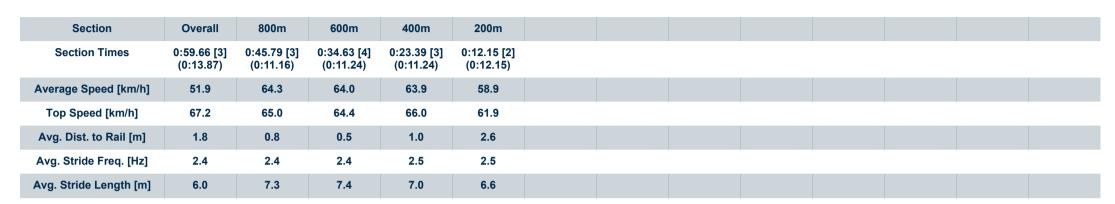


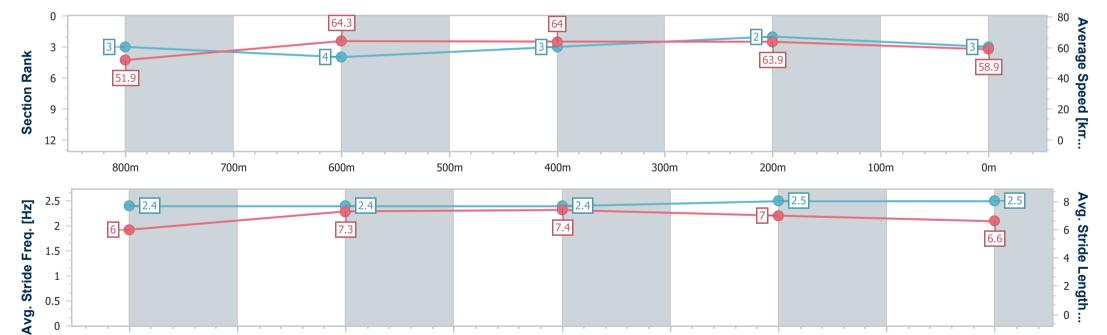
Race 6: IN CURTAINS & BLINDS Class 1 Handicap - 1000m



01 March 2024 - 20:32

Track Rating: Synthetic, Weather: Fine, Rail Position: True





400m

300m

200m

Report Created: Fri 1 March 2024 21:05 GMT+10

700m

600m

500m

800m

[] Ranking at each section and finish

-:--.- No data available at this section

NA No data available



0m



Horse/Jockey Name	Tantrums
Final Rank	4
Fastest Section Time (Section)	0:11.14 (800m)
Top Speed [km/h] (Section)	67.0 (Overall)
Pace State	Finished

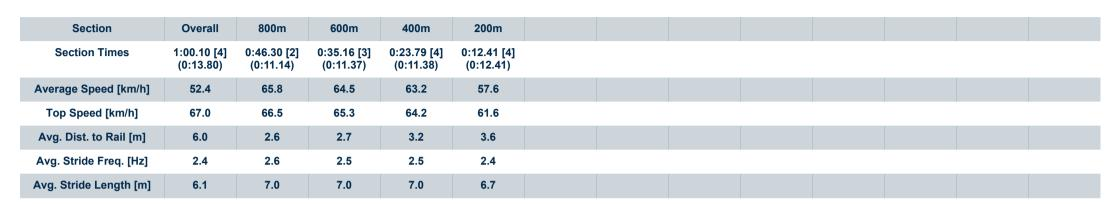


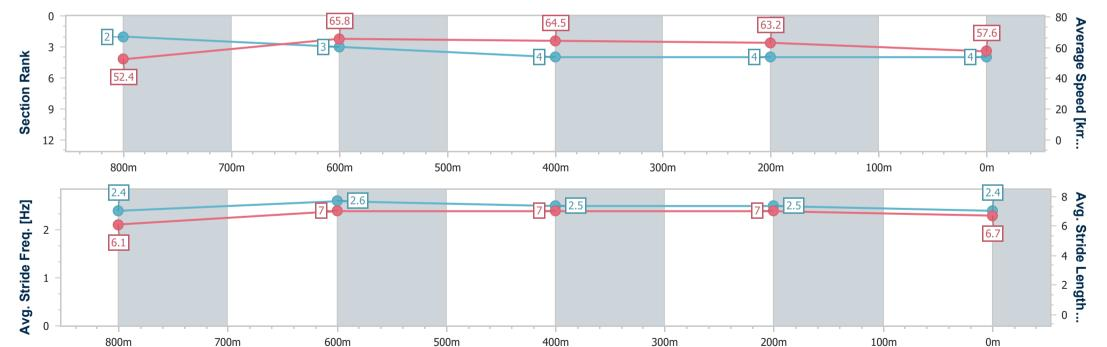
Race 6: IN CURTAINS & BLINDS Class 1 Handicap - 1000m



01 March 2024 - 20:32

Track Rating: Synthetic, Weather: Fine, Rail Position: True





Report Created: Fri 1 March 2024 21:05 GMT+10

[] Ranking at each section and finish

-:--- No data available at this section





Horse/Jockey Name	Cruising Bill
Final Rank	5
Fastest Section Time (Section)	0:11.23 (400m)
Top Speed [km/h] (Section)	65.9 (400m)
Race State	Finished

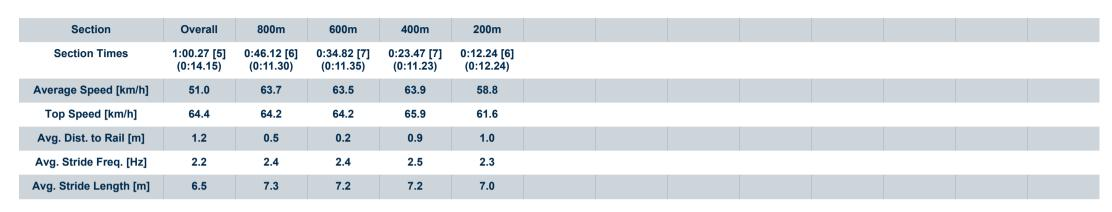


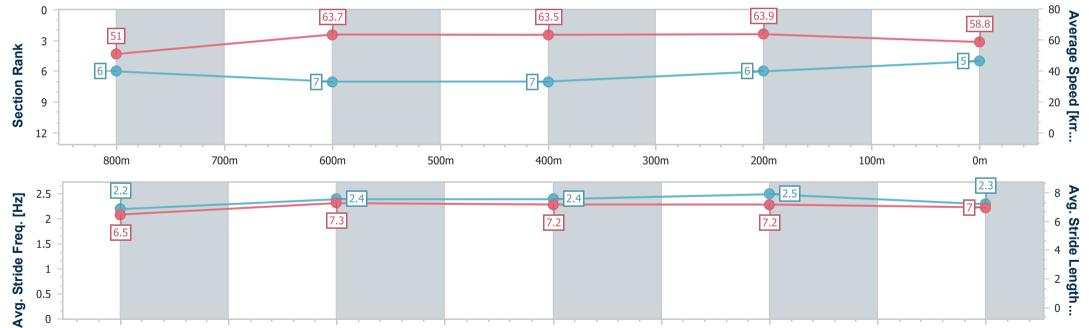
Race 6: IN CURTAINS & BLINDS Class 1 Handicap - 1000m



01 March 2024 - 20:32

Track Rating: Synthetic, Weather: Fine, Rail Position: True





400m

300m

200m

Report Created: Fri 1 March 2024 21:05 GMT+10

700m

600m

500m

[] Ranking at each section and finish

-:--.- No data available at this section

800m

NA No data available



0m



Horse/Jockey Name	Curry Legend
Final Rank	6
Fastest Section Time (Section)	0:11.26 (800m)
Top Speed [km/h] (Section)	66.7 (Overall)
Race State	Finished

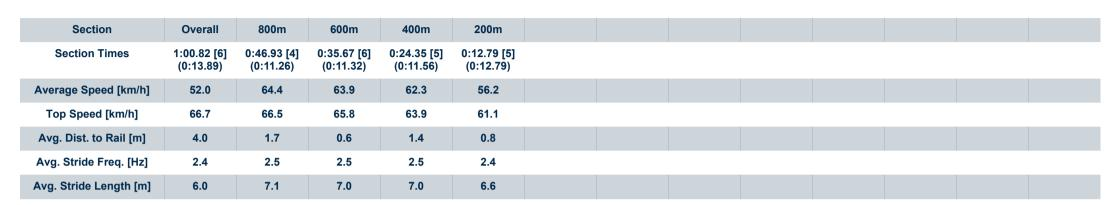


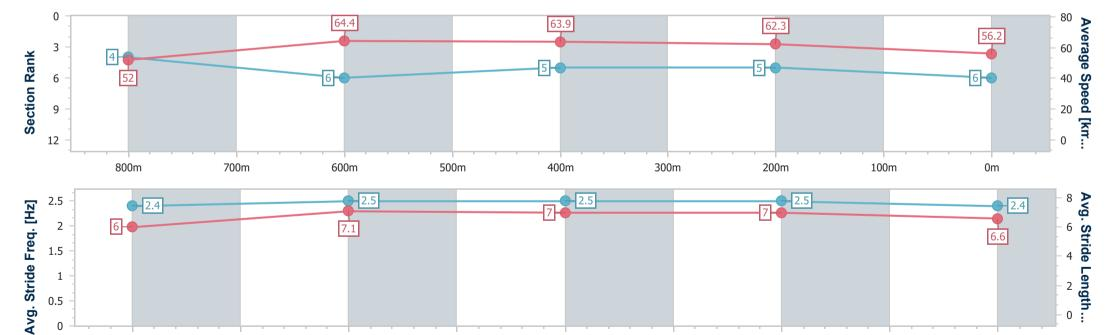
Race 6: IN CURTAINS & BLINDS Class 1 Handicap - 1000m



01 March 2024 - 20:32

Track Rating: Synthetic, Weather: Fine, Rail Position: True





400m

300m

200m

Report Created: Fri 1 March 2024 21:05 GMT+10

700m

600m

500m

[] Ranking at each section and finish

-:--- No data available at this section

No data available

NA

800m



0m



Horse/Jockey Name	What's Up Honey
Final Rank	7
Fastest Section Time (Section)	0:10.86 (800m)
Top Speed [km/h] (Section)	68.4 (Overall)
Race State	Finished

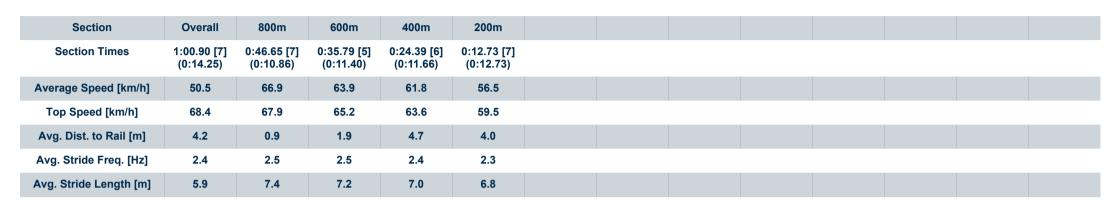


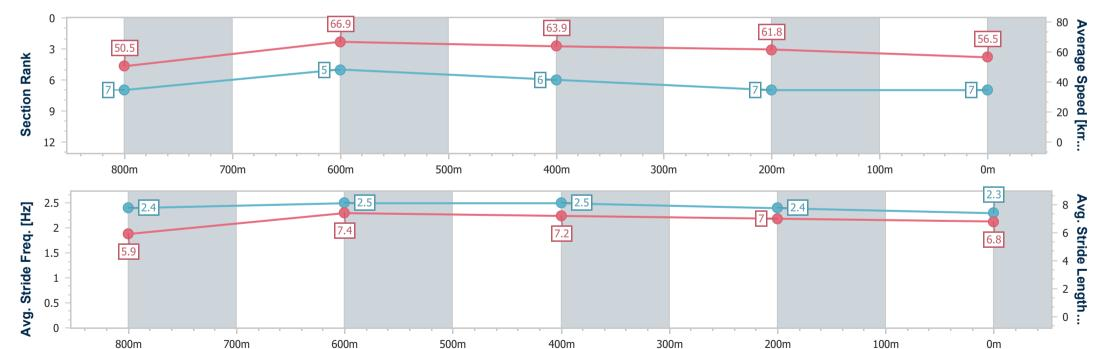
Race 6: IN CURTAINS & BLINDS Class 1 Handicap - 1000m



01 March 2024 - 20:32

Track Rating: Synthetic, Weather: Fine, Rail Position: True





Report Created: Fri 1 March 2024 21:05 GMT+10

[] Ranking at each section and finish

-:--- No data available at this section

NA No data available



Page 8/8



Race 7: CREATIVE STONE Class 3 Handicap - 1000m

01 March 2024 - 21:00



Track Rating: Synthetic, Weather: Fine, Rail Position: True

Section Field		5				Overall 0:58.61 (0:13.62)	800m 0:44.99 (0:11.08)	600m 0:33.91 (0:11.30)	400m 0:22.61 (0:11.01)	200m 0:11.60 (0:11.60)		Last 600m 0:33.91	
Rank	TAB	B Horse/Jockey	Barrier	Top Speed [km/h]	Fastest Section						Margin	т	Distance ravelled [m]
1	2	MINKS STAR	3	67.8	0:11.01	0:58.61 [1]	0:44.89 [2]	0:33.82 [2]	0:22.61 [1]	0:11.60 [1]	0:58.61	0:33.82	
		Michael Rodd		Overall	400m	(0:13.72)	(0:11.07)	(0:11.21)	(0:11.01)	(0:11.60)			
2	4	HEARTONI	1	67.2	0:11.05	0:58.75 [2]	0:45.13 [1]	0:34.05 [1]	0:22.74 [2]	0:11.69 [2]	0.8L	0:34.05	+0
		James Orman		800m	400m	(0:13.62)	(0:11.08)	(0:11.31)	(0:11.05)	(0:11.69)			
3	1	DIVINE OKAY	2	68.1	0:10.97	0:58.88 [3]	0:45.04 [3]	0:34.07 [3]	0:22.78 [3]	0:11.70 [3]	1.3L	0:34.07	-2
		Robbie Dolan		Overall	800m	(0:13.84)	(0:10.97)	(0:11.29)	(0:11.08)	(0:11.70)			
4	6	CITY CHICK	4	66.8	0:11.14	0:59.08 [4]	0:45.17 [4]	0:34.03 [4]	0:22.87 [4]	0:11.72 [4]	2.3L	0:34.03	+1
		Nikita Beriman		Overall	800m	(0:13.91)	(0:11.14)	(0:11.16)	(0:11.15)	(0:11.72)			

Scratched: Boston City (#3), Tow The Line (#5), Rising Spirit (#7), Reactor (#8)







Horse/Jockey Name Minks Star **Final Rank** Fastest Section Time (Section) 0:11.01 (400m) Top Speed [km/h] (Section) 67.8 (Overall) **Race State** Finished



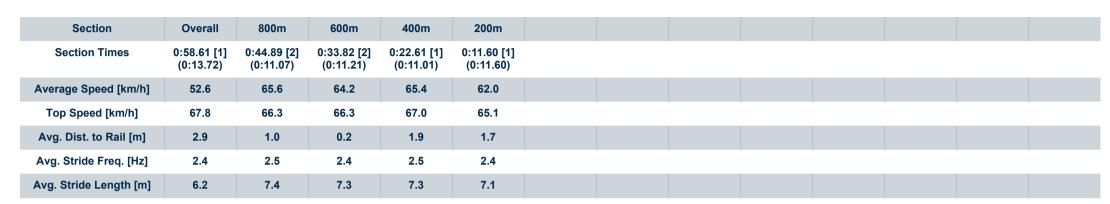
Sunshine Coast Poly Track QLD Professional

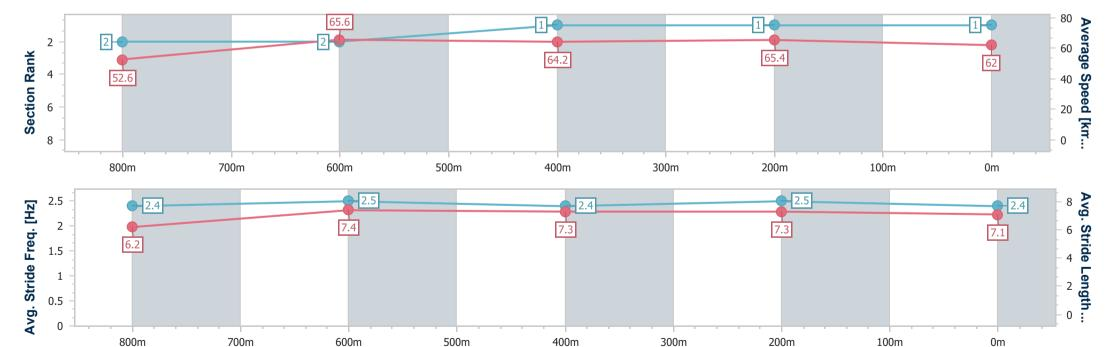
Race 7: CREATIVE STONE Class 3 Handicap - 1000m



01 March 2024 - 21:00

Track Rating: Synthetic, Weather: Fine, Rail Position: True





Report Created: Fri 1 March 2024 21:17 GMT+10

[] Ranking at each section and finish

No data available at this section -:----No data available

NA





Horse/Jockey Name	Heartoni
Final Rank	2
Fastest Section Time (Section)	0:11.05 (400m)
Top Speed [km/h] (Section)	67.2 (800m)
Race State	Finished

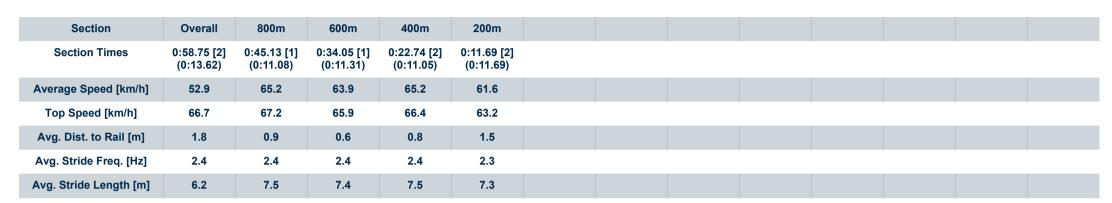


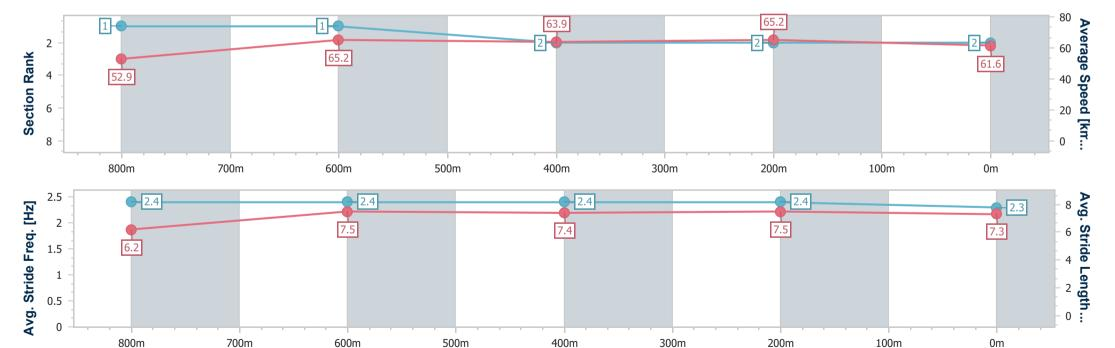
Race 7: CREATIVE STONE Class 3 Handicap - 1000m



01 March 2024 - 21:00

Track Rating: Synthetic, Weather: Fine, Rail Position: True





Report Created: Fri 1 March 2024 21:17 GMT+10

[] Ranking at each section and finish

No data available at this section

-:----





Horse/Jockey Name Divine Okay Final Rank Fastest Section Time (Section) Top Speed [km/h] (Section) Race State Divine Okay 6:10.97 (800m) Finished



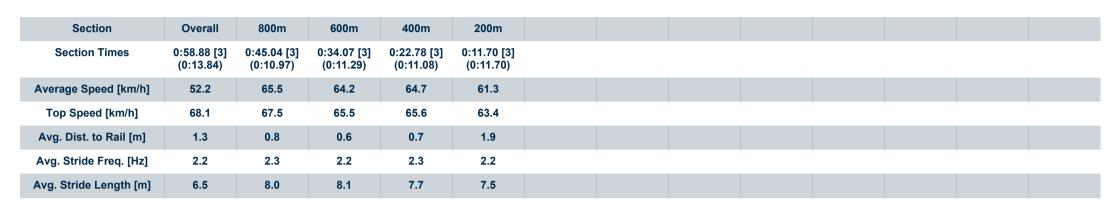
Sunshine Coast Poly Track QLD Professional

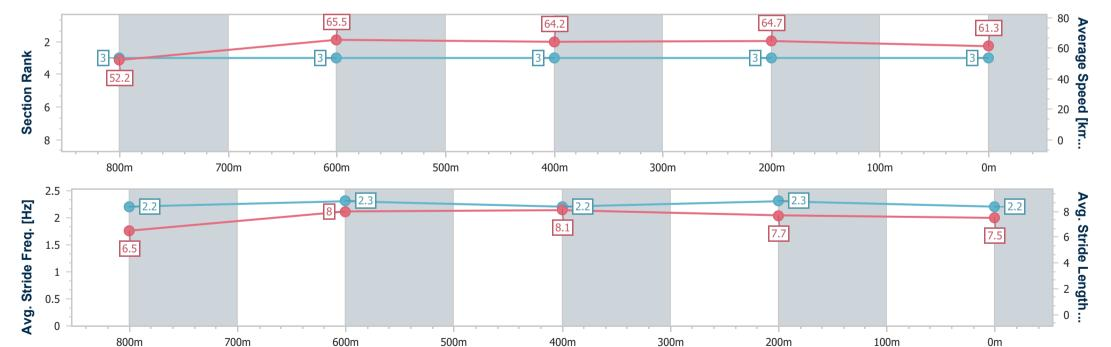
Race 7: CREATIVE STONE Class 3 Handicap - 1000m



01 March 2024 - 21:00

Track Rating: Synthetic, Weather: Fine, Rail Position: True





Report Created: Fri 1 March 2024 21:17 GMT+10

[] Ranking at each section and finish

-:--.- No data available at this section NA No data available





Horse/Jockey Name City Chick Final Rank 4 Fastest Section Time (Section) 0:11.14 (800m) Top Speed [km/h] (Section) 66.8 (Overall)

Finished



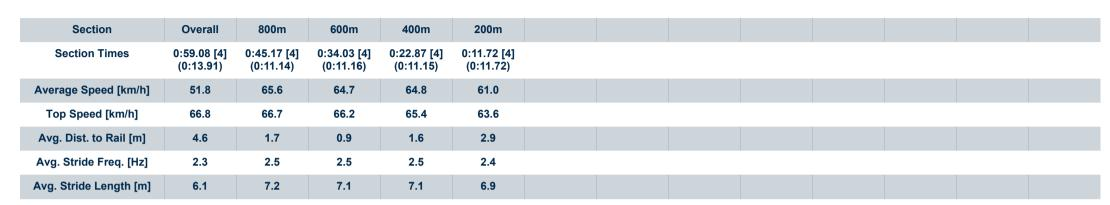
Sunshine Coast Poly Track QLD Professional

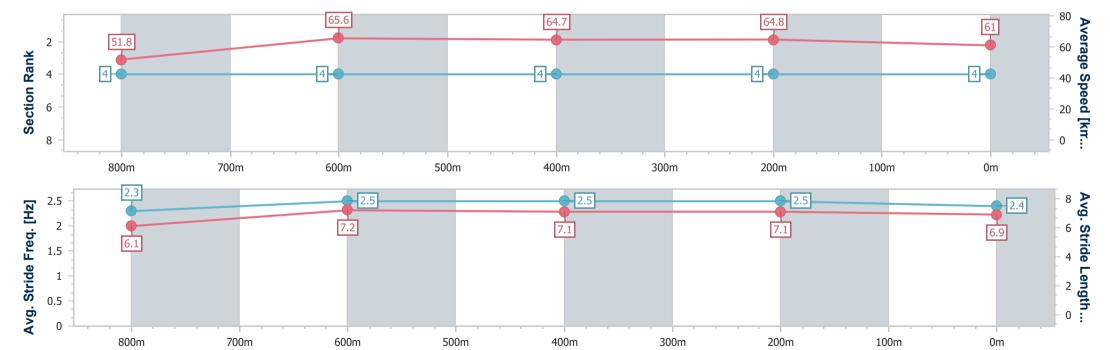
Race 7: CREATIVE STONE Class 3 Handicap - 1000m



01 March 2024 - 21:00

Track Rating: Synthetic, Weather: Fine, Rail Position: True





Report Created: Fri 1 March 2024 21:17 GMT+10

[] Ranking at each section and finish

-:--- No data available at this section

