

Race 1: STRADBROKE SEASON ON SALE NOW QTIS Two-Year-Old

Maiden Handicap - 1110m 06 March 2024 - 12:30



Track Rating: Soft 5, Weather: Fine, Rail Position: +9m

Section Field		:				Overall 1:06.00 (0:08.48)	1000m 0:57.52 (0:10.72)	800m 0:46.80 (0:11.32)	600m 0:35.48 (0:12.11)	400m 0:23.37 (0:11.52)	200m 0:11.85 (0:11.85)		Last 600m 0:35.48	
Rank	TAB	Horse/Jockey	Barrier	Top Speed [km/h]	Fastest Section							Margin		Distance Travelled [m]
1	9	ZOUNA	9	66.7	0:08.70	1:06.00 [1]	0:57.30 [6]	0:46.32 [5]	0:35.11 [5]	0:23.06 [5]	0:11.85 [1]	1:06.00	0:35.11	
		Adin Thompson		1000m	Overall	(0:08.70)	(0:10.98)	(0:11.21)	(0:12.05)	(0:11.21)	(0:11.85)			
2	8	ZELEZNY	8	67.2	0:08.63	1:06.42 [2]	0:57.79 [5]	0:46.71 [6]	0:35.37 [6]	0:23.33 [6]	0:11.84 [3]	0.42L	0:35.37	-1
		Angela Jones		1000m	Overall	(0:08.63)	(0:11.08)	(0:11.34)	(0:12.04)	(0:11.49)	(0:11.84)			
3	13	HEAD CASE	13	68.2	0:08.58	1:06.43 [3]	0:57.85 [2]	0:46.96 [3]	0:35.57 [4]	0:23.64 [3]	0:12.16 [2]	0.01L	0:35.57	+1
		Matthew McGuren		1000m	Overall	(0:08.58)	(0:10.89)	(0:11.39)	(0:11.93)	(0:11.48)	(0:12.16)			
4	10	JEMOMA ALPILAGE	10	66.3	0:09.26	1:06.55 [4]	0:57.29 [12]	0:46.12 [12]	0:34.79 [11]	0:22.99 [11]	0:11.74 [9]	0.12L	0:34.79	+3
		Taylor Marshall		1000m	Overall	(0:09.26)	(0:11.17)	(0:11.33)	(0:11.80)	(0:11.25)	(0:11.74)			
5	6	KENDYACATCHME	6	66.8	0:09.26	1:06.58 [5]	0:57.32 [11]	0:46.31 [11]	0:35.05 [9]	0:23.33 [9]	0:11.98 [5]	0.03L	0:35.05	-1
		Robbie Dolan		1000m	Overall	(0:09.26)	(0:11.01)	(0:11.26)	(0:11.72)	(0:11.35)	(0:11.98)			
6	11	BLUE EYE DAME	11	67.3	0:08.59	1:06.99 [6]	0:58.40 [4]	0:47.49 [4]	0:36.14 [3]	0:24.13 [4]	0:12.20 [8]	0.41L	0:36.14	-1
		James Orman		1000m	Overall	(0:08.59)	(0:10.91)	(0:11.35)	(0:12.01)	(0:11.93)	(0:12.20)			
7	4	I'M HEROIC	4	66.5	0:08.96	1:07.22 [7]	0:58.26 [9]	0:47.16 [8]	0:35.88 [8]	0:23.99 [8]	0:12.46 [7]	0.23L	0:35.88	+0
		Kyle Wilson-Taylor		1000m	Overall	(0:08.96)	(0:11.10)	(0:11.28)	(0:11.89)	(0:11.53)	(0:12.46)			
8	15	CHERRY LIPS	15	66.4	0:09.09	1:07.53 [8]	0:58.44 [10]	0:47.35 [9]	0:35.96 [10]	0:24.06 [10]	0:12.24 [11]	0.31L	0:35.96	+4
		Bailey Wheeler		1000m	Overall	(0:09.09)	(0:11.09)	(0:11.39)	(0:11.90)	(0:11.82)	(0:12.24)			
9	16	DON'TLEAVEMENOW	16	65.2	0:08.94	1:07.92 [9]	0:58.98 [8]	0:47.68 [10]	0:35.97 [12]	0:24.27 [12]	0:12.62 [12]	0.39L	0:35.97	+5
		Mark Du Plessis		600m	Overall	(0:08.94)	(0:11.30)	(0:11.71)	(0:11.70)	(0:11.65)	(0:12.62)			
10	7	PRIDE OF SAVABELLA	7	66.4	0:08.80	1:07.94 [10]	0:59.14 [7]	0:48.08 [7]	0:36.83 [7]	0:24.76 [7]	0:12.93 [10]	0.02L	0:36.83	+6
		Jim Byrne		1000m	Overall	(0:08.80)	(0:11.06)	(0:11.25)	(0:12.07)	(0:11.83)	(0:12.93)			

Scratched: Under The Shadow (#18), Pumicestone Road (#14), Alpha Bravo (#1), Cosmo Centaurus (#3), Barnacus (#2), Just Cliffy (#5)

Report Created: Wed 6 March 2024 13:47 GMT+10 (Note: Timing is based on position data)

[] Ranking at each section and finish .:-..- No data available at this section

No data available

NA

SCN Saddle cloth number

DNF Did not finish
DNT Did not track





Race 1: STRADBROKE SEASON ON SALE NOW QTIS Two-Year-Old Maiden Handicap - 1110m

06 March 2024 - 12:30



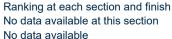
Track Rating: Soft 5, Weather: Fine, Rail Position: +9m

Section Field		5				Overall 1:06.00 (0:08.48)	1000m 0:57.52 (0:10.72)	800m 0:46.80 (0:11.32)	600m 0:35.48 (0:12.11)	400m 0:23.37 (0:11.52)	200m 0:11.85 (0:11.85)		Last 600m 0:35.48	
Rank	TAB	3 Horse/Jockey	Barrier	Top Speed [km/h]	Fastest Section							Margin		Distance Travelled [m]
11	17	ROCKRATA	17	68.6	0:08.58	1:07.97 [11]	0:59.39 [3]	0:48.61 [2]	0:37.18 [2]	0:25.23 [2]	0:13.36 [6]	0.03L	0:37.18	+3
		Samantha Collett		1000m	Overall	(0:08.58)	(0:10.78)	(0:11.43)	(0:11.95)	(0:11.87)	(0:13.36)			
12	12	SANDY GRIP	12	68.7	0:08.48	1:08.44 [12]	0:59.96 [1]	0:49.24 [1]	0:37.92 [1]	0:25.81 [1]	0:13.84 [4]	0.47L	0:37.92	+0
		Ryan Maloney		1000m	Overall	(0:08.48)	(0:10.72)	(0:11.32)	(0:12.11)	(0:11.97)	(0:13.84)			

Scratched: Under The Shadow (#18), Pumicestone Road (#14), Alpha Bravo (#1), Cosmo Centaurus (#3), Barnacus (#2), Just Cliffy (#5)







SCN Saddle cloth number
DNF Did not finish
DNT Did not track





Horse/Jockey Name	Zouna
Final Rank	1
Fastest Section Time (Section)	0:08.70 (Overall)
Top Speed [km/h] (Section)	66.7 (1000m)
Pace State	Finished



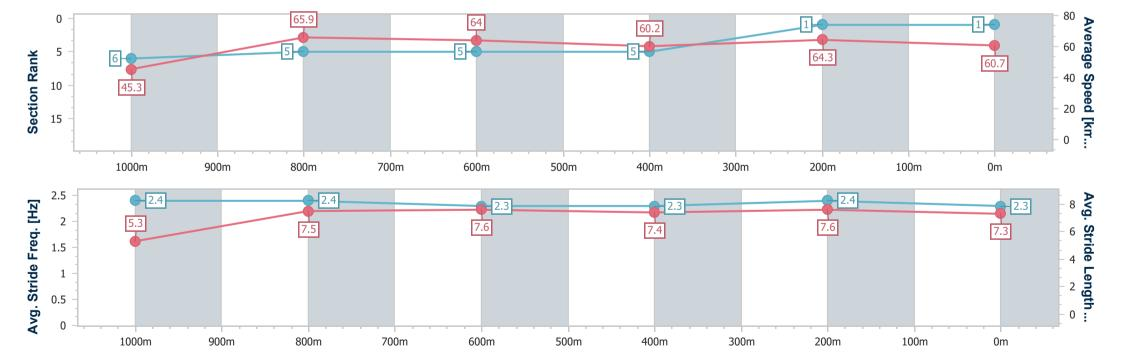
Race 1: STRADBROKE SEASON ON SALE NOW QTIS Two-Year -Old Maiden Handicap - 1110m

06 March 2024 - 12:30



Track Rating: Soft 5, Weather: Fine, Rail Position: +9m

Section	Overall	1000m	800m	600m	400m	200m				
Section Times	1:06.00 [1] (0:08.70)	0:57.30 [6] (0:10.98)	0:46.32 [5] (0:11.21)	0:35.11 [5] (0:12.05)	0:23.06 [5] (0:11.21)	0:11.85 [1] (0:11.85)				
Average Speed [km/h]	45.3	65.9	64.0	60.2	64.3	60.7				
Top Speed [km/h]	66.3	66.7	65.9	61.9	66.3	64.7				
Avg. Dist. to Rail [m]	5.5	1.7	0.6	1.1	1.6	2.4				
Avg. Stride Freq. [Hz]	2.4	2.4	2.3	2.3	2.4	2.3				
Avg. Stride Length [m]	5.3	7.5	7.6	7.4	7.6	7.3				



Report Created: Wed 6 March 2024 13:47 GMT+10

[] Ranking at each section and finish

-:--- No data available at this section





Horse/Jockey Name Zelezny Final Rank 2 Fastest Section Time (Section) Top Speed [km/h] (Section) Race State Zelezny 6:08.63 (Overall) 67.2 (1000m) Finished



Doomben QLD Professional

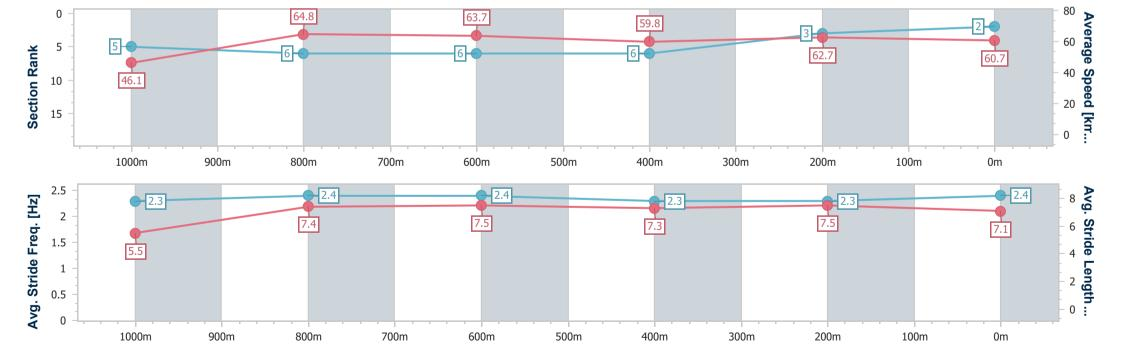
Race 1: STRADBROKE SEASON ON SALE NOW QTIS Two-Year -Old Maiden Handicap - 1110m

06 March 2024 - 12:30

BRISBANE RACING CLUB

Track Rating: Soft 5, Weather: Fine, Rail Position: +9m

Section	Overall	1000m	800m	600m	400m	200m				
Section Times	1:06.42 [2] (0:08.63)	0:57.79 [5] (0:11.08)	0:46.71 [6] (0:11.34)	0:35.37 [6] (0:12.04)	0:23.33 [6] (0:11.49)	0:11.84 [3] (0:11.84)				
Average Speed [km/h]	46.1	64.8	63.7	59.8	62.7	60.7				
Top Speed [km/h]	64.7	67.2	65.2	61.2	64.1	64.2				
Avg. Dist. to Rail [m]	3.2	1.2	0.5	0.7	1.7	4.3				
Avg. Stride Freq. [Hz]	2.3	2.4	2.4	2.3	2.3	2.4				
Avg. Stride Length [m]	5.5	7.4	7.5	7.3	7.5	7.1				



Report Created: Wed 6 March 2024 13:47 GMT+10

[] Ranking at each section and finish

-:--- No data available at this section

NA No data available



Page 4/14



Horse/Jockey Name	Head Case
Final Rank	3
Fastest Section Time (Section)	0:08.58 (Overall)
Top Speed [km/h] (Section)	68.2 (1000m)
Race State	Finished



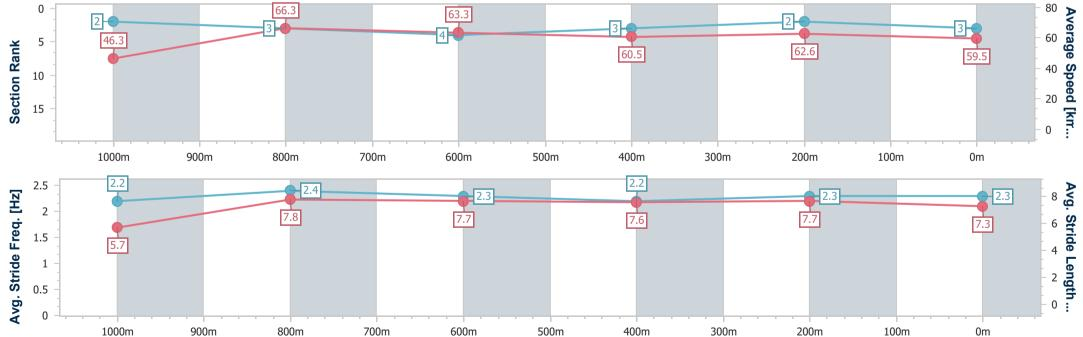
Race 1: STRADBROKE SEASON ON SALE NOW QTIS Two-Year -Old Maiden Handicap - 1110m

06 March 2024 - 12:30

Track Rating: Soft 5, Weather: Fine, Rail Position: +9m



Section	Overall	1000m	800m	600m	400m	200m			
Section Times	1:06.43 [3] (0:08.58)	0:57.85 [2] (0:10.89)	0:46.96 [3] (0:11.39)	0:35.57 [4] (0:11.93)	0:23.64 [3] (0:11.48)	0:12.16 [2] (0:12.16)			
Average Speed [km/h]	46.3	66.3	63.3	60.5	62.6	59.5			
Top Speed [km/h]	66.2	68.2	65.8	62.6	63.7	62.7			
Avg. Dist. to Rail [m]	0.6	1.3	0.9	0.4	1.1	1.5			
Avg. Stride Freq. [Hz]	2.2	2.4	2.3	2.2	2.3	2.3			
Avg. Stride Length [m]	5.7	7.8	7.7	7.6	7.7	7.3			



Report Created: Wed 6 March 2024 13:47 GMT+10

[] Ranking at each section and finish

-:--- No data available at this section





Horse/Jockey Name	Jemoma Alpilage
Final Rank	4
Fastest Section Time (Section)	0:09.26 (Overall)
Top Speed [km/h] (Section)	66.3 (1000m)
Pace State	Finished



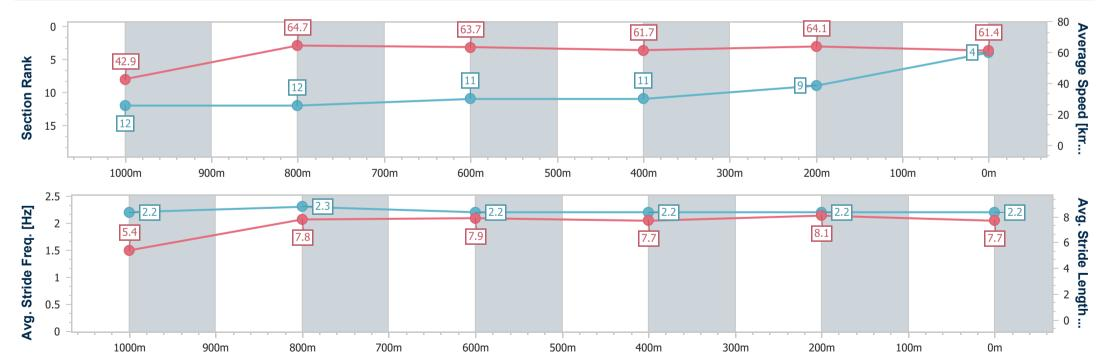
Race 1: STRADBROKE SEASON ON SALE NOW QTIS Two-Year -Old Maiden Handicap - 1110m

06 March 2024 - 12:30

BRISBANE RACING CLUB

Track Rating: Soft 5, Weather: Fine, Rail Position: +9m

Section	Overall	1000m	800m	600m	400m	200m			
Section Times	1:06.55 [4] (0:09.26)	0:57.29 [12] (0:11.17)	0:46.12 [12] (0:11.33)	0:34.79 [11] (0:11.80)	0:22.99 [11] (0:11.25)	0:11.74 [9] (0:11.74)			
Average Speed [km/h]	42.9	64.7	63.7	61.7	64.1	61.4			
Top Speed [km/h]	60.5	66.3	64.8	64.3	65.7	64.1			
Avg. Dist. to Rail [m]	10.1	2.3	1.2	2.0	2.3	7.2			
Avg. Stride Freq. [Hz]	2.2	2.3	2.2	2.2	2.2	2.2			
Avg. Stride Length [m]	5.4	7.8	7.9	7.7	8.1	7.7			



Report Created: Wed 6 March 2024 13:47 GMT+10

[] Ranking at each section and finish

-:--- No data available at this section

NA No data available



Page 6/14



Horse/Jockey Name	Kendyacatchme
Final Rank	5
Fastest Section Time (Section)	0:09.26 (Overall)
Top Speed [km/h] (Section)	66.8 (1000m)
Race State	Finished



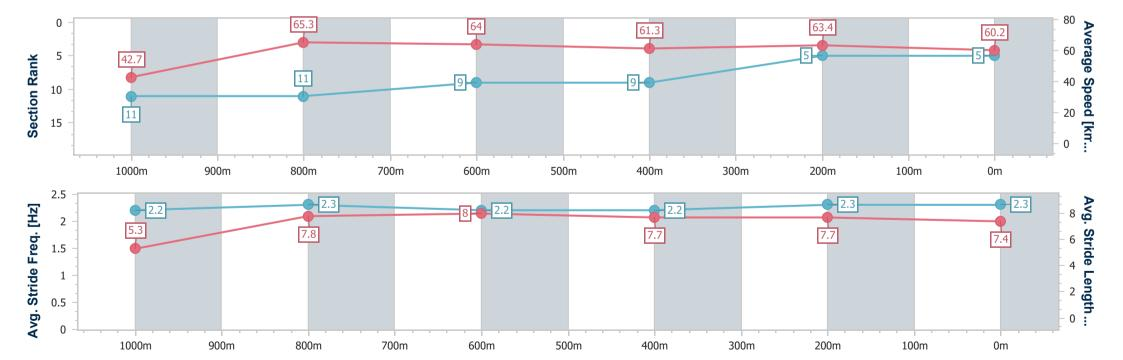
Race 1: STRADBROKE SEASON ON SALE NOW QTIS Two-Year -Old Maiden Handicap - 1110m

06 March 2024 - 12:30



Track Rating: Soft 5, Weather: Fine, Rail Position: +9m

Section	Overall	1000m	800m	600m	400m	200m				
Section Times	1:06.58 [5] (0:09.26)	0:57.32 [11] (0:11.01)	0:46.31 [11] (0:11.26)	0:35.05 [9] (0:11.72)	0:23.33 [9] (0:11.35)	0:11.98 [5] (0:11.98)				
Average Speed [km/h]	42.7	65.3	64.0	61.3	63.4	60.2				
Top Speed [km/h]	65.7	66.8	64.9	64.8	64.1	64.3	·			
Avg. Dist. to Rail [m]	4.5	1.5	0.3	0.4	1.1	1.0				
Avg. Stride Freq. [Hz]	2.2	2.3	2.2	2.2	2.3	2.3				
Avg. Stride Length [m]	5.3	7.8	8.0	7.7	7.7	7.4				



Report Created: Wed 6 March 2024 13:47 GMT+10

[] Ranking at each section and finish

-:--- No data available at this section

NA No data available



Page 7/14

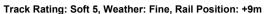


Horse/Jockey Name	Blue Eye Dame
Final Rank	6
Fastest Section Time (Section)	0:08.59 (Overall)
Top Speed [km/h] (Section)	67.3 (1000m)
Race State	Finished



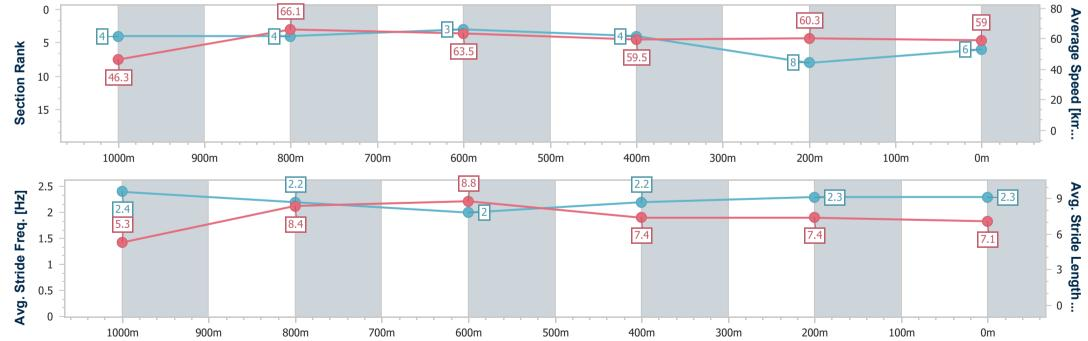
Race 1: STRADBROKE SEASON ON SALE NOW QTIS Two-Year -Old Maiden Handicap - 1110m

06 March 2024 - 12:30





Section	Overall	1000m	800m	600m	400m	200m		
Section Times	1:06.99 [6] (0:08.59)	0:58.40 [4] (0:10.91)	0:47.49 [4] (0:11.35)	0:36.14 [3] (0:12.01)	0:24.13 [4] (0:11.93)	0:12.20 [8] (0:12.20)		
Average Speed [km/h]	46.3	66.1	63.5	59.5	60.3	59.0		
Top Speed [km/h]	66.7	67.3	65.6	60.5	61.9	61.4		
Avg. Dist. to Rail [m]	0.9	1.1	0.2	0.8	1.2	1.3		
Avg. Stride Freq. [Hz]	2.4	2.2	2.0	2.2	2.3	2.3		
Avg. Stride Length [m]	5.3	8.4	8.8	7.4	7.4	7.1		



Report Created: Wed 6 March 2024 13:47 GMT+10

[] Ranking at each section and finish

-:--- No data available at this section

NA No data available



Page 8/14



Horse/Jockey Name	I'm Heroic
Final Rank	7
Fastest Section Time (Section)	0:08.96 (Overall)
Top Speed [km/h] (Section)	66.5 (1000m)
Race State	Finished



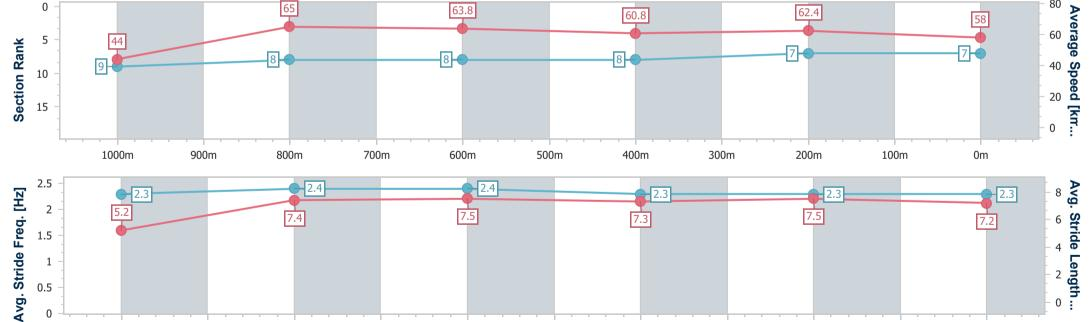
Race 1: STRADBROKE SEASON ON SALE NOW QTIS Two-Year -Old Maiden Handicap - 1110m

06 March 2024 - 12:30

BRISBANE RACING CLUB

Track Rating: Soft 5, Weather: Fine, Rail Position: +9m

Section	Overall	1000m	800m	600m	400m	200m			
Section Times	1:07.22 [7] (0:08.96)	0:58.26 [9] (0:11.10)	0:47.16 [8] (0:11.28)	0:35.88 [8] (0:11.89)	0:23.99 [8] (0:11.53)	0:12.46 [7] (0:12.46)			
Average Speed [km/h]	44.0	65.0	63.8	60.8	62.4	58.0			
Top Speed [km/h]	62.8	66.5	65.2	64.0	63.7	61.3			'
Avg. Dist. to Rail [m]	4.2	1.2	0.2	0.5	2.3	2.9			
Avg. Stride Freq. [Hz]	2.3	2.4	2.4	2.3	2.3	2.3			
Avg. Stride Length [m]	5.2	7.4	7.5	7.3	7.5	7.2			



500m

400m

300m

200m

Report Created: Wed 6 March 2024 13:47 GMT+10

900m

800m

700m

600m

[] Ranking at each section and finish

No data available at this section -:----

1000m

No data available NA

0



0m

100m



Horse/Jockey Name	Cherry Lips
Final Rank	8
Fastest Section Time (Section)	0:09.09 (Overall)
Top Speed [km/h] (Section)	66.4 (1000m)
Race State	Finished



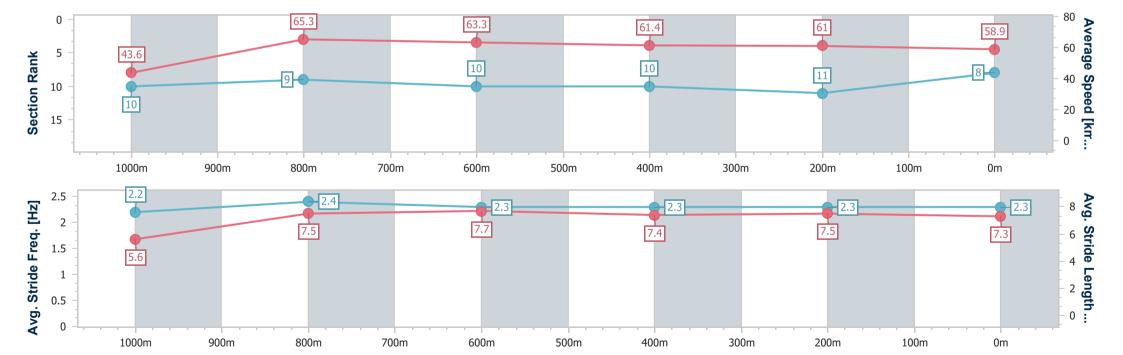
Race 1: STRADBROKE SEASON ON SALE NOW QTIS Two-Year -Old Maiden Handicap - 1110m

06 March 2024 - 12:30

BRISBANE RACING CLUB

Track Rating: Soft 5, Weather: Fine, Rail Position: +9m

Section	Overall	1000m	800m	600m	400m	200m
Section Times	1:07.53 [8] (0:09.09)	0:58.44 [10] (0:11.09)	0:47.35 [9] (0:11.39)	0:35.96 [10] (0:11.90)	0:24.06 [10] (0:11.82)	0:12.24 [11] (0:12.24)
Average Speed [km/h]	43.6	65.3	63.3	61.4	61.0	58.9
Top Speed [km/h]	61.2	66.4	64.4	64.0	61.9	61.8
Avg. Dist. to Rail [m]	7.6	2.3	1.1	1.7	2.5	2.9
Avg. Stride Freq. [Hz]	2.2	2.4	2.3	2.3	2.3	2.3
Avg. Stride Length [m]	5.6	7.5	7.7	7.4	7.5	7.3



Report Created: Wed 6 March 2024 13:47 GMT+10

[] Ranking at each section and finish

-:--- No data available at this section





Horse/Jockey Name	Don'tleavemenow
Final Rank	9
Fastest Section Time (Section)	0:08.94 (Overall)
Top Speed [km/h] (Section)	65.2 (600m)
Pace State	Finished



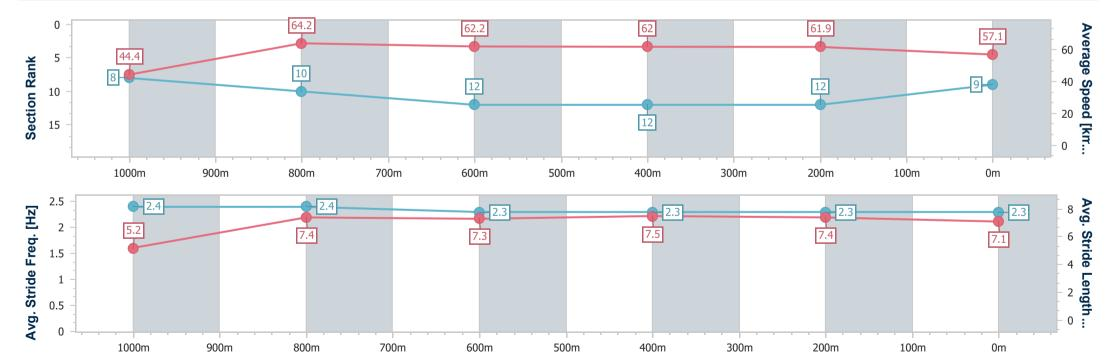
Race 1: STRADBROKE SEASON ON SALE NOW QTIS Two-Year -Old Maiden Handicap - 1110m

06 March 2024 - 12:30



Track Rating: Soft 5, Weather: Fine, Rail Position: +9m

Section	Overall	1000m	800m	600m	400m	200m			
Section Times	1:07.92 [9] (0:08.94)	0:58.98 [8] (0:11.30)	0:47.68 [10] (0:11.71)	0:35.97 [12] (0:11.70)	0:24.27 [12] (0:11.65)	0:12.62 [12] (0:12.62)			
Average Speed [km/h]	44.4	64.2	62.2	62.0	61.9	57.1			
Top Speed [km/h]	62.2	64.9	65.0	65.2	62.7	61.6	·		
Avg. Dist. to Rail [m]	9.8	3.2	2.7	1.4	1.8	1.7			
Avg. Stride Freq. [Hz]	2.4	2.4	2.3	2.3	2.3	2.3			
Avg. Stride Length [m]	5.2	7.4	7.3	7.5	7.4	7.1			



Report Created: Wed 6 March 2024 13:47 GMT+10

[] Ranking at each section and finish

-:--- No data available at this section





Horse/Jockey Name	Pride Of Savabella
Final Rank	10
Fastest Section Time (Section)	0:08.80 (Overall)
Top Speed [km/h] (Section)	66.4 (1000m)
Race State	Finished



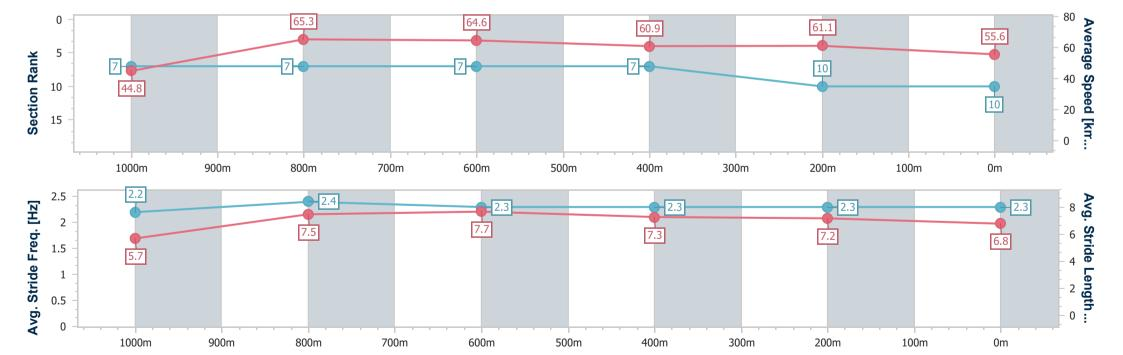
Race 1: STRADBROKE SEASON ON SALE NOW QTIS Two-Year -Old Maiden Handicap - 1110m

06 March 2024 - 12:30

BRISBANE RACING CLUB

Track Rating: Soft 5, Weather: Fine, Rail Position: +9m

Section	Overall	1000m	800m	600m	400m	200m			
Section Times	1:07.94 [10] (0:08.80)	0:59.14 [7] (0:11.06)	0:48.08 [7] (0:11.25)	0:36.83 [7] (0:12.07)	0:24.76 [7] (0:11.83)	0:12.93 [10] (0:12.93)			
Average Speed [km/h]	44.8	65.3	64.6	60.9	61.1	55.6			
Top Speed [km/h]	64.4	66.4	65.7	63.9	62.6	59.0			
Avg. Dist. to Rail [m]	5.7	1.8	1.8	3.4	4.6	5.5			
Avg. Stride Freq. [Hz]	2.2	2.4	2.3	2.3	2.3	2.3			
Avg. Stride Length [m]	5.7	7.5	7.7	7.3	7.2	6.8			



Report Created: Wed 6 March 2024 13:47 GMT+10

[] Ranking at each section and finish

-:--- No data available at this section

NA No data available



Page 12/14



Horse/Jockey Name	Rockrata
Final Rank	11
Fastest Section Time (Section)	0:08.58 (Overall)
Top Speed [km/h] (Section)	68.6 (1000m)
Race State	Finished



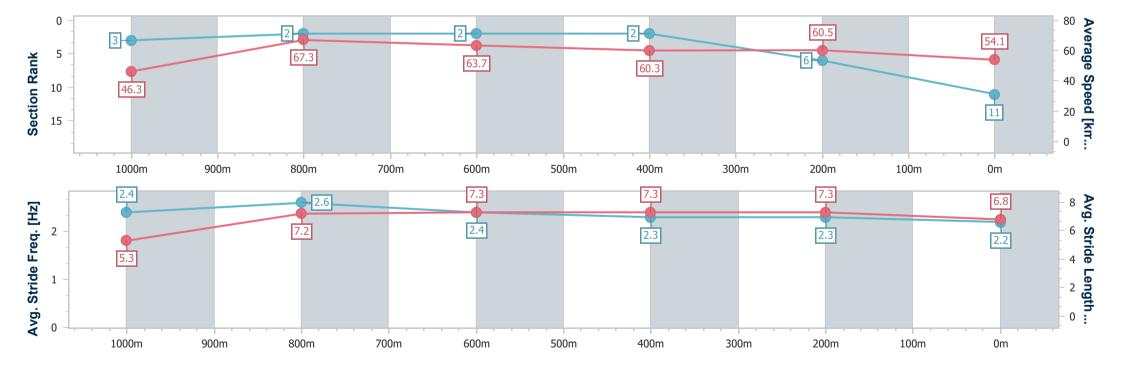
Race 1: STRADBROKE SEASON ON SALE NOW QTIS Two-Year -Old Maiden Handicap - 1110m

06 March 2024 - 12:30



Track Rating: Soft 5, Weather: Fine, Rail Position: +9m

Section	Overall	1000m	800m	600m	400m	200m			
Section Times	1:07.97 [11] (0:08.58)	0:59.39 [3] (0:10.78)	0:48.61 [2] (0:11.43)	0:37.18 [2] (0:11.95)	0:25.23 [2] (0:11.87)	0:13.36 [6] (0:13.36)			
Average Speed [km/h]	46.3	67.3	63.7	60.3	60.5	54.1			
Top Speed [km/h]	66.7	68.6	66.7	61.0	62.0	58.4			
Avg. Dist. to Rail [m]	8.2	4.0	1.9	0.7	0.5	0.9			
Avg. Stride Freq. [Hz]	2.4	2.6	2.4	2.3	2.3	2.2			
Avg. Stride Length [m]	5.3	7.2	7.3	7.3	7.3	6.8			



Report Created: Wed 6 March 2024 13:47 GMT+10

[] Ranking at each section and finish

-:--- No data available at this section





Horse/Jockey Name	Sandy Grip
Final Rank	12
Fastest Section Time (Section)	0:08.48 (Overall)
Top Speed [km/h] (Section)	68.7 (1000m)
Race State	Finished



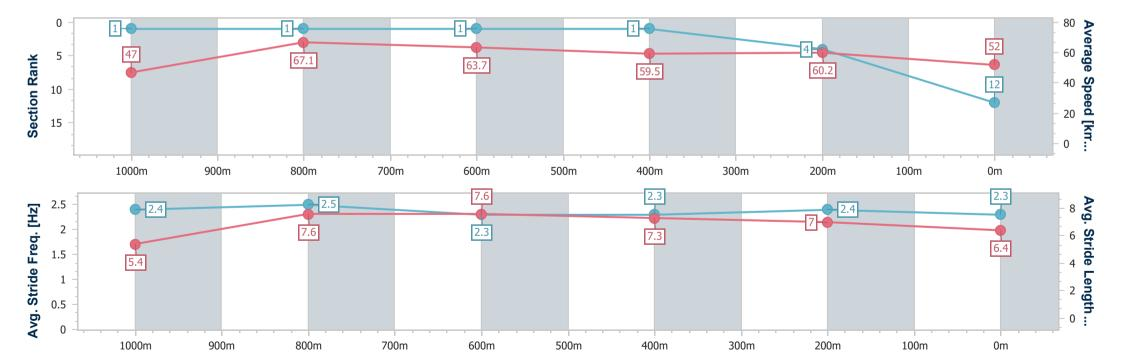
Race 1: STRADBROKE SEASON ON SALE NOW QTIS Two-Year -Old Maiden Handicap - 1110m

06 March 2024 - 12:30



Track Rating: Soft 5, Weather: Fine, Rail Position: +9m

Section	Overall	1000m	800m	600m	400m	200m				
Section Times	1:08.44 [12] (0:08.48)	0:59.96 [1] (0:10.72)	0:49.24 [1] (0:11.32)	0:37.92 [1] (0:12.11)	0:25.81 [1] (0:11.97)	0:13.84 [4] (0:13.84)				
Average Speed [km/h]	47.0	67.1	63.7	59.5	60.2	52.0				
Top Speed [km/h]	66.5	68.7	66.6	60.7	62.0	57.6				
Avg. Dist. to Rail [m]	6.9	1.2	0.3	0.3	0.4	1.6				
Avg. Stride Freq. [Hz]	2.4	2.5	2.3	2.3	2.4	2.3				
Avg. Stride Length [m]	5.4	7.6	7.6	7.3	7.0	6.4				



Report Created: Wed 6 March 2024 13:47 GMT+10

[] Ranking at each section and finish

-:--- No data available at this section





Race 2: MOUNT FRANKLIN Maiden Handicap - 1350m





Track Rating: Soft 5, Weather: Fine, Rail Position: +9m

Section Field		} -				Overall 1:21.94 (0:11.38)	1200m 1:10.56 (0:11.57)	1000m 0:58.99 (0:12.14)	800m 0:46.85 (0:12.45)	600m 0:34.40 (0:11.68)	400m 0:22.72 (0:10.98)	Last 600m 0:34.40	
Rank	TAB	Horse/Jockey	Barrier	Top Speed [km/h]	Fastest Section								Distance Travelled [m]
1	4	PINKUS	4	66.6	0:10.97	1:21.94 [1]	1:10.56 [1]	0:58.99 [1]	0:46.85 [1]	0:34.40 [1]	0:22.71 [2]	0:34.40	
		Bailey Wheeler		400m	400m	(0:11.38)	(0:11.57)	(0:12.14)	(0:12.45)	(0:11.69)	(0:10.97)		
2	5	I SAW THE LIGHT	5	65.7	0:11.08	1:22.03 [2]	1:10.29 [5]	0:58.70 [5]	0:46.42 [6]	0:34.08 [5]	0:22.41 [5]	0:34.08	+4
		Jake Bayliss		400m	400m	(0:11.74)	(0:11.59)	(0:12.28)	(0:12.34)	(0:11.67)	(0:11.08)		
3	10	ALASKA DE LUNE	10	64.4	0:11.29	1:22.36 [3]	1:10.74 [4]	0:59.21 [3]	0:46.92 [3]	0:34.56 [3]	0:23.14 [1]	0:34.56	-1
		Damien Thornton		400m	400m	(0:11.62)	(0:11.53)	(0:12.29)	(0:12.36)	(0:11.42)	(0:11.29)		
4	9	RIDE FOR LUCK	9	68.0	0:10.80	1:22.47 [4]	1:10.40 [8]	0:58.74 [8]	0:46.35 [8]	0:34.01 [9]	0:22.43 [8]	0:34.01	+5
		Robbie Dolan		400m	400m	(0:12.07)	(0:11.66)	(0:12.39)	(0:12.34)	(0:11.58)	(0:10.80)		
5	6	SKYWRITER	6	65.4	0:11.15	1:22.57 [5]	1:10.98 [2]	0:59.31 [4]	0:47.08 [4]	0:34.69 [4]	0:23.11 [4]	0:34.69	+3
		James Orman		400m	400m	(0:11.59)	(0:11.67)	(0:12.23)	(0:12.39)	(0:11.58)	(0:11.15)		
6	11	FORBIDDEN APPLE	11	65.5	0:11.04	1:22.06 [6]	1:09.96 [9]	0:58.21 [10]	0:45.92 [9]	0:33.85 [8]	0:22.42 [6]	0:33.85	+0
		Ryan Maloney		400m	400m	(0:12.10)	(0:11.75)	(0:12.29)	(0:12.07)	(0:11.43)	(0:11.04)		
7	14	CYBERWARS	14	64.9	0:11.24	1:22.76 [7]	1:11.17 [3]	0:59.74 [2]	0:47.44 [2]	0:35.04 [2]	0:23.31 [3]	0:35.04	+1
		Taylor Marshall		400m	400m	(0:11.59)	(0:11.43)	(0:12.30)	(0:12.40)	(0:11.73)	(0:11.24)		
8	2	GLENRAY'S MATE	2	65.6	0:11.13	1:23.03 [8]	1:10.79 [10]	0:59.19 [9]	0:46.81 [10]	0:34.53 [10]	0:22.86 [10]	0:34.53	-1
		Jake Molloy		400m	400m	(0:12.24)	(0:11.60)	(0:12.38)	(0:12.28)	(0:11.67)	(0:11.13)		
9	7	COOL PROPHET	7	65.4	0:11.09	1:23.33 [9]	1:11.05 [11]	0:59.13 [11]	0:46.66 [11]	0:34.49 [11]	0:22.98 [11]	0:34.49	+1
		Dale Smith		400m	400m	(0:12.28)	(0:11.92)	(0:12.47)	(0:12.17)	(0:11.51)	(0:11.09)		
10	3	VAUTIN	3	64.2	0:11.46	1:23.66 [10]	1:11.77 [7]	1:00.25 [7]	0:47.89 [7]	0:35.54 [6]	0:23.84 [7]	0:35.54	+0
		Elione Chaves		1200m	400m	(0:11.89)	(0:11.52)	(0:12.36)	(0:12.35)	(0:11.70)	(0:11.46)		

Scratched: Cosmic Image (#12), Capital Cee (#1)

Report Created: Wed 6 March 2024 13:48 GMT+10 (Note: Timing is based on position data)

[] Ranking at each section and finish No data available at this section

No data available

NA

SCN Saddle cloth number DNF Did not finish

DNT Did not track





Race 2: MOUNT FRANKLIN Maiden Handicap - 1350m



06 March 2024 - 13:04

Track Rating: Soft 5, Weather: Fine, Rail Position: +9m

Section Field	on Times					Overall 1:21.94 (0:11.38)	1200m 1:10.56 (0:11.57)	1000m 0:58.99 (0:12.14)	800m 0:46.85 (0:12.45)	600m 0:34.40 (0:11.68)	400m 0:22.72 (0:10.98)	Last 600m 0:34.40	
Rank	TAB	Horse/Jockey	Barrier	Top Speed [km/h]	Fastest Section								Distance Travelled [m]
11	8	MISS RIBCHESTER	8	65.0	0:11.31	1:23.92 [11]	1:11.39 [12]	0:59.71 [12]	0:47.22 [12]	0:35.01 [12]	0:23.32 [12]	0:35.01	-1
		Chris Meehan		400m	400m	(0:12.53)	(0:11.68)	(0:12.49)	(0:12.21)	(0:11.69)	(0:11.31)		
12	13	IKNOWICANFLY	13	64.0	0:11.55	1:24.08 [12]	1:12.33 [6]	1:00.73 [6]	0:48.48 [5]	0:35.92 [7]	0:24.03 [9]	0:35.92	+7
		Jim Byrne		400m	400m	(0:11.75)	(0:11.60)	(0:12.25)	(0:12.56)	(0:11.89)	(0:11.55)		

Scratched: Cosmic Image (#12), Capital Cee (#1)







Race 2: MOUNT FRANKLIN Maiden Handicap - 1350m





Track Rating: Soft 5, Weather: Fine, Rail Position: +9m

 Section
 200m
 Last 600m

 Field Times
 0:11.74 (0:11.74)
 0:34.40

						,			
Rank	TAB	B Horse/Jockey	Barrier	Top Speed [km/h]	Fastest Section		Margin		Distance Travelled [m]
1	4	PINKUS	4	66.6	0:10.97	0:11.74 [1]	1:21.94	0:34.40	
		Bailey Wheeler		400m	400m	(0:11.74)			
2	5	I SAW THE LIGHT	5	65.7	0:11.08	0:11.33 [6]	0.36L	0:34.08	+4
		Jake Bayliss		400m	400m	(0:11.33)			
3	10	ALASKA DE LUNE	10	64.4	0:11.29	0:11.85 [2]	0.06L	0:34.56	-1
		Damien Thornton		400m	400m	(0:11.85)			
4	9	RIDE FOR LUCK	9	68.0	0:10.80	0:11.63 [7]	0.11L	0:34.01	+5
		Robbie Dolan		400m	400m	(0:11.63)			
5	6	SKYWRITER	6	65.4	0:11.15	0:11.96 [3]	0.1L	0:34.69	+3
		James Orman		400m	400m	(0:11.96)			
6	11	FORBIDDEN APPLE	11	65.5	0:11.04	0:11.38 [4]	0.03L	0:33.85	+0
		Ryan Maloney		400m	400m	(0:11.38)			
7	14	CYBERWARS	14	64.9	0:11.24	0:12.07 [5]	0.16L	0:35.04	+1
		Taylor Marshall		400m	400m	(0:12.07)			
8	2	GLENRAY'S MATE	2	65.6	0:11.13	0:11.73 [9]	0.27L	0:34.53	-1
		Jake Molloy		400m	400m	(0:11.73)			
9	7	COOL PROPHET	7	65.4	0:11.09	0:11.89 [10]	0.3L	0:34.49	+1
		Dale Smith		400m	400m	(0:11.89)			
10	3	VAUTIN	3	64.2	0:11.46	0:12.38 [8]	0.33L	0:35.54	+0
		Elione Chaves		1200m	400m	(0:12.38)			

Scratched: Cosmic Image (#12), Capital Cee (#1)

Report Created: Wed 6 March 2024 13:48 GMT+10 (Note: Timing is based on position data)

[] Ranking at each section and finish
-:---- No data available at this section

NA

No data available at this section No data available SCN Saddle cloth number
DNF Did not finish
DNT Did not track



Page 3/16



Race 2: MOUNT FRANKLIN Maiden Handicap - 1350m





Track Rating: Soft 5, Weather: Fine, Rail Position: +9m


 Section
 200m
 Last 600m

 Field Times
 0:11.74 (0:11.74)
 0:34.40

Rank	TAB	B Horse/Jockey	Barrier	Top Speed [km/h]	Fastest Section		Margin			Distance Travelled [m]
11	8	MISS RIBCHESTER	8	65.0	0:11.31	0:12.01 [12]	0.26L		0:35.01	-1
		Chris Meehan		400m	400m	(0:12.01)				
12	13	IKNOWICANFLY	13	64.0	0:11.55	0:12.48 [11]	0.16L		0:35.92	+7
		Jim Byrne		400m	400m	(0:12.48)				

Scratched: Cosmic Image (#12), Capital Cee (#1)

Report Created: Wed 6 March 2024 13:48 GMT+10 (Note: Timing is based on position data)



SCN Saddle cloth number
DNF Did not finish
DNT Did not track



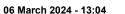


Horse/Jockey Name Pinkus Final Rank 1 Fastest Section Time (Section) 0:10.97 (400m) Top Speed [km/h] (Section) 66.6 (400m) Race State Finished



Doomben QLD Professional

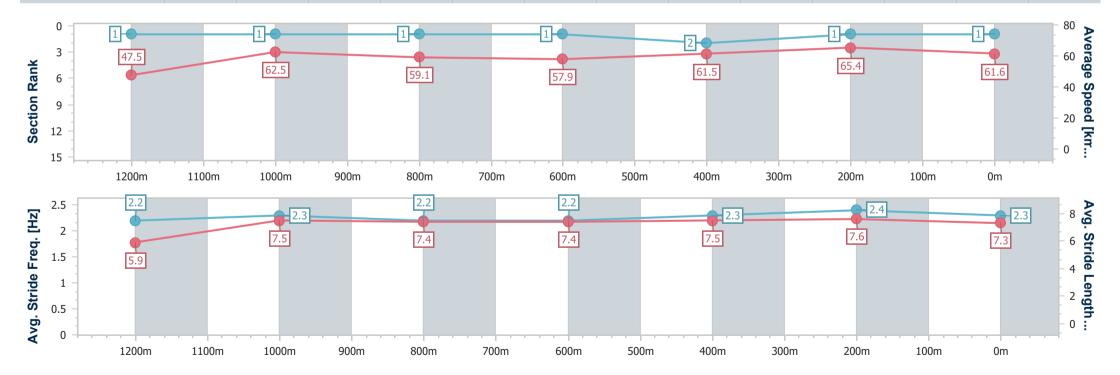
Race 2: MOUNT FRANKLIN Maiden Handicap - 1350m



Track Rating: Soft 5, Weather: Fine, Rail Position: +9m



Section	Overall	1200m	1000m	800m	600m	400m	200m
Section Times	1:21.94 [1] (0:11.38)	1:10.56 [1] (0:11.57)	0:58.99 [1] (0:12.14)	0:46.85 [1] (0:12.45)	0:34.40 [1] (0:11.69)	0:22.71 [2] (0:10.97)	0:11.74 [1] (0:11.74)
Average Speed [km/h]	47.5	62.5	59.1	57.9	61.5	65.4	61.6
Top Speed [km/h]	62.9	63.4	60.5	59.0	63.2	66.6	65.6
Avg. Dist. to Rail [m]	7.9	1.2	0.3	0.3	0.5	0.8	0.9
Avg. Stride Freq. [Hz]	2.2	2.3	2.2	2.2	2.3	2.4	2.3
Avg. Stride Length [m]	5.9	7.5	7.4	7.4	7.5	7.6	7.3



Report Created: Wed 6 March 2024 13:48 GMT+10

[] Ranking at each section and finish

-:--- No data available at this section

NA No data available



Page 5/16

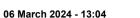


Horse/Jockey Name I Saw The Light Final Rank 2 Fastest Section Time (Section) Top Speed [km/h] (Section) 65.7 (400m) Race State Finished



Doomben QLD Professional

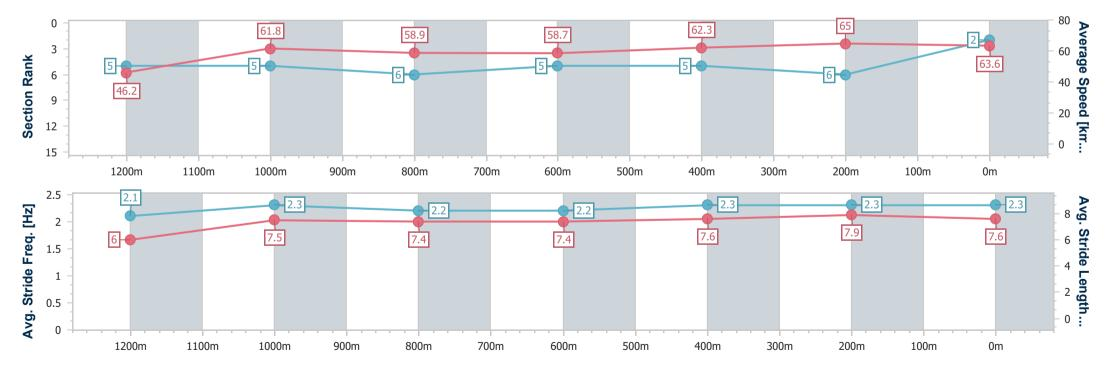
Race 2: MOUNT FRANKLIN Maiden Handicap - 1350m



Track Rating: Soft 5, Weather: Fine, Rail Position: +9m



Section	Overall	1200m	1000m	800m	600m	400m	200m			
Section Times	1:22.03 [2] (0:11.74)	1:10.29 [5] (0:11.59)	0:58.70 [5] (0:12.28)	0:46.42 [6] (0:12.34)	0:34.08 [5] (0:11.67)	0:22.41 [5] (0:11.08)	0:11.33 [6] (0:11.33)			
Average Speed [km/h]	46.2	61.8	58.9	58.7	62.3	65.0	63.6			
Top Speed [km/h]	60.8	63.0	59.9	60.7	64.3	65.7	65.2			
Avg. Dist. to Rail [m]	3.9	1.1	0.9	1.6	1.1	1.0	1.6			
Avg. Stride Freq. [Hz]	2.1	2.3	2.2	2.2	2.3	2.3	2.3			
Avg. Stride Length [m]	6.0	7.5	7.4	7.4	7.6	7.9	7.6			



Report Created: Wed 6 March 2024 13:48 GMT+10

[] Ranking at each section and finish

-:--- No data available at this section





Race State

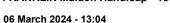
Horse/Jockey Name Alaska De Lune Final Rank 3 Fastest Section Time (Section) Top Speed [km/h] (Section) 64.4 (400m)

Finished



Doomben QLD Professional

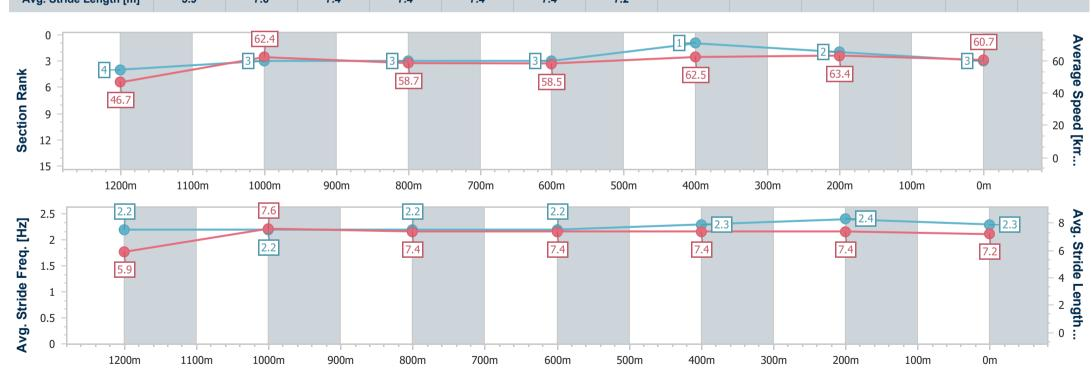
Race 2: MOUNT FRANKLIN Maiden Handicap - 1350m



Track Rating: Soft 5, Weather: Fine, Rail Position: +9m



Section	Overall	1200m	1000m	800m	600m	400m	200m			
Section Times	1:22.36 [3] (0:11.62)	1:10.74 [4] (0:11.53)	0:59.21 [3] (0:12.29)	0:46.92 [3] (0:12.36)	0:34.56 [3] (0:11.42)	0:23.14 [1] (0:11.29)	0:11.85 [2] (0:11.85)			
Average Speed [km/h]	46.7	62.4	58.7	58.5	62.5	63.4	60.7			
Top Speed [km/h]	62.0	62.9	59.3	59.6	63.9	64.4	63.5			
Avg. Dist. to Rail [m]	1.5	0.9	1.3	0.7	1.7	1.4	0.6			
Avg. Stride Freq. [Hz]	2.2	2.2	2.2	2.2	2.3	2.4	2.3			
Avg. Stride Length [m]	5.9	7.6	7.4	7.4	7.4	7.4	7.2			ı



Report Created: Wed 6 March 2024 13:48 GMT+10

[] Ranking at each section and finish

-:--- No data available at this section

NA No data available



Page 7/16

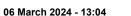


Horse/Jockey Name Ride For Luck Final Rank 4 Fastest Section Time (Section) 0:10.80 (400m) Top Speed [km/h] (Section) 68.0 (400m) Race State Finished



Doomben QLD Professional

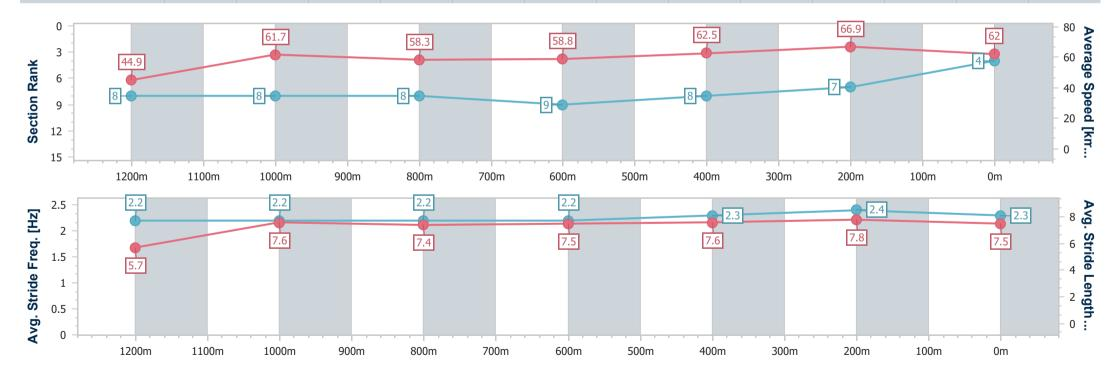
Race 2: MOUNT FRANKLIN Maiden Handicap - 1350m



Track Rating: Soft 5, Weather: Fine, Rail Position: +9m



Sect	tion	Overall	1200m	1000m	800m	600m	400m	200m	
Section	Times	1:22.47 [4] (0:12.07)	1:10.40 [8] (0:11.66)	0:58.74 [8] (0:12.39)	0:46.35 [8] (0:12.34)	0:34.01 [9] (0:11.58)	0:22.43 [8] (0:10.80)	0:11.63 [7] (0:11.63)	
Average Sp	eed [km/h]	44.9	61.7	58.3	58.8	62.5	66.9	62.0	
Top Spee	ed [km/h]	60.6	64.6	60.8	61.1	65.4	68.0	65.7	
Avg. Dist. t	to Rail [m]	5.1	1.6	1.6	1.4	1.2	3.2	3.6	
Avg. Stride	Freq. [Hz]	2.2	2.2	2.2	2.2	2.3	2.4	2.3	
Avg. Stride	Length [m]	5.7	7.6	7.4	7.5	7.6	7.8	7.5	



Report Created: Wed 6 March 2024 13:48 GMT+10

[] Ranking at each section and finish

-:--- No data available at this section



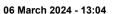


Horse/Jockey Name Final Rank Fastest Section Time (Section) Top Speed [km/h] (Section) Race State Skywriter 5 0:11.15 (400m) Finished



Doomben QLD Professional

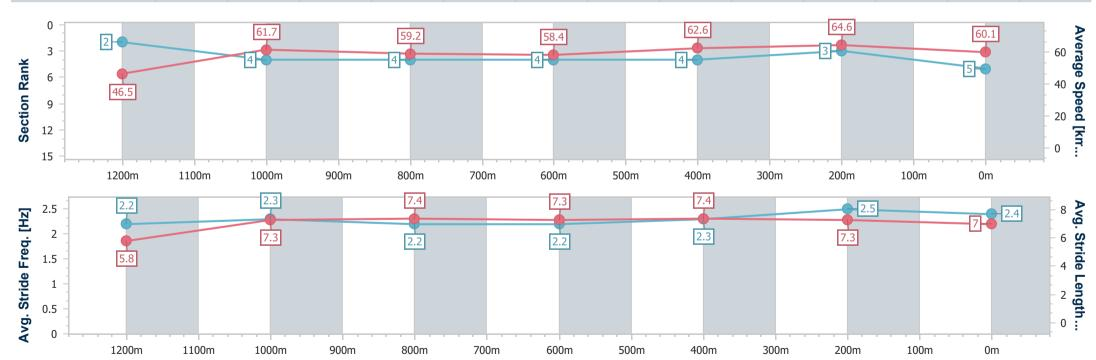
Race 2: MOUNT FRANKLIN Maiden Handicap - 1350m



Track Rating: Soft 5, Weather: Fine, Rail Position: +9m



Section	Overall	1200m	1000m	800m	600m	400m	200m
Section Times	1:22.57 [5] (0:11.59)	1:10.98 [2] (0:11.67)	0:59.31 [4] (0:12.23)	0:47.08 [4] (0:12.39)	0:34.69 [4] (0:11.58)	0:23.11 [4] (0:11.15)	0:11.96 [3] (0:11.96)
Average Speed [km/h]	46.5	61.7	59.2	58.4	62.6	64.6	60.1
Top Speed [km/h]	63.3	63.3	59.9	60.2	64.5	65.4	63.6
Avg. Dist. to Rail [m]	3.9	1.8	1.5	1.4	0.5	1.5	2.3
Avg. Stride Freq. [Hz]	2.2	2.3	2.2	2.2	2.3	2.5	2.4
Avg. Stride Length [m]	5.8	7.3	7.4	7.3	7.4	7.3	7.0



Report Created: Wed 6 March 2024 13:48 GMT+10

[] Ranking at each section and finish

-:--- No data available at this section

NA No data available



Page 9/16

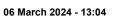


Horse/Jockey Name Forbidden Apple Final Rank 6 Fastest Section Time (Section) 0:11.04 (400m) Top Speed [km/h] (Section) 65.5 (400m) Race State Finished



Doomben QLD Professional

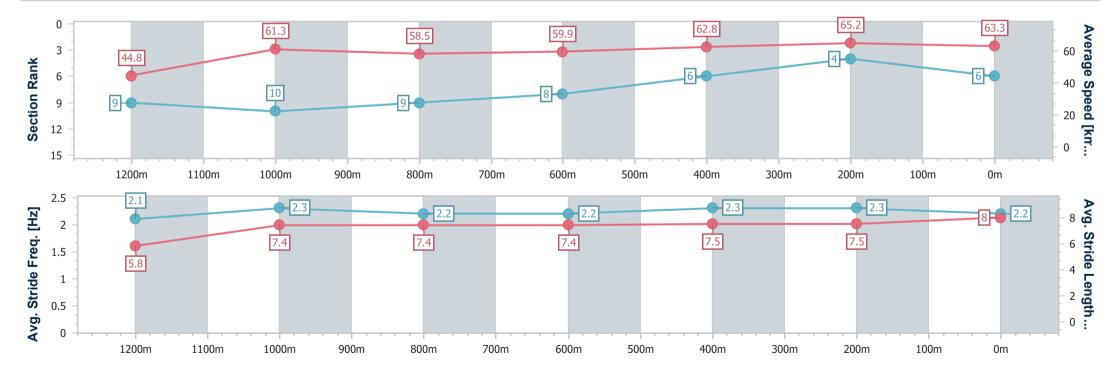
Race 2: MOUNT FRANKLIN Maiden Handicap - 1350m



Track Rating: Soft 5, Weather: Fine, Rail Position: +9m



Section	Overall	1200m	1000m	800m	600m	400m	200m
Section Times	1:22.06 [6] (0:12.10)	1:09.96 [9] (0:11.75)	0:58.21 [10] (0:12.29)	0:45.92 [9] (0:12.07)	0:33.85 [8] (0:11.43)	0:22.42 [6] (0:11.04)	0:11.38 [4] (0:11.38)
Average Speed [km/h]	44.8	61.3	58.5	59.9	62.8	65.2	63.3
Top Speed [km/h]	60.3	61.9	60.3	61.6	64.9	65.5	65.3
Avg. Dist. to Rail [m]	6.6	1.2	0.8	0.3	0.3	1.4	3.9
Avg. Stride Freq. [Hz]	2.1	2.3	2.2	2.2	2.3	2.3	2.2
Avg. Stride Length [m]	5.8	7.4	7.4	7.4	7.5	7.5	8.0



Report Created: Wed 6 March 2024 13:48 GMT+10

[] Ranking at each section and finish

-:--- No data available at this section

NA No data available



Page 10/16




Horse/Jockey Name Cyberwars Final Rank 7 Fastest Section Time (Section) Top Speed [km/h] (Section) Race State Cyberwars 6 64.9 (400m) Finished



Doomben QLD Professional

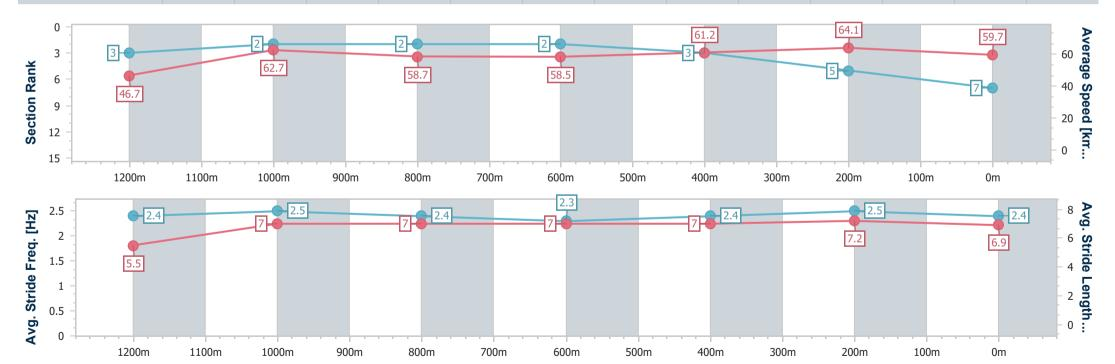
Race 2: MOUNT FRANKLIN Maiden Handicap - 1350m



Track Rating: Soft 5, Weather: Fine, Rail Position: +9m



Section	Overall	1200m	1000m	800m	600m	400m	200m			
Section Times	1:22.76 [7] (0:11.59)	1:11.17 [3] (0:11.43)	0:59.74 [2] (0:12.30)	0:47.44 [2] (0:12.40)	0:35.04 [2] (0:11.73)	0:23.31 [3] (0:11.24)	0:12.07 [5] (0:12.07)			
Average Speed [km/h]	46.7	62.7	58.7	58.5	61.2	64.1	59.7			
Top Speed [km/h]	63.2	64.5	60.0	60.1	63.6	64.9	62.3			
Avg. Dist. to Rail [m]	5.9	2.9	1.4	0.9	0.3	1.2	1.0			
Avg. Stride Freq. [Hz]	2.4	2.5	2.4	2.3	2.4	2.5	2.4			
Avg. Stride Length [m]	5.5	7.0	7.0	7.0	7.0	7.2	6.9			



Report Created: Wed 6 March 2024 13:48 GMT+10

[] Ranking at each section and finish

-:--- No data available at this section

NA No data available



Page 11/16

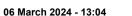


Horse/Jockey Name Final Rank Fastest Section Time (Section) Top Speed [km/h] (Section) Race State Glenray's Mate 8 0:11.13 (400m) 65.6 (400m) Finished



Doomben QLD Professional

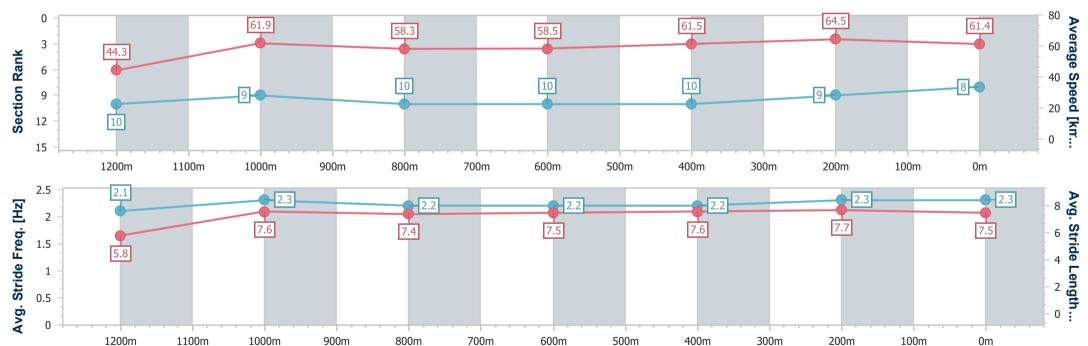
Race 2: MOUNT FRANKLIN Maiden Handicap - 1350m



Track Rating: Soft 5, Weather: Fine, Rail Position: +9m



Section	Overall	1200m	1000m	800m	600m	400m	200m
Section Times	1:23.03 [8] (0:12.24)	1:10.79 [10] (0:11.60)	0:59.19 [9] (0:12.38)	0:46.81 [10] (0:12.28)	0:34.53 [10] (0:11.67)	0:22.86 [10] (0:11.13)	0:11.73 [9] (0:11.73)
Average Speed [km/h]	44.3	61.9	58.3	58.5	61.5	64.5	61.4
Top Speed [km/h]	61.2	63.5	61.4	61.0	64.0	65.6	63.3
Avg. Dist. to Rail [m]	2.6	0.4	0.5	0.2	1.0	1.1	0.3
Avg. Stride Freq. [Hz]	2.1	2.3	2.2	2.2	2.2	2.3	2.3
Avg. Stride Length [m]	5.8	7.6	7.4	7.5	7.6	7.7	7.5



Report Created: Wed 6 March 2024 13:48 GMT+10

[] Ranking at each section and finish

-:--- No data available at this section





Horse/Jockey Name Cool Prophet Final Rank 9 Fastest Section Time (Section) 0:11.09 (400m) Top Speed [km/h] (Section) 65.4 (400m) Race State Finished



Doomben QLD Professional

Race 2: MOUNT FRANKLIN Maiden Handicap - 1350m

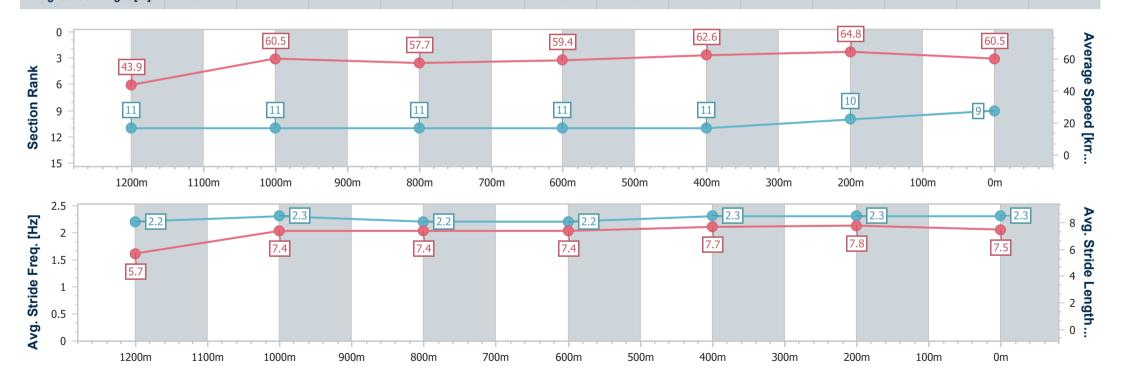


RACING CLUB

06 March 2024 - 13:04

Track Rating: Soft 5, Weather: Fine, Rail Position: +9m

Section	Overall	1200m	1000m	800m	600m	400m	200m
Section Times	1:23.33 [9] (0:12.28)	1:11.05 [11] (0:11.92)	0:59.13 [11] (0:12.47)	0:46.66 [11] (0:12.17)	0:34.49 [11] (0:11.51)	0:22.98 [11] (0:11.09)	0:11.89 [10] (0:11.89)
Average Speed [km/h]	43.9	60.5	57.7	59.4	62.6	64.8	60.5
Top Speed [km/h]	58.3	62.9	60.3	61.4	64.1	65.4	64.1
Avg. Dist. to Rail [m]	8.5	1.6	1.0	0.4	0.3	0.5	0.9
Avg. Stride Freq. [Hz]	2.2	2.3	2.2	2.2	2.3	2.3	2.3
Avg. Stride Length [m]	5.7	7.4	7.4	7.4	7.7	7.8	7.5



Report Created: Wed 6 March 2024 13:48 GMT+10

[] Ranking at each section and finish

-:--- No data available at this section

NA No data available



Page 13/16

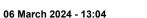


Horse/Jockey Name	Vautin
Final Rank	10
Fastest Section Time (Section)	0:11.46 (400m)
Top Speed [km/h] (Section)	64.2 (1200m)
Race State	Finished



Doomben QLD Professional

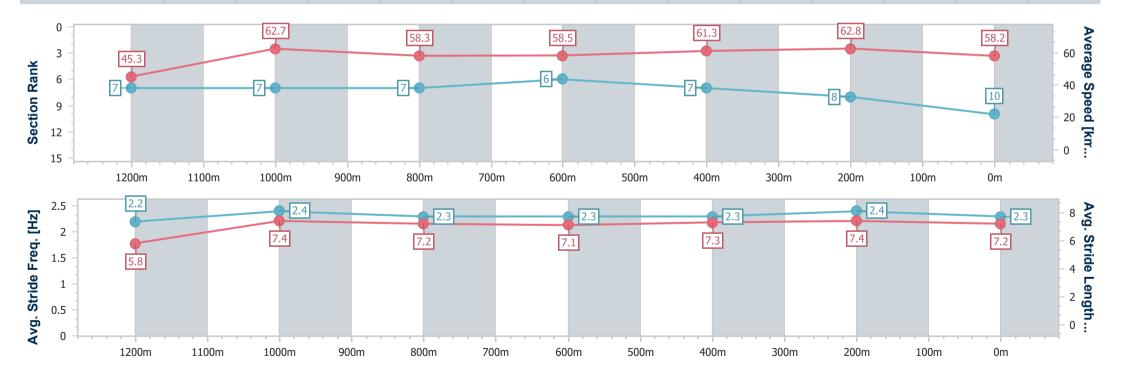
Race 2: MOUNT FRANKLIN Maiden Handicap - 1350m



Track Rating: Soft 5, Weather: Fine, Rail Position: +9m



Section	Overall	1200m	1000m	800m	600m	400m	200m			
Section Times	1:23.66 [10 (0:11.89)] 1:11.77 [7] (0:11.52)	1:00.25 [7] (0:12.36)	0:47.89 [7] (0:12.35)	0:35.54 [6] (0:11.70)	0:23.84 [7] (0:11.46)	0:12.38 [8] (0:12.38)			
Average Speed [kn	n/h] 45.3	62.7	58.3	58.5	61.3	62.8	58.2			
Top Speed [km/h	62.7	64.2	60.3	60.1	63.0	63.9	61.3			
Avg. Dist. to Rail [m] 3.0	1.0	0.7	0.7	0.6	1.0	2.0			
Avg. Stride Freq. [Hz] 2.2	2.4	2.3	2.3	2.3	2.4	2.3			
Avg. Stride Length	[m] 5.8	7.4	7.2	7.1	7.3	7.4	7.2			



Report Created: Wed 6 March 2024 13:48 GMT+10

[] Ranking at each section and finish

No data available at this section -0----

No data available NA



Page 14/16

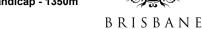


Horse/Jockey Name Miss Ribchester Final Rank 11 Fastest Section Time (Section) 0:11.31 (400m) Top Speed [km/h] (Section) 65.0 (400m) Race State Finished



Doomben QLD Professional

Race 2: MOUNT FRANKLIN Maiden Handicap - 1350m

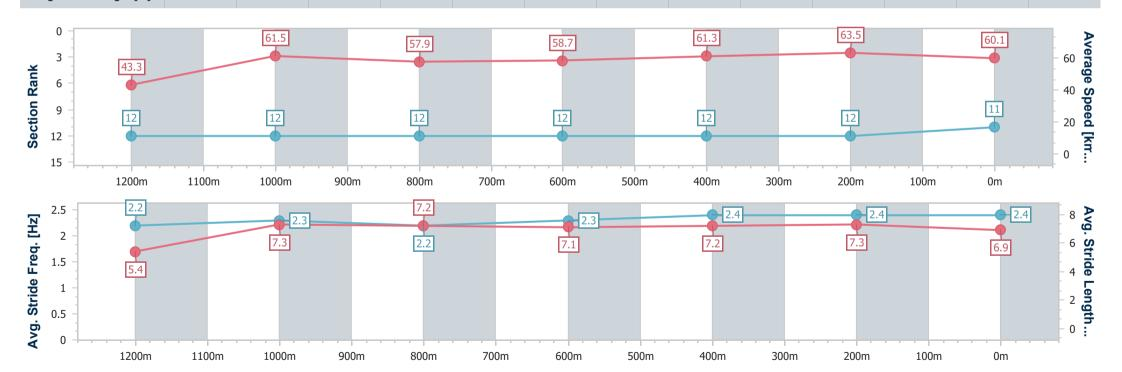


RACING CLUB

06 March 2024 - 13:04

Track Rating: Soft 5, Weather: Fine, Rail Position: +9m

Section	Overall	1200m	1000m	800m	600m	400m	200m	
Section Times	1:23.92 [11] (0:12.53)	1:11.39 [12] (0:11.68)	0:59.71 [12] (0:12.49)	0:47.22 [12] (0:12.21)	0:35.01 [12] (0:11.69)	0:23.32 [12] (0:11.31)	0:12.01 [12] (0:12.01)	
Average Speed [km/h]	43.3	61.5	57.9	58.7	61.3	63.5	60.1	
Top Speed [km/h]	60.9	62.7	61.3	60.3	62.6	65.0	62.6	
Avg. Dist. to Rail [m]	4.9	0.4	0.4	0.2	1.0	2.7	5.6	
Avg. Stride Freq. [Hz]	2.2	2.3	2.2	2.3	2.4	2.4	2.4	
Avg. Stride Length [m]	5.4	7.3	7.2	7.1	7.2	7.3	6.9	



Report Created: Wed 6 March 2024 13:48 GMT+10

[] Ranking at each section and finish

-:--- No data available at this section

NA No data available




Page 15/16



Horse/Jockey Name	Iknowicanfly
Final Rank	12
Fastest Section Time (Section)	0:11.55 (400m)
Top Speed [km/h] (Section)	64.0 (400m)
Race State	Finished



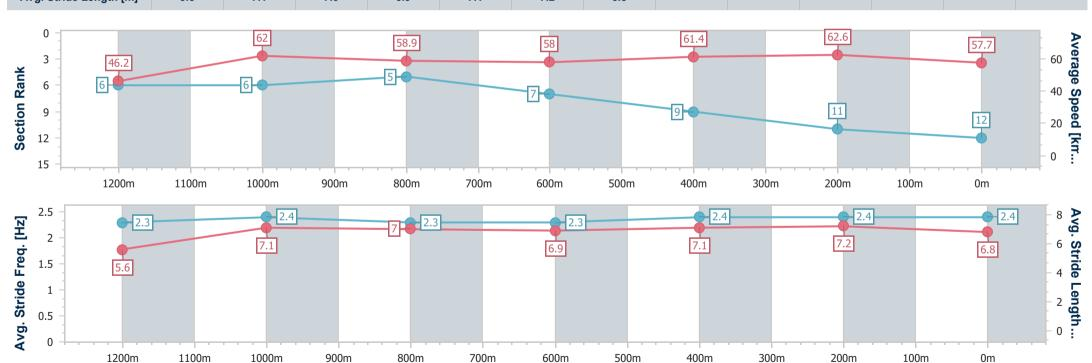
Race 2: MOUNT FRANKLIN Maiden Handicap - 1350m



Track Rating: Soft 5, Weather: Fine, Rail Position: +9m



Section	Overall	1200m	1000m	800m	600m	400m	200m
Section Times	1:24.08 [12] (0:11.75)	1:12.33 [6] (0:11.60)	1:00.73 [6] (0:12.25)	0:48.48 [5] (0:12.56)	0:35.92 [7] (0:11.89)	0:24.03 [9] (0:11.55)	0:12.48 [11] (0:12.48)
Average Speed [km/h]	46.2	62.0	58.9	58.0	61.4	62.6	57.7
Top Speed [km/h]	61.5	62.7	61.1	60.8	62.8	64.0	61.2
Avg. Dist. to Rail [m]	6.5	1.7	0.7	2.7	2.5	2.9	3.2
Avg. Stride Freq. [Hz]	2.3	2.4	2.3	2.3	2.4	2.4	2.4
Avg. Stride Length [m]	5.6	7.1	7.0	6.9	7.1	7.2	6.8



Report Created: Wed 6 March 2024 13:48 GMT+10

[] Ranking at each section and finish

-:--- No data available at this section

NA No data available



Page 16/16



Race 3: SKY RACING Class 3 Handicap - 1650m

06 March 2024 - 13:38



Track Rating: Soft 5, Weather: Fine, Rail Position: +9m Entire

Sectio Field 1		s				Overall 1:40.80 (0:16.93)	1400m 1:23.87 (0:11.77)	1200m 1:12.10 (0:12.13)	1000m 0:59.97 (0:12.32)	800m 0:47.65 (0:12.25)	600m 0:35.40 (0:11.97)	400m 0:23.43 (0:11.65)	Last 600m 0:35.40	
Rank	TAE	B Horse/Jockey	Barrier	Top Speed [km/h]	Fastest Section									Distance Travelled [m]
1	7	SMOOTH TORQUE	7	65.3	0:11.25	1:40.80 [1]	1:22.98 [6]	1:11.18 [6]	0:59.06 [6]	0:46.57 [6]	0:34.34 [6]	0:22.93 [5]	0:34.34	
		Kyle Wilson-Taylor		400m	400m	(0:17.82)	(0:11.80)	(0:12.12)	(0:12.49)	(0:12.23)	(0:11.41)	(0:11.25)		
2	6	SHOWMAN	6	64.4	0:11.34	1:40.80 [2]	1:23.32 [4]	1:11.40 [4]	0:59.32 [4]	0:46.77 [4]	0:34.55 [4]	0:23.11 [3]	0:34.55	-1
		Jake Bayliss		400m	400m	(0:17.48)	(0:11.92)	(0:12.08)	(0:12.55)	(0:12.22)	(0:11.44)	(0:11.34)		
3	1	MASCARET	1	65.3	0:11.14	1:40.88 [3]	1:22.99 [7]	1:11.13 [7]	0:59.02 [7]	0:46.54 [7]	0:34.27 [8]	0:22.79 [8]	0:34.27	+7
		Mark Du Plessis		400m	400m	(0:17.89)	(0:11.86)	(0:12.11)	(0:12.48)	(0:12.27)	(0:11.48)	(0:11.14)		
4	3	VEANDECHANCE	3	66.7	0:11.01	1:41.08 [4]	1:23.53 [5]	1:11.59 [5]	0:59.46 [5]	0:46.93 [5]	0:34.66 [5]	0:23.07 [6]	0:34.66	+8
		James Orman		400m	400m	(0:17.55)	(0:11.94)	(0:12.13)	(0:12.53)	(0:12.27)	(0:11.59)	(0:11.01)		
5	2	ELLA TE AMA	2	66.4	0:11.26	1:41.19 [5]	1:23.27 [8]	1:11.36 [8]	0:59.14 [8]	0:46.71 [8]	0:34.69 [7]	0:23.16 [7]	0:34.69	+12
		Bailey Wheeler		400m	400m	(0:17.92)	(0:11.91)	(0:12.22)	(0:12.43)	(0:12.02)	(0:11.53)	(0:11.26)		
6	9	NEVER ISLAND	9	64.0	0:11.44	1:41.20 [6]	1:23.86 [3]	1:12.02 [3]	0:59.90 [3]	0:47.47 [3]	0:35.20 [3]	0:23.52 [2]	0:35.20	+7
		Taylor Marshall		400m	400m	(0:17.34)	(0:11.84)	(0:12.12)	(0:12.43)	(0:12.27)	(0:11.68)	(0:11.44)		
7	8	VANCITY	8	64.7	0:11.32	1:41.45 [7]	1:23.35 [9]	1:11.53 [9]	0:59.40 [9]	0:46.97 [9]	0:34.71 [9]	0:23.14 [9]	0:34.71	+3
		Jason Taylor		400m	400m	(0:18.10)	(0:11.82)	(0:12.13)	(0:12.43)	(0:12.26)	(0:11.57)	(0:11.32)		
8	4	DIESEL	4	67.0	0:11.65	1:41.80 [8]	1:24.85 [2]	1:12.85 [2]	1:00.68 [2]	0:48.22 [2]	0:35.85 [2]	0:24.04 [4]	0:35.85	+8
		Georgina Cartwright		Overall	400m	(0:16.95)	(0:12.00)	(0:12.17)	(0:12.46)	(0:12.37)	(0:11.81)	(0:11.65)		
9	5	NORTHERN DECREE	5	66.2	0:11.77	1:42.83 [9]	1:25.90 [1]	1:14.13 [1]	1:02.00 [1]	0:49.68 [1]	0:37.43 [1]	0:25.46 [1]	0:37.43	+3
		Cejay Graham		Overall	1400m	(0:16.93)	(0:11.77)	(0:12.13)	(0:12.32)	(0:12.25)	(0:11.97)	(0:12.02)		

Scratched: Papal Miss (#10)

NA

Report Created: Wed 6 March 2024 17:56 GMT+10 (Note: Timing is based on position data)

[] Ranking at each section and finish .:-..- No data available at this section

No data available

SCN Saddle cloth number
DNF Did not finish
DNT Did not track





Race 3: SKY RACING Class 3 Handicap - 1650m

06 March 2024 - 13:38



Track Rating: Soft 5, Weather: Fine, Rail Position: +9m Entire

 Section
 200m
 Last 600m

 Field Times
 0:11.78 (0:11.78)
 0:35.40

						,			
Rank	TAB	B Horse/Jockey	Barrier	Top Speed [km/h]	Fastest Section		Margin		Distance Travelled [m]
1	7	SMOOTH TORQUE	7	65.3	0:11.25	0:11.68 [3]	1:40.80	0:34.34	
		Kyle Wilson-Taylor		400m	400m	(0:11.68)			
2	6	SHOWMAN	6	64.4	0:11.34	0:11.77 [2]	0.01L	0:34.55	-1
		Jake Bayliss		400m	400m	(0:11.77)			
3	1	MASCARET	1	65.3	0:11.14	0:11.65 [5]	0.47L	0:34.27	+7
		Mark Du Plessis		400m	400m	(0:11.65)			
4	3	VEANDECHANCE	3	66.7	0:11.01	0:12.06 [1]	1.67L	0:34.66	+8
		James Orman		400m	400m	(0:12.06)			
5	2	ELLA TE AMA	2	66.4	0:11.26	0:11.90 [6]	2.33L	0:34.69	+12
		Bailey Wheeler		400m	400m	(0:11.90)			
6	9	NEVER ISLAND	9	64.0	0:11.44	0:12.08 [3]	2.35L	0:35.20	+7
		Taylor Marshall		400m	400m	(0:12.08)			
7	8	VANCITY	8	64.7	0:11.32	0:11.82 [9]	3.86L	0:34.71	+3
		Jason Taylor		400m	400m	(0:11.82)			
8	4	DIESEL	4	67.0	0:11.65	0:12.39 [8]	5.92L	0:35.85	+8
		Georgina Cartwright		Overall	400m	(0:12.39)			
9	5	NORTHERN DECREE	5	66.2	0:11.77	0:13.44 [7]	11.97L	0:37.43	+3
		Cejay Graham		Overall	1400m	(0:13.44)			

Scratched: Papal Miss (#10)

NA

Report Created: Wed 6 March 2024 17:56 GMT+10 (Note: Timing is based on position data)

[] Ranking at each section and finish
---- No data available at this section

No data available at this section No data available SCN Saddle cloth number
DNF Did not finish
DNT Did not track





Horse/Jockey Name Smooth Torque Final Rank 1 Fastest Section Time (Section) 0:11.25 (400m) Top Speed [km/h] (Section) 65.3 (400m) Race State Finished



Doomben QLD Professional

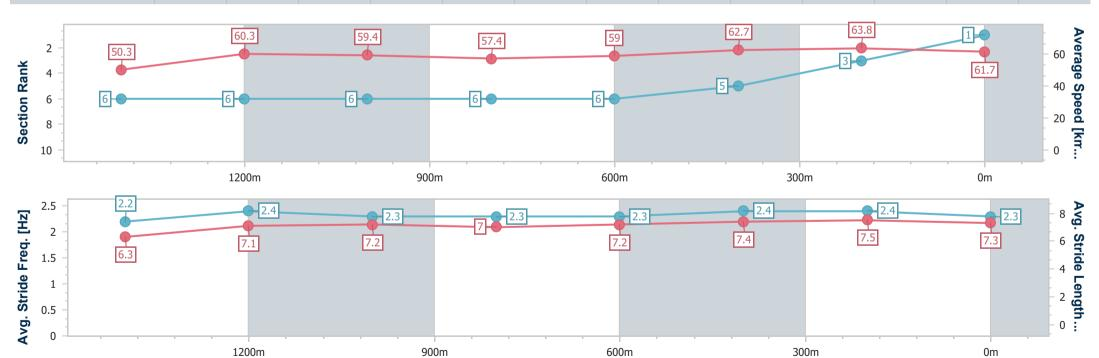
Race 3: SKY RACING Class 3 Handicap - 1650m



RACING CLUB

Track Rating: Soft 5, Weather: Fine, Rail Position: +9m Entire

Section	Overall	1400m	1200m	1000m	800m	600m	400m	200m			
Section Times	1:40.80 [1] (0:17.82)	1:22.98 [6] (0:11.80)	1:11.18 [6] (0:12.12)	0:59.06 [6] (0:12.49)	0:46.57 [6] (0:12.23)	0:34.34 [6] (0:11.41)	0:22.93 [5] (0:11.25)	0:11.68 [3] (0:11.68)			
Average Speed [km/h]	50.3	60.3	59.4	57.4	59.0	62.7	63.8	61.7			
Top Speed [km/h]	62.4	62.6	60.3	58.5	61.7	63.8	65.3	64.9			
Avg. Dist. to Rail [m]	2.1	1.7	0.7	0.4	0.2	0.9	1.2	1.4			
Avg. Stride Freq. [Hz]	2.2	2.4	2.3	2.3	2.3	2.4	2.4	2.3			
Avg. Stride Length [m]	6.3	7.1	7.2	7.0	7.2	7.4	7.5	7.3			ı



Report Created: Wed 6 March 2024 17:56 GMT+10

[] Ranking at each section and finish

-:--- No data available at this section

NA No data available



Page 3/11



Horse/Jockey Name Final Rank Fastest Section Time (Section) Top Speed [km/h] (Section) Race State Showman 2 0:11.34 (400m) 64.4 (400m) Finished



Doomben QLD Professional

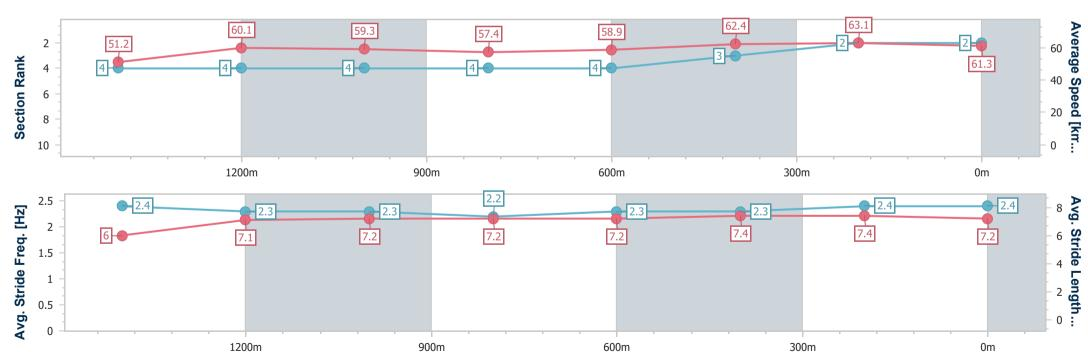
Race 3: SKY RACING Class 3 Handicap - 1650m



Track Rating: Soft 5, Weather: Fine, Rail Position: +9m Entire



Section	Overall	1400m	1200m	1000m	800m	600m	400m	200m			
Section Times	1:40.80 [2] (0:17.48)	1:23.32 [4] (0:11.92)	1:11.40 [4] (0:12.08)	0:59.32 [4] (0:12.55)	0:46.77 [4] (0:12.22)	0:34.55 [4] (0:11.44)	0:23.11 [3] (0:11.34)	0:11.77 [2] (0:11.77)			
Average Speed [km/h]	51.2	60.1	59.3	57.4	58.9	62.4	63.1	61.3			
Top Speed [km/h]	62.1	61.4	61.0	58.3	62.0	64.1	64.4	63.7			
Avg. Dist. to Rail [m]	2.3	1.5	0.2	0.2	0.5	1.6	0.7	0.9			
Avg. Stride Freq. [Hz]	2.4	2.3	2.3	2.2	2.3	2.3	2.4	2.4			
Avg. Stride Length [m]	6.0	7.1	7.2	7.2	7.2	7.4	7.4	7.2			



Report Created: Wed 6 March 2024 17:56 GMT+10

[] Ranking at each section and finish

-:--- No data available at this section

NA No data available



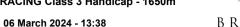
Page 4/11



Horse/Jockey Name	Mascaret
Final Rank	3
Fastest Section Time (Section)	0:11.14 (400m)
Top Speed [km/h] (Section)	65.3 (400m)
Race State	Finished



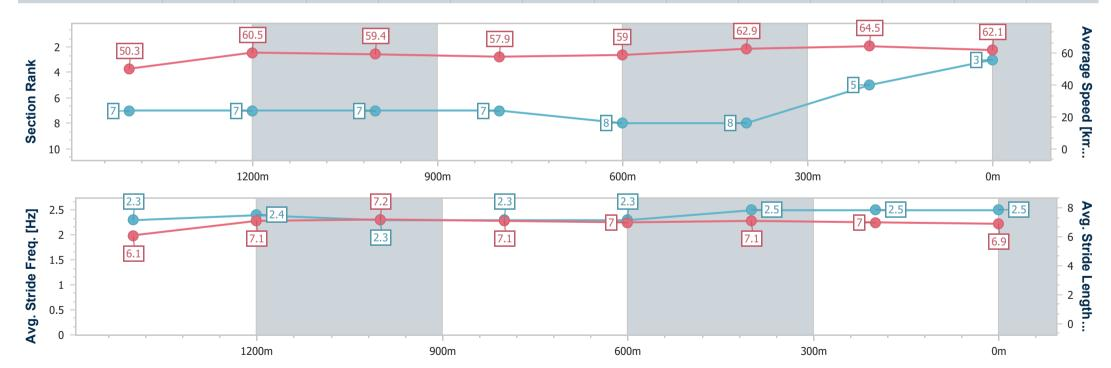
Race 3: SKY RACING Class 3 Handicap - 1650m



BRISBANE RACING CLUB

Track Rating: Soft 5, Weather: Fine, Rail Position: +9m Entire

Section	Overall	1400m	1200m	1000m	800m	600m	400m	200m			
Section Times	1:40.88 [3] (0:17.89)	1:22.99 [7] (0:11.86)	1:11.13 [7] (0:12.11)	0:59.02 [7] (0:12.48)	0:46.54 [7] (0:12.27)	0:34.27 [8] (0:11.48)	0:22.79 [8] (0:11.14)	0:11.65 [5] (0:11.65)			
Average Speed [km/h]	50.3	60.5	59.4	57.9	59.0	62.9	64.5	62.1			
Top Speed [km/h]	62.7	61.5	60.3	59.1	61.3	63.8	65.3	65.1			
Avg. Dist. to Rail [m]	2.0	0.5	0.5	0.9	1.0	0.3	1.5	2.1			
Avg. Stride Freq. [Hz]	2.3	2.4	2.3	2.3	2.3	2.5	2.5	2.5			
Avg. Stride Length [m]	6.1	7.1	7.2	7.1	7.0	7.1	7.0	6.9			



Report Created: Wed 6 March 2024 17:56 GMT+10

[] Ranking at each section and finish

-:--- No data available at this section

NA No data available



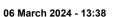
Page 5/11



Horse/Jockey Name	Veandechance						
Final Rank	4						
Fastest Section Time (Section)	0:11.01 (400m)						
Top Speed [km/h] (Section)	66.7 (400m)						
Pace State	Finished						



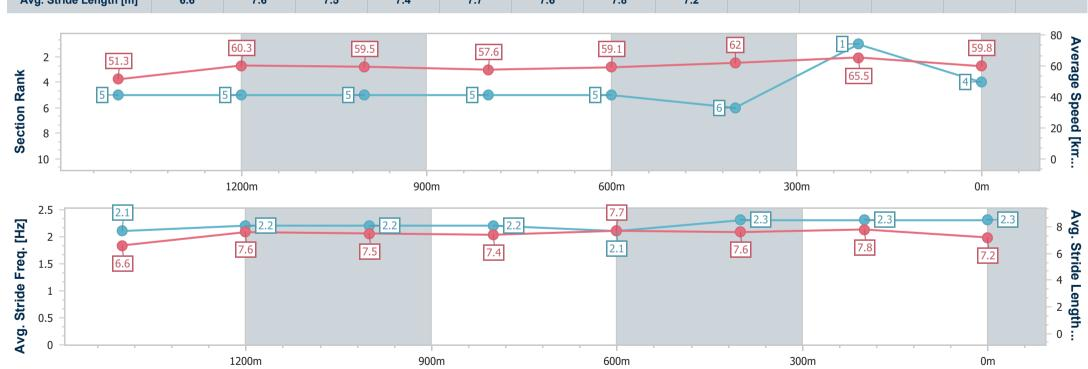
Race 3: SKY RACING Class 3 Handicap - 1650m



Track Rating: Soft 5, Weather: Fine, Rail Position: +9m Entire



Section	Overall	1400m	1200m	1000m	800m	600m	400m	200m			
Section Times	1:41.08 [4] (0:17.55)	1:23.53 [5] (0:11.94)	1:11.59 [5] (0:12.13)	0:59.46 [5] (0:12.53)	0:46.93 [5] (0:12.27)	0:34.66 [5] (0:11.59)	0:23.07 [6] (0:11.01)	0:12.06 [1] (0:12.06)			
Average Speed [km/h]	51.3	60.3	59.5	57.6	59.1	62.0	65.5	59.8			
Top Speed [km/h]	63.4	61.6	60.1	58.7	61.8	65.0	66.7	64.8			
Avg. Dist. to Rail [m]	0.4	0.7	1.6	1.6	0.8	0.3	2.6	3.4			
Avg. Stride Freq. [Hz]	2.1	2.2	2.2	2.2	2.1	2.3	2.3	2.3			
Avg. Stride Length [m]	6.6	7.6	7.5	7.4	7.7	7.6	7.8	7.2			



Report Created: Wed 6 March 2024 17:56 GMT+10

Ranking at each section and finish [] No data available at this section

No data available NA

-:----



Page 6/11



Horse/Jockey Name Ella Te Ama Final Rank 5 Fastest Section Time (Section) 0:11.26 (400m) Top Speed [km/h] (Section) 66.4 (400m) Race State Finished



Doomben QLD Professional

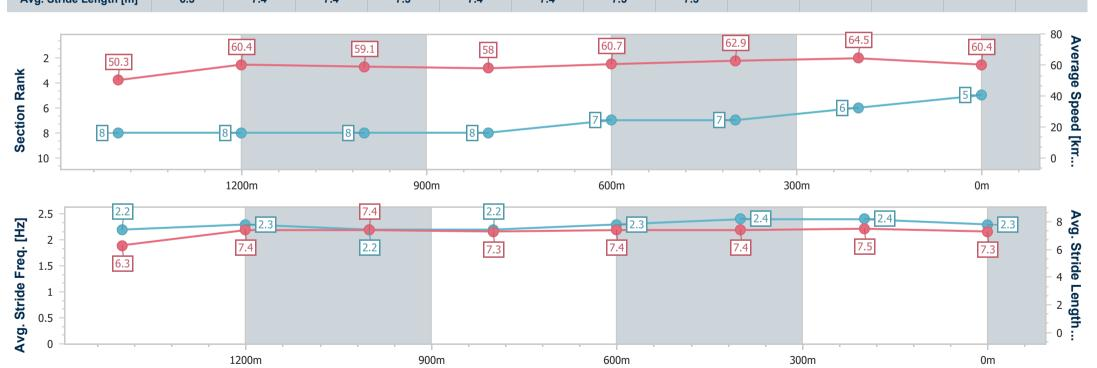
Race 3: SKY RACING Class 3 Handicap - 1650m



Track Rating: Soft 5, Weather: Fine, Rail Position: +9m Entire



Section	Overall	1400m	1200m	1000m	800m	600m	400m	200m			
Section Times	1:41.19 [5] (0:17.92)	1:23.27 [8] (0:11.91)	1:11.36 [8] (0:12.22)	0:59.14 [8] (0:12.43)	0:46.71 [8] (0:12.02)	0:34.69 [7] (0:11.53)	0:23.16 [7] (0:11.26)	0:11.90 [6] (0:11.90)			
Average Speed [km/h]	50.3	60.4	59.1	58.0	60.7	62.9	64.5	60.4			
Top Speed [km/h]	62.4	61.9	60.1	60.0	61.3	64.6	66.4	63.6			
Avg. Dist. to Rail [m]	3.3	0.3	1.6	1.8	2.0	1.8	3.8	4.5			
Avg. Stride Freq. [Hz]	2.2	2.3	2.2	2.2	2.3	2.4	2.4	2.3			
Avg. Stride Length [m]	6.3	7.4	7.4	7.3	7.4	7.4	7.5	7.3			



Report Created: Wed 6 March 2024 17:56 GMT+10

[] Ranking at each section and finish

-:--- No data available at this section

NA No data available



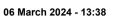
Page 7/11



Horse/Jockey Name	Never Island
Final Rank	6
Fastest Section Time (Section)	0:11.44 (400m)
Top Speed [km/h] (Section)	64.0 (400m)
Race State	Finished



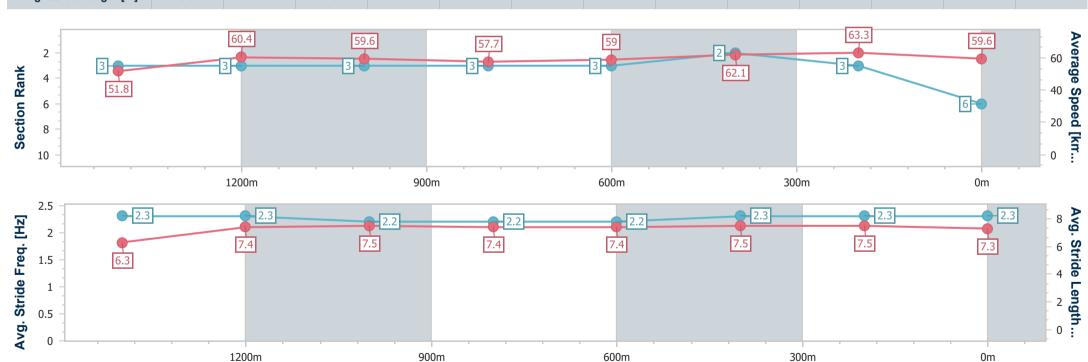
Race 3: SKY RACING Class 3 Handicap - 1650m



Track Rating: Soft 5, Weather: Fine, Rail Position: +9m Entire



Section	Overall	1400m	1200m	1000m	800m	600m	400m	200m			
Section Times	1:41.20 [6] (0:17.34)	1:23.86 [3] (0:11.84)	1:12.02 [3] (0:12.12)	0:59.90 [3] (0:12.43)	0:47.47 [3] (0:12.27)	0:35.20 [3] (0:11.68)	0:23.52 [2] (0:11.44)	0:12.08 [3] (0:12.08)			
Average Speed [km/h]	51.8	60.4	59.6	57.7	59.0	62.1	63.3	59.6			
Top Speed [km/h]	61.9	61.4	60.6	58.7	62.3	63.1	64.0	62.5			
Avg. Dist. to Rail [m]	1.4	1.0	0.4	0.3	0.7	1.9	3.3	3.5			
Avg. Stride Freq. [Hz]	2.3	2.3	2.2	2.2	2.2	2.3	2.3	2.3			
Avg. Stride Length [m]	6.3	7.4	7.5	7.4	7.4	7.5	7.5	7.3			



Report Created: Wed 6 March 2024 17:56 GMT+10

[] Ranking at each section and finish

-:--- No data available at this section

NA No data available



Page 8/11



Horse/Jockey Name Vancity Final Rank 7 Fastest Section Time (Section) Top Speed [km/h] (Section) Race State Vancity 6 64.7 (400m) Finished



Doomben QLD Professional

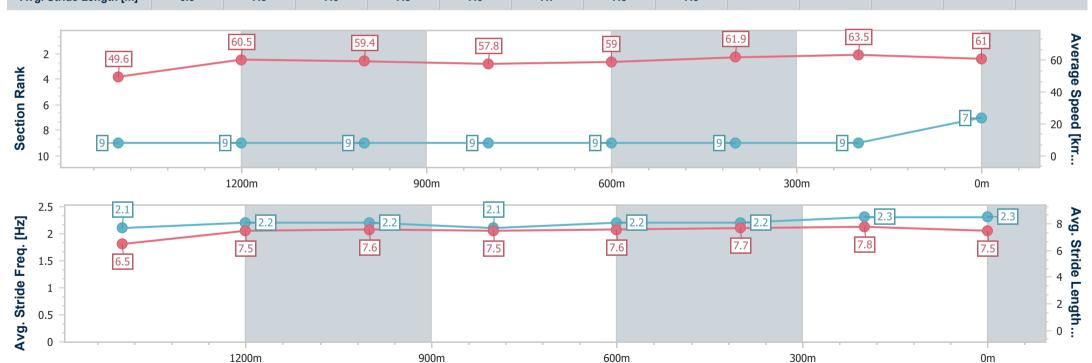
Race 3: SKY RACING Class 3 Handicap - 1650m



Track Rating: Soft 5, Weather: Fine, Rail Position: +9m Entire



Section	Overall	1400m	1200m	1000m	800m	600m	400m	200m			
Section Times	1:41.45 [7] (0:18.10)	1:23.35 [9] (0:11.82)	1:11.53 [9] (0:12.13)	0:59.40 [9] (0:12.43)	0:46.97 [9] (0:12.26)	0:34.71 [9] (0:11.57)	0:23.14 [9] (0:11.32)	0:11.82 [9] (0:11.82)			
Average Speed [km/h]	49.6	60.5	59.4	57.8	59.0	61.9	63.5	61.0			
Top Speed [km/h]	61.3	61.5	60.0	58.8	60.6	62.6	64.7	63.7			
Avg. Dist. to Rail [m]	1.2	0.9	0.5	0.6	0.3	0.6	2.6	5.2			
Avg. Stride Freq. [Hz]	2.1	2.2	2.2	2.1	2.2	2.2	2.3	2.3			
Avg. Stride Length [m]	6.5	7.5	7.6	7.5	7.6	7.7	7.8	7.5			



Report Created: Wed 6 March 2024 17:56 GMT+10

[] Ranking at each section and finish

-:--- No data available at this section

NA No data available



Page 9/11



Horse/Jockey Name Final Rank Fastest Section Time (Section) Top Speed [km/h] (Section) Race State Diesel 8 0:11.65 (400m) 67.0 (Overall) Finished



Doomben QLD Professional

Race 3: SKY RACING Class 3 Handicap - 1650m

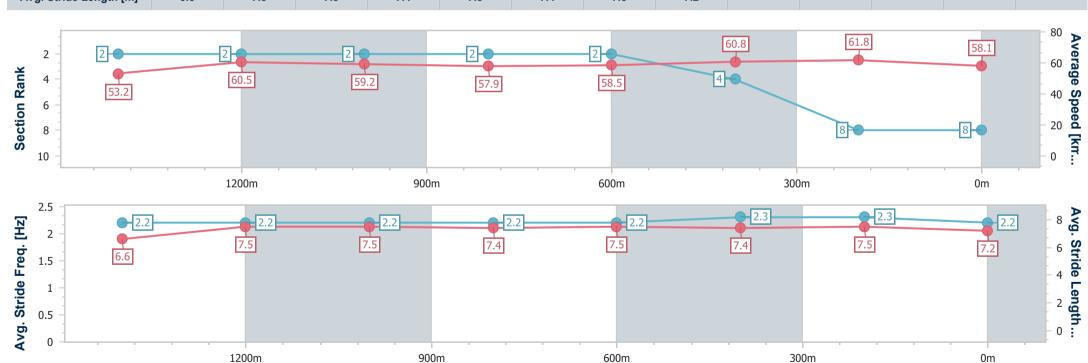


RACING CLUB

06 March 2024 - 13:38

Track Rating: Soft 5, Weather: Fine, Rail Position: +9m Entire

Section	Overall	1400m	1200m	1000m	800m	600m	400m	200m			
Section Times	1:41.80 [8] (0:16.95)	1:24.85 [2] (0:12.00)	1:12.85 [2] (0:12.17)	1:00.68 [2] (0:12.46)	0:48.22 [2] (0:12.37)	0:35.85 [2] (0:11.81)	0:24.04 [4] (0:11.65)	0:12.39 [8] (0:12.39)			
Average Speed [km/h]	53.2	60.5	59.2	57.9	58.5	60.8	61.8	58.1			
Top Speed [km/h]	67.0	62.1	60.6	59.0	60.5	61.9	63.2	61.4			
Avg. Dist. to Rail [m]	2.5	1.3	2.1	1.7	0.6	0.3	0.7	0.6			
Avg. Stride Freq. [Hz]	2.2	2.2	2.2	2.2	2.2	2.3	2.3	2.2			
Avg. Stride Length [m]	6.6	7.5	7.5	7.4	7.5	7.4	7.5	7.2			



Report Created: Wed 6 March 2024 17:56 GMT+10

[] Ranking at each section and finish

-:--.- No data available at this section





Horse/Jockey Name Final Rank Fastest Section Time (Section) Top Speed [km/h] (Section) Race State Northern Decree 0:11.77 (1400m) 66.2 (Overall) Finished



Doomben QLD Professional

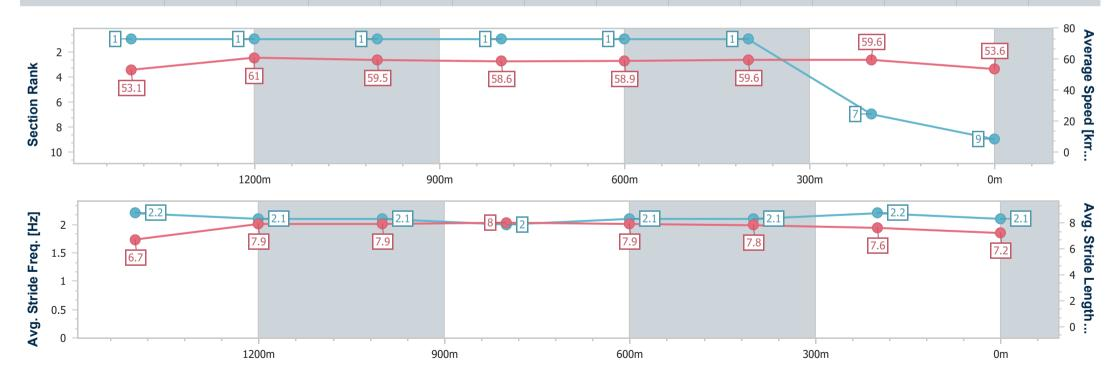
Race 3: SKY RACING Class 3 Handicap - 1650m





Track Rating: Soft 5, Weather: Fine, Rail Position: +9m Entire

Section	Overall	1400m	1200m	1000m	800m	600m	400m	200m
Section Times	1:42.83 [9] (0:16.93)	1:25.90 [1] (0:11.77)	1:14.13 [1] (0:12.13)	1:02.00 [1] (0:12.32)	0:49.68 [1] (0:12.25)	0:37.43 [1] (0:11.97)	0:25.46 [1] (0:12.02)	0:13.44 [7] (0:13.44)
Average Speed [km/h]	53.1	61.0	59.5	58.6	58.9	59.6	59.6	53.6
Top Speed [km/h]	66.2	62.8	60.6	59.2	59.5	59.9	60.6	58.0
Avg. Dist. to Rail [m]	0.8	0.2	0.5	0.6	0.3	1.0	1.6	1.2
Avg. Stride Freq. [Hz]	2.2	2.1	2.1	2.0	2.1	2.1	2.2	2.1
Avg. Stride Length [m]	6.7	7.9	7.9	8.0	7.9	7.8	7.6	7.2



Report Created: Wed 6 March 2024 17:56 GMT+10

[] Ranking at each section and finish

-:--.- No data available at this section

NA No data available



Page 11/11



Race 4: OPERA QLD REGIONAL TOUR AT EF QTIS Three-Year-Old Colts and Geldings Maiden Plate - 1200m

06 March 2024 - 14:14



Track Rating: Soft 5, Weather: Fine, Rail Position: +9m

Section Field		5				Overall 1:10.64 (0:13.51)	1000m 0:57.13 (0:10.86)	800m 0:46.27 (0:11.54)	600m 0:34.73 (0:11.67)	400m 0:23.06 (0:11.13)	200m 0:11.93 (0:11.93)		Last 600m 0:34.73	
Rank	TAB	Horse/Jockey	Barrier	Top Speed [km/h]	Fastest Section							Margin		Distance Travelled [m]
1	8	METALART	8	69.0	0:10.86	1:10.64 [1]	0:57.13 [1]	0:46.27 [1]	0:34.73 [1]	0:23.06 [1]	0:11.93 [1]	1:10.64	0:34.73	
		Michael Rodd		Overall	1000m	(0:13.51)	(0:10.86)	(0:11.54)	(0:11.67)	(0:11.13)	(0:11.93)			
2	1	ABOUT TO EXPLODE	1	67.0	0:10.94	1:10.92 [2]	0:56.61 [11]	0:45.67 [10]	0:34.09 [10]	0:22.59 [8]	0:11.61 [6]	1.65L	0:34.09	-1
		James Orman		1000m	1000m	(0:14.31)	(0:10.94)	(0:11.58)	(0:11.50)	(0:10.98)	(0:11.61)			
3	2	ADRANOS	2	68.0	0:10.86	1:10.96 [3]	0:57.23 [4]	0:46.37 [4]	0:34.73 [4]	0:23.07 [5]	0:11.80 [4]	1.89L	0:34.73	+2
		Ryan Maloney		1000m	1000m	(0:13.73)	(0:10.86)	(0:11.64)	(0:11.66)	(0:11.27)	(0:11.80)			
4	9	PHAROAH'S PROPHECY	9	67.6	0:10.88	1:11.01 [4]	0:57.23 [5]	0:46.35 [5]	0:34.74 [5]	0:23.18 [3]	0:12.02 [2]	2.15L	0:34.74	-1
		Kyle Wilson-Taylor		1000m	1000m	(0:13.78)	(0:10.88)	(0:11.61)	(0:11.56)	(0:11.16)	(0:12.02)			
5	5	HE GOES BOOM	5	67.4	0:10.96	1:11.28 [5]	0:57.28 [7]	0:46.32 [7]	0:34.80 [6]	0:23.21 [6]	0:11.98 [5]	3.76L	0:34.80	-2
		Damien Thornton		1000m	1000m	(0:14.00)	(0:10.96)	(0:11.52)	(0:11.59)	(0:11.23)	(0:11.98)			
6	10	TIPPED OFF	10	68.2	0:10.94	1:11.34 [6]	0:57.80 [2]	0:46.86 [2]	0:35.27 [2]	0:23.64 [2]	0:12.25 [3]	4.13L	0:35.27	+3
		Cejay Graham		Overall	1000m	(0:13.54)	(0:10.94)	(0:11.59)	(0:11.63)	(0:11.39)	(0:12.25)			
7	15	PRICE COST	15	65.7	0:11.10	1:11.41 [7]	0:57.20 [10]	0:46.10 [11]	0:34.55 [11]	0:22.87 [11]	0:11.72 [9]	4.51L	0:34.55	+4
		Elione Chaves		Overall	1000m	(0:14.21)	(0:11.10)	(0:11.55)	(0:11.68)	(0:11.15)	(0:11.72)			
8	12	ZIN ZAN READY	12	67.1	0:11.05	1:12.08 [8]	0:57.63 [12]	0:46.58 [12]	0:35.19 [12]	0:23.45 [12]	0:12.05 [11]	8.42L	0:35.19	+9
		Kirk Matheson		1000m	1000m	(0:14.45)	(0:11.05)	(0:11.39)	(0:11.74)	(0:11.40)	(0:12.05)			
9	4	FAST AS STEEL	4	67.6	0:10.86	1:12.20 [9]	0:58.13 [9]	0:47.27 [6]	0:35.65 [7]	0:24.02 [7]	0:12.58 [8]	9.17L	0:35.65	+3
		Robbie Dolan		1000m	1000m	(0:14.07)	(0:10.86)	(0:11.62)	(0:11.63)	(0:11.44)	(0:12.58)			
10	3	BOOM IN THE DARK	3	67.0	0:10.97	1:12.25 [10]	0:58.66 [3]	0:47.69 [3]	0:36.07 [3]	0:24.40 [4]	0:12.76 [7]	9.43L	0:36.07	+5
		Angela Jones		Overall	1000m	(0:13.59)	(0:10.97)	(0:11.62)	(0:11.67)	(0:11.64)	(0:12.76)			

Scratched: Sobute (#14), Towers Hill (#16), Mean Approach (#7), Vautin (#11), Grape Expectations (#19), It's Raining Again (#6), Golden Image (#17)

Report Created: Wed 6 March 2024 15:31 GMT+10 (Note: Timing is based on position data)

[] Ranking at each section and finish .:-..- No data available at this section

NA No data available

SCN Saddle cloth number
DNF Did not finish

DNT Did not track



Page 1/14



Race 4: OPERA QLD REGIONAL TOUR AT EF QTIS Three-Year-Old Colts and Geldings Maiden Plate - 1200m

06 March 2024 - 14:14



Track Rating: Soft 5, Weather: Fine, Rail Position: +9m

Section Field	on Times	S				Overall 1:10.64 (0:13.51)	1000m 0:57.13 (0:10.86)	800m 0:46.27 (0:11.54)	600m 0:34.73 (0:11.67)	400m 0:23.06 (0:11.13)	200m 0:11.93 (0:11.93)		Last 600m 0:34.73	
Rank	TAE	3 Horse/Jockey	Barrier	Top Speed [km/h]	Fastest Section							Margin		Distance Travelled [m]
11	18	TARIFF	18	65.9	0:11.06	1:12.73 [11]	0:58.66 [8]	0:47.60 [8]	0:36.04 [8]	0:24.32 [9]	0:12.70 [10]	12.28L	0:36.04	+2
		Samantha Collett		1000m	1000m	(0:14.07)	(0:11.06)	(0:11.56)	(0:11.72)	(0:11.62)	(0:12.70)			
12	13	MOONLIGHT KICKS	13	66.0	0:11.14	1:12.96 [12]	0:58.96 [6]	0:47.82 [9]	0:36.21 [9]	0:24.44 [10]	0:12.79 [12]	13.63L	0:36.21	+4
		Jake Bayliss		1000m	1000m	(0:14.00)	(0:11.14)	(0:11.61)	(0:11.77)	(0:11.65)	(0:12.79)			

Scratched: Sobute (#14), Towers Hill (#16), Mean Approach (#7), Vautin (#11), Grape Expectations (#19), It's Raining Again (#6), Golden Image (#17)









Horse/Jockey Name	Metalart
Final Rank	1
Fastest Section Time (Section)	0:10.86 (1000m)
Top Speed [km/h] (Section)	69.0 (Overall)
Race State	Finished



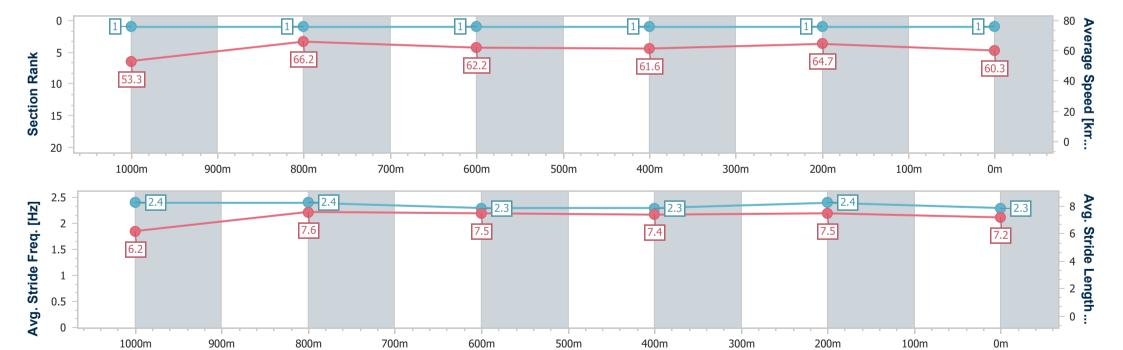
Race 4: OPERA QLD REGIONAL TOUR AT EF QTIS Three-Year-Old Colts and Geldings Maiden Plate - 1200m

06 March 2024 - 14:14



Track Rating: Soft 5, Weather: Fine, Rail Position: +9m

Section	Overall	1000m	800m	600m	400m	200m				
Section Times	1:10.64 [1] (0:13.51)	0:57.13 [1] (0:10.86)	0:46.27 [1] (0:11.54)	0:34.73 [1] (0:11.67)	0:23.06 [1] (0:11.13)	0:11.93 [1] (0:11.93)				
Average Speed [km/h]	53.3	66.2	62.2	61.6	64.7	60.3				
Top Speed [km/h]	69.0	68.8	62.6	62.6	65.4	64.2	·			
Avg. Dist. to Rail [m]	3.8	0.4	0.7	0.3	0.5	0.6				
Avg. Stride Freq. [Hz]	2.4	2.4	2.3	2.3	2.4	2.3				
Avg. Stride Length [m]	6.2	7.6	7.5	7.4	7.5	7.2				



Report Created: Wed 6 March 2024 15:31 GMT+10

[] Ranking at each section and finish

-:--- No data available at this section





Horse/Jockey Name About To Explode Final Rank 2 Fastest Section Time (Section) 0:10.94 (1000m) Top Speed [km/h] (Section) 67.0 (1000m) Race State Finished



Doomben QLD Professional

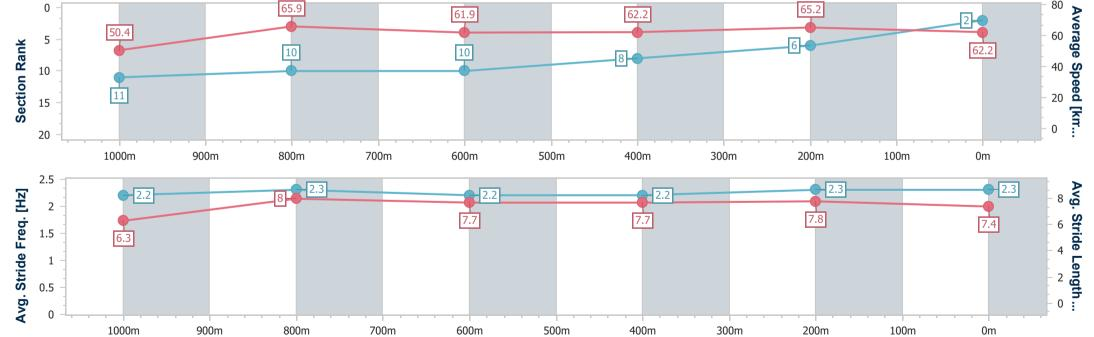
Race 4: OPERA QLD REGIONAL TOUR AT EF QTIS Three-Year-Old Colts and Geldings Maiden Plate - 1200m

06 March 2024 - 14:14



Track Rating: Soft 5, Weather: Fine, Rail Position: +9m

Section	Overall	1000m	800m	600m	400m	200m			
Section Times	1:10.92 [2] (0:14.31)	0:56.61 [11] (0:10.94)	0:45.67 [10] (0:11.58)	0:34.09 [10] (0:11.50)	0:22.59 [8] (0:10.98)	0:11.61 [6] (0:11.61)			
Average Speed [km/h]	50.4	65.9	61.9	62.2	65.2	62.2			
Top Speed [km/h]	66.1	67.0	65.1	64.4	66.9	63.7			
Avg. Dist. to Rail [m]	4.2	0.3	0.7	1.3	1.7	3.0			
Avg. Stride Freq. [Hz]	2.2	2.3	2.2	2.2	2.3	2.3			
Avg. Stride Length [m]	6.3	8.0	7.7	7.7	7.8	7.4			



Report Created: Wed 6 March 2024 15:31 GMT+10

[] Ranking at each section and finish

-:--- No data available at this section



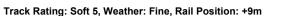


Horse/Jockey Name	Adranos
Final Rank	3
Fastest Section Time (Section)	0:10.86 (1000m)
Top Speed [km/h] (Section)	68.0 (1000m)
Race State	Finished



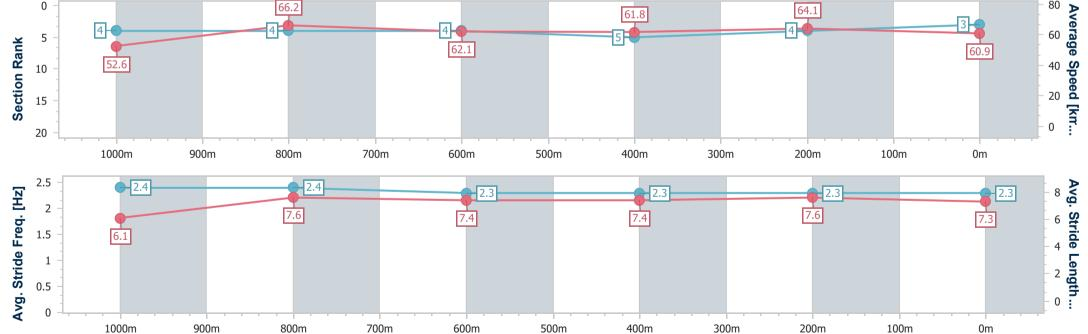
Race 4: OPERA QLD REGIONAL TOUR AT EF QTIS Three-Year-Old Colts and Geldings Maiden Plate - 1200m

06 March 2024 - 14:14





Section	Overall	1000m	800m	600m	400m	200m			
Section Times	1:10.96 [3] (0:13.73)	0:57.23 [4] (0:10.86)	0:46.37 [4] (0:11.64)	0:34.73 [4] (0:11.66)	0:23.07 [5] (0:11.27)	0:11.80 [4] (0:11.80)			
Average Speed [km/h]	52.6	66.2	62.1	61.8	64.1	60.9			
Top Speed [km/h]	66.8	68.0	64.1	63.0	65.3	63.5			
Avg. Dist. to Rail [m]	5.2	0.5	0.4	0.2	1.7	2.1			
Avg. Stride Freq. [Hz]	2.4	2.4	2.3	2.3	2.3	2.3			
Avg. Stride Length [m]	6.1	7.6	7.4	7.4	7.6	7.3			



Report Created: Wed 6 March 2024 15:31 GMT+10

[] Ranking at each section and finish

-:--- No data available at this section





Horse/Jockey Name	Pharoah's Prophecy
Final Rank	4
Fastest Section Time (Section)	0:10.88 (1000m)
Top Speed [km/h] (Section)	67.6 (1000m)
Race State	Finished



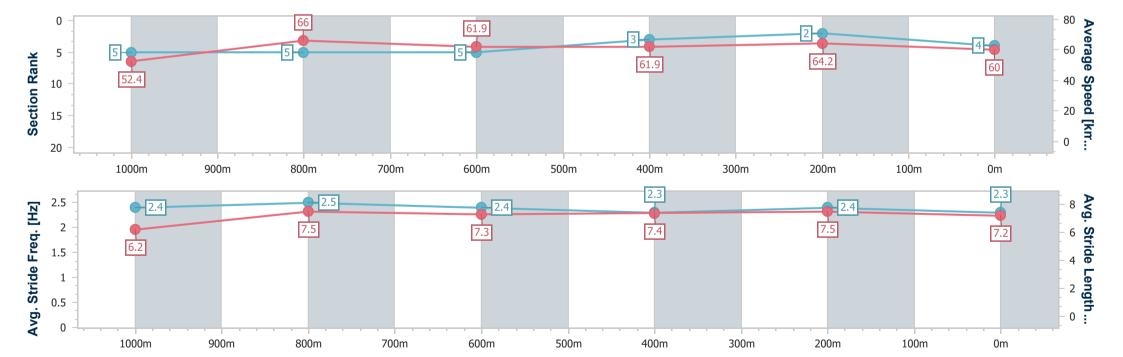
Race 4: OPERA QLD REGIONAL TOUR AT EF QTIS Three-Year-Old Colts and Geldings Maiden Plate - 1200m

06 March 2024 - 14:14



Track Rating: Soft 5, Weather: Fine, Rail Position: +9m

Section	Overall	1000m	800m	600m	400m	200m
Section Times	1:11.01 [4] (0:13.78)	0:57.23 [5] (0:10.88)	0:46.35 [5] (0:11.61)	0:34.74 [5] (0:11.56)	0:23.18 [3] (0:11.16)	0:12.02 [2] (0:12.02)
Average Speed [km/h]	52.4	66.0	61.9	61.9	64.2	60.0
Top Speed [km/h]	67.3	67.6	63.7	63.1	65.4	63.5
Avg. Dist. to Rail [m]	1.7	0.5	0.5	1.1	2.7	2.0
Avg. Stride Freq. [Hz]	2.4	2.5	2.4	2.3	2.4	2.3
Avg. Stride Length [m]	6.2	7.5	7.3	7.4	7.5	7.2



Report Created: Wed 6 March 2024 15:31 GMT+10

[] Ranking at each section and finish

-:--- No data available at this section

NA No data available



Page 6/14



Horse/Jockey Name	He Goes Boom
Final Rank	5
Fastest Section Time (Section)	0:10.96 (1000m)
Top Speed [km/h] (Section)	67.4 (1000m)
Race State	Finished



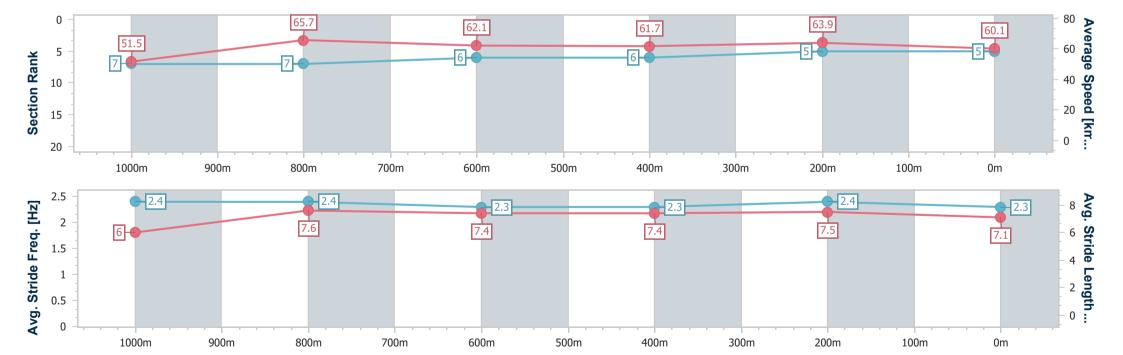
Race 4: OPERA QLD REGIONAL TOUR AT EF QTIS Three-Year-Old Colts and Geldings Maiden Plate - 1200m

06 March 2024 - 14:14



Track Rating: Soft 5, Weather: Fine, Rail Position: +9m

Section	Overall	1000m	800m	600m	400m	200m				
Section Times	1:11.28 [5] (0:14.00)	0:57.28 [7] (0:10.96)	0:46.32 [7] (0:11.52)	0:34.80 [6] (0:11.59)	0:23.21 [6] (0:11.23)	0:11.98 [5] (0:11.98)				
Average Speed [km/h]	51.5	65.7	62.1	61.7	63.9	60.1				
Top Speed [km/h]	65.3	67.4	64.1	62.8	64.8	63.6				
Avg. Dist. to Rail [m]	1.0	0.4	0.8	1.4	1.7	1.6				
Avg. Stride Freq. [Hz]	2.4	2.4	2.3	2.3	2.4	2.3		·	·	
Avg. Stride Length [m]	6.0	7.6	7.4	7.4	7.5	7.1				



Report Created: Wed 6 March 2024 15:31 GMT+10

[] Ranking at each section and finish

-:--- No data available at this section





Horse/Jockey Name	Tipped Off
Final Rank	6
Fastest Section Time (Section)	0:10.94 (1000m)
Top Speed [km/h] (Section)	68.2 (Overall)
Race State	Finished



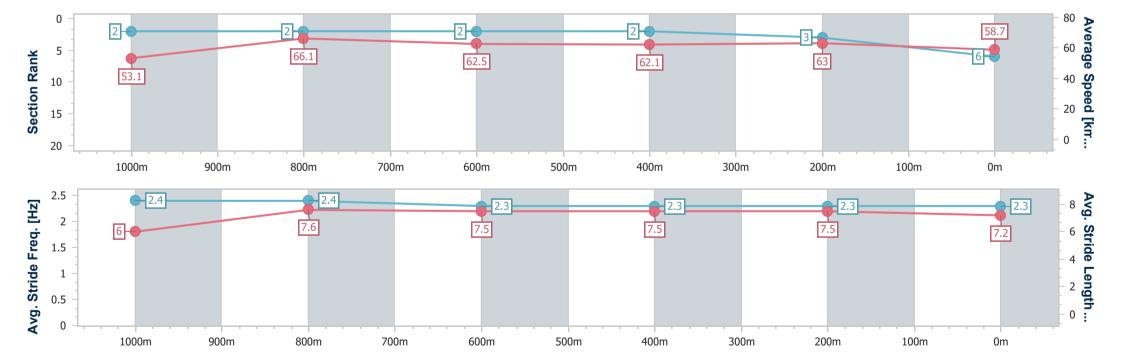
Race 4: OPERA QLD REGIONAL TOUR AT EF QTIS Three-Year-Old Colts and Geldings Maiden Plate - 1200m

06 March 2024 - 14:14



Track Rating: Soft 5, Weather: Fine, Rail Position: +9m

Section	Overall	1000m	800m	600m	400m	200m			
Section Times	1:11.34 [6] (0:13.54)	0:57.80 [2] (0:10.94)	0:46.86 [2] (0:11.59)	0:35.27 [2] (0:11.63)	0:23.64 [2] (0:11.39)	0:12.25 [3] (0:12.25)			
Average Speed [km/h]	53.1	66.1	62.5	62.1	63.0	58.7			
Top Speed [km/h]	68.2	68.1	63.1	63.3	63.9	61.7			
Avg. Dist. to Rail [m]	4.3	1.5	1.2	0.7	0.7	0.4			
Avg. Stride Freq. [Hz]	2.4	2.4	2.3	2.3	2.3	2.3			
Avg. Stride Length [m]	6.0	7.6	7.5	7.5	7.5	7.2			



Report Created: Wed 6 March 2024 15:31 GMT+10

[] Ranking at each section and finish

-:--- No data available at this section





Horse/Jockey Name	Price Cost
Final Rank	7
Fastest Section Time (Section)	0:11.10 (1000m)
Top Speed [km/h] (Section)	65.7 (Overall)
Raco Stato	Finished



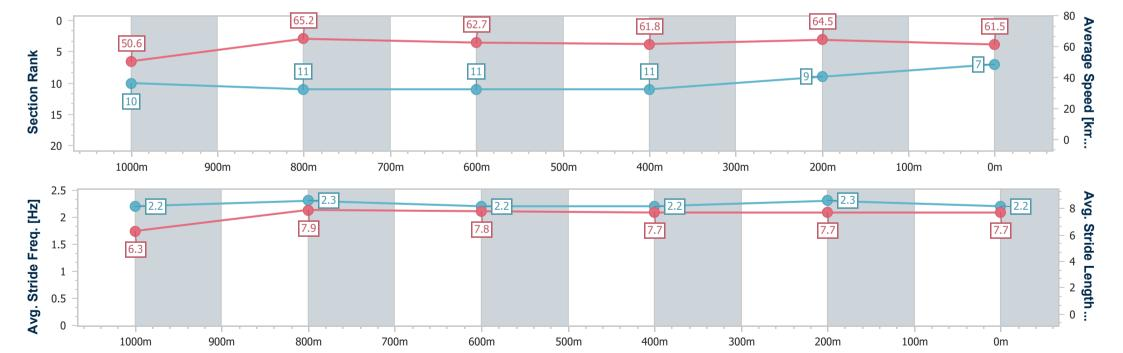
Race 4: OPERA QLD REGIONAL TOUR AT EF QTIS Three-Year-Old Colts and Geldings Maiden Plate - 1200m BRISBANE

06 March 2024 - 14:14



Track Rating: Soft 5, Weather: Fine, Rail Position: +9m

Section	Overall	1000m	800m	600m	400m	200m
Section Times	1:11.41 [7] (0:14.21)	0:57.20 [10] (0:11.10)	0:46.10 [11] (0:11.55)	0:34.55 [11] (0:11.68)	0:22.87 [11] (0:11.15)	0:11.72 [9] (0:11.72)
Average Speed [km/h]	50.6	65.2	62.7	61.8	64.5	61.5
Top Speed [km/h]	65.7	65.6	64.8	62.7	65.7	63.6
Avg. Dist. to Rail [m]	6.9	1.3	1.3	0.8	0.9	2.5
Avg. Stride Freq. [Hz]	2.2	2.3	2.2	2.2	2.3	2.2
Avg. Stride Length [m]	6.3	7.9	7.8	7.7	7.7	7.7



Report Created: Wed 6 March 2024 15:31 GMT+10

[] Ranking at each section and finish

No data available at this section -0----

No data available NA



Page 9/14



Horse/Jockey Name	Zin Zan Ready
Final Rank	8
Fastest Section Time (Section)	0:11.05 (1000m)
Top Speed [km/h] (Section)	67.1 (1000m)
Race State	Finished



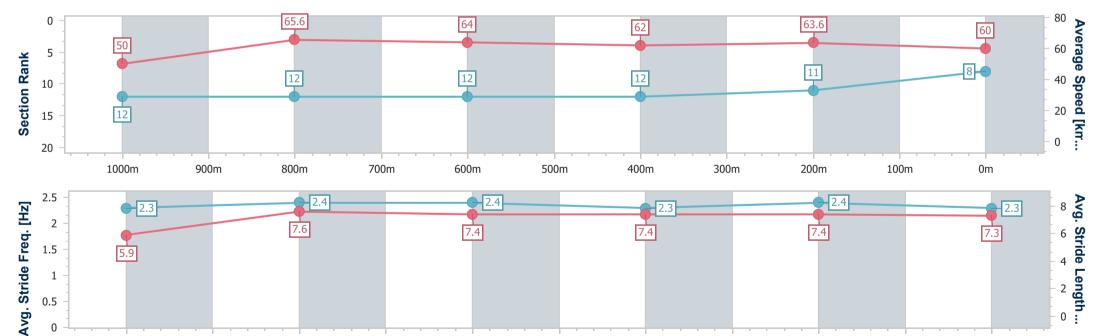
Race 4: OPERA QLD REGIONAL TOUR AT EF QTIS Three-Year-Old Colts and Geldings Maiden Plate - 1200m

06 March 2024 - 14:14



Track Rating: Soft 5, Weather: Fine, Rail Position: +9m

Section	Overall	1000m	800m	600m	400m	200m			
Section Times	1:12.08 [8] (0:14.45)	0:57.63 [12] (0:11.05)	0:46.58 [12] (0:11.39)	0:35.19 [12] (0:11.74)	0:23.45 [12] (0:11.40)	0:12.05 [11] (0:12.05)			
Average Speed [km/h]	50.0	65.6	64.0	62.0	63.6	60.0			
Top Speed [km/h]	65.8	67.1	66.7	63.0	65.2	62.5			
Avg. Dist. to Rail [m]	6.7	1.7	2.7	2.4	4.0	1.8			
Avg. Stride Freq. [Hz]	2.3	2.4	2.4	2.3	2.4	2.3			
Avg. Stride Length [m]	5.9	7.6	7.4	7.4	7.4	7.3			



500m

400m

300m

200m

Report Created: Wed 6 March 2024 15:31 GMT+10

900m

800m

700m

600m

[] Ranking at each section and finish

-:--- No data available at this section

1000m

NA No data available



0m

100m



Horse/Jockey Name	Fast As Steel
Final Rank	9
Fastest Section Time (Section)	0:10.86 (1000m)
Top Speed [km/h] (Section)	67.6 (1000m)
Race State	Finished



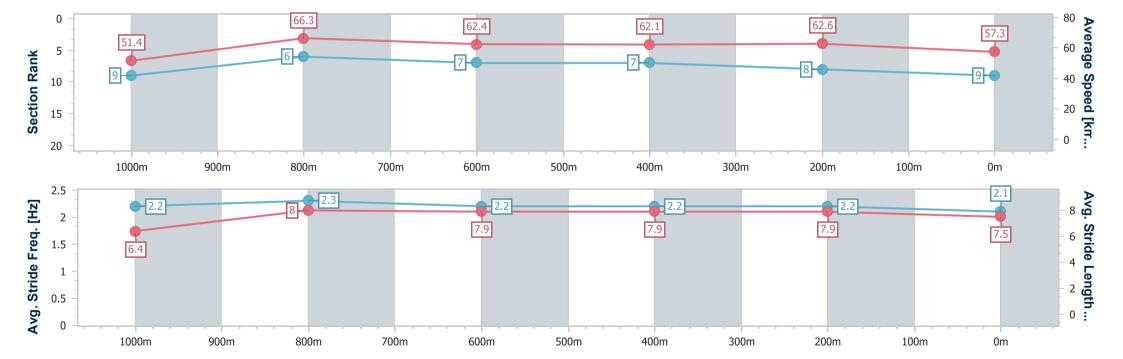
Race 4: OPERA QLD REGIONAL TOUR AT EF QTIS Three-Year-Old Colts and Geldings Maiden Plate - 1200m

06 March 2024 - 14:14

BRISBANE RACING CLUB

Track Rating: Soft 5, Weather: Fine, Rail Position: +9m

Section	Overall	1000m	800m	600m	400m	200m				
Section Times	1:12.20 [9] (0:14.07)	0:58.13 [9] (0:10.86)	0:47.27 [6] (0:11.62)	0:35.65 [7] (0:11.63)	0:24.02 [7] (0:11.44)	0:12.58 [8] (0:12.58)				
Average Speed [km/h]	51.4	66.3	62.4	62.1	62.6	57.3				
Top Speed [km/h]	67.3	67.6	64.4	62.6	64.5	60.6				
Avg. Dist. to Rail [m]	2.9	1.3	1.2	0.4	1.7	1.7				
Avg. Stride Freq. [Hz]	2.2	2.3	2.2	2.2	2.2	2.1	·			
Avg. Stride Length [m]	6.4	8.0	7.9	7.9	7.9	7.5				



Report Created: Wed 6 March 2024 15:31 GMT+10

[] Ranking at each section and finish

-:--- No data available at this section

NA No data available



Page 11/14



Horse/Jockey Name	Boom In The Dark
Final Rank	10
Fastest Section Time (Section)	0:10.97 (1000m)
Top Speed [km/h] (Section)	67.0 (Overall)
Race State	Finished



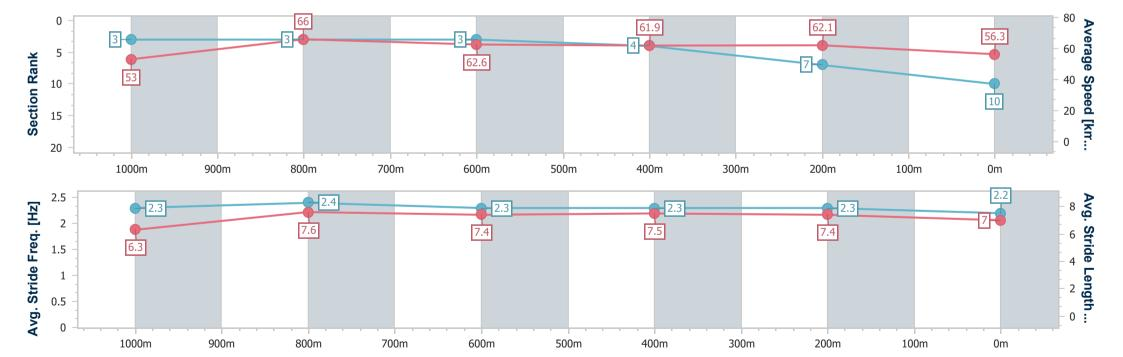
Race 4: OPERA QLD REGIONAL TOUR AT EF QTIS Three-Year-Old Colts and Geldings Maiden Plate - 1200m

06 March 2024 - 14:14



Track Rating: Soft 5, Weather: Fine, Rail Position: +9m

Section	Overall	1000m	800m	600m	400m	200m
Section Times	1:12.25 [10] (0:13.59)	0:58.66 [3] (0:10.97)	0:47.69 [3] (0:11.62)	0:36.07 [3] (0:11.67)	0:24.40 [4] (0:11.64)	0:12.76 [7] (0:12.76)
Average Speed [km/h]	53.0	66.0	62.6	61.9	62.1	56.3
Top Speed [km/h]	67.0	67.0	65.1	63.1	63.1	59.8
Avg. Dist. to Rail [m]	7.2	2.3	1.2	0.9	3.1	4.3
Avg. Stride Freq. [Hz]	2.3	2.4	2.3	2.3	2.3	2.2
Avg. Stride Length [m]	6.3	7.6	7.4	7.5	7.4	7.0



Report Created: Wed 6 March 2024 15:31 GMT+10

[] Ranking at each section and finish

-:--- No data available at this section





Horse/Jockey Name Final Rank 11 Fastest Section Time (Section) Top Speed [km/h] (Section) Race State Tariff 0:11.06 (1000m) Finished



Doomben QLD Professional

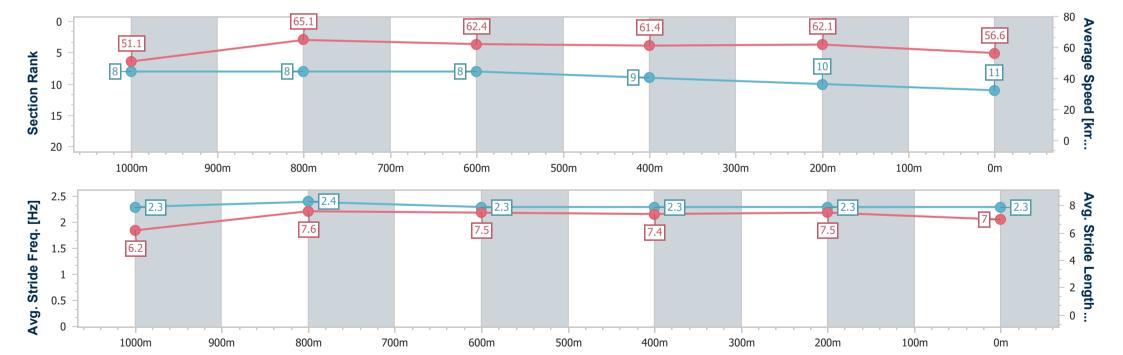
Race 4: OPERA QLD REGIONAL TOUR AT EF QTIS Three-Year-Old Colts and Geldings Maiden Plate - 1200m

06 March 2024 - 14:14

BRISBANE RACING CLUB

Track Rating: Soft 5, Weather: Fine, Rail Position: +9m

Section	Overall	1000m	800m	600m	400m	200m			
Section Times	1:12.73 [11] (0:14.07)	0:58.66 [8] (0:11.06)	0:47.60 [8] (0:11.56)	0:36.04 [8] (0:11.72)	0:24.32 [9] (0:11.62)	0:12.70 [10] (0:12.70)			
Average Speed [km/h]	51.1	65.1	62.4	61.4	62.1	56.6			
Top Speed [km/h]	64.9	65.9	64.6	63.0	63.5	60.6			
Avg. Dist. to Rail [m]	4.8	1.0	0.5	0.2	0.3	1.2			
Avg. Stride Freq. [Hz]	2.3	2.4	2.3	2.3	2.3	2.3			
Avg. Stride Length [m]	6.2	7.6	7.5	7.4	7.5	7.0			



Report Created: Wed 6 March 2024 15:31 GMT+10

[] Ranking at each section and finish

-:--- No data available at this section





Horse/Jockey Name	Moonlight Kicks
Final Rank	12
Fastest Section Time (Section)	0:11.14 (1000m)
Top Speed [km/h] (Section)	66.0 (1000m)
Race State	Finished



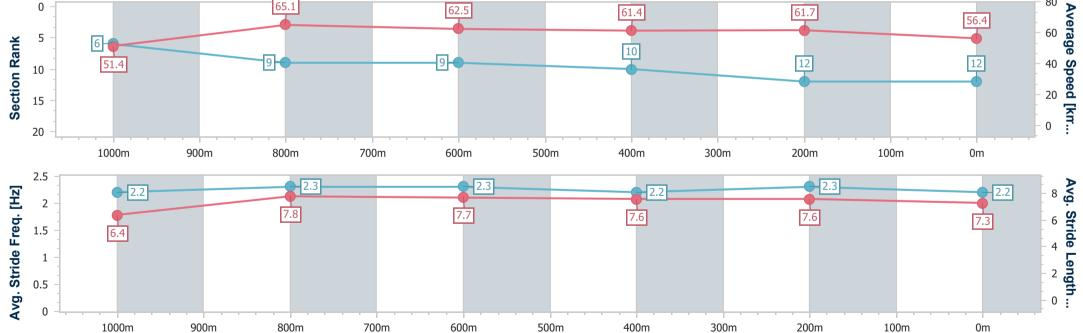
Race 4: OPERA QLD REGIONAL TOUR AT EF QTIS Three-Year-Old Colts and Geldings Maiden Plate - 1200m

06 March 2024 - 14:14

Track Rating: Soft 5, Weather: Fine, Rail Position: +9m



Section	Overall	1000m	800m	600m	400m	200m				
Section Times	1:12.96 [12] (0:14.00)	0:58.96 [6] (0:11.14)	0:47.82 [9] (0:11.61)	0:36.21 [9] (0:11.77)	0:24.44 [10] (0:11.65)	0:12.79 [12] (0:12.79)				
Average Speed [km/h]	51.4	65.1	62.5	61.4	61.7	56.4				
Top Speed [km/h]	65.1	66.0	65.2	62.1	62.6	60.6				
Avg. Dist. to Rail [m]	6.6	2.4	1.7	1.0	0.8	2.1				
Avg. Stride Freq. [Hz]	2.2	2.3	2.3	2.2	2.3	2.2				
Avg. Stride Length [m]	6.4	7.8	7.7	7.6	7.6	7.3				



Report Created: Wed 6 March 2024 15:31 GMT+10

[] Ranking at each section and finish

-:--- No data available at this section





Race 5: MM QTIS SALE MONDAY QTIS Three-Year-Old Fillies Maiden Plate - 1200m

06 March 2024 - 14:49



Track Rating: Soft 5, Weather: Fine, Rail Position: +9m

Section Field		;				Overall 1:10.88 (0:13.61)	1000m 0:57.27 (0:10.98)	800m 0:46.29 (0:11.48)	600m 0:34.81 (0:11.37)	400m 0:23.44 (0:11.41)	200m 0:12.03 (0:12.03)		Last 600m 0:34.81	
Rank	TAB	B Horse/Jockey	Barrier	Top Speed [km/h]	Fastest Section							Margin		Distance Travelled [m]
1	8	GOSPEL GIRL	8	65.7	0:11.11	1:10.88 [1]	0:57.25 [2]	0:45.92 [4]	0:34.46 [4]	0:22.84 [4]	0:11.73 [3]	1:10.88	0:34.46	
		James Orman		400m	400m	(0:13.63)	(0:11.33)	(0:11.46)	(0:11.62)	(0:11.11)	(0:11.73)			
2	3	CAXTON LASS	3	67.9	0:11.14	1:11.10 [2]	0:57.40 [3]	0:46.26 [3]	0:34.72 [3]	0:23.28 [2]	0:12.08 [2]	1.27L	0:34.72	-5
		Kyle Wilson-Taylor		1000m	1000m	(0:13.70)	(0:11.14)	(0:11.54)	(0:11.44)	(0:11.20)	(0:12.08)			
3	6	ELAEA	6	66.8	0:11.13	1:11.15 [3]	0:57.22 [6]	0:45.93 [6]	0:34.39 [7]	0:22.94 [7]	0:11.81 [4]	1.57L	0:34.39	+1
		Robbie Dolan		400m	400m	(0:13.93)	(0:11.29)	(0:11.54)	(0:11.45)	(0:11.13)	(0:11.81)			
4	5	DIBBA DOBBA	5	67.0	0:11.05	1:11.23 [4]	0:57.62 [1]	0:46.57 [2]	0:35.16 [1]	0:23.79 [1]	0:12.38 [1]	2.03L	0:35.16	-8
		Justin Huxtable		1000m	1000m	(0:13.61)	(0:11.05)	(0:11.41)	(0:11.37)	(0:11.41)	(0:12.38)			
5	1	AITUTAKI	1	66.8	0:11.17	1:11.29 [5]	0:57.27 [7]	0:46.06 [7]	0:34.65 [6]	0:23.08 [6]	0:11.91 [7]	2.41L	0:34.65	+2
		Michael Cahill		1000m	400m	(0:14.02)	(0:11.21)	(0:11.41)	(0:11.57)	(0:11.17)	(0:11.91)			
6	11	SUITE SECRET	11	66.8	0:11.23	1:11.30 [6]	0:57.42 [5]	0:46.19 [5]	0:34.68 [5]	0:23.15 [5]	0:11.92 [6]	2.45L	0:34.68	-1
		Nikita Beriman		Overall	1000m	(0:13.88)	(0:11.23)	(0:11.51)	(0:11.53)	(0:11.23)	(0:11.92)			
7	2	ARAMINTA	2	67.6	0:11.04	1:11.33 [7]	0:57.21 [9]	0:45.87 [9]	0:34.35 [9]	0:22.91 [8]	0:11.87 [8]	2.61L	0:34.35	-3
		Samantha Collett		Overall	400m	(0:14.12)	(0:11.34)	(0:11.52)	(0:11.44)	(0:11.04)	(0:11.87)			
8	13	TYPHOON TIP	13	66.1	0:11.05	1:11.45 [8]	0:57.10 [11]	0:45.64 [12]	0:34.19 [12]	0:22.79 [10]	0:11.74 [9]	3.32L	0:34.19	-4
		Nozi Tomizawa		400m	400m	(0:14.35)	(0:11.46)	(0:11.45)	(0:11.40)	(0:11.05)	(0:11.74)			
9	7	ELECTRIC ARROW	7	68.4	0:10.87	1:11.62 [9]	0:57.90 [4]	0:47.03 [1]	0:35.49 [2]	0:23.70 [3]	0:12.25 [5]	4.31L	0:35.49	+1
		Justin Stanley		1000m	1000m	(0:13.72)	(0:10.87)	(0:11.54)	(0:11.79)	(0:11.45)	(0:12.25)			
10	10	SHE'S GOT LYRICS	10	66.7	0:11.02	1:11.81 [10]	0:57.46 [11]	0:46.14 [11]	0:34.66 [11]	0:23.09 [12]	0:12.07 [10]	5.44L	0:34.66	+0
		Ryan Maloney		400m	400m	(0:14.35)	(0:11.32)	(0:11.48)	(0:11.57)	(0:11.02)	(0:12.07)			

Scratched: Torque About Magic (#15), Ready And Lucky (#17), Cool Prophet (#4), Very Swish (#12), Sombor Shuffle (#16), Risk Assessment (#19), Pele Princess (#18)

Report Created: Wed 6 March 2024 16:03 GMT+10 (Note: Timing is based on position data)

[] Ranking at each section and finish .:-..- No data available at this section

NA No data available

SCN Saddle cloth number
DNF Did not finish

DNF Did not finishDNT Did not track



Page 1/14



Race 5: MM QTIS SALE MONDAY QTIS Three-Year-Old Fillies Maiden Plate - 1200m

06 March 2024 - 14:49



Track Rating: Soft 5, Weather: Fine, Rail Position: +9m

Section Field		s				Overall 1:10.88 (0:13.61)	1000m 0:57.27 (0:10.98)	800m 0:46.29 (0:11.48)	600m 0:34.81 (0:11.37)	400m 0:23.44 (0:11.41)	200m 0:12.03 (0:12.03)		Last 600m 0:34.81	
Rank	TAE	B Horse/Jockey	Barrier	Top Speed [km/h]	Fastest Section							Margin		Distance Travelled [m]
11	9	JAMAICAN MECRAZY	9	65.7	0:11.27	1:12.06 [11]	0:57.97 [8]	0:46.58 [10]	0:35.04 [10]	0:23.36 [11]	0:12.09 [12]	6.91L	0:35.04	+6
		Angela Jones		400m	400m	(0:14.09)	(0:11.39)	(0:11.54)	(0:11.68)	(0:11.27)	(0:12.09)			
12	14	ROSEFINCH	14	66.5	0:11.28	1:13.09 [12]	0:58.96 [10]	0:47.68 [8]	0:36.19 [8]	0:24.57 [9]	0:13.14 [11]	12.99L	0:36.19	+2
		Michael Rodd		1000m	1000m	(0:14.13)	(0:11.28)	(0:11.49)	(0:11.62)	(0:11.43)	(0:13.14)			

Scratched: Torque About Magic (#15), Ready And Lucky (#17), Cool Prophet (#4), Very Swish (#12), Sombor Shuffle (#16), Risk Assessment (#19), Pele Princess (#18)

Report Created: Wed 6 March 2024 16:03 GMT+10 (Note: Timing is based on position data)



Ranking at each section and finish No data available at this section No data available SCN Saddle cloth number
DNF Did not finish
DNT Did not track





Horse/Jockey Name	Gospel Girl
Final Rank	1
Fastest Section Time (Section)	0:11.11 (400m)
Top Speed [km/h] (Section)	65.7 (400m)
Race State	Finished



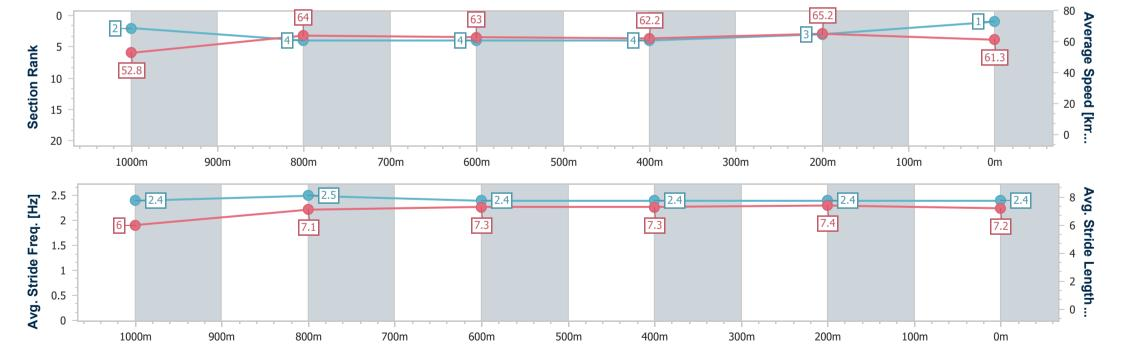
Race 5: MM QTIS SALE MONDAY QTIS Three-Year-Old Fillies Maiden Plate - 1200m

06 March 2024 - 14:49



Track Rating: Soft 5, Weather: Fine, Rail Position: +9m

Section	Overall	1000m	800m	600m	400m	200m
Section Times	1:10.88 [1] (0:13.63)	0:57.25 [2] (0:11.33)	0:45.92 [4] (0:11.46)	0:34.46 [4] (0:11.62)	0:22.84 [4] (0:11.11)	0:11.73 [3] (0:11.73)
Average Speed [km/h]	52.8	64.0	63.0	62.2	65.2	61.3
Top Speed [km/h]	65.3	65.3	64.9	64.6	65.7	65.1
Avg. Dist. to Rail [m]	2.0	1.6	0.9	0.8	1.7	0.8
Avg. Stride Freq. [Hz]	2.4	2.5	2.4	2.4	2.4	2.4
Avg. Stride Length [m]	6.0	7.1	7.3	7.3	7.4	7.2



Report Created: Wed 6 March 2024 16:03 GMT+10

[] Ranking at each section and finish

-:--- No data available at this section





Horse/Jockey Name	Caxton Lass
Final Rank	2
Fastest Section Time (Section)	0:11.14 (1000m)
Top Speed [km/h] (Section)	67.9 (1000m)
Race State	Finished



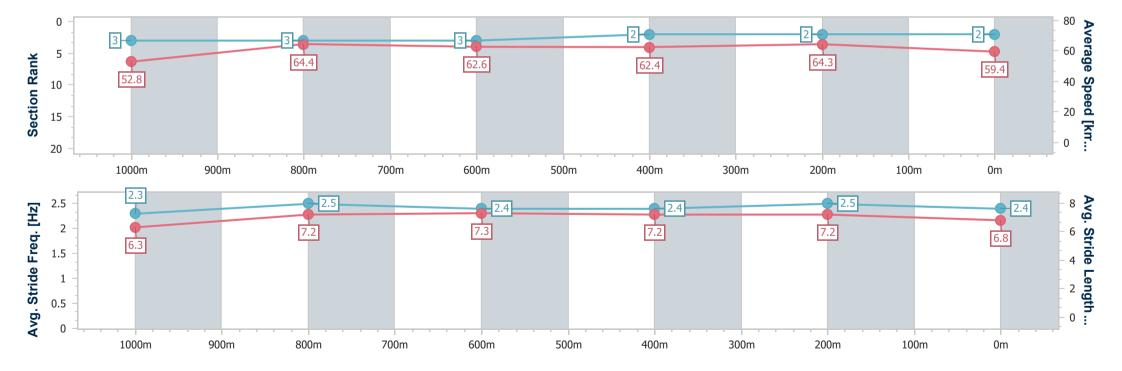
Race 5: MM QTIS SALE MONDAY QTIS Three-Year-Old Fillies Maiden Plate - 1200m

06 March 2024 - 14:49

Track Rating: Soft 5, Weather: Fine, Rail Position: +9m



Section	Overall	1000m	800m	600m	400m	200m
Section Times	1:11.10 [2] (0:13.70)	0:57.40 [3] (0:11.14)	0:46.26 [3] (0:11.54)	0:34.72 [3] (0:11.44)	0:23.28 [2] (0:11.20)	0:12.08 [2] (0:12.08)
Average Speed [km/h]	52.8	64.4	62.6	62.4	64.3	59.4
Top Speed [km/h]	67.8	67.9	64.1	63.6	64.6	63.1
Avg. Dist. to Rail [m]	0.8	0.7	0.3	1.1	1.3	0.9
Avg. Stride Freq. [Hz]	2.3	2.5	2.4	2.4	2.5	2.4
Avg. Stride Length [m]	6.3	7.2	7.3	7.2	7.2	6.8



Report Created: Wed 6 March 2024 16:03 GMT+10

[] Ranking at each section and finish

-:--- No data available at this section





Horse/Jockey Name	Elaea
Final Rank	3
Fastest Section Time (Section)	0:11.13 (400m)
Top Speed [km/h] (Section)	66.8 (400m)
Race State	Finished



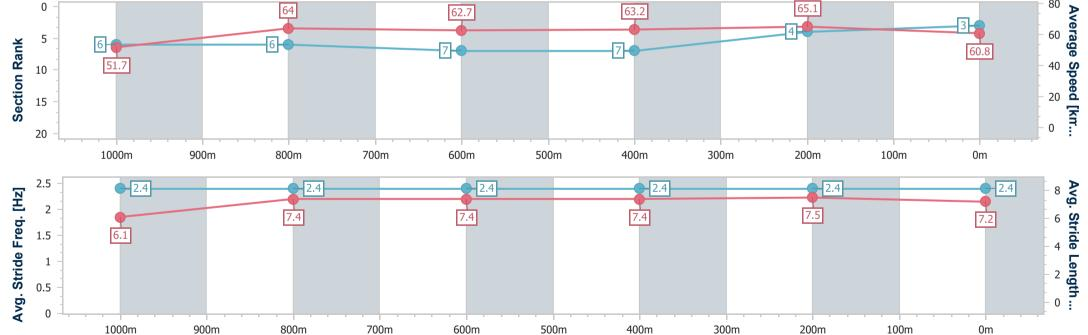
Race 5: MM QTIS SALE MONDAY QTIS Three-Year-Old Fillies Maiden Plate - 1200m

06 March 2024 - 14:49

Track Rating: Soft 5, Weather: Fine, Rail Position: +9m



11.15 [3] 0:57 0:13.93) (0:	000m 800 7.22 [6] 0:45.: :11.29) (0:11	93 [6] 0	600m 0:34.39 [7] (0:11.45)	400m 0:22.94 [7]	200m 0:11.81 [4]						
0:13.93) (0:					0:11.81 [4]						
E4.7			()	(0:11.13)	(0:11.81)						
51.7	64.0 62	.7	63.2	65.1	60.8						
66.4	66.5 63	.5	63.8	66.8	63.9						
0.4	0.6	8	1.2	1.4	1.4						
2.4	2.4 2.	4	2.4	2.4	2.4						
6.1	7.4 7.	4	7.4	7.5	7.2						
	2.4	0.4 0.6 0. 2.4 2.4 2.	0.4 0.6 0.8 2.4 2.4 2.4	0.4 0.6 0.8 1.2 2.4 2.4 2.4 2.4	0.4 0.6 0.8 1.2 1.4 2.4 2.4 2.4 2.4 2.4	0.4 0.6 0.8 1.2 1.4 1.4 2.4 2.4 2.4 2.4 2.4 2.4	0.4 0.6 0.8 1.2 1.4 1.4 2.4 2.4 2.4 2.4 2.4	0.4 0.6 0.8 1.2 1.4 1.4 2.4 2.4 2.4 2.4 2.4	0.4 0.6 0.8 1.2 1.4 1.4 2.4 2.4 2.4 2.4 2.4	0.4 0.6 0.8 1.2 1.4 1.4 2.4 2.4 2.4 2.4 2.4	0.4 0.6 0.8 1.2 1.4 1.4 2.4 2.4 2.4 2.4 2.4



Report Created: Wed 6 March 2024 16:03 GMT+10

[] Ranking at each section and finish

-:--- No data available at this section



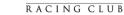


Horse/Jockey Name	Dibba Dobba
Final Rank	4
Fastest Section Time (Section)	0:11.05 (1000m)
Top Speed [km/h] (Section)	67.0 (1000m)
Race State	Finished



Race 5: MM QTIS SALE MONDAY QTIS Three-Year-Old Fillies Maiden Plate - 1200m

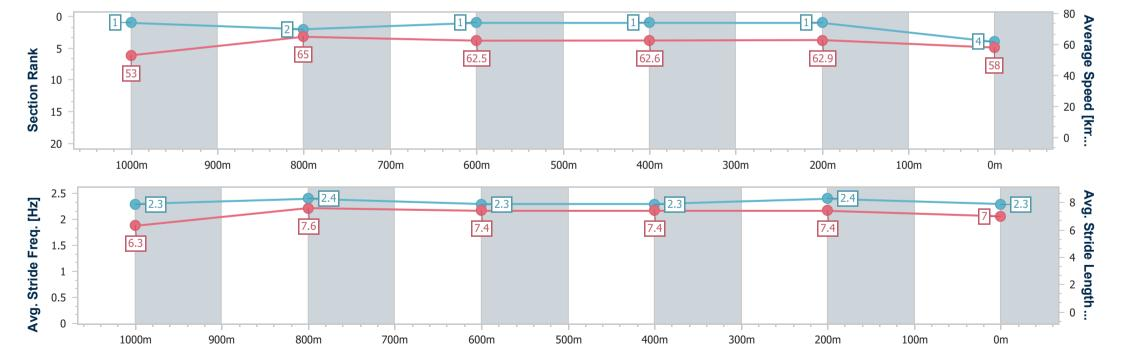




BRISBANE

Track Rating: Soft 5, Weather: Fine, Rail Position: +9m

Section	Overall	1000m	800m	600m	400m	200m				
Section Times	1:11.23 [4] (0:13.61)	0:57.62 [1] (0:11.05)	0:46.57 [2] (0:11.41)	0:35.16 [1] (0:11.37)	0:23.79 [1] (0:11.41)	0:12.38 [1] (0:12.38)				
Average Speed [km/h]	53.0	65.0	62.5	62.6	62.9	58.0				
Top Speed [km/h]	67.0	67.0	64.0	63.5	63.6	61.5				
Avg. Dist. to Rail [m]	3.8	1.0	1.2	2.3	2.4	2.4				
Avg. Stride Freq. [Hz]	2.3	2.4	2.3	2.3	2.4	2.3				
Avg. Stride Length [m]	6.3	7.6	7.4	7.4	7.4	7.0				



Report Created: Wed 6 March 2024 16:03 GMT+10

[] Ranking at each section and finish

-:--- No data available at this section

NA No data available



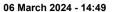
Page 6/14



Horse/Jockey Name	Aitutaki
Final Rank	5
Fastest Section Time (Section)	0:11.17 (400m)
Top Speed [km/h] (Section)	66.8 (1000m)
Race State	Finished



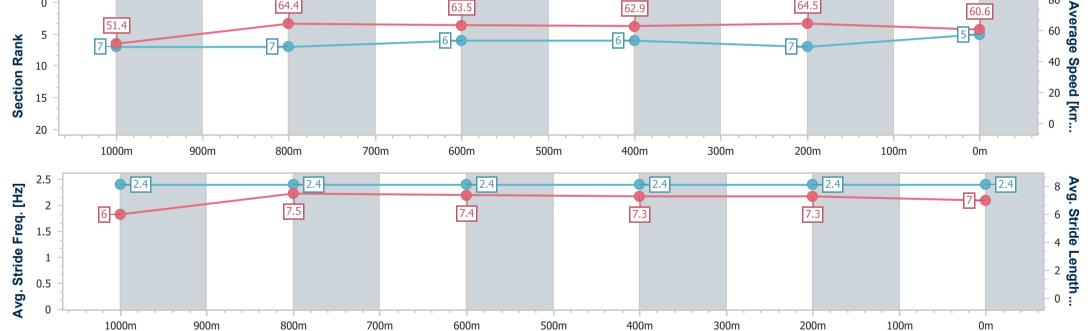
Race 5: MM QTIS SALE MONDAY QTIS Three-Year-Old Fillies Maiden Plate - 1200m



Track Rating: Soft 5, Weather: Fine, Rail Position: +9m



Section	Overall	1000m	800m	600m	400m	200m					
Section Times	1:11.29 [5] (0:14.02)	0:57.27 [7] (0:11.21)	0:46.06 [7] (0:11.41)	0:34.65 [6] (0:11.57)	0:23.08 [6] (0:11.17)	0:11.91 [7] (0:11.91)					
Average Speed [km/h]	51.4	64.4	63.5	62.9	64.5	60.6					
Top Speed [km/h]	64.1	66.8	64.5	64.7	65.8	63.3					
Avg. Dist. to Rail [m]	6.1	2.0	0.9	1.7	1.5	2.3					
Avg. Stride Freq. [Hz]	2.4	2.4	2.4	2.4	2.4	2.4					
Avg. Stride Length [m]	6.0	7.5	7.4	7.3	7.3	7.0					
											- 80
0 -		64.	.4]		63.5		62.9		64.5	60.6	80 Aver



Report Created: Wed 6 March 2024 16:03 GMT+10

[] Ranking at each section and finish

-:--- No data available at this section





Horse/Jockey Name	Suite Secret
Final Rank	6
Fastest Section Time (Section)	0:11.23 (1000m)
Top Speed [km/h] (Section)	66.8 (Overall)
Race State	Finished



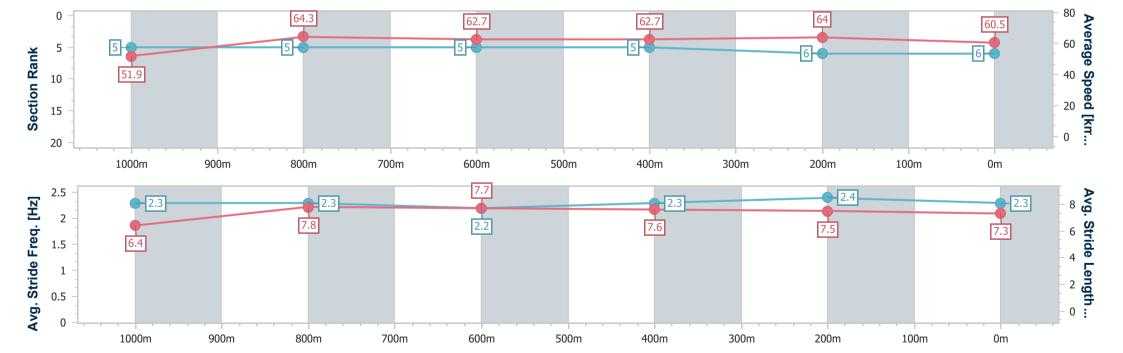
Race 5: MM QTIS SALE MONDAY QTIS Three-Year-Old Fillies Maiden Plate - 1200m



BRISBANE RACING CLUB

Track Rating: Soft 5, Weather: Fine, Rail Position: +9m

Section	Overall	1000m	800m	600m	400m	200m				
Section Times	1:11.30 [6] (0:13.88)	0:57.42 [5] (0:11.23)	0:46.19 [5] (0:11.51)	0:34.68 [5] (0:11.53)	0:23.15 [5] (0:11.23)	0:11.92 [6] (0:11.92)				
Average Speed [km/h]	51.9	64.3	62.7	62.7	64.0	60.5				
Top Speed [km/h]	66.8	66.6	64.3	63.1	66.0	63.8				
Avg. Dist. to Rail [m]	1.7	1.2	0.5	0.4	0.7	1.8				
Avg. Stride Freq. [Hz]	2.3	2.3	2.2	2.3	2.4	2.3				
Avg. Stride Length [m]	6.4	7.8	7.7	7.6	7.5	7.3				



Report Created: Wed 6 March 2024 16:03 GMT+10

[] Ranking at each section and finish

-:--- No data available at this section

NA No data available



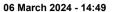
Page 8/14



Horse/Jockey Name	Araminta
Final Rank	7
Fastest Section Time (Section)	0:11.04 (400m)
Top Speed [km/h] (Section)	67.6 (Overall)
Pace State	Finished



Race 5: MM QTIS SALE MONDAY QTIS Three-Year-Old Fillies Maiden Plate - 1200m



Track Rating: Soft 5, Weather: Fine, Rail Position: +9m



Section Times 1 Iverage Speed [km/h] Top Speed [km/h] Avg. Dist. to Rail [m] Avg. Stride Freq. [Hz] vg. Stride Length [m]	Overall 1:11.33 [7] (0:14.12) 51.0 67.6 4.6 2.3 6.0	1000m 0:57.21 [9] (0:11.34) 63.6 65.8 0.6 2.4 7.5	800m 0:45.87 [9] (0:11.52) 62.7 64.3 0.2 2.3 7.5	600m 0:34.35 [9] (0:11.44) 62.8 64.4 0.2 2.3 7.5	400m 0:22.91 [8] (0:11.04) 65.2 66.0 0.5 2.4	200m 0:11.87 [8] (0:11.87) 60.5 64.5 0.7						
verage Speed [km/h] Top Speed [km/h] Avg. Dist. to Rail [m] Avg. Stride Freq. [Hz] vg. Stride Length [m]	(0:14.12) 51.0 67.6 4.6 2.3	(0:11.34) 63.6 65.8 0.6 2.4 7.5	(0:11.52) 62.7 64.3 0.2 2.3	(0:11.44) 62.8 64.4 0.2 2.3	(0:11.04) 65.2 66.0 0.5 2.4	(0:11.87) 60.5 64.5 0.7						
Top Speed [km/h] Avg. Dist. to Rail [m] Avg. Stride Freq. [Hz] vg. Stride Length [m]	67.6 4.6 2.3	65.8 0.6 2.4 7.5	64.3 0.2 2.3	64.4 0.2 2.3	66.0 0.5 2.4	64.5 0.7						
Avg. Dist. to Rail [m] Avg. Stride Freq. [Hz] vg. Stride Length [m]	4.6 2.3	0.6 2.4 7.5	0.2 2.3	0.2 2.3	0.5 2.4	0.7						
vg. Stride Freq. [Hz] vg. Stride Length [m]	2.3	2.4 7.5	2.3	2.3	2.4							
vg. Stride Length [m]		7.5				2.3						
0 - 51	6.0		7.5	7.5								
5 - 51					7.7	7.3						
10 - 9		9			9		8		8		7	- 80 - 60 - 40 - 20 - 0
1000m 2.5 2 1.5 1 0.5	900m	800s	2.4	700m	7.5	500m	400m 2.3 7.5	300m	200m 2.4 7.7	100m	0m 2.3 7.3	- 8 - 6 - 4 - 2 - 0

500m

400m

300m

200m

Report Created: Wed 6 March 2024 16:03 GMT+10

900m

800m

700m

600m

[] Ranking at each section and finish

-:--- No data available at this section

1000m

NA No data available



0m

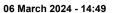
100m



Horse/Jockey Name	Typhoon Tip
Final Rank	8
Fastest Section Time (Section)	0:11.05 (400m)
Top Speed [km/h] (Section)	66.1 (400m)
Race State	Finished



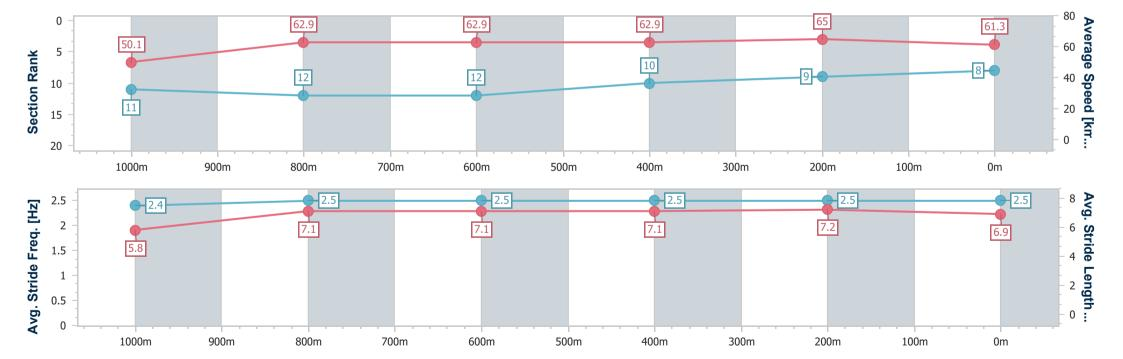
Race 5: MM QTIS SALE MONDAY QTIS Three-Year-Old Fillies Maiden Plate - 1200m





Track Rating: Soft 5, Weather: Fine, Rail Position: +9m

Section	Overall	1000m	800m	600m	400m	200m				
Section Times	1:11.45 [8] (0:14.35)	0:57.10 [11] (0:11.46)	0:45.64 [12] (0:11.45)	0:34.19 [12] (0:11.40)	0:22.79 [10] (0:11.05)	0:11.74 [9] (0:11.74)				
Average Speed [km/h]	50.1	62.9	62.9	62.9	65.0	61.3				
Top Speed [km/h]	65.8	65.7	64.1	63.7	66.1	64.7				
Avg. Dist. to Rail [m]	5.6	0.6	0.1	0.6	0.8	3.6				
Avg. Stride Freq. [Hz]	2.4	2.5	2.5	2.5	2.5	2.5				
Avg. Stride Length [m]	5.8	7.1	7.1	7.1	7.2	6.9				



Report Created: Wed 6 March 2024 16:03 GMT+10

[] Ranking at each section and finish

-:--- No data available at this section

NA No data available




Page 10/14



Horse/Jockey Name	Electric Arrow
Final Rank	9
Fastest Section Time (Section)	0:10.87 (1000m)
Top Speed [km/h] (Section)	68.4 (1000m)
Race State	Finished



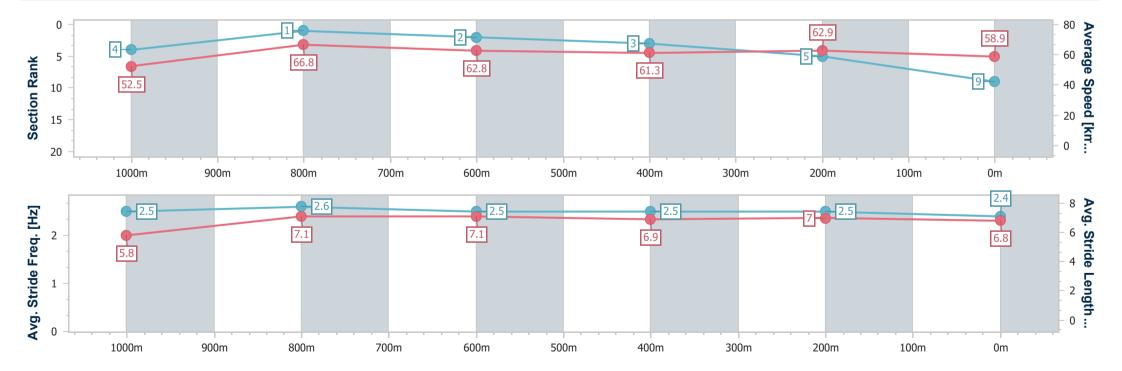
Race 5: MM QTIS SALE MONDAY QTIS Three-Year-Old Fillies Maiden Plate - 1200m



Track Rating: Soft 5, Weather: Fine, Rail Position: +9m



Section	Overall	1000m	800m	600m	400m	200m				
Section Times	1:11.62 [9] (0:13.72)	0:57.90 [4] (0:10.87)	0:47.03 [1] (0:11.54)	0:35.49 [2] (0:11.79)	0:23.70 [3] (0:11.45)	0:12.25 [5] (0:12.25)				
Average Speed [km/h]	52.5	66.8	62.8	61.3	62.9	58.9				
Top Speed [km/h]	65.9	68.4	64.9	62.7	64.2	61.8				
Avg. Dist. to Rail [m]	3.5	2.8	1.2	1.0	0.6	0.4				
Avg. Stride Freq. [Hz]	2.5	2.6	2.5	2.5	2.5	2.4				
Avg. Stride Length [m]	5.8	7.1	7.1	6.9	7.0	6.8				



Report Created: Wed 6 March 2024 16:03 GMT+10

[] Ranking at each section and finish

-:--- No data available at this section

NA No data available



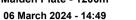
Page 11/14



Horse/Jockey Name	She's Got Lyrics
Final Rank	10
Fastest Section Time (Section)	0:11.02 (400m)
Top Speed [km/h] (Section)	66.7 (400m)
Race State	Finished



Race 5: MM QTIS SALE MONDAY QTIS Three-Year-Old Fillies Maiden Plate - 1200m



Track Rating: Soft 5, Weather: Fine, Rail Position: +9m



Sectio	n	Overall	1000m	800m	600m	400m	200m						
Section Ti	imes	1:11.81 [10] (0:14.35)	0:57.46 [11] (0:11.32)	0:46.14 [11] (0:11.48)	0:34.66 [11] (0:11.57)	0:23.09 [12] (0:11.02)	0:12.07 [10] (0:12.07)						
Average Spee	ed [km/h]	50.1	64.0	63.1	62.5	65.3	59.7						
Top Speed	[km/h]	64.7	65.7	64.2	63.1	66.7	64.5						
Avg. Dist. to	Rail [m]	7.4	2.7	0.6	0.5	1.6	4.7						
Avg. Stride Fi	req. [Hz]	2.3	2.3	2.3	2.4	2.4	2.4						
Avg. Stride Le	ength [m]	6.1	7.6	7.5	7.3	7.5	7.0						
Section Rank 10 - 10 - 15 - 15 - 15 - 15 - 15 - 15 -	50.1 11 1000m	900m	111		700m	63.1 11 600m	500m	62.5 12 400m	300m	65.3 10 200m	100m	59.7 10	80 Average Speed [km
Avg. Stride Freq. [Hz] 1.5 0.5 0.5	2.3 6.1			2.3	700m	2.3 7.5	SOUTH	7.3		7.5	100m	7 2.4	Avg. Stride Length
•	1000m	900m	80	0m	700m	600m	500m	400m	300m	200m	100m	0m	

Report Created: Wed 6 March 2024 16:03 GMT+10

[] Ranking at each section and finish

-:--- No data available at this section

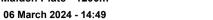




Horse/Jockey Name	Jamaican Mecrazy
Final Rank	11
Fastest Section Time (Section)	0:11.27 (400m)
Top Speed [km/h] (Section)	65.7 (400m)
Race State	Finished



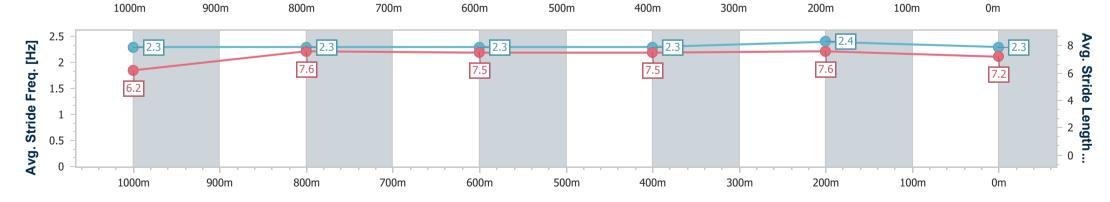
Race 5: MM QTIS SALE MONDAY QTIS Three-Year-Old Fillies Maiden Plate - 1200m



BRISBANE RACING CLUB

Track Rating: Soft 5, Weather: Fine, Rail Position: +9m

								Hack	Raung: Son 5,	weather. Fille,	Rail Fosition.	73111	
Section	Overall	1000m	800m	600m	400m	200m							
Section Times	1:12.06 [11] (0:14.09)	0:57.97 [8] (0:11.39)	0:46.58 [10] (0:11.54)	0:35.04 [10] (0:11.68)	0:23.36 [11] (0:11.27)	0:12.09 [12] (0:12.09)							
Average Speed [km/h]	51.2	63.8	63.0	62.5	64.4	59.6							
Top Speed [km/h]	65.5	64.8	63.9	63.4	65.7	63.0							
Avg. Dist. to Rail [m]	4.0	2.6	2.4	2.9	5.0	7.4							
Avg. Stride Freq. [Hz]	2.3	2.3	2.3	2.3	2.4	2.3							
Avg. Stride Length [m]	6.2	7.6	7.5	7.5	7.6	7.2							
0 - 51.2 5 - 8 10 - 8		63	.8		10		11			12		59.6	80 - 60 - 40 - 20



Report Created: Wed 6 March 2024 16:03 GMT+10

[] Ranking at each section and finish

-:--- No data available at this section

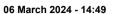




Horse/Jockey Name	Rosefinch
Final Rank	12
Fastest Section Time (Section)	0:11.28 (1000m)
Top Speed [km/h] (Section)	66.5 (1000m)
Race State	Finished



Race 5: MM QTIS SALE MONDAY QTIS Three-Year-Old Fillies Maiden Plate - 1200m



Track Rating: Soft 5, Weather: Fine, Rail Position: +9m



Section	Overall	1000m	800m	600m	400m	200m						
Section Times	1:13.09 [12] (0:14.13)	0:58.96 [10] (0:11.28)	0:47.68 [8] (0:11.49)	0:36.19 [8] (0:11.62)	0:24.57 [9] (0:11.43)	0:13.14 [11] (0:13.14)						
verage Speed [km/h]	51.0	64.0	62.9	62.5	63.5	54.8						
Top Speed [km/h]	66.4	66.5	64.8	63.4	65.1	62.0						
Avg. Dist. to Rail [m]	4.3	1.4	1.0	1.5	4.0	4.0						
vg. Stride Freq. [Hz]	2.4	2.5	2.4	2.4	2.5	2.3						
vg. Stride Length [m]	5.9	7.2	7.2	7.1	7.2	6.7						
5 - 51 10 10 15 - 20 -		8			8		9		11		12	- 60 - 40 - 20
1000m	900m	800	m	700m	600m	500m	400m	300m	200m	100m	0m	
2.5 - 2.4 2 - 1.5 - 5.9 1 - 0.5 - 0		7	.2		7.2		7.1		7.2		6.7	- 8 - 6 - 4 - 2 - 0

500m

400m

300m

200m

Report Created: Wed 6 March 2024 16:03 GMT+10

900m

800m

700m

600m

[] Ranking at each section and finish

-:--- No data available at this section

1000m

NA No data available



0m

100m



Race 6: XXXX GOLD Class 5 Handicap - 1200m

06 March 2024 - 15:24



Track Rating: Soft 5, Weather: Fine, Rail Position: +9m

Section Field		S				Overall 1:09.85 (0:13.32)	1000m 0:56.53 (0:11.01)	800m 0:45.52 (0:11.39)	600m 0:34.13 (0:11.44)	400m 0:22.69 (0:11.02)	200m 0:11.67 (0:11.67)		Last 600m 0:34.13	
Rank	TAE	B Horse/Jockey	Barrier	Top Speed [km/h]	Fastest Section							Margin		Distance Travelled [m]
1	2	BUBBA'S BAY	2	67.9	0:10.95	1:09.85 [1]	0:56.42 [2]	0:45.37 [2]	0:34.03 [2]	0:22.62 [2]	0:11.67 [1]	1:09.85	0:34.03	
		Bailey Wheeler		Overall	400m	(0:13.43)	(0:11.05)	(0:11.34)	(0:11.41)	(0:10.95)	(0:11.67)			
2	4	GODFATHER	4	67.2	0:11.03	1:10.42 [2]	0:56.81 [4]	0:45.78 [4]	0:34.41 [4]	0:23.03 [4]	0:11.92 [3]	3.37L	0:34.41	-7
		James Orman		1000m	1000m	(0:13.61)	(0:11.03)	(0:11.37)	(0:11.38)	(0:11.11)	(0:11.92)			
3	6	EN POINTE	6	67.5	0:11.03	1:10.45 [3]	0:56.84 [3]	0:45.81 [5]	0:34.34 [5]	0:22.94 [6]	0:11.75 [6]	3.55L	0:34.34	-1
		Robbie Dolan		1000m	1000m	(0:13.61)	(0:11.03)	(0:11.47)	(0:11.40)	(0:11.19)	(0:11.75)			
4	10	CHILLIWACK	10	67.5	0:10.92	1:10.49 [4]	0:56.63 [7]	0:45.71 [6]	0:34.29 [6]	0:23.00 [5]	0:11.80 [5]	3.79L	0:34.29	-1
		Jake Bayliss		1000m	1000m	(0:13.86)	(0:10.92)	(0:11.42)	(0:11.29)	(0:11.20)	(0:11.80)			
5	8	IT'S GERRY	8	68.0	0:11.01	1:10.57 [5]	0:57.25 [1]	0:46.24 [1]	0:34.85 [1]	0:23.41 [1]	0:12.22 [2]	4.25L	0:34.85	-4
		Samantha Collett		1000m	1000m	(0:13.32)	(0:11.01)	(0:11.39)	(0:11.44)	(0:11.19)	(0:12.22)			
6	3	BOWRIDER	3	67.7	0:10.80	1:10.65 [6]	0:56.83 [5]	0:46.03 [3]	0:34.80 [3]	0:23.42 [3]	0:12.14 [4]	4.72L	0:34.80	-3
		Cejay Graham		1000m	1000m	(0:13.82)	(0:10.80)	(0:11.23)	(0:11.38)	(0:11.28)	(0:12.14)			
7	5	IRING	5	67.7	0:11.00	1:10.74 [7]	0:56.88 [6]	0:45.88 [7]	0:34.47 [7]	0:23.13 [8]	0:11.97 [7]	5.24L	0:34.47	-3
		Anthony Allen		1000m	1000m	(0:13.86)	(0:11.00)	(0:11.41)	(0:11.34)	(0:11.16)	(0:11.97)			
8	7	SCOTTISH PRINCE	7	68.1	0:10.83	1:10.93 [8]	0:56.70 [8]	0:45.87 [8]	0:34.59 [8]	0:23.34 [7]	0:11.99 [8]	6.33L	0:34.59	-2
		Jim Byrne		1000m	1000m	(0:14.23)	(0:10.83)	(0:11.28)	(0:11.25)	(0:11.35)	(0:11.99)			

Scratched: Perseids (#1), Piece Of Turf (#9)

Report Created: Wed 6 March 2024 16:14 GMT+10 (Note: Timing is based on position data)

[] Ranking at each section and finish .:-..- No data available at this section

No data available

NA

SCN Saddle cloth number
DNF Did not finish
DNT Did not track

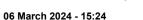




Horse/Jockey Name	Bubba's Bay
Final Rank	1
Fastest Section Time (Section)	0:10.95 (400m)
Top Speed [km/h] (Section)	67.9 (Overall)
Race State	Finished



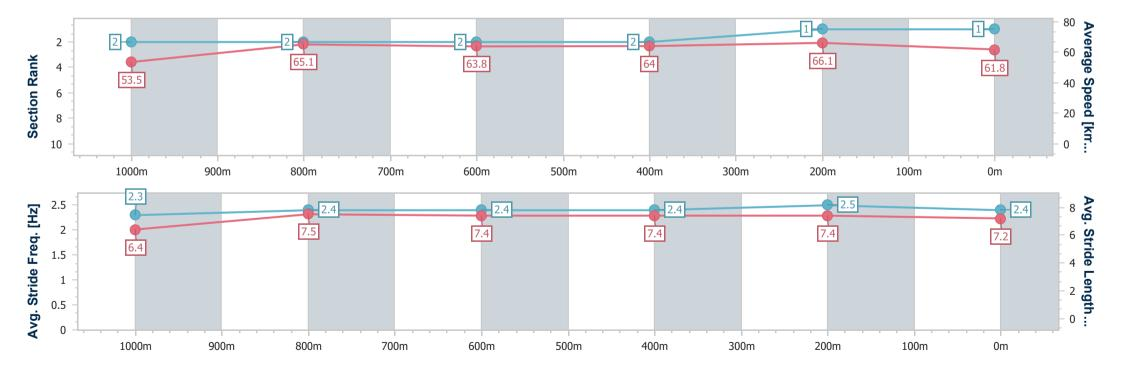
Race 6: XXXX GOLD Class 5 Handicap - 1200m



Track Rating: Soft 5, Weather: Fine, Rail Position: +9m



Section	Overall	1000m	800m	600m	400m	200m				
Section Times	1:09.85 [1] (0:13.43)	0:56.42 [2] (0:11.05)	0:45.37 [2] (0:11.34)	0:34.03 [2] (0:11.41)	0:22.62 [2] (0:10.95)	0:11.67 [1] (0:11.67)				
Average Speed [km/h]	53.5	65.1	63.8	64.0	66.1	61.8				
Top Speed [km/h]	67.9	66.5	64.8	65.4	67.3	65.3				
Avg. Dist. to Rail [m]	2.9	0.3	1.0	2.9	2.6	1.2				
Avg. Stride Freq. [Hz]	2.3	2.4	2.4	2.4	2.5	2.4				
Avg. Stride Length [m]	6.4	7.5	7.4	7.4	7.4	7.2				



Report Created: Wed 6 March 2024 16:14 GMT+10

[] Ranking at each section and finish

-:--- No data available at this section

NA No data available



Page 2/9



Horse/Jockey Name	Godfather
Final Rank	2
Fastest Section Time (Section)	0:11.03 (1000m)
Top Speed [km/h] (Section)	67.2 (1000m)
Race State	Finished



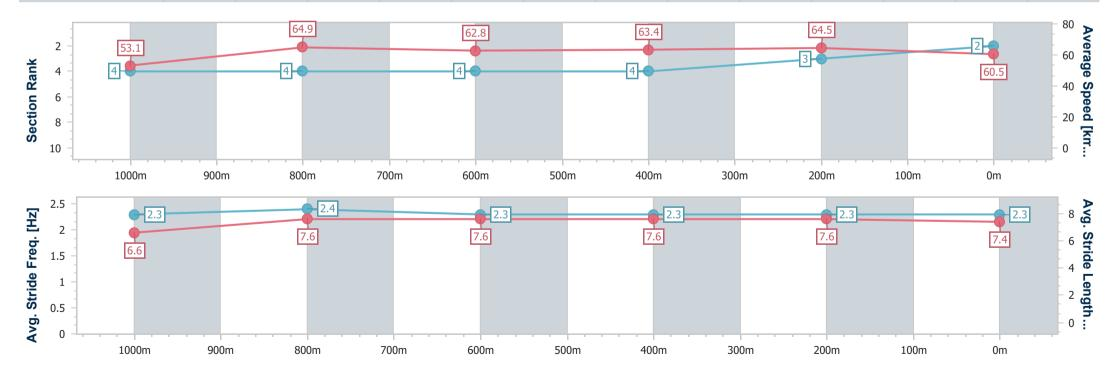
Race 6: XXXX GOLD Class 5 Handicap - 1200m



Track Rating: Soft 5, Weather: Fine, Rail Position: +9m



Section	Overall	1000m	800m	600m	400m	200m			
Section Times	1:10.42 [2] (0:13.61)	0:56.81 [4] (0:11.03)	0:45.78 [4] (0:11.37)	0:34.41 [4] (0:11.38)	0:23.03 [4] (0:11.11)	0:11.92 [3] (0:11.92)			
Average Speed [km/h]	53.1	64.9	62.8	63.4	64.5	60.5			
Top Speed [km/h]	67.1	67.2	63.7	63.9	65.7	63.4			
Avg. Dist. to Rail [m]	1.9	1.0	1.4	0.5	0.7	0.4			
Avg. Stride Freq. [Hz]	2.3	2.4	2.3	2.3	2.3	2.3			
Avg. Stride Length [m]	6.6	7.6	7.6	7.6	7.6	7.4			



Report Created: Wed 6 March 2024 16:14 GMT+10

[] Ranking at each section and finish

-:--- No data available at this section

NA No data available



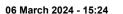
Page 3/9



Horse/Jockey Name	En Pointe
Final Rank	3
Fastest Section Time (Section)	0:11.03 (1000m)
Top Speed [km/h] (Section)	67.5 (1000m)
Race State	Finished



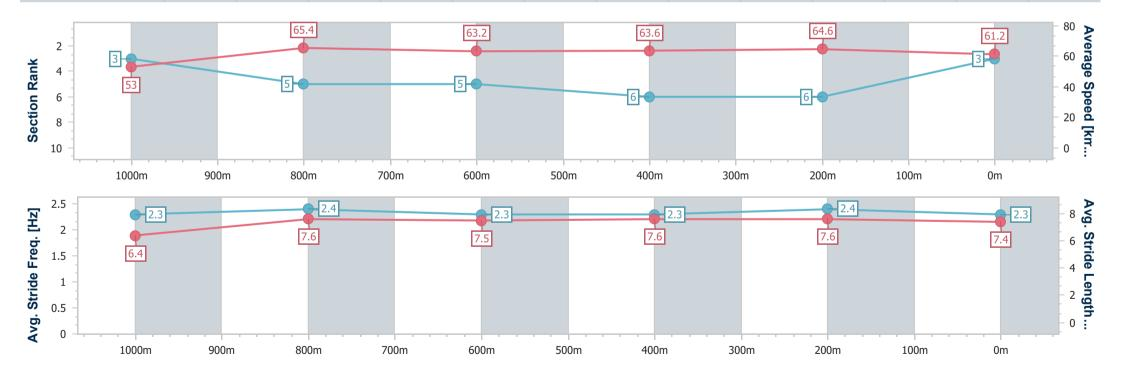
Race 6: XXXX GOLD Class 5 Handicap - 1200m



Track Rating: Soft 5, Weather: Fine, Rail Position: +9m



Section	Overall	1000m	800m	600m	400m	200m			
Section Times	1:10.45 [3] (0:13.61)	0:56.84 [3] (0:11.03)	0:45.81 [5] (0:11.47)	0:34.34 [5] (0:11.40)	0:22.94 [6] (0:11.19)	0:11.75 [6] (0:11.75)			
Average Speed [km/h]	53.0	65.4	63.2	63.6	64.6	61.2			
Top Speed [km/h]	67.3	67.5	63.5	63.6	66.3	63.8			
Avg. Dist. to Rail [m]	4.2	1.2	1.3	1.1	2.5	2.0			
Avg. Stride Freq. [Hz]	2.3	2.4	2.3	2.3	2.4	2.3			
Avg. Stride Length [m]	6.4	7.6	7.5	7.6	7.6	7.4			



Report Created: Wed 6 March 2024 16:14 GMT+10

[] Ranking at each section and finish

-:--- No data available at this section

NA No data available



Page 4/9

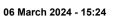


Horse/Jockey Name Chilliwack Final Rank 4 Fastest Section Time (Section) Top Speed [km/h] (Section) Race State Chilliwack 6 Chilliwack 6 6 Chilliwack 6 Finished



Doomben QLD Professional

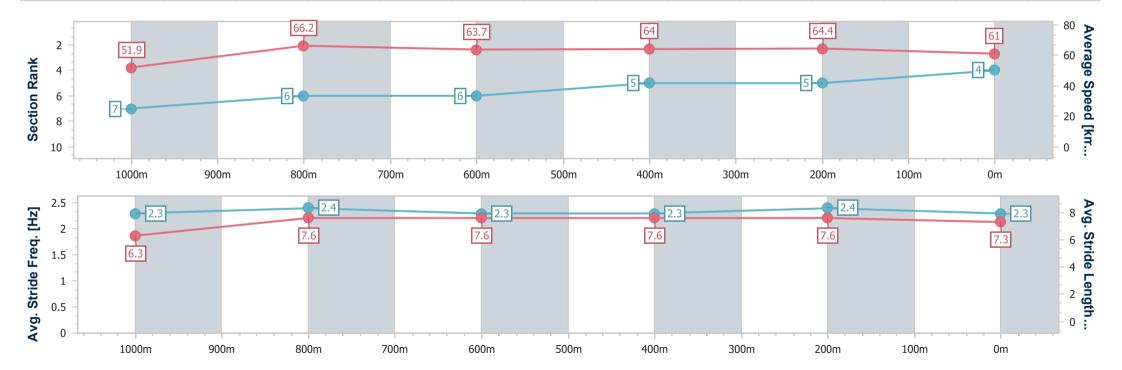
Race 6: XXXX GOLD Class 5 Handicap - 1200m



Track Rating: Soft 5, Weather: Fine, Rail Position: +9m



Section	Overall	1000m	800m	600m	400m	200m				
Section Times	1:10.49 [4] (0:13.86)	0:56.63 [7] (0:10.92)	0:45.71 [6] (0:11.42)	0:34.29 [6] (0:11.29)	0:23.00 [5] (0:11.20)	0:11.80 [5] (0:11.80)	'			
Average Speed [km/h]	51.9	66.2	63.7	64.0	64.4	61.0				
Top Speed [km/h]	67.1	67.5	65.6	65.5	65.6	63.7				
Avg. Dist. to Rail [m]	2.7	1.7	2.2	0.8	1.5	2.0				
Avg. Stride Freq. [Hz]	2.3	2.4	2.3	2.3	2.4	2.3				
Avg. Stride Length [m]	6.3	7.6	7.6	7.6	7.6	7.3				



Report Created: Wed 6 March 2024 16:14 GMT+10

No data available at this section

[] Ranking at each section and finish

NA No data available

-0----

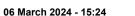




Horse/Jockey Name	It's Gerry
Final Rank	5
Fastest Section Time (Section)	0:11.01 (1000m)
Top Speed [km/h] (Section)	68.0 (1000m)
Race State	Finished



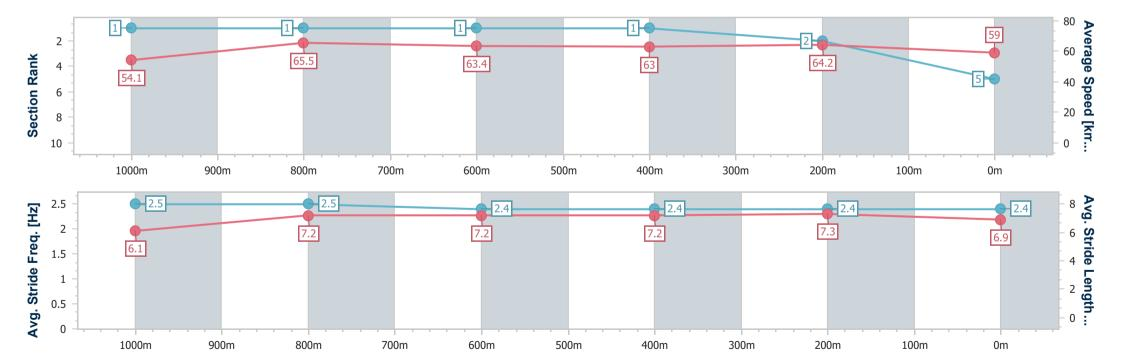
Race 6: XXXX GOLD Class 5 Handicap - 1200m



Track Rating: Soft 5, Weather: Fine, Rail Position: +9m



Section	Overall	1000m	800m	600m	400m	200m			
Section Times	1:10.57 [5] (0:13.32)	0:57.25 [1] (0:11.01)	0:46.24 [1] (0:11.39)	0:34.85 [1] (0:11.44)	0:23.41 [1] (0:11.19)	0:12.22 [2] (0:12.22)			
Average Speed [km/h]	54.1	65.5	63.4	63.0	64.2	59.0			
Top Speed [km/h]	67.9	68.0	63.6	63.5	66.6	61.9			
Avg. Dist. to Rail [m]	0.6	1.2	0.7	0.5	0.8	1.6			
Avg. Stride Freq. [Hz]	2.5	2.5	2.4	2.4	2.4	2.4			
Avg. Stride Length [m]	6.1	7.2	7.2	7.2	7.3	6.9			



Report Created: Wed 6 March 2024 16:14 GMT+10

[] Ranking at each section and finish

-:--- No data available at this section





Horse/Jockey Name	Bowrider
Final Rank	6
Fastest Section Time (Section)	0:10.80 (1000m)
Top Speed [km/h] (Section)	67.7 (1000m)
Race State	Finished



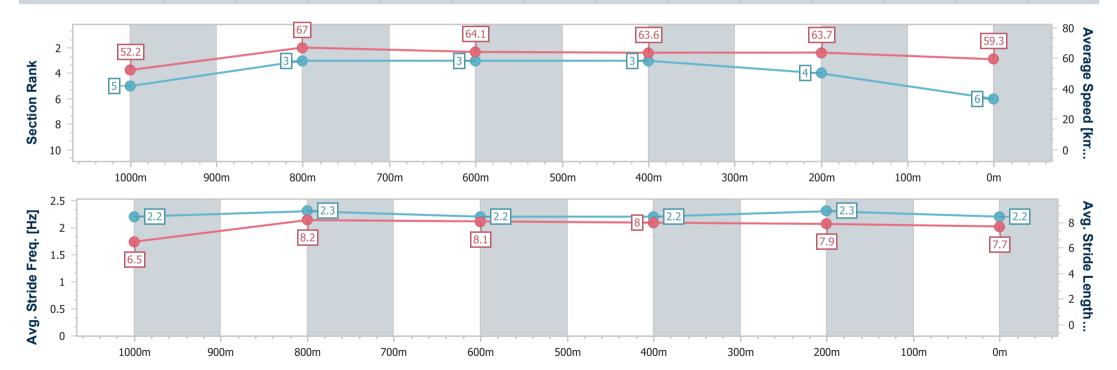
Race 6: XXXX GOLD Class 5 Handicap - 1200m



Track Rating: Soft 5, Weather: Fine, Rail Position: +9m



Section	Overall	1000m	800m	600m	400m	200m			
Section Times	1:10.65 [6] (0:13.82)	0:56.83 [5] (0:10.80)	0:46.03 [3] (0:11.23)	0:34.80 [3] (0:11.38)	0:23.42 [3] (0:11.28)	0:12.14 [4] (0:12.14)			
Average Speed [km/h]	52.2	67.0	64.1	63.6	63.7	59.3			
Top Speed [km/h]	67.3	67.7	65.2	64.0	65.5	62.8			
Avg. Dist. to Rail [m]	5.2	1.7	0.5	0.6	1.4	0.9			
Avg. Stride Freq. [Hz]	2.2	2.3	2.2	2.2	2.3	2.2			
Avg. Stride Length [m]	6.5	8.2	8.1	8.0	7.9	7.7			



Report Created: Wed 6 March 2024 16:14 GMT+10

[] Ranking at each section and finish

-:--- No data available at this section

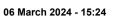




Horse/Jockey Name	Iring	
Final Rank	7	
Fastest Section Time (Section)	0:11.00 (1000m)	
Top Speed [km/h] (Section)	67.7 (1000m)	
Race State	Finished	



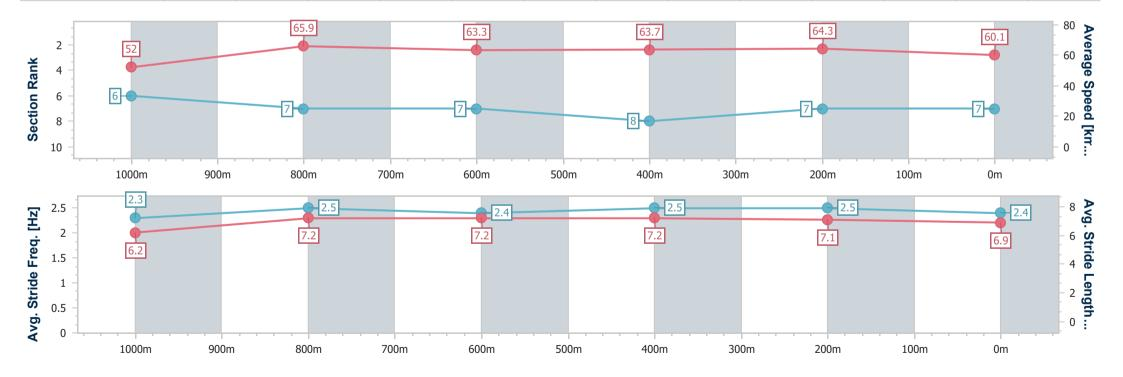
Race 6: XXXX GOLD Class 5 Handicap - 1200m



Track Rating: Soft 5, Weather: Fine, Rail Position: +9m



Section	Overall	1000m	800m	600m	400m	200m
Section Times	1:10.74 [7] (0:13.86)	0:56.88 [6] (0:11.00)	0:45.88 [7] (0:11.41)	0:34.47 [7] (0:11.34)	0:23.13 [8] (0:11.16)	0:11.97 [7] (0:11.97)
Average Speed [km/h]	52.0	65.9	63.3	63.7	64.3	60.1
Top Speed [km/h]	66.7	67.7	64.1	64.1	65.1	64.0
Avg. Dist. to Rail [m]	0.7	1.4	0.9	0.8	1.0	2.3
Avg. Stride Freq. [Hz]	2.3	2.5	2.4	2.5	2.5	2.4
Avg. Stride Length [m]	6.2	7.2	7.2	7.2	7.1	6.9



Report Created: Wed 6 March 2024 16:14 GMT+10

[] Ranking at each section and finish

-:--- No data available at this section






Horse/Jockey Name	Scottish Prince
Final Rank	8
Fastest Section Time (Section)	0:10.83 (1000m)
Top Speed [km/h] (Section)	68.1 (1000m)
Race State	Finished



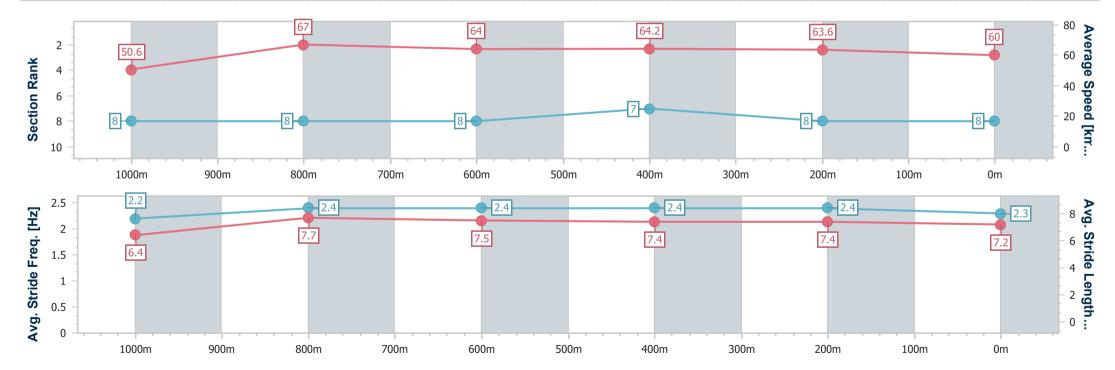
Race 6: XXXX GOLD Class 5 Handicap - 1200m



Track Rating: Soft 5, Weather: Fine, Rail Position: +9m



Section	Overall	1000m	800m	600m	400m	200m			
Section Times	1:10.93 [8] (0:14.23)	0:56.70 [8] (0:10.83)	0:45.87 [8] (0:11.28)	0:34.59 [8] (0:11.25)	0:23.34 [7] (0:11.35)	0:11.99 [8] (0:11.99)			
Average Speed [km/h]	50.6	67.0	64.0	64.2	63.6	60.0			
Top Speed [km/h]	66.5	68.1	65.3	65.4	64.7	62.5			
Avg. Dist. to Rail [m]	3.3	1.7	1.0	1.1	1.2	2.0			
Avg. Stride Freq. [Hz]	2.2	2.4	2.4	2.4	2.4	2.3			
Avg. Stride Length [m]	6.4	7.7	7.5	7.4	7.4	7.2			



Report Created: Wed 6 March 2024 16:14 GMT+10

[] Ranking at each section and finish

-:--- No data available at this section

NA No data available



Page 9/9



Race 7: BECOME A BRC MEMBER BENCHMARK 65 Handicap - 1110m



06 March 2024 - 15:59

Track Rating: Soft 5, Weather: Fine, Rail Position: +9m

Section Field		3				Overall 1:05.11 (0:08.75)	1000m 0:56.36 (0:10.91)	800m 0:45.45 (0:11.30)	600m 0:34.15 (0:11.43)	400m 0:22.72 (0:11.12)	200m 0:11.60 (0:11.60)		Last 600m 0:34.15	
Rank	TAB	B Horse/Jockey	Barrier	Top Speed [km/h]	Fastest Section							Margin		Distance Travelled [m]
1	8	PRESS LINK	8	67.1	0:08.75	1:05.11 [1]	0:56.36 [1]	0:45.11 [4]	0:33.74 [3]	0:22.35 [4]	0:11.32 [3]	1:05.11	0:33.74	
		Michael Rodd		400m	Overall	(0:08.75)	(0:11.25)	(0:11.37)	(0:11.39)	(0:11.03)	(0:11.32)			
2	5	GREAT ASPIRATIONS	5	66.8	0:08.87	1:05.50 [2]	0:56.63 [4]	0:45.29 [6]	0:33.91 [6]	0:22.48 [7]	0:11.46 [6]	2.31L	0:33.91	+2
		Ryan Maloney		400m	Overall	(0:08.87)	(0:11.34)	(0:11.38)	(0:11.43)	(0:11.02)	(0:11.46)			
3	7	BONDED AFFAIR	7	67.9	0:08.76	1:05.56 [3]	0:56.80 [2]	0:45.90 [1]	0:34.59 [2]	0:23.04 [2]	0:11.78 [2]	2.65L	0:34.59	+3
		Robbie Dolan		1000m	Overall	(0:08.76)	(0:10.90)	(0:11.31)	(0:11.55)	(0:11.26)	(0:11.78)			
4	10	INSTAGOOD	10	68.0	0:09.04	1:05.70 [4]	0:56.66 [7]	0:45.38 [7]	0:34.07 [7]	0:22.76 [6]	0:11.85 [4]	3.46L	0:34.07	-1
		Angela Jones		400m	Overall	(0:09.04)	(0:11.28)	(0:11.31)	(0:11.31)	(0:10.91)	(0:11.85)			
5	6	AIRSTRIKE	6	66.7	0:09.23	1:05.91 [5]	0:56.68 [9]	0:45.29 [9]	0:34.02 [9]	0:22.72 [9]	0:11.65 [9]	4.67L	0:34.02	-1
		Tahlia Fenlon		400m	Overall	(0:09.23)	(0:11.39)	(0:11.27)	(0:11.30)	(0:11.07)	(0:11.65)			
6	4	CARDONE	4	67.9	0:08.88	1:05.98 [6]	0:57.10 [5]	0:46.15 [2]	0:35.02 [1]	0:23.59 [1]	0:12.47 [1]	5.08L	0:35.02	-5
		Jim Byrne		1000m	Overall	(0:08.88)	(0:10.95)	(0:11.13)	(0:11.43)	(0:11.12)	(0:12.47)			
7	2	SINGLE TOUCH	2	66.6	0:08.98	1:06.06 [7]	0:57.08 [6]	0:45.86 [5]	0:34.69 [4]	0:23.32 [3]	0:12.17 [5]	5.6L	0:34.69	+5
		Matthew McGuren		1000m	Overall	(0:08.98)	(0:11.22)	(0:11.17)	(0:11.37)	(0:11.15)	(0:12.17)			
8	11	BEAUTY BOUND	11	66.8	0:09.09	1:06.25 [8]	0:57.16 [8]	0:45.83 [8]	0:34.42 [8]	0:23.07 [8]	0:12.09 [7]	6.67L	0:34.42	+2
		Damien Thornton		400m	Overall	(0:09.09)	(0:11.33)	(0:11.41)	(0:11.35)	(0:10.98)	(0:12.09)			
9	9	SEDUCTIVE SPUR	9	65.6	0:08.76	1:06.74 [9]	0:57.98 [2]	0:46.83 [3]	0:35.35 [5]	0:23.81 [5]	0:12.52 [8]	9.59L	0:35.35	+6
		Justin Stanley		1000m	Overall	(0:08.76)	(0:11.15)	(0:11.48)	(0:11.54)	(0:11.29)	(0:12.52)			

Scratched: Flag Hall (#3), Bertinelli (#12), Prince Of Sooview (#13), Royal Exit (#1)

Report Created: Wed 6 March 2024 16:17 GMT+10 (Note: Timing is based on position data)

[] Ranking at each section and finish .:-..- No data available at this section

NA

No data available at this section.

No data available

SCN Saddle cloth number
DNF Did not finish
DNT Did not track





Horse/Jockey Name	Press Link
Final Rank	1
Fastest Section Time (Section)	0:08.75 (Overall)
Top Speed [km/h] (Section)	67.1 (400m)
Pace State	Finished



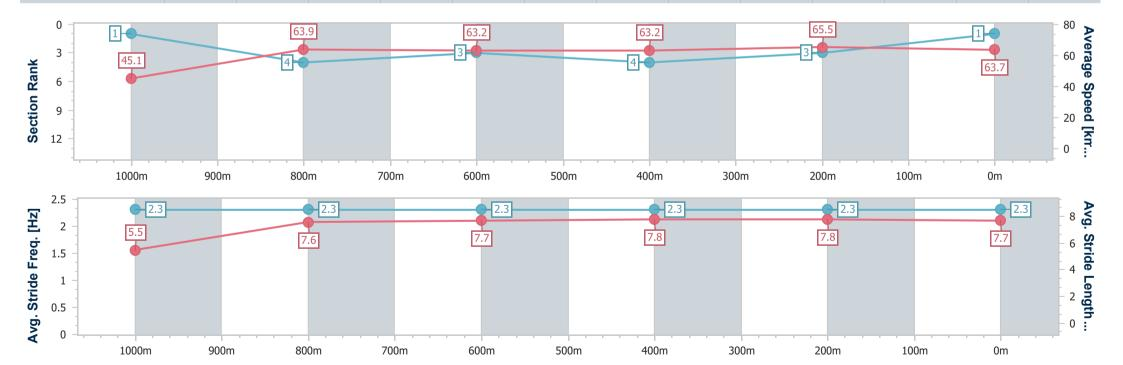
Race 7: BECOME A BRC MEMBER BENCHMARK 65 Handicap -1110m



06 March 2024 - 15:59

Track Rating: Soft 5, Weather: Fine, Rail Position: +9m

Section	Overall	1000m	800m	600m	400m	200m
Section Times	1:05.11 [1] (0:08.75)	0:56.36 [1] (0:11.25)	0:45.11 [4] (0:11.37)	0:33.74 [3] (0:11.39)	0:22.35 [4] (0:11.03)	0:11.32 [3] (0:11.32)
Average Speed [km/h]	45.1	63.9	63.2	63.2	65.5	63.7
Top Speed [km/h]	64.8	65.3	64.1	63.8	67.1	67.1
Avg. Dist. to Rail [m]	0.7	0.3	0.1	0.3	1.7	4.4
Avg. Stride Freq. [Hz]	2.3	2.3	2.3	2.3	2.3	2.3
Avg. Stride Length [m]	5.5	7.6	7.7	7.8	7.8	7.7



Report Created: Wed 6 March 2024 16:17 GMT+10

Ranking at each section and finish []

No data available at this section -0----

No data available NA



Page 2/10



Horse/Jockey Name Great Aspirations Final Rank 2 Fastest Section Time (Section) Top Speed [km/h] (Section) Race State Great Aspirations 0:08.87 (Overall) 66.8 (400m) Finished



Doomben QLD Professional

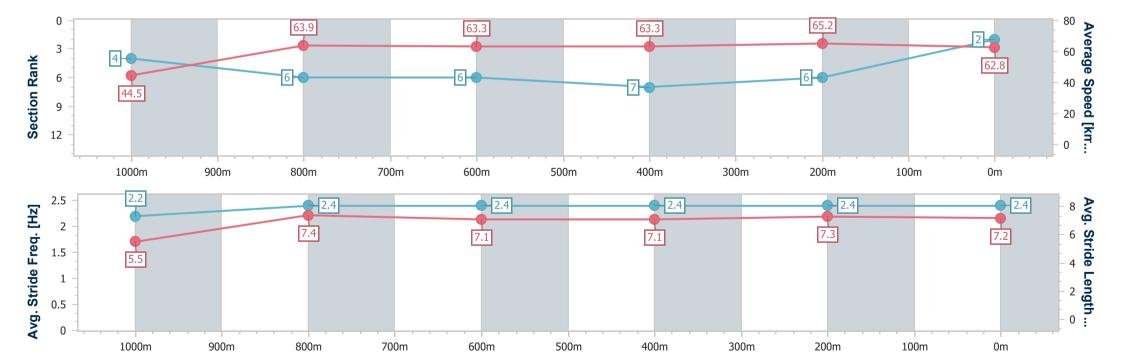
Race 7: BECOME A BRC MEMBER BENCHMARK 65 Handicap - 1110m



06 March 2024 - 15:59

Track Rating: Soft 5, Weather: Fine, Rail Position: +9m

Section	Overall	1000m	800m	600m	400m	200m				
Section Times	1:05.50 [2] (0:08.87)	0:56.63 [4] (0:11.34)	0:45.29 [6] (0:11.38)	0:33.91 [6] (0:11.43)	0:22.48 [7] (0:11.02)	0:11.46 [6] (0:11.46)				
Average Speed [km/h]	44.5	63.9	63.3	63.3	65.2	62.8				
Top Speed [km/h]	61.9	64.6	64.4	64.0	66.8	65.3				
Avg. Dist. to Rail [m]	4.6	1.4	0.7	0.6	0.6	1.6				1
Avg. Stride Freq. [Hz]	2.2	2.4	2.4	2.4	2.4	2.4				
Avg. Stride Length [m]	5.5	7.4	7.1	7.1	7.3	7.2				I



Report Created: Wed 6 March 2024 16:17 GMT+10

[] Ranking at each section and finish

-:--- No data available at this section

NA No data available



Page 3/10



Horse/Jockey Name	Bonded Affair
Final Rank	3
Fastest Section Time (Section)	0:08.76 (Overall)
Top Speed [km/h] (Section)	67.9 (1000m)
Pace State	Finished



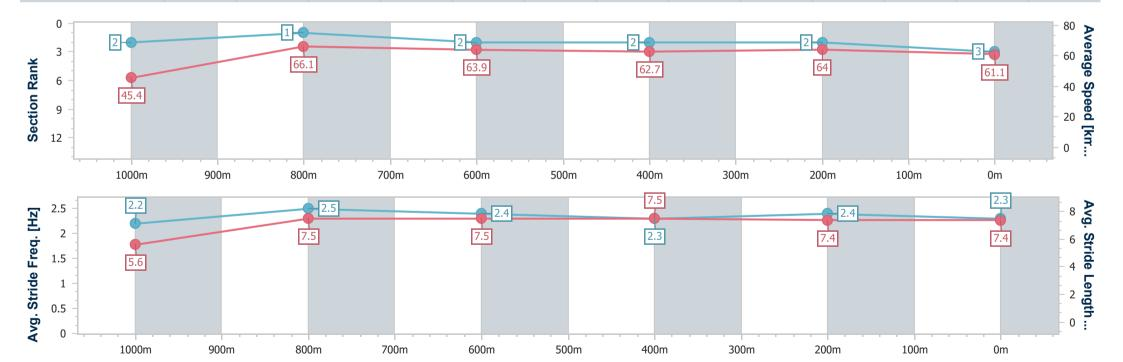
Race 7: BECOME A BRC MEMBER BENCHMARK 65 Handicap - 1110m



06 March 2024 - 15:59

Track Rating: Soft 5, Weather: Fine, Rail Position: +9m

Section	Overall	1000m	800m	600m	400m	200m			
Section Times	1:05.56 [3] (0:08.76)	0:56.80 [2] (0:10.90)	0:45.90 [1] (0:11.31)	0:34.59 [2] (0:11.55)	0:23.04 [2] (0:11.26)	0:11.78 [2] (0:11.78)			
Average Speed [km/h]	45.4	66.1	63.9	62.7	64.0	61.1			
Top Speed [km/h]	64.2	67.9	65.6	63.4	65.5	64.7			
Avg. Dist. to Rail [m]	3.6	1.2	1.0	1.1	0.9	1.2			
Avg. Stride Freq. [Hz]	2.2	2.5	2.4	2.3	2.4	2.3			
Avg. Stride Length [m]	5.6	7.5	7.5	7.5	7.4	7.4			



Report Created: Wed 6 March 2024 16:17 GMT+10

[] Ranking at each section and finish

-:--- No data available at this section

NA No data available



Page 4/10



Horse/Jockey Name Instagood Final Rank 4 Fastest Section Time (Section) 0:09.04 (Overall) Top Speed [km/h] (Section) 68.0 (400m) Race State Finished



Doomben QLD Professional

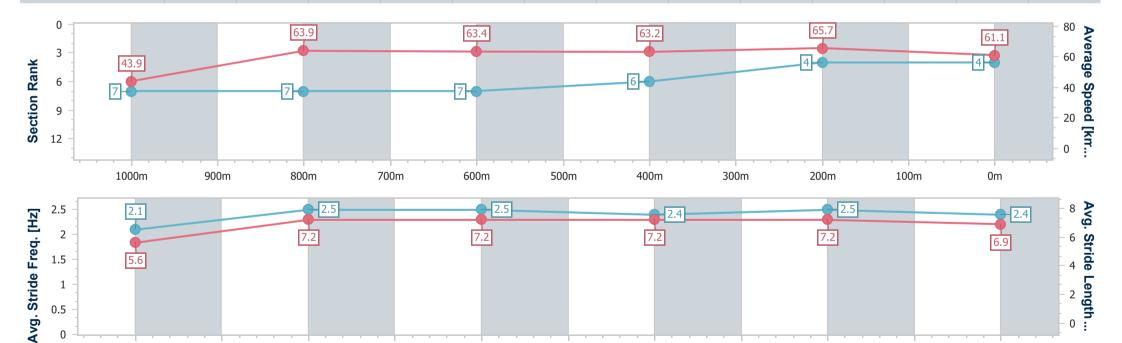
Race 7: BECOME A BRC MEMBER BENCHMARK 65 Handicap - 1110m



06 March 2024 - 15:59

Track Rating: Soft 5, Weather: Fine, Rail Position: +9m

Section	Overall	1000m	800m	600m	400m	200m
Section Times	1:05.70 [4] (0:09.04)	0:56.66 [7] (0:11.28)	0:45.38 [7] (0:11.31)	0:34.07 [7] (0:11.31)	0:22.76 [6] (0:10.91)	0:11.85 [4] (0:11.85)
Average Speed [km/h]	43.9	63.9	63.4	63.2	65.7	61.1
Top Speed [km/h]	64.8	65.8	64.6	64.6	68.0	65.0
Avg. Dist. to Rail [m]	4.9	0.8	0.6	0.9	0.9	0.4
Avg. Stride Freq. [Hz]	2.1	2.5	2.5	2.4	2.5	2.4
Avg. Stride Length [m]	5.6	7.2	7.2	7.2	7.2	6.9



500m

400m

300m

200m

Report Created: Wed 6 March 2024 16:17 GMT+10

900m

800m

700m

600m

[] Ranking at each section and finish

-:--- No data available at this section

1000m

NA No data available



0m

100m



Horse/Jockey Name	Airstrike
Final Rank	5
Fastest Section Time (Section)	0:09.23 (Overall)
Top Speed [km/h] (Section)	66.7 (400m)
Pace State	Finished



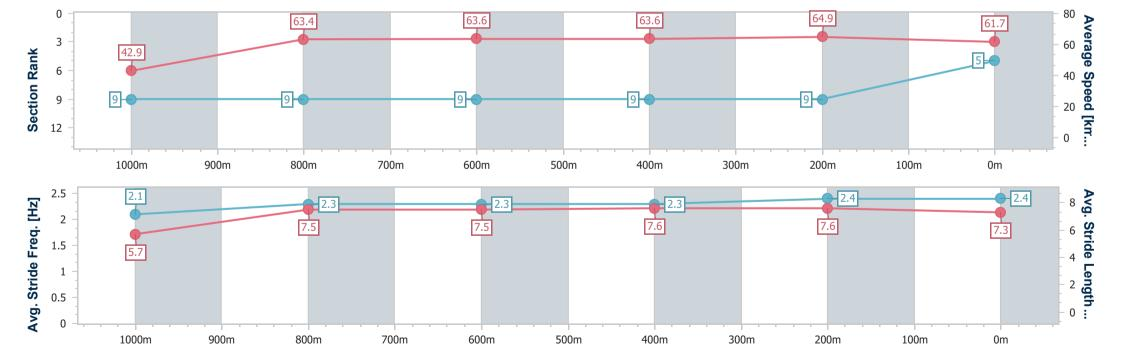
Race 7: BECOME A BRC MEMBER BENCHMARK 65 Handicap - 1110m



BRISBANE RACING CLUB

Track Rating: Soft 5, Weather: Fine, Rail Position: +9m

Section	Overall	1000m	800m	600m	400m	200m			
Section Times	1:05.91 [5] (0:09.23)	0:56.68 [9] (0:11.39)	0:45.29 [9] (0:11.27)	0:34.02 [9] (0:11.30)	0:22.72 [9] (0:11.07)	0:11.65 [9] (0:11.65)			
Average Speed [km/h]	42.9	63.4	63.6	63.6	64.9	61.7			
Top Speed [km/h]	61.9	65.4	65.1	64.6	66.7	66.0			
Avg. Dist. to Rail [m]	7.6	1.3	0.4	0.8	0.5	1.2			
Avg. Stride Freq. [Hz]	2.1	2.3	2.3	2.3	2.4	2.4			
Avg. Stride Length [m]	5.7	7.5	7.5	7.6	7.6	7.3			



Report Created: Wed 6 March 2024 16:17 GMT+10

[] Ranking at each section and finish

-:--- No data available at this section

NA No data available



Page 6/10



Horse/Jockey Name Cardone Final Rank 6 Fastest Section Time (Section) 0:08.88 (Overall) Top Speed [km/h] (Section) 67.9 (1000m) Race State Finished



Doomben QLD Professional

Race 7: BECOME A BRC MEMBER BENCHMARK 65 Handicap - 1110m



Track Rating: Soft 5, Weather: Fine, Rail Position: +9m



Section	Overall	1000m	800m	600m	400m	200m						
Section Times	1:05.98 [6] (0:08.88)	0:57.10 [5] (0:10.95)	0:46.15 [2] (0:11.13)	0:35.02 [1] (0:11.43)	0:23.59 [1] (0:11.12)	0:12.47 [1] (0:12.47)						
Average Speed [km/h]	44.7	65.5	63.9	62.5	64.6	57.6						
Top Speed [km/h]	67.4	67.9	64.5	63.5	66.9	62.9		·				
Avg. Dist. to Rail [m]	0.8	1.0	2.4	1.0	2.3	4.6						
Avg. Stride Freq. [Hz]	2.2	2.4	2.3	2.3	2.3	2.3						
Avg. Stride Length [m]	5.7	7.5	7.7	7.5	7.5	7.1						
3 - 44.7 9 12 1000m	900m	800		700m	63.9 600m	500m	62.5 400m	300m	200m	100m	57.6 6	Average Speed [km
2.5 2.2 2.2 2.2 2.2 2.5	900M		2.4	700111	2.3	500111	7.5 7.5	300111	2.3	TOUIT	7.1	Avg. Stride Length 8 6 4 2 0

500m

400m

300m

200m

Report Created: Wed 6 March 2024 16:17 GMT+10

900m

800m

700m

600m

[] Ranking at each section and finish

-:--- No data available at this section

1000m

NA No data available



0m

Page 7/10

100m



Horse/Jockey Name	Single Touch
Final Rank	7
Fastest Section Time (Section)	0:08.98 (Overall)
Top Speed [km/h] (Section)	66.6 (1000m)
Race State	Finished



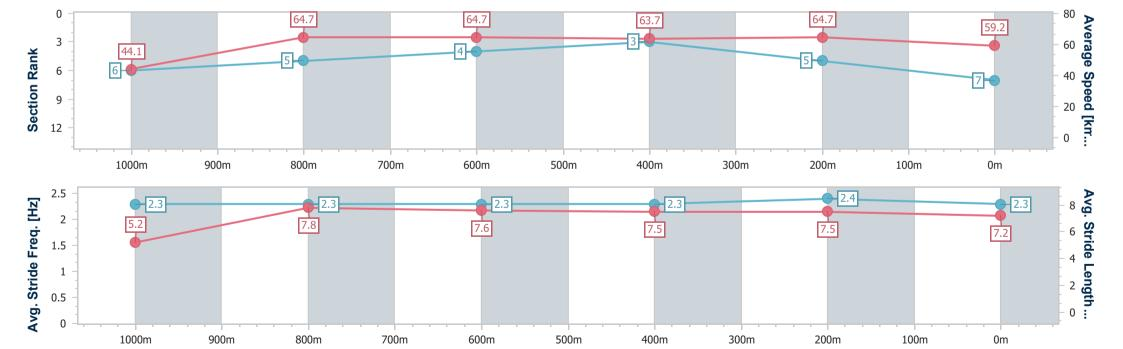
Race 7: BECOME A BRC MEMBER BENCHMARK 65 Handicap - 1110m



06 March 2024 - 15:59

Track Rating: Soft 5, Weather: Fine, Rail Position: +9m

Section	Overall	1000m	800m	600m	400m	200m
Section Times	1:06.06 [7] (0:08.98)	0:57.08 [6] (0:11.22)	0:45.86 [5] (0:11.17)	0:34.69 [4] (0:11.37)	0:23.32 [3] (0:11.15)	0:12.17 [5] (0:12.17)
Average Speed [km/h]	44.1	64.7	64.7	63.7	64.7	59.2
Top Speed [km/h]	61.4	66.6	66.3	64.8	65.9	62.6
Avg. Dist. to Rail [m]	7.7	2.1	0.8	1.3	2.2	2.8
Avg. Stride Freq. [Hz]	2.3	2.3	2.3	2.3	2.4	2.3
Avg. Stride Length [m]	5.2	7.8	7.6	7.5	7.5	7.2



Report Created: Wed 6 March 2024 16:17 GMT+10

[] Ranking at each section and finish

-:--- No data available at this section

NA No data available



Page 8/10



Horse/Jockey Name Final Rank Fastest Section Time (Section) Top Speed [km/h] (Section) Race State Beauty Bound 0:09.09 (Overall) 66.8 (400m) Finished



Doomben QLD Professional

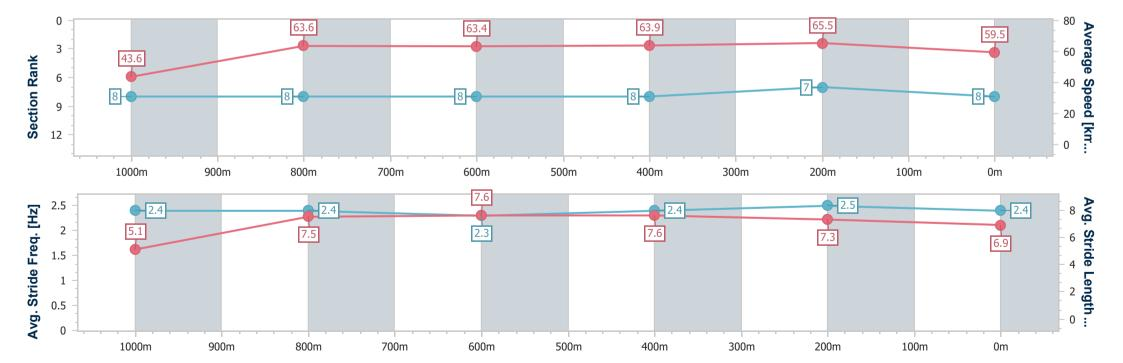
Race 7: BECOME A BRC MEMBER BENCHMARK 65 Handicap - 1110m



06 March 2024 - 15:59

Track Rating: Soft 5, Weather: Fine, Rail Position: +9m

Section	Overall	1000m	800m	600m	400m	200m
Section Times	1:06.25 [8] (0:09.09)	0:57.16 [8] (0:11.33)	0:45.83 [8] (0:11.41)	0:34.42 [8] (0:11.35)	0:23.07 [8] (0:10.98)	0:12.09 [7] (0:12.09)
Average Speed [km/h]	43.6	63.6	63.4	63.9	65.5	59.5
Top Speed [km/h]	62.3	64.9	64.6	65.6	66.8	64.5
Avg. Dist. to Rail [m]	6.0	1.4	1.0	1.1	2.8	5.2
Avg. Stride Freq. [Hz]	2.4	2.4	2.3	2.4	2.5	2.4
Avg. Stride Length [m]	5.1	7.5	7.6	7.6	7.3	6.9



Report Created: Wed 6 March 2024 16:17 GMT+10

[] Ranking at each section and finish

-:--- No data available at this section

NA No data available



Page 9/10



Horse/Jockey Name Final Rank 9 Fastest Section Time (Section) Top Speed [km/h] (Section) Race State Seductive Spur 9 6:08.76 (Overall) 65.6 (1000m) Finished



Doomben QLD Professional

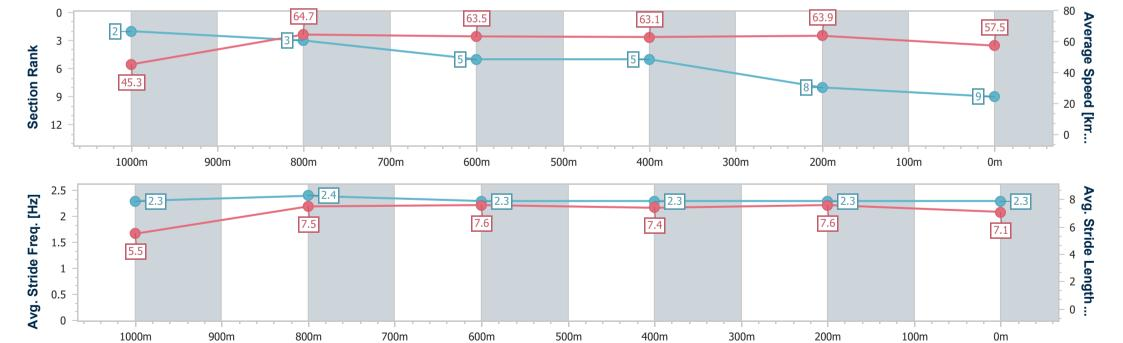
Race 7: BECOME A BRC MEMBER BENCHMARK 65 Handicap - 1110m



06 March 2024 - 15:59

Track Rating: Soft 5, Weather: Fine, Rail Position: +9m

Section	Overall	1000m	800m	600m	400m	200m			
Section Times	1:06.74 [9] (0:08.76)	0:57.98 [2] (0:11.15)	0:46.83 [3] (0:11.48)	0:35.35 [5] (0:11.54)	0:23.81 [5] (0:11.29)	0:12.52 [8] (0:12.52)			
Average Speed [km/h]	45.3	64.7	63.5	63.1	63.9	57.5			
Top Speed [km/h]	64.5	65.6	64.7	64.2	65.1	62.2			
Avg. Dist. to Rail [m]	3.6	2.0	2.8	2.2	1.7	2.7			
Avg. Stride Freq. [Hz]	2.3	2.4	2.3	2.3	2.3	2.3			
Avg. Stride Length [m]	5.5	7.5	7.6	7.4	7.6	7.1			



Report Created: Wed 6 March 2024 16:17 GMT+10

[] Ranking at each section and finish

-:--- No data available at this section

NA No data available



Page 10/10



Race 8: SOUTHS SPORTS CLUB BENCHMARK 65 Handicap - 1110m



06 March 2024 - 16:33

Track Rating: Soft 5, Weather: Fine, Rail Position: +9m Entire

Section Field		5				Overall 1:05.17 (0:08.53)	1000m 0:56.64 (0:10.95)	800m 0:45.69 (0:11.32)	600m 0:34.37 (0:11.35)	400m 0:23.02 (0:11.23)	200m 0:11.79 (0:11.79)		Last 600m 0:34.37	
Rank	TAB	B Horse/Jockey	Barrier	Top Speed [km/h]	Fastest Section							Margin		Distance Travelled [m]
1	13	HELIKEDEMPRETTY	13	66.5	0:08.54	1:05.17 [1]	0:56.63 [2]	0:45.56 [3]	0:34.27 [3]	0:22.92 [2]	0:11.79 [1]	1:05.17	0:34.27	
		Mark Du Plessis		1000m	Overall	(0:08.54)	(0:11.07)	(0:11.29)	(0:11.35)	(0:11.13)	(0:11.79)			
2	6	HURTS SO GOOD	6	68.0	0:09.14	1:05.24 [2]	0:56.10 [8]	0:44.95 [8]	0:33.82 [7]	0:22.49 [7]	0:11.58 [6]	0.39L	0:33.82	-1
		Ryan Maloney		400m	Overall	(0:09.14)	(0:11.15)	(0:11.13)	(0:11.33)	(0:10.91)	(0:11.58)			
3	9	ON HOLD	9	67.8	0:08.53	1:05.43 [3]	0:56.90 [1]	0:45.95 [1]	0:34.61 [2]	0:23.14 [3]	0:12.02 [2]	1.49L	0:34.61	-2
		Cejay Graham		1000m	Overall	(0:08.53)	(0:10.95)	(0:11.34)	(0:11.47)	(0:11.12)	(0:12.02)			
4	7	EUPHRATES DREAM	7	66.5	0:08.75	1:05.47 [4]	0:56.72 [4]	0:45.70 [4]	0:34.46 [4]	0:23.12 [4]	0:11.93 [4]	1.76L	0:34.46	-1
		Elione Chaves		1000m	Overall	(0:08.75)	(0:11.02)	(0:11.24)	(0:11.34)	(0:11.19)	(0:11.93)			
5	8	LA PETITE MAISON	8	67.3	0:08.56	1:05.49 [5]	0:56.93 [3]	0:46.01 [2]	0:34.69 [1]	0:23.34 [1]	0:12.00 [3]	1.86L	0:34.69	-4
		James Orman		1000m	Overall	(0:08.56)	(0:10.92)	(0:11.32)	(0:11.35)	(0:11.34)	(0:12.00)			
6	11	TOW THE LINE	11	66.6	0:08.88	1:05.54 [6]	0:56.66 [5]	0:45.54 [6]	0:34.05 [8]	0:22.78 [8]	0:11.78 [7]	2.14L	0:34.05	-3
		Robbie Dolan		1000m	Overall	(0:08.88)	(0:11.12)	(0:11.49)	(0:11.27)	(0:11.00)	(0:11.78)			
7	1	MIKADO	1	66.2	0:09.22	1:05.69 [7]	0:56.47 [9]	0:45.06 [10]	0:33.69 [10]	0:22.65 [10]	0:11.58 [9]	3.02L	0:33.69	-5
		Jake Molloy		600m	Overall	(0:09.22)	(0:11.41)	(0:11.37)	(0:11.04)	(0:11.07)	(0:11.58)			
8	4	ORPHAN'S TRUST	4	67.1	0:08.98	1:05.71 [8]	0:56.73 [7]	0:45.64 [7]	0:34.45 [6]	0:23.21 [5]	0:12.06 [5]	3.14L	0:34.45	+2
		Kyle Wilson-Taylor		800m	Overall	(0:08.98)	(0:11.09)	(0:11.19)	(0:11.24)	(0:11.15)	(0:12.06)			
9	5	MOUNT FUJI	5	67.2	0:09.41	1:05.71 [9]	0:56.30 [10]	0:45.18 [9]	0:33.99 [9]	0:22.79 [9]	0:11.64 [8]	3.18L	0:33.99	+4
		Casey Waddell		800m	Overall	(0:09.41)	(0:11.12)	(0:11.19)	(0:11.20)	(0:11.15)	(0:11.64)			
10	14	TWOSEY	14	66.7	0:08.89	1:07.81 [10]	0:58.92 [6]	0:47.84 [5]	0:36.61 [5]	0:25.17 [6]	0:13.30 [10]	15.48L	0:36.61	+1
		Alexandra Bryan		1000m	Overall	(0:08.89)	(0:11.08)	(0:11.23)	(0:11.44)	(0:11.87)	(0:13.30)			

Scratched: Barbary Royale (#12), Waterworld (#3), Selous (#2), Camp Land (#10)

Report Created: Wed 6 March 2024 17:22 GMT+10 (Note: Timing is based on position data)

[] Ranking at each section and finish .:-..- No data available at this section

NA No data available

SCN Saddle cloth number
DNF Did not finish
DNT Did not track





Horse/Jockey Name	Helikedempretty
Final Rank	1
Fastest Section Time (Section)	0:08.54 (Overall)
Top Speed [km/h] (Section)	66.5 (1000m)
Paca State	Finished

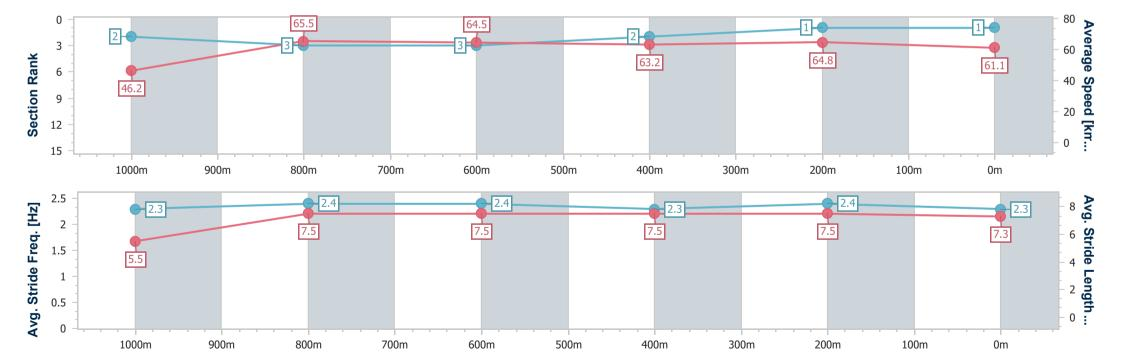


BRISBANE RACING CLUB

06 March 2024 - 16:33

Track Rating: Soft 5, Weather: Fine, Rail Position: +9m Entire

Section	Overall	1000m	800m	600m	400m	200m
Section Times	1:05.17 [1] (0:08.54)	0:56.63 [2] (0:11.07)	0:45.56 [3] (0:11.29)	0:34.27 [3] (0:11.35)	0:22.92 [2] (0:11.13)	0:11.79 [1] (0:11.79)
Average Speed [km/h]	46.2	65.5	64.5	63.2	64.8	61.1
Top Speed [km/h]	64.3	66.5	65.4	64.3	66.1	64.0
Avg. Dist. to Rail [m]	6.0	2.2	1.7	0.5	0.2	1.1
Avg. Stride Freq. [Hz]	2.3	2.4	2.4	2.3	2.4	2.3
Avg. Stride Length [m]	5.5	7.5	7.5	7.5	7.5	7.3



Report Created: Wed 6 March 2024 17:22 GMT+10

[] Ranking at each section and finish

-:---- No data available at this section

NA No data available



Page 2/11



Horse/Jockey Name	Hurts So Good
Final Rank	2
Fastest Section Time (Section)	0:09.14 (Overall)
Top Speed [km/h] (Section)	68.0 (400m)
Race State	Finished

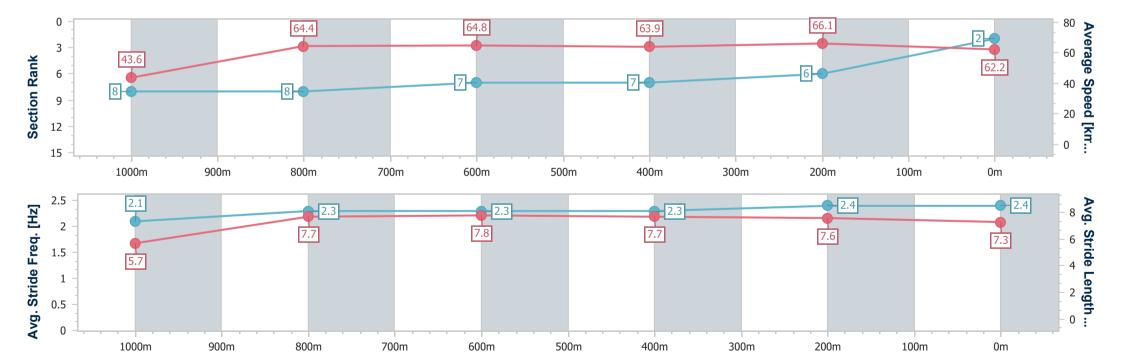


BRISBANE RACING CLUB

06 March 2024 - 16:33

Track Rating: Soft 5, Weather: Fine, Rail Position: +9m Entire

Continu	Overell	4000m	900m	600m	400m	200
Section	Overall	1000m	800m	600m	400m	200m
Section Times	1:05.24 [2] (0:09.14)	0:56.10 [8] (0:11.15)	0:44.95 [8] (0:11.13)	0:33.82 [7] (0:11.33)	0:22.49 [7] (0:10.91)	0:11.58 [6] (0:11.58)
Average Speed [km/h]	43.6	64.4	64.8	63.9	66.1	62.2
Top Speed [km/h]	61.5	66.6	66.9	65.7	68.0	65.3
Avg. Dist. to Rail [m]	7.8	1.1	0.7	1.2	2.9	5.6
Avg. Stride Freq. [Hz]	2.1	2.3	2.3	2.3	2.4	2.4
Avg. Stride Length [m]	5.7	7.7	7.8	7.7	7.6	7.3



Report Created: Wed 6 March 2024 17:22 GMT+10

[] Ranking at each section and finish

-:--- No data available at this section





Horse/Jockey Name	On Hold
Final Rank	3
Fastest Section Time (Section)	0:08.53 (Overall)
Top Speed [km/h] (Section)	67.8 (1000m)
Paca State	Finished

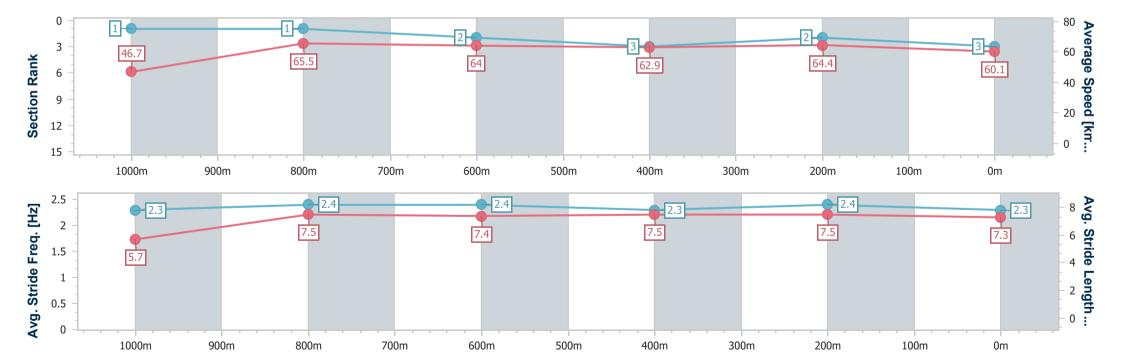


BRISBANE RACING CLUB

06 March 2024 - 16:33

Track Rating: Soft 5, Weather: Fine, Rail Position: +9m Entire

Section	Overall	1000m	800m	600m	400m	200m
Section Times	1:05.43 [3] (0:08.53)	0:56.90 [1] (0:10.95)	0:45.95 [1] (0:11.34)	0:34.61 [2] (0:11.47)	0:23.14 [3] (0:11.12)	0:12.02 [2] (0:12.02)
Average Speed [km/h]	46.7	65.5	64.0	62.9	64.4	60.1
Top Speed [km/h]	65.7	67.8	65.5	64.3	66.5	63.0
Avg. Dist. to Rail [m]	4.7	0.5	1.4	0.6	0.9	0.9
Avg. Stride Freq. [Hz]	2.3	2.4	2.4	2.3	2.4	2.3
Avg. Stride Length [m]	5.7	7.5	7.4	7.5	7.5	7.3



Report Created: Wed 6 March 2024 17:22 GMT+10

[] Ranking at each section and finish

-:--- No data available at this section

NA No data available



Page 4/11



Horse/Jockey Name	Euphrates Dream
Final Rank	4
Fastest Section Time (Section)	0:08.75 (Overall)
Top Speed [km/h] (Section)	66.5 (1000m)
Race State	Finished

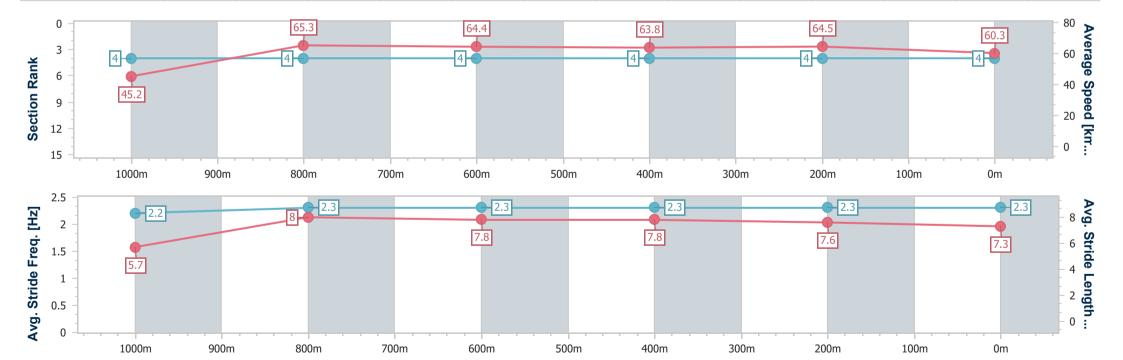


BRISBANE RACING CLUB

06 March 2024 - 16:33

Track Rating: Soft 5, Weather: Fine, Rail Position: +9m Entire

Section	Overall	1000m	800m	600m	400m	200m				
Section Times	1:05.47 [4] (0:08.75)	0:56.72 [4] (0:11.02)	0:45.70 [4] (0:11.24)	0:34.46 [4] (0:11.34)	0:23.12 [4] (0:11.19)	0:11.93 [4] (0:11.93)				
Average Speed [km/h]	45.2	65.3	64.4	63.8	64.5	60.3				
Top Speed [km/h]	65.2	66.5	64.9	64.7	65.9	63.6				
Avg. Dist. to Rail [m]	2.2	0.9	0.9	0.6	1.6	3.6				
Avg. Stride Freq. [Hz]	2.2	2.3	2.3	2.3	2.3	2.3				
Avg. Stride Length [m]	5.7	8.0	7.8	7.8	7.6	7.3				



Report Created: Wed 6 March 2024 17:22 GMT+10

[] Ranking at each section and finish

-:--- No data available at this section





Horse/Jockey Name	La Petite Maison
Final Rank	5
Fastest Section Time (Section)	0:08.56 (Overall)
Top Speed [km/h] (Section)	67.3 (1000m)
Paca State	Finished

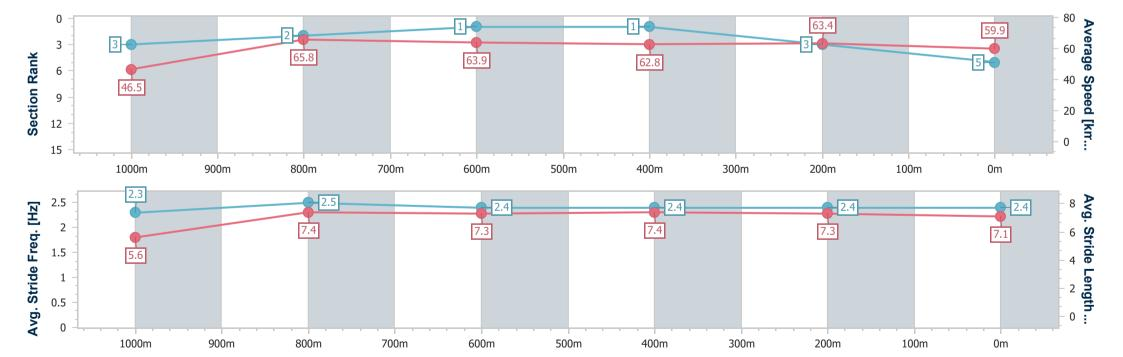


BRISBANE RACING CLUB

06 March 2024 - 16:33

Track Rating: Soft 5, Weather: Fine, Rail Position: +9m Entire

Section	Overall	1000m	800m	600m	400m	200m				
Section Times	1:05.49 [5] (0:08.56)	0:56.93 [3] (0:10.92)	0:46.01 [2] (0:11.32)	0:34.69 [1] (0:11.35)	0:23.34 [1] (0:11.34)	0:12.00 [3] (0:12.00)				
Average Speed [km/h]	46.5	65.8	63.9	62.8	63.4	59.9				
Top Speed [km/h]	66.1	67.3	64.9	64.9	64.0	63.6				
Avg. Dist. to Rail [m]	3.3	0.7	0.4	1.1	1.4	1.3				
Avg. Stride Freq. [Hz]	2.3	2.5	2.4	2.4	2.4	2.4				
Avg. Stride Length [m]	5.6	7.4	7.3	7.4	7.3	7.1				



Report Created: Wed 6 March 2024 17:22 GMT+10

[] Ranking at each section and finish

-:--- No data available at this section

NA No data available



Page 6/11



Horse/Jockey Name	Tow The Line
Final Rank	6
Fastest Section Time (Section)	0:08.88 (Overall)
Top Speed [km/h] (Section)	66.6 (1000m)
Paca Stata	Finished

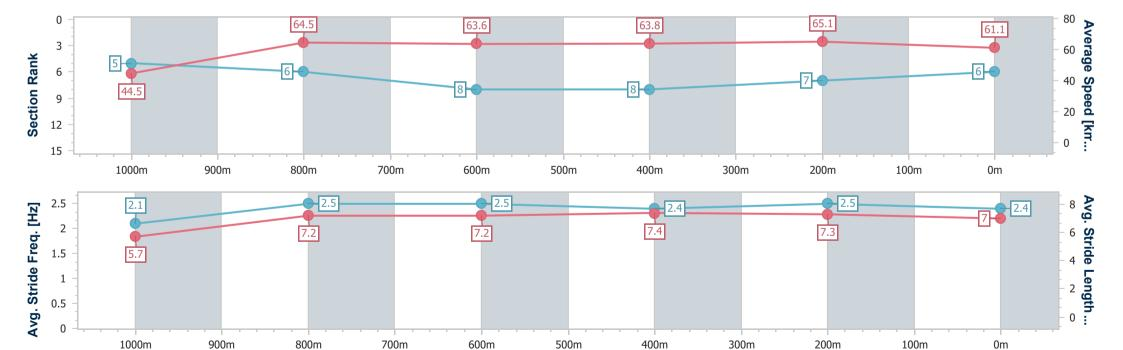


BRISBANE RACING CLUB

06 March 2024 - 16:33

Track Rating: Soft 5, Weather: Fine, Rail Position: +9m Entire

Section	Overall	1000m	800m	600m	400m	200m
Section Times	1:05.54 [6] (0:08.88)	0:56.66 [5] (0:11.12)	0:45.54 [6] (0:11.49)	0:34.05 [8] (0:11.27)	0:22.78 [8] (0:11.00)	0:11.78 [7] (0:11.78)
Average Speed [km	/h] 44.5	64.5	63.6	63.8	65.1	61.1
Top Speed [km/h	64.0	66.6	64.8	65.7	66.1	64.7
Avg. Dist. to Rail [n] 0.8	0.5	2.1	1.9	1.8	0.9
Avg. Stride Freq. [l	[z] 2.1	2.5	2.5	2.4	2.5	2.4
Avg. Stride Length	m] 5.7	7.2	7.2	7.4	7.3	7.0



Report Created: Wed 6 March 2024 17:22 GMT+10

[] Ranking at each section and finish

-:--- No data available at this section





Horse/Jockey Name	Mikado
Final Rank	7
Fastest Section Time (Section)	0:09.22 (Overall)
Top Speed [km/h] (Section)	66.2 (600m)
Race State	Finished

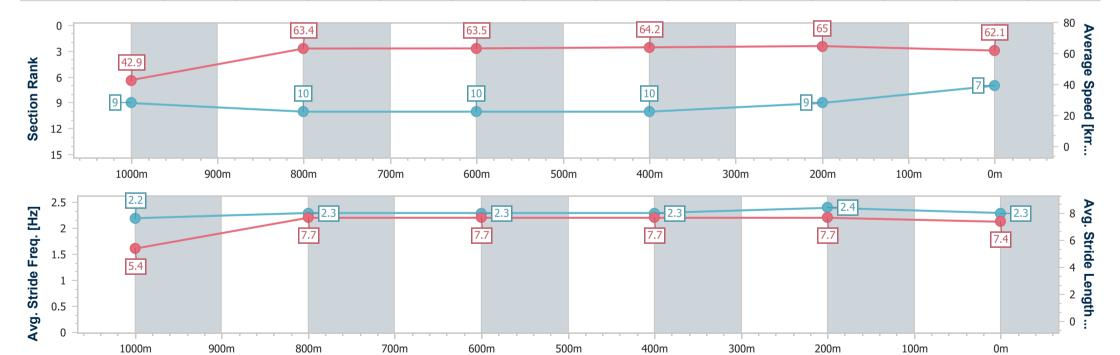


BRISBANE RACING CLUB

06 March 2024 - 16:33

Track Rating: Soft 5, Weather: Fine, Rail Position: +9m Entire

Section	Overall	1000m	800m	600m	400m	200m
Section Times	1:05.69 [7] (0:09.22)	0:56.47 [9] (0:11.41)	0:45.06 [10] (0:11.37)	0:33.69 [10] (0:11.04)	0:22.65 [10] (0:11.07)	0:11.58 [9] (0:11.58)
Average Speed [km/h]	42.9	63.4	63.5	64.2	65.0	62.1
Top Speed [km/h]	59.7	65.1	65.8	66.2	66.0	65.3
Avg. Dist. to Rail [m]	6.3	1.0	0.9	2.5	1.8	4.2
Avg. Stride Freq. [Hz]	2.2	2.3	2.3	2.3	2.4	2.3
Avg. Stride Length [m]	5.4	7.7	7.7	7.7	7.7	7.4



Report Created: Wed 6 March 2024 17:22 GMT+10

[] Ranking at each section and finish

-:--- No data available at this section

NA No data available



Page 8/11



Horse/Jockey Name	Orphan's Trust
Final Rank	8
Fastest Section Time (Section)	0:08.98 (Overall)
Top Speed [km/h] (Section)	67.1 (800m)
Race State	Finished

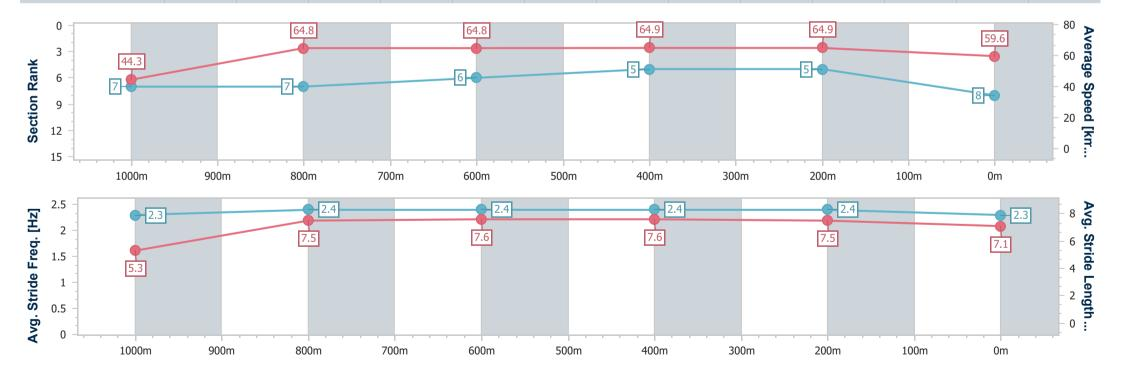


BRISBANE RACING CLUB

06 March 2024 - 16:33

Track Rating: Soft 5, Weather: Fine, Rail Position: +9m Entire

Section	Overall	1000m	800m	600m	400m	200m
Section Times	1:05.71 [8] (0:08.98)	0:56.73 [7] (0:11.09)	0:45.64 [7] (0:11.19)	0:34.45 [6] (0:11.24)	0:23.21 [5] (0:11.15)	0:12.06 [5] (0:12.06)
Average Speed [km/h]	44.3	64.8	64.8	64.9	64.9	59.6
Top Speed [km/h]	62.5	66.3	67.1	67.0	66.2	62.7
Avg. Dist. to Rail [m]	3.2	0.8	1.4	2.2	3.0	3.1
Avg. Stride Freq. [Hz]	2.3	2.4	2.4	2.4	2.4	2.3
Avg. Stride Length [m]	5.3	7.5	7.6	7.6	7.5	7.1



Report Created: Wed 6 March 2024 17:22 GMT+10

[] Ranking at each section and finish

-:--- No data available at this section

NA No data available



Page 9/11



Horse/Jockey Name	Mount Fuji
Final Rank	9
Fastest Section Time (Section)	0:09.41 (Overall)
Top Speed [km/h] (Section)	67.2 (800m)
Race State	Finished

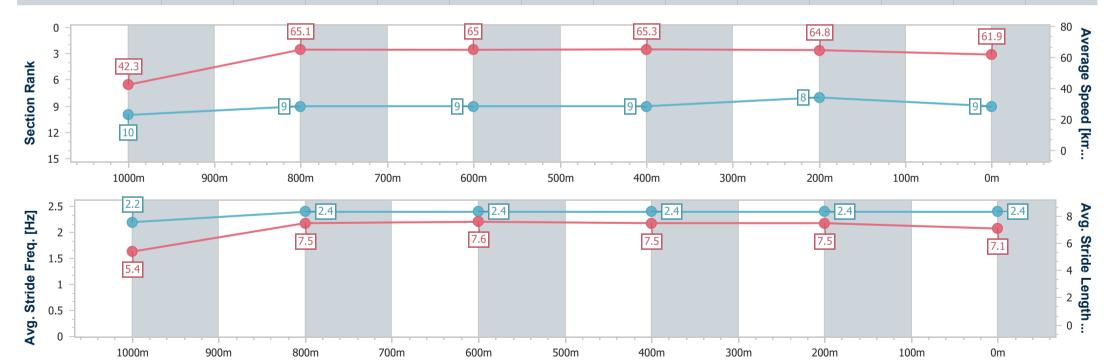




06 March 2024 - 16:33

Track Rating: Soft 5, Weather: Fine, Rail Position: +9m Entire

Section	Overall	1000m	800m	600m	400m	200m
Section Times	1:05.71 [9] (0:09.41)	0:56.30 [10] (0:11.12)	0:45.18 [9] (0:11.19)	0:33.99 [9] (0:11.20)	0:22.79 [9] (0:11.15)	0:11.64 [8] (0:11.64)
Average Speed [km/h]	42.3	65.1	65.0	65.3	64.8	61.9
Top Speed [km/h]	59.7	66.5	67.2	67.2	65.9	65.8
Avg. Dist. to Rail [m]	6.9	1.9	2.4	2.6	3.1	4.7
Avg. Stride Freq. [Hz]	2.2	2.4	2.4	2.4	2.4	2.4
Avg. Stride Length [m]	5.4	7.5	7.6	7.5	7.5	7.1



Report Created: Wed 6 March 2024 17:22 GMT+10

[] Ranking at each section and finish

-:--- No data available at this section





Horse/Jockey Name	Twosey
Final Rank	10
Fastest Section Time (Section)	0:08.89 (Overall)
Top Speed [km/h] (Section)	66.7 (1000m)
Pace State	Finished

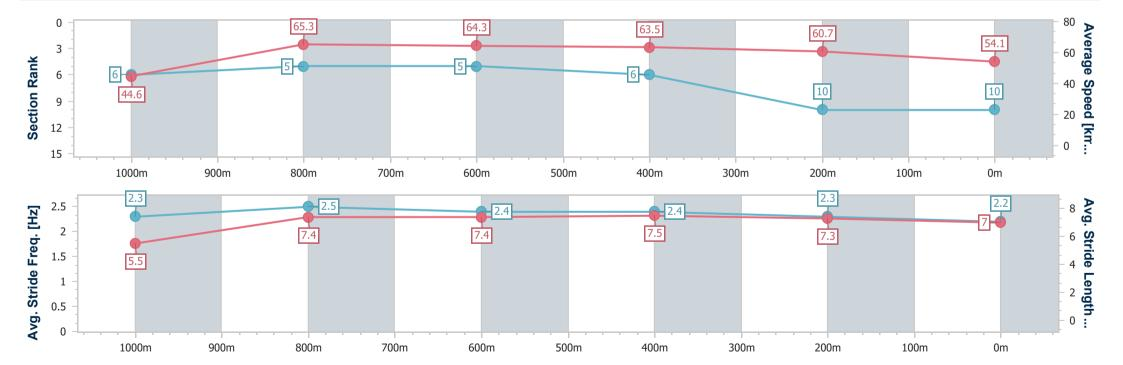


BRISBANE RACING CLUB

06 March 2024 - 16:33

Track Rating: Soft 5, Weather: Fine, Rail Position: +9m Entire

Section	Overall	1000m	800m	600m	400m	200m
Section Times	1:07.81 [10] (0:08.89)	0:58.92 [6] (0:11.08)	0:47.84 [5] (0:11.23)	0:36.61 [5] (0:11.44)	0:25.17 [6] (0:11.87)	0:13.30 [10] (0:13.30)
Average Speed [km/h]	44.6	65.3	64.3	63.5	60.7	54.1
Top Speed [km/h]	64.3	66.7	65.8	65.5	62.0	57.7
Avg. Dist. to Rail [m]	4.7	2.5	1.3	1.1	3.3	4.3
Avg. Stride Freq. [Hz]	2.3	2.5	2.4	2.4	2.3	2.2
Avg. Stride Length [m]	5.5	7.4	7.4	7.5	7.3	7.0



Report Created: Wed 6 March 2024 17:22 GMT+10

[] Ranking at each section and finish

-:--- No data available at this section





Doomben QLD Professional Race 9: LADBROKES SAME RACE MULTI BENCHMARK 65 Handicap - 1350m

BRISBANE RACING CLUB

06 March 2024 - 17:12

Track Rating: Soft 5, Weather: Fine, Rail Position: +9m Entire

Section Field		;				Overall 1:20.60 (0:10.93)	1200m 1:09.67 (0:10.85)	1000m 0:58.82 (0:11.16)	800m 0:47.66 (0:11.76)	600m 0:35.90 (0:12.08)	400m 0:23.82 (0:11.81)	Last 600m 0:35.90	
Rank	TAE	B Horse/Jockey	Barrier	Top Speed [km/h]	Fastest Section								Distance Travelled [m]
1	11	ZAKIYYA	11	66.9	0:10.94	1:20.60 [1]	1:09.20 [6]	0:58.26 [6]	0:46.99 [6]	0:35.41 [5]	0:23.49 [5]	0:35.41	
		Ryan Maloney		1200m	1200m	(0:11.40)	(0:10.94)	(0:11.27)	(0:11.58)	(0:11.92)	(0:11.48)		
2	15	IN BARCELONA	15	67.4	0:10.93	1:20.77 [2]	1:09.71 [2]	0:58.78 [4]	0:47.37 [5]	0:35.57 [6]	0:23.49 [7]	0:35.57	-5
		Robbie Dolan		1200m	1200m	(0:11.06)	(0:10.93)	(0:11.41)	(0:11.80)	(0:12.08)	(0:11.44)		
3	14	BID FOR FAME	14	65.5	0:11.13	1:21.00 [3]	1:09.21 [10]	0:58.08 [10]	0:46.60 [10]	0:35.21 [10]	0:23.71 [8]	0:35.21	-8
		Kyle Wilson-Taylor		1200m	1200m	(0:11.79)	(0:11.13)	(0:11.48)	(0:11.39)	(0:11.50)	(0:11.50)		
4	5	MISTER JONNO	5	66.2	0:11.09	1:21.04 [4]	1:09.75 [5]	0:58.66 [7]	0:47.31 [7]	0:35.60 [7]	0:23.68 [9]	0:35.60	-9
		Damien Thornton		1200m	1200m	(0:11.29)	(0:11.09)	(0:11.35)	(0:11.71)	(0:11.92)	(0:11.55)		
5	1	LIVING FREE	1	66.5	0:10.94	1:21.05 [5]	1:09.98 [4]	0:59.04 [5]	0:47.71 [4]	0:36.04 [4]	0:24.06 [4]	0:36.04	-4
		Andrew Mallyon		1200m	1200m	(0:11.07)	(0:10.94)	(0:11.33)	(0:11.67)	(0:11.98)	(0:11.67)		
6	9	MA'S EPIC	9	69.0	0:10.78	1:21.08 [6]	1:10.02 [3]	0:59.24 [2]	0:47.95 [3]	0:36.38 [1]	0:24.30 [1]	0:36.38	-8
		Cejay Graham		1200m	1200m	(0:11.06)	(0:10.78)	(0:11.29)	(0:11.57)	(0:12.08)	(0:11.86)		
7	6	DANCETHENIGHTAWAY	6	66.5	0:11.26	1:21.25 [7]	1:09.21 [11]	0:57.94 [11]	0:46.68 [11]	0:35.22 [11]	0:23.57 [11]	0:35.22	-5
		Tahlia Fenlon		1200m	1000m	(0:12.04)	(0:11.27)	(0:11.26)	(0:11.46)	(0:11.65)	(0:11.56)		
8	2	LUDOVISI	2	65.5	0:11.12	1:21.30 [8]	1:09.74 [9]	0:58.62 [9]	0:47.26 [9]	0:35.65 [9]	0:23.76 [10]	0:35.65	-12
		James Orman		1200m	1200m	(0:11.56)	(0:11.12)	(0:11.36)	(0:11.61)	(0:11.89)	(0:11.68)		
9	8	ROCONONO	8	67.4	0:10.98	1:21.58 [9]	1:10.03 [8]	0:59.05 [8]	0:47.76 [8]	0:36.11 [8]	0:24.32 [6]	0:36.11	-1
		Bailey Wheeler		1200m	1200m	(0:11.55)	(0:10.98)	(0:11.29)	(0:11.65)	(0:11.79)	(0:11.68)		
10	3	VANTAN EXPRESS	3	67.6	0:10.85	1:23.00 [10]	1:12.07 [1]	1:01.22 [1]	0:49.89 [2]	0:38.18 [3]	0:26.02 [3]	0:38.18	-10
		Corey Bayliss		1200m	1200m	(0:10.93)	(0:10.85)	(0:11.33)	(0:11.71)	(0:12.16)	(0:12.38)		

Scratched: Lady Falvelon (#12), Houston Rocket (#7), Mannerheim (#13), Seventies Hit (#10)

Report Created: Wed 6 March 2024 17:49 GMT+10 (Note: Timing is based on position data)

[] Ranking at each section and finish .:-..- No data available at this section

NA No data available

SCN Saddle cloth number
DNF Did not finish

DNT Did not track





Race 9: LADBROKES SAME RACE MULTI BENCHMARK 65 Handicap -1350m

06 March 2024 - 17:12



Track Rating: Soft 5, Weather: Fine, Rail Position: +9m Entire

Section Field Times					Overall 1:20.60 (0:10.93)	1200m 1:09.67 (0:10.85)	1000m 0:58.82 (0:11.16)	800m 0:47.66 (0:11.76)	600m 0:35.90 (0:12.08)	400m 0:23.82 (0:11.81)	Last 600m 0:35.90	
Rank TAB	Horse/Jockey	Barrier	Top Speed [km/h]	Fastest Section								Distance Travelled [m]
11 4	HIGH PLATEAU	4	69.7	0:10.51	1:23.42 [11]	1:12.00 [7]	1:01.49 [3]	0:50.48 [1]	0:38.70 [2]	0:26.53 [2]	0:38.70	-7
	Boris Thornton		1200m	1200m	(0:11.42)	(0:10.51)	(0:11.01)	(0:11.78)	(0:12.17)	(0:12.50)		

Scratched: Lady Falvelon (#12), Houston Rocket (#7), Mannerheim (#13), Seventies Hit (#10)



Page 2/15



Race 9: LADBROKES SAME RACE MULTI BENCHMARK 65 Handicap - 1350m

06 March 2024 - 17:12



Track Rating: Soft 5, Weather: Fine, Rail Position: +9m Entire

 Section
 200m
 Last 600m

 Field Times
 0:12.01 (0:12.01)
 0:35.90

Rank	TAB	Horse/Jockey	Barrier	Top Speed [km/h]	Fastest Section		Margin			Distance Travelled [m]
1	11	ZAKIYYA	11	66.9	0:10.94	0:12.01 [1]	1:20.60		0:35.41	
		Ryan Maloney		1200m	1200m	(0:12.01)				
2	15	IN BARCELONA	15	67.4	0:10.93	0:12.05 [4]	1L		0:35.57	-5
		Robbie Dolan		1200m	1200m	(0:12.05)				
3	14	BID FOR FAME	14	65.5	0:11.13	0:12.21 [5]	2.36L		0:35.21	-8
		Kyle Wilson-Taylor		1200m	1200m	(0:12.21)				
4	5	MISTER JONNO	5	66.2	0:11.09	0:12.13 [6]	2.62L		0:35.60	-9
		Damien Thornton		1200m	1200m	(0:12.13)				
5	1	LIVING FREE	1	66.5	0:10.94	0:12.39 [3]	2.64L		0:36.04	-4
		Andrew Mallyon		1200m	1200m	(0:12.39)				
6	9	MA'S EPIC	9	69.0	0:10.78	0:12.44 [2]	2.86L		0:36.38	-8
		Cejay Graham		1200m	1200m	(0:12.44)				
7	6	DANCETHENIGHTAWAY	6	66.5	0:11.26	0:12.01 [9]	3.81L		0:35.22	-5
		Tahlia Fenlon		1200m	1000m	(0:12.01)				
8	2	LUDOVISI	2	65.5	0:11.12	0:12.08 [8]	4.11L		0:35.65	-12
		James Orman		1200m	1200m	(0:12.08)				
9	8	ROCONONO	8	67.4	0:10.98	0:12.64 [7]	5.79L		0:36.11	-1
		Bailey Wheeler		1200m	1200m	(0:12.64)				
10	3	VANTAN EXPRESS	3	67.6	0:10.85	0:13.64 [10]	14.15L		0:38.18	-10
		Corey Bayliss		1200m	1200m	(0:13.64)				

Scratched: Lady Falvelon (#12), Houston Rocket (#7), Mannerheim (#13), Seventies Hit (#10)

Report Created: Wed 6 March 2024 17:49 GMT+10 (Note: Timing is based on position data)

[] Ranking at each section and finish .:-..- No data available at this section

NA No data available

SCN Saddle cloth number
DNF Did not finish
DNT Did not track





Race 9: LADBROKES SAME RACE MULTI BENCHMARK 65 Handicap - 1350m

06 March 2024 - 17:12



Track Rating: Soft 5, Weather: Fine, Rail Position: +9m Entire

 Section
 200m
 Last 600m

 Field Times
 0:12.01 (0:12.01)
 0:35.90

Ra	ınk	TAB	Horse/Jockey	Barrier	Top Speed [km/h]	Fastest Section		Margin		Distance Travelled [m]
1	1	4	HIGH PLATEAU	4	69.7	0:10.51	0:14.03 [11]	16.6L	0:38.70	-7
			Boris Thornton		1200m	1200m	(0:14.03)			

Scratched: Lady Falvelon (#12), Houston Rocket (#7), Mannerheim (#13), Seventies Hit (#10)



NA



Page 4/15



Horse/Jockey Name Zakiyya Final Rank 1 Fastest Section Time (Section) Top Speed [km/h] (Section) Race State Zakiyya 6.9 (1200m) Finished



Doomben QLD Professional

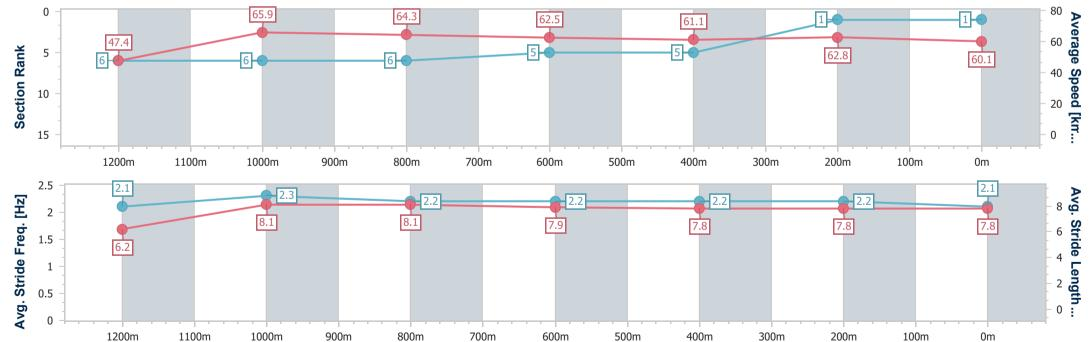
Race 9: LADBROKES SAME RACE MULTI BENCHMARK 65 Handicap - 1350m

06 March 2024 - 17:12

Track Rating: Soft 5, Weather: Fine, Rail Position: +9m Entire



Section	Overall	1200m	1000m	800m	600m	400m	200m
Section Times	1:20.60 [1] (0:11.40)	1:09.20 [6] (0:10.94)	0:58.26 [6] (0:11.27)	0:46.99 [6] (0:11.58)	0:35.41 [5] (0:11.92)	0:23.49 [5] (0:11.48)	0:12.01 [1] (0:12.01)
Average Speed [km/h]	47.4	65.9	64.3	62.5	61.1	62.8	60.1
Top Speed [km/h]	64.3	66.9	65.5	63.9	63.1	64.0	63.4
Avg. Dist. to Rail [m]	3.5	1.3	1.6	1.6	1.5	3.5	3.2
Avg. Stride Freq. [Hz]	2.1	2.3	2.2	2.2	2.2	2.2	2.1
Avg. Stride Length [m]	6.2	8.1	8.1	7.9	7.8	7.8	7.8



Report Created: Wed 6 March 2024 17:49 GMT+10

[] Ranking at each section and finish

-:--- No data available at this section

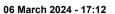




Horse/Jockey Name	In Barcelona
Final Rank	2
Fastest Section Time (Section)	0:10.93 (1200m)
Top Speed [km/h] (Section)	67.4 (1200m)
Race State	Finished



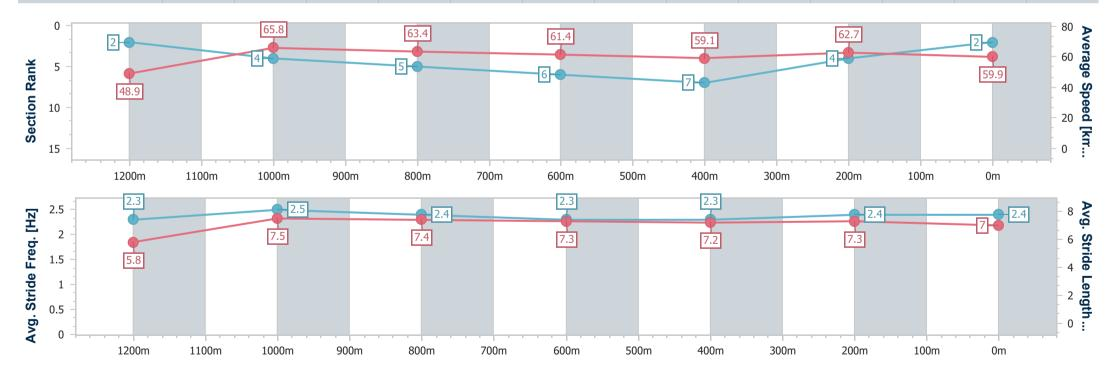
Race 9: LADBROKES SAME RACE MULTI BENCHMARK 65 Handicap - 1350m



Track Rating: Soft 5, Weather: Fine, Rail Position: +9m Entire



	Section	Overall	1200m	1000m	800m	600m	400m	200m		
Sec	ction Times	1:20.77 [2] (0:11.06)	1:09.71 [2] (0:10.93)	0:58.78 [4] (0:11.41)	0:47.37 [5] (0:11.80)	0:35.57 [6] (0:12.08)	0:23.49 [7] (0:11.44)	0:12.05 [4] (0:12.05)		
Averag	e Speed [km/h]	48.9	65.8	63.4	61.4	59.1	62.7	59.9		
Тор	Speed [km/h]	65.0	67.4	65.7	62.4	61.5	63.6	61.9		
Avg. D	ist. to Rail [m]	3.2	0.5	0.8	1.0	0.9	1.0	1.4		
Avg. St	tride Freq. [Hz]	2.3	2.5	2.4	2.3	2.3	2.4	2.4		
Avg. St	ride Length [m]	5.8	7.5	7.4	7.3	7.2	7.3	7.0		



Report Created: Wed 6 March 2024 17:49 GMT+10

[] Ranking at each section and finish

-:--- No data available at this section

NA No data available



Page 6/15



Horse/Jockey Name Final Rank Fastest Section Time (Section) Top Speed [km/h] (Section) Race State Bid For Fame 0:11.13 (1200m) 65.5 (1200m) Finished



Doomben QLD Professional

Race 9: LADBROKES SAME RACE MULTI BENCHMARK 65 Handicap - 1350m

06 March 2024 - 17:12

Track Rating: Soft 5, Weather: Fine, Rail Position: +9m Entire



Section	Overall	1200m	1000m	800m	600m	400m	200m						
Section Times	1:21.00 [3] (0:11.79)	1:09.21 [10] (0:11.13)	0:58.08 [10] (0:11.48)	0:46.60 [10] (0:11.39)	0:35.21 [10] (0:11.50)	0:23.71 [8] (0:11.50)	0:12.21 [5] (0:12.21)						
Average Speed [km/h]	45.8	64.7	62.7	62.9	62.1	62.7	59.1						
Top Speed [km/h]	63.5	65.5	64.9	64.2	64.0	64.5	61.8						
Avg. Dist. to Rail [m]	6.8	1.3	0.8	1.4	1.0	2.4	3.9						
Avg. Stride Freq. [Hz]	2.2	2.4	2.4	2.4	2.4	2.4	2.3						
Avg. Stride Length [m]	5.7	7.5	7.2	7.4	7.3	7.4	7.1						
0	1100m	1000m	900m	62.7 10 800m	700m	62.9 10 600m	500m	62.1 8	300m	62.7 5	100m	59.1 0m	80 Average Speed [km
2.5 - 2.2 Hz 2 - 3 - 4 - 4 - 4 - 4 - 4 - 4 - 4 - 4 - 4		7.5		7.2		7.4		7.3		7.4		7.1	Avg. Stride Length

600m

500m

400m

800m

900m

700m

Report Created: Wed 6 March 2024 17:49 GMT+10

1100m

1000m

[] Ranking at each section and finish

-:--- No data available at this section

1200m

NA No data available



0m

Page 7/15

100m

200m

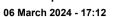
300m



Horse/Jockey Name	Mister Jonno
Final Rank	4
Fastest Section Time (Section)	0:11.09 (1200m)
Top Speed [km/h] (Section)	66.2 (1200m)
Race State	Finished



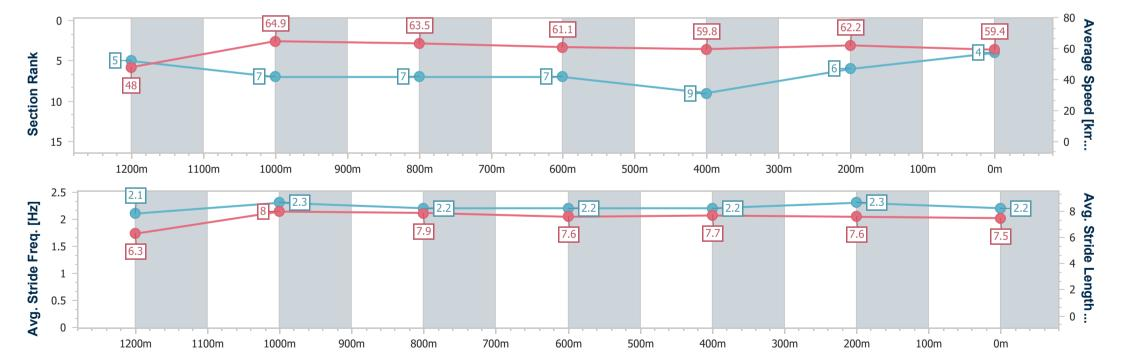
Race 9: LADBROKES SAME RACE MULTI BENCHMARK 65 Handicap - 1350m





Track Rating: Soft 5, Weather: Fine, Rail Position: +9m Entire

Section	Overall	1200m	1000m	800m	600m	400m	200m
Section Times	1:21.04 [4] (0:11.29)	1:09.75 [5] (0:11.09)	0:58.66 [7] (0:11.35)	0:47.31 [7] (0:11.71)	0:35.60 [7] (0:11.92)	0:23.68 [9] (0:11.55)	0:12.13 [6] (0:12.13)
Average Speed [km/h]	48.0	64.9	63.5	61.1	59.8	62.2	59.4
Top Speed [km/h]	63.7	66.2	64.9	63.0	61.6	63.1	61.6
Avg. Dist. to Rail [m]	1.8	0.8	0.5	1.0	2.0	0.9	0.8
Avg. Stride Freq. [Hz]	2.1	2.3	2.2	2.2	2.2	2.3	2.2
Avg. Stride Length [m]	6.3	8.0	7.9	7.6	7.7	7.6	7.5



Report Created: Wed 6 March 2024 17:49 GMT+10

[] Ranking at each section and finish

-:--- No data available at this section

NA No data available



Page 8/15

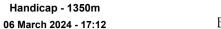


Horse/Jockey Name Living Free Final Rank 5 Fastest Section Time (Section) Top Speed [km/h] (Section) Race State Living Free 6:10.94 (1200m) Finished



Doomben QLD Professional

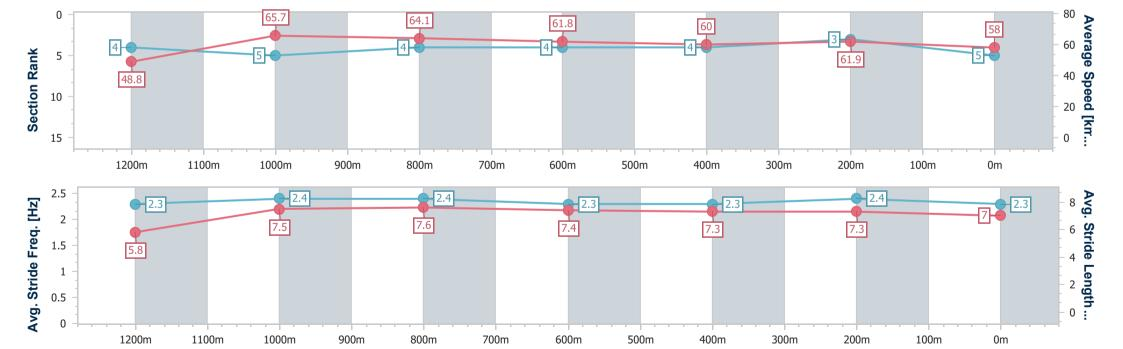
Race 9: LADBROKES SAME RACE MULTI BENCHMARK 65 Handicap - 1350m



BRISBANE RACING CLUB

Track Rating: Soft 5, Weather: Fine, Rail Position: +9m Entire

Section	Overall	1200m	1000m	800m	600m	400m	200m
Section Times	1:21.05 [5] (0:11.07)	1:09.98 [4] (0:10.94)	0:59.04 [5] (0:11.33)	0:47.71 [4] (0:11.67)	0:36.04 [4] (0:11.98)	0:24.06 [4] (0:11.67)	0:12.39 [3] (0:12.39)
Average Speed [km/h]	48.8	65.7	64.1	61.8	60.0	61.9	58.0
Top Speed [km/h]	65.6	66.5	66.4	63.3	61.1	63.5	61.7
Avg. Dist. to Rail [m]	5.3	2.0	1.8	1.0	0.4	1.7	2.6
Avg. Stride Freq. [Hz]	2.3	2.4	2.4	2.3	2.3	2.4	2.3
Avg. Stride Length [m]	5.8	7.5	7.6	7.4	7.3	7.3	7.0



Report Created: Wed 6 March 2024 17:49 GMT+10

[] Ranking at each section and finish

-:--- No data available at this section

NA No data available



Page 9/15



Horse/Jockey Name	Ma's Epic
Final Rank	6
Fastest Section Time (Section)	0:10.78 (1200m)
Top Speed [km/h] (Section)	69.0 (1200m)
Race State	Finished



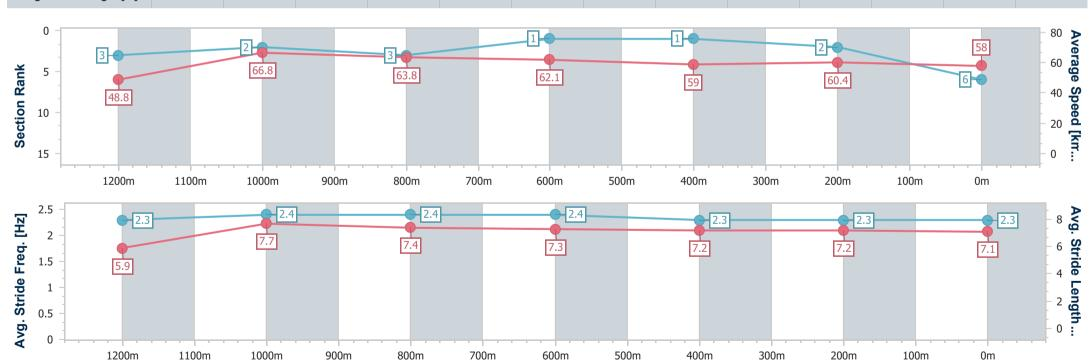
Race 9: LADBROKES SAME RACE MULTI BENCHMARK 65 Handicap - 1350m

06 March 2024 - 17:12

Track Rating: Soft 5, Weather: Fine, Rail Position: +9m Entire



Section	Overall	1200m	1000m	800m	600m	400m	200m			
Section Times	1:21.08 [6] (0:11.06)	1:10.02 [3] (0:10.78)	0:59.24 [2] (0:11.29)	0:47.95 [3] (0:11.57)	0:36.38 [1] (0:12.08)	0:24.30 [1] (0:11.86)	0:12.44 [2] (0:12.44)			
Average Speed [km/h]	48.8	66.8	63.8	62.1	59.0	60.4	58.0			
Top Speed [km/h]	66.0	69.0	65.7	63.5	60.2	62.3	61.1			
Avg. Dist. to Rail [m]	8.4	2.6	0.8	0.5	1.4	0.9	0.3			
Avg. Stride Freq. [Hz]	2.3	2.4	2.4	2.4	2.3	2.3	2.3			
Avg. Stride Length [m]	5.9	7.7	7.4	7.3	7.2	7.2	7.1			



Report Created: Wed 6 March 2024 17:49 GMT+10

[] Ranking at each section and finish

-:--- No data available at this section

NA No data available



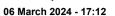
Page 10/15



Horse/Jockey Name	Dancethenightaway
Final Rank	7
Fastest Section Time (Section)	0:11.26 (1000m)
Top Speed [km/h] (Section)	66.5 (1200m)
Race State	Finished



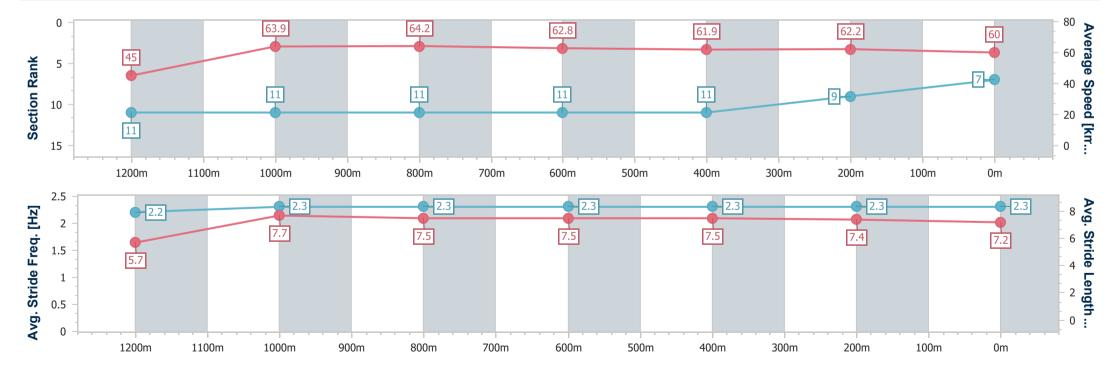
Race 9: LADBROKES SAME RACE MULTI BENCHMARK 65 Handicap - 1350m



BRISBANE RACING CLUB

Track Rating: Soft 5, Weather: Fine, Rail Position: +9m Entire

Section	Overall	1200m	1000m	800m	600m	400m	200m			
Section Times	1:21.25 [7] (0:12.04)	1:09.21 [11] (0:11.27)	0:57.94 [11] (0:11.26)	0:46.68 [11] (0:11.46)	0:35.22 [11] (0:11.65)	0:23.57 [11] (0:11.56)	0:12.01 [9] (0:12.01)			
Average Speed [km/h]	45.0	63.9	64.2	62.8	61.9	62.2	60.0			
Top Speed [km/h]	60.6	66.5	66.1	64.0	63.1	63.7	61.5			
Avg. Dist. to Rail [m]	7.6	1.4	1.0	0.7	0.2	1.4	3.0			
Avg. Stride Freq. [Hz]	2.2	2.3	2.3	2.3	2.3	2.3	2.3			
Avg. Stride Length [m]	5.7	7.7	7.5	7.5	7.5	7.4	7.2			



Report Created: Wed 6 March 2024 17:49 GMT+10

[] Ranking at each section and finish

-:--- No data available at this section

NA No data available



Page 11/15





Doomben QLD Professional

Race 9: LADBROKES SAME RACE MULTI BENCHMARK 65 Handicap - 1350m

06 March 2024 - 17:12

Track Rating: Soft 5, Weather: Fine, Rail Position: +9m Entire



Section	Overall	1200m	1000m	800m	600m	400m	200m				
Section Times	1:21.30 [8] (0:11.56)	1:09.74 [9] (0:11.12)	0:58.62 [9] (0:11.36)	0:47.26 [9] (0:11.61)	0:35.65 [9] (0:11.89)	0:23.76 [10] (0:11.68)	0:12.08 [8] (0:12.08)				
Average Speed [km/h]	46.6	64.7	63.3	61.7	59.7	61.3	59.6				
Top Speed [km/h]	63.5	65.5	64.7	62.9	62.3	62.4	61.4				
Avg. Dist. to Rail [m]	1.7	0.4	0.6	1.6	2.0	1.8	2.2				
Avg. Stride Freq. [Hz]	2.2	2.3	2.2	2.2	2.2	2.2	2.2				
Avg. Stride Length [m]	5.9	7.9	7.9	7.6	7.5	7.6	7.5				
5 46.6		9		9		9		59.7	8	59.6	Average Speed [km:
1200m 2.5 2 1.5 1.5 0.5	1100m	1000m 2.3 7.9	900m	800m 2.2 7.9	700m	600m	500m	400m 2.2 7.5	300m 200m 100n 2.2 7.6	n 0m	Avg. Stride Length

600m

500m

400m

800m

900m

700m

Report Created: Wed 6 March 2024 17:49 GMT+10

1100m

1000m

[] Ranking at each section and finish

-:--- No data available at this section

1200m

NA No data available



0m

100m

200m

300m



Horse/Jockey Name	Roconono
Final Rank	9
Fastest Section Time (Section)	0:10.98 (1200m)
Top Speed [km/h] (Section)	67.4 (1200m)
Race State	Finished



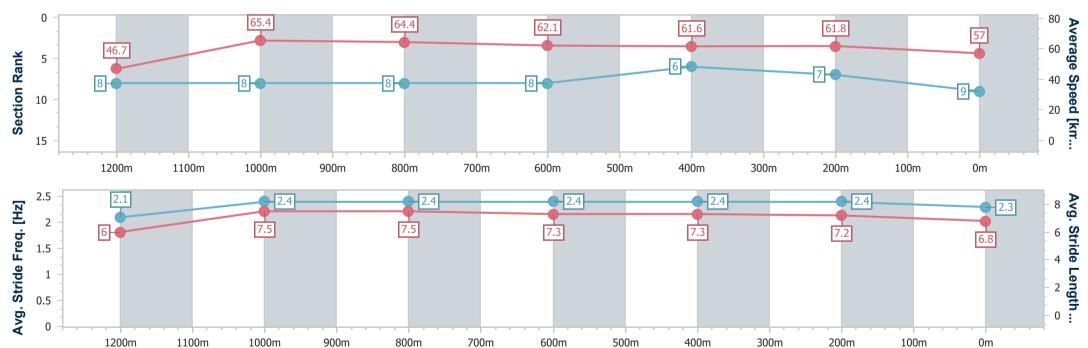
Race 9: LADBROKES SAME RACE MULTI BENCHMARK 65 Handicap - 1350m

06 March 2024 - 17:12

Track Rating: Soft 5, Weather: Fine, Rail Position: +9m Entire



Section	Overall	1200m	1000m	800m	600m	400m	200m		
Section Times	1:21.58 [9] (0:11.55)	1:10.03 [8] (0:10.98)	0:59.05 [8] (0:11.29)	0:47.76 [8] (0:11.65)	0:36.11 [8] (0:11.79)	0:24.32 [6] (0:11.68)	0:12.64 [7] (0:12.64)		
Average Speed [km/h]	46.7	65.4	64.4	62.1	61.6	61.8	57.0		
Top Speed [km/h]	62.1	67.4	65.4	63.8	63.5	63.6	60.0		
Avg. Dist. to Rail [m]	5.3	2.7	2.5	1.4	1.2	3.9	4.6		
Avg. Stride Freq. [Hz]	2.1	2.4	2.4	2.4	2.4	2.4	2.3		
Avg. Stride Length [m]	6.0	7.5	7.5	7.3	7.3	7.2	6.8		



Report Created: Wed 6 March 2024 17:49 GMT+10

[] Ranking at each section and finish

-:--- No data available at this section



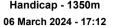


Horse/Jockey Name Vantan Express Final Rank 10 Fastest Section Time (Section) 0:10.85 (1200m) Top Speed [km/h] (Section) 67.6 (1200m) Race State Finished



Doomben QLD Professional

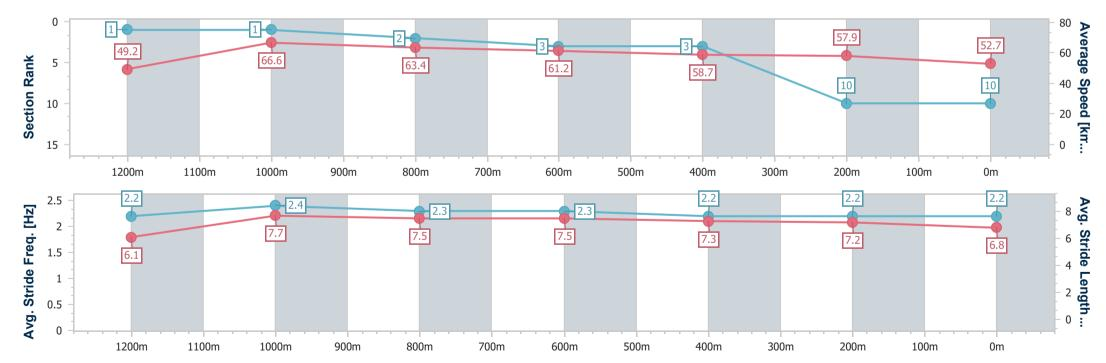
Race 9: LADBROKES SAME RACE MULTI BENCHMARK 65 Handicap - 1350m



Track Rating: Soft 5, Weather: Fine, Rail Position: +9m Entire



Section	Overall	1200m	1000m	800m	600m	400m	200m
Section Times	1:23.00 [10] (0:10.93)	1:12.07 [1] (0:10.85)	1:01.22 [1] (0:11.33)	0:49.89 [2] (0:11.71)	0:38.18 [3] (0:12.16)	0:26.02 [3] (0:12.38)	0:13.64 [10] (0:13.64)
Average Speed [km/h]	49.2	66.6	63.4	61.2	58.7	57.9	52.7
Top Speed [km/h]	67.4	67.6	65.6	62.2	59.6	59.4	57.3
Avg. Dist. to Rail [m]	5.2	1.0	0.5	0.8	1.4	0.9	0.8
Avg. Stride Freq. [Hz]	2.2	2.4	2.3	2.3	2.2	2.2	2.2
Avg. Stride Length [m]	6.1	7.7	7.5	7.5	7.3	7.2	6.8



Report Created: Wed 6 March 2024 17:49 GMT+10

[] Ranking at each section and finish

-:--- No data available at this section

NA No data available



Page 14/15



Horse/Jockey Name Final Rank 11 Fastest Section Time (Section) Top Speed [km/h] (Section) Race State High Plateau 0:10.51 (1200m) Finished



Doomben QLD Professional

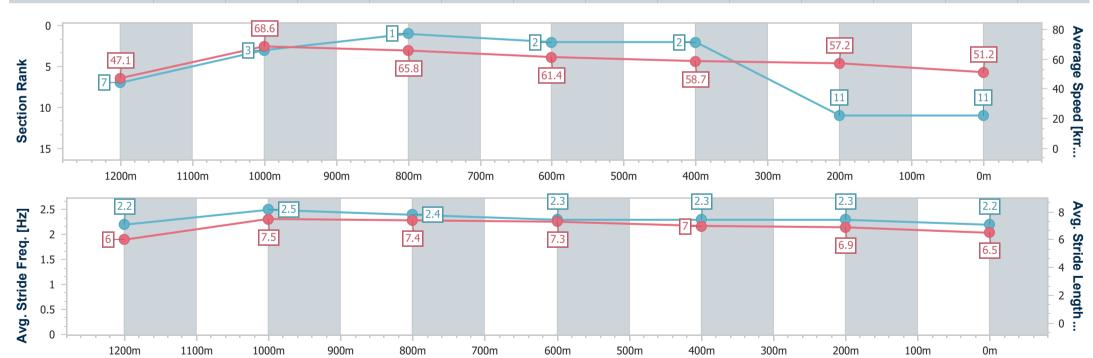
Race 9: LADBROKES SAME RACE MULTI BENCHMARK 65 Handicap - 1350m

06 March 2024 - 17:12

Track Rating: Soft 5, Weather: Fine, Rail Position: +9m Entire



Section	Overall	1200m	1000m	800m	600m	400m	200m
Section Times	1:23.42 [11] (0:11.42)	1:12.00 [7] (0:10.51)	1:01.49 [3] (0:11.01)	0:50.48 [1] (0:11.78)	0:38.70 [2] (0:12.17)	0:26.53 [2] (0:12.50)	0:14.03 [11] (0:14.03)
Average Speed [km/h]	47.1	68.6	65.8	61.4	58.7	57.2	51.2
Top Speed [km/h]	67.0	69.7	69.0	63.6	60.6	58.7	55.2
Avg. Dist. to Rail [m]	6.1	3.3	2.6	0.7	1.5	1.9	1.3
Avg. Stride Freq. [Hz]	2.2	2.5	2.4	2.3	2.3	2.3	2.2
Avg. Stride Length [m]	6.0	7.5	7.4	7.3	7.0	6.9	6.5



Report Created: Wed 6 March 2024 17:49 GMT+10

[] Ranking at each section and finish

-:--- No data available at this section

NA No data available



Page 15/15