Race 1: TAB QTIS Two-Year-Old Maiden Handicap - 1100m

08 March 2024 - 13:34

Track Rating: Soft 5, Weather: Fine, Rail Position: +4.5m

Section Field		3				Overall 1:05.14 (0:07.60)	1000m 0:57.54 (0:11.06)	800m 0:46.48 (0:11.66)	600m 0:34.82 (0:11.33)	400m 0:23.49 (0:11.47)	200m 0:12.02 (0:12.02)		Last 600m 0:34.82	
Rank	TAB	B Horse/Jockey	Barrier	Top Speed [km/h]	Fastest Section							Margin		Distance Travelled [m]
1	6	ELECTRIC BRAE	6	65.5	0:08.07	1:05.14 [1]	0:57.07 [6]	0:45.86 [6]	0:34.47 [5]	0:23.17 [5]	0:11.82 [3]	1:05.14	0:34.47	
		Yvette Lewis		600m	Overall	(0:08.07)	(0:11.21)	(0:11.39)	(0:11.30)	(0:11.35)	(0:11.82)			
2	5	CARACRISTI	5	66.5	0:07.84	1:05.26 [2]	0:57.42 [5]	0:46.46 [3]	0:34.89 [2]	0:23.61 [1]	0:12.14 [1]	0.12L	0:34.89	-2
		Justin Huxtable		1000m	Overall	(0:07.84)	(0:10.96)	(0:11.57)	(0:11.28)	(0:11.47)	(0:12.14)			
3	9	TRAVELLING SWEET	9	65.6	0:07.79	1:05.32 [3]	0:57.53 [4]	0:46.20 [5]	0:34.52 [6]	0:23.19 [6]	0:11.91 [4]	0.06L	0:34.52	+5
		Les Tilley		1000m	Overall	(0:07.79)	(0:11.33)	(0:11.68)	(0:11.33)	(0:11.28)	(0:11.91)			
4	4	BOOGIE FEVER	4	66.6	0:07.74	1:05.52 [4]	0:57.78 [3]	0:46.86 [1]	0:35.20 [1]	0:23.83 [2]	0:12.37 [2]	0.2L	0:35.20	+4
		Brooke Johnson		1000m	Overall	(0:07.74)	(0:10.92)	(0:11.66)	(0:11.37)	(0:11.46)	(0:12.37)			
5	3	MISHANI WOLF	3	65.7	0:08.20	1:05.99 [5]	0:57.79 [8]	0:46.46 [8]	0:34.98 [8]	0:23.78 [8]	0:12.31 [5]	0.47L	0:34.98	+2
		Adrian Layt		600m	Overall	(0:08.20)	(0:11.33)	(0:11.48)	(0:11.20)	(0:11.47)	(0:12.31)			
6	1	WELL HELD	1	66.6	0:07.62	1:06.19 [6]	0:58.57 [2]	0:47.31 [4]	0:35.61 [4]	0:24.26 [4]	0:12.50 [6]	0.2L	0:35.61	+10
		Justin Stanley		1000m	Overall	(0:07.62)	(0:11.26)	(0:11.70)	(0:11.35)	(0:11.76)	(0:12.50)			
7	10	MISHANI AMORE	10	65.7	0:08.10	1:06.45 [7]	0:58.35 [7]	0:47.12 [7]	0:35.50 [7]	0:24.25 [7]	0:12.59 [8]	0.26L	0:35.50	+5
		Warwick Satherley		1000m	Overall	(0:08.10)	(0:11.23)	(0:11.62)	(0:11.25)	(0:11.66)	(0:12.59)			
8	2	MISHANI I AM	2	66.0	0:08.34	1:06.90 [8]	0:58.56 [9]	0:47.30 [9]	0:35.64 [9]	0:24.42 [9]	0:12.71 [9]	0.45L	0:35.64	+7
		Chris Whiteley		1000m	Overall	(0:08.34)	(0:11.26)	(0:11.66)	(0:11.22)	(0:11.71)	(0:12.71)			
9	8	MIMMY'S SECRET	8	68.2	0:07.60	1:07.69 [9]	1:00.09 [1]	0:49.01 [2]	0:37.25 [3]	0:25.99 [3]	0:13.93 [7]	0.79L	0:37.25	+10
		Georgina Cartwright		1000m	Overall	(0:07.60)	(0:11.08)	(0:11.76)	(0:11.26)	(0:12.06)	(0:13.93)			

Scratched: Firebreak (#7)

Report Created: Fri 8 March 2024 14:16 GMT+10 (Note: Timing is based on position data)

[] Ranking at each section and finish:---- No data available at this sectionNo data available





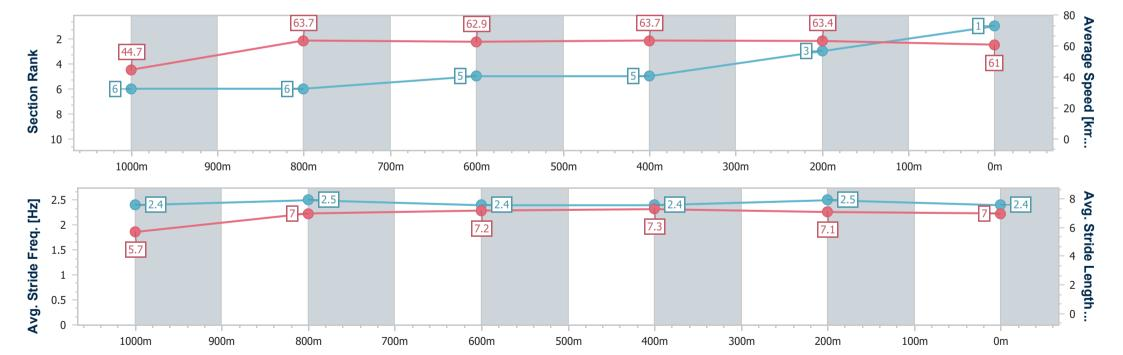
Horse/Jockey Name	Electric Brae
Final Rank	1
Fastest Section Time (Section)	0:08.07 (Overall)
Top Speed [km/h] (Section)	65.5 (600m)
Race State	Finished

Race 1: TAB QTIS Two-Year-Old Maiden Handicap - 1100m

08 March 2024 - 13:34

Track Rating: Soft 5, Weather: Fine, Rail Position: +4.5m

Section	Overall	1000m	800m	600m	400m	200m				
Section Times	1:05.14 [1] (0:08.07)	0:57.07 [6] (0:11.21)	0:45.86 [6] (0:11.39)	0:34.47 [5] (0:11.30)	0:23.17 [5] (0:11.35)	0:11.82 [3] (0:11.82)		·		
Average Speed [km/h]	44.7	63.7	62.9	63.7	63.4	61.0				
Top Speed [km/h]	62.2	65.2	64.2	65.5	64.1	63.5				
Avg. Dist. to Rail [m]	1.3	1.0	1.0	2.0	7.2	8.6				
Avg. Stride Freq. [Hz]	2.4	2.5	2.4	2.4	2.5	2.4				
Avg. Stride Length [m]	5.7	7.0	7.2	7.3	7.1	7.0				



Report Created: Fri 8 March 2024 14:16 GMT+10

[] Ranking at each section and finish

-:--- No data available at this section

NA No data available





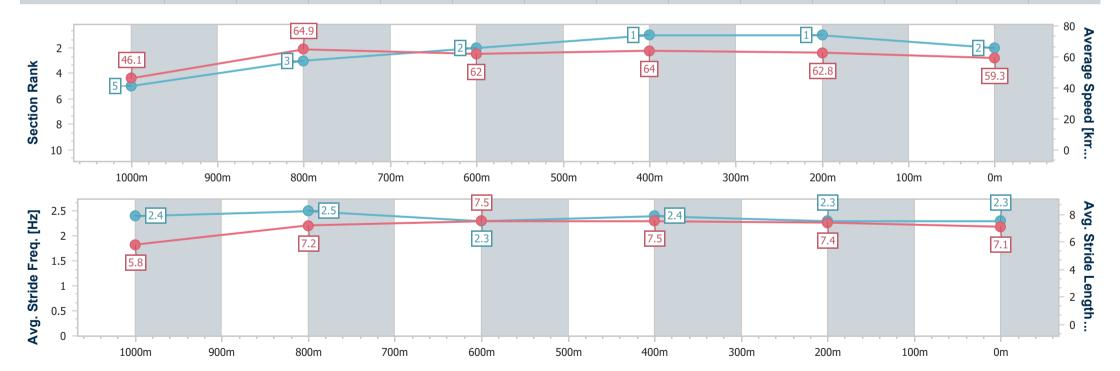
Horse/Jockey Name	Caracristi
Final Rank	2
Fastest Section Time (Section)	0:07.84 (Overall)
Top Speed [km/h] (Section)	66.5 (1000m)
Race State	Finished

Race 1: TAB QTIS Two-Year-Old Maiden Handicap - 1100m

08 March 2024 - 13:34

Track Rating: Soft 5, Weather: Fine, Rail Position: +4.5m

Section	Overall	1000m	800m	600m	400m	200m
Section Times	1:05.26 [2] (0:07.84)	0:57.42 [5] (0:10.96)	0:46.46 [3] (0:11.57)	0:34.89 [2] (0:11.28)	0:23.61 [1] (0:11.47)	0:12.14 [1] (0:12.14)
Average Speed [km/h]	46.1	64.9	62.0	64.0	62.8	59.3
Top Speed [km/h]	64.6	66.5	64.8	65.3	65.5	61.5
Avg. Dist. to Rail [m]	0.9	1.5	1.0	0.9	1.8	2.3
Avg. Stride Freq. [Hz]	2.4	2.5	2.3	2.4	2.3	2.3
Avg. Stride Length [m]	5.8	7.2	7.5	7.5	7.4	7.1



Report Created: Fri 8 March 2024 14:16 GMT+10

[] Ranking at each section and finish

-:--- No data available at this section

NA No data available



Page 3/10



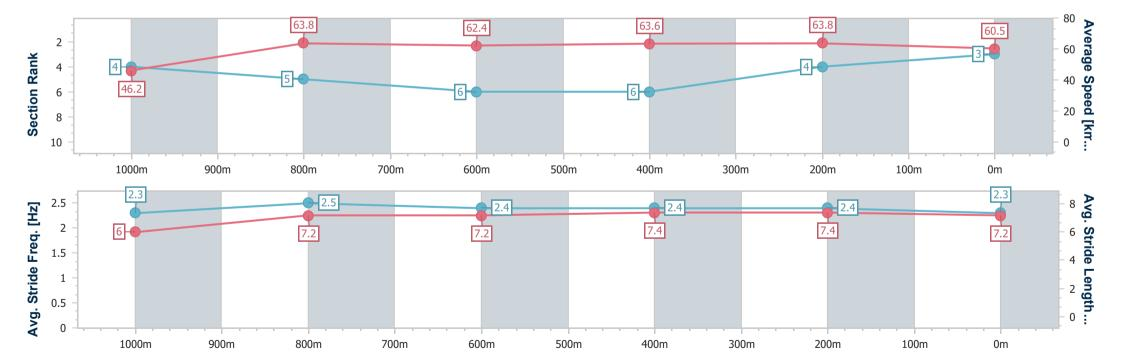
Horse/Jockey Name	Travelling Sweet
Final Rank	3
Fastest Section Time (Section)	0:07.79 (Overall)
Top Speed [km/h] (Section)	65.6 (1000m)
Race State	Finished

Race 1: TAB QTIS Two-Year-Old Maiden Handicap - 1100m

08 March 2024 - 13:34

Track Rating: Soft 5, Weather: Fine, Rail Position: +4.5m

Section	Overall	1000m	800m	600m	400m	200m
Section Times	1:05.32 [3] (0:07.79)	0:57.53 [4] (0:11.33)	0:46.20 [5] (0:11.68)	0:34.52 [6] (0:11.33)	0:23.19 [6] (0:11.28)	0:11.91 [4] (0:11.91)
Average Speed [km/h]	46.2	63.8	62.4	63.6	63.8	60.5
Top Speed [km/h]	60.5	65.6	63.3	64.8	64.9	63.4
Avg. Dist. to Rail [m]	3.2	0.8	1.8	3.1	4.9	5.3
Avg. Stride Freq. [Hz]	2.3	2.5	2.4	2.4	2.4	2.3
Avg. Stride Length [m]	6.0	7.2	7.2	7.4	7.4	7.2



Report Created: Fri 8 March 2024 14:16 GMT+10

[] Ranking at each section and finish

-:--- No data available at this section

NA No data available



Page 4/10



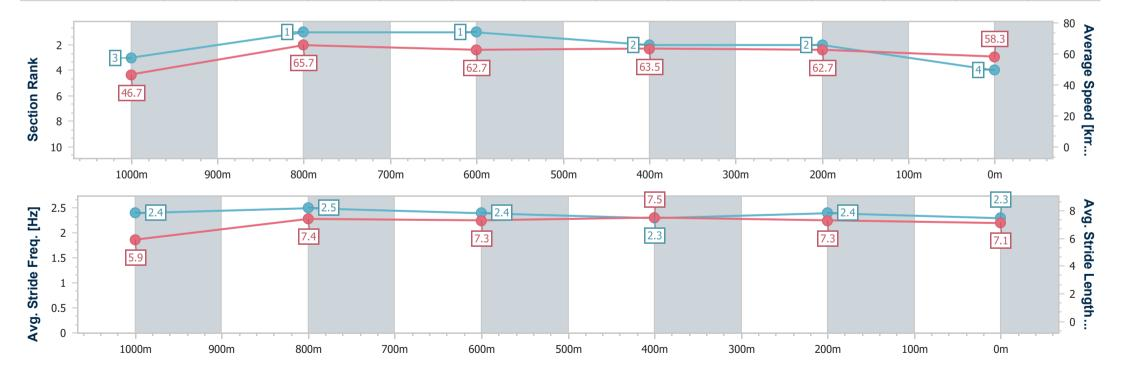
Horse/Jockey Name	Boogie Fever
Final Rank	4
Fastest Section Time (Section)	0:07.74 (Overall)
Top Speed [km/h] (Section)	66.6 (1000m)
Race State	Finished

Race 1: TAB QTIS Two-Year-Old Maiden Handicap - 1100m

08 March 2024 - 13:34

Track Rating: Soft 5, Weather: Fine, Rail Position: +4.5m

0 "	0 "	4000	000	200	400	222
Section	Overall	1000m	800m	600m	400m	200m
Section Times	1:05.52 [4] (0:07.74)	0:57.78 [3] (0:10.92)	0:46.86 [1] (0:11.66)	0:35.20 [1] (0:11.37)	0:23.83 [2] (0:11.46)	0:12.37 [2] (0:12.37)
Average Speed [km/h]	46.7	65.7	62.7	63.5	62.7	58.3
Top Speed [km/h]	63.4	66.6	64.8	64.1	64.6	61.1
Avg. Dist. to Rail [m]	1.8	0.5	2.0	3.4	3.4	2.8
Avg. Stride Freq. [Hz]	2.4	2.5	2.4	2.3	2.4	2.3
Avg. Stride Length [m]	5.9	7.4	7.3	7.5	7.3	7.1



Report Created: Fri 8 March 2024 14:16 GMT+10

Page 5/10

[] Ranking at each section and finish

-:--- No data available at this section

NA No data available





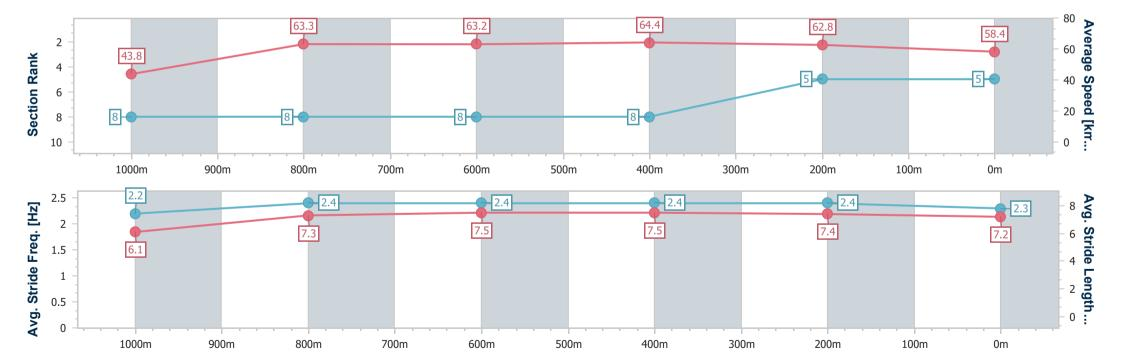
Horse/Jockey Name	Mishani Wolf
Final Rank	5
Fastest Section Time (Section)	0:08.20 (Overall)
Top Speed [km/h] (Section)	65.7 (600m)
Race State	Finished

Race 1: TAB QTIS Two-Year-Old Maiden Handicap - 1100m

08 March 2024 - 13:34

Track Rating: Soft 5, Weather: Fine, Rail Position: +4.5m

Section	Overall	1000m	800m	600m	400m	200m
Section Times	1:05.99 [5] (0:08.20)	0:57.79 [8] (0:11.33)	0:46.46 [8] (0:11.48)	0:34.98 [8] (0:11.20)	0:23.78 [8] (0:11.47)	0:12.31 [5] (0:12.31)
Average Speed [km/h]	43.8	63.3	63.2	64.4	62.8	58.4
Top Speed [km/h]	61.7	64.6	65.2	65.7	65.5	61.5
Avg. Dist. to Rail [m]	1.1	1.1	1.4	2.0	1.8	2.5
Avg. Stride Freq. [Hz]	2.2	2.4	2.4	2.4	2.4	2.3
Avg. Stride Length [m]	6.1	7.3	7.5	7.5	7.4	7.2



Report Created: Fri 8 March 2024 14:16 GMT+10

[] Ranking at each section and finish

-:--- No data available at this section

NA No data available



Page 6/10



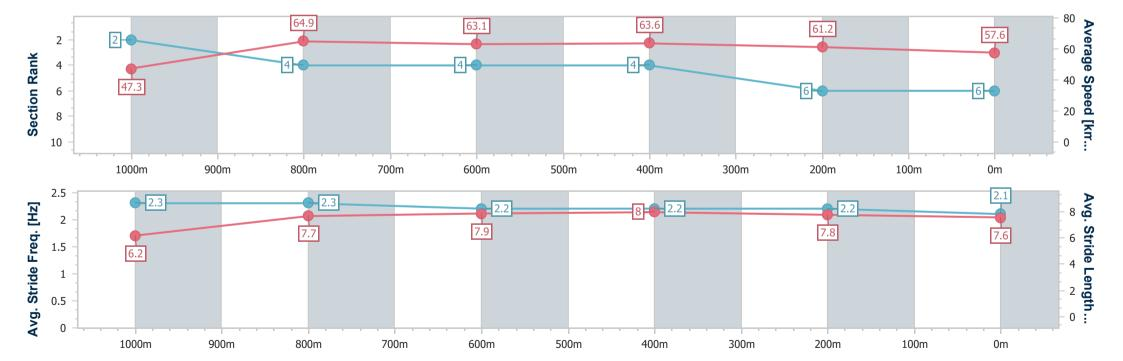
Horse/Jockey Name	Well Held
Final Rank	6
Fastest Section Time (Section)	0:07.62 (Overall)
Top Speed [km/h] (Section)	66.6 (1000m)
Race State	Finished

Race 1: TAB QTIS Two-Year-Old Maiden Handicap - 1100m

08 March 2024 - 13:34

Track Rating: Soft 5, Weather: Fine, Rail Position: +4.5m

Section	Overall	1000m	800m	600m	400m	200m
Section Times	1:06.19 [6] (0:07.62)	0:58.57 [2] (0:11.26)	0:47.31 [4] (0:11.70)	0:35.61 [4] (0:11.35)	0:24.26 [4] (0:11.76)	0:12.50 [6] (0:12.50)
Average Speed [km/h]	47.3	64.9	63.1	63.6	61.2	57.6
Top Speed [km/h]	64.1	66.6	63.7	64.2	62.9	59.8
Avg. Dist. to Rail [m]	5.4	2.3	3.3	5.1	8.5	8.9
Avg. Stride Freq. [Hz]	2.3	2.3	2.2	2.2	2.2	2.1
Avg. Stride Length [m]	6.2	7.7	7.9	8.0	7.8	7.6



Report Created: Fri 8 March 2024 14:16 GMT+10

[] Ranking at each section and finish

-:--.- No data available at this section

No data available

NA



Page 7/10



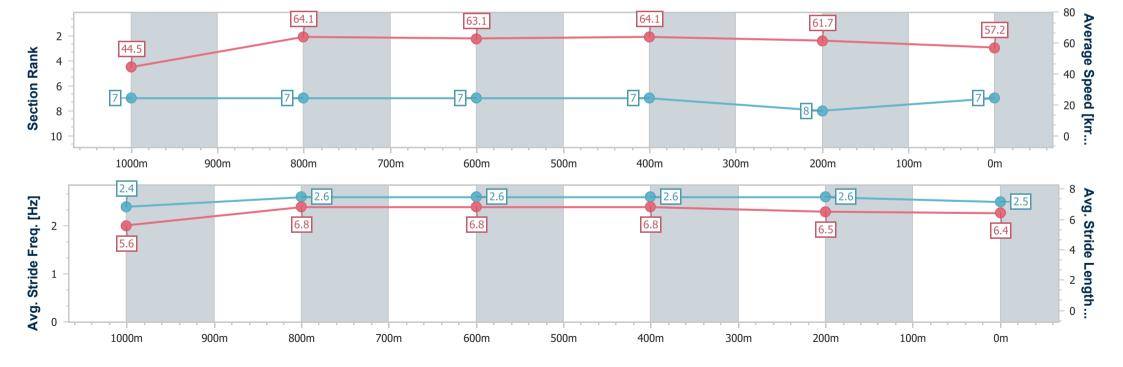
Horse/Jockey Name	Mishani Amore
Final Rank	7
Fastest Section Time (Section)	0:08.10 (Overall)
Top Speed [km/h] (Section)	65.7 (1000m)
Race State	Finished

Race 1: TAB QTIS Two-Year-Old Maiden Handicap - 1100m

08 March 2024 - 13:34

Track Rating: Soft 5, Weather: Fine, Rail Position: +4.5m

Section	Overall	1000m	800m	600m	400m	200m
Section Times	1:06.45 [7] (0:08.10)	0:58.35 [7] (0:11.23)	0:47.12 [7] (0:11.62)	0:35.50 [7] (0:11.25)	0:24.25 [7] (0:11.66)	0:12.59 [8] (0:12.59)
Average Speed [km/h]	44.5	64.1	63.1	64.1	61.7	57.2
Top Speed [km/h]	61.2	65.7	63.6	64.6	63.9	59.7
Avg. Dist. to Rail [m]	5.8	0.6	2.2	5.4	6.6	6.3
Avg. Stride Freq. [Hz]	2.4	2.6	2.6	2.6	2.6	2.5
Avg. Stride Length [m]	5.6	6.8	6.8	6.8	6.5	6.4



Report Created: Fri 8 March 2024 14:16 GMT+10

[] Ranking at each section and finish

-:--- No data available at this section

NA No data available



Page 8/10



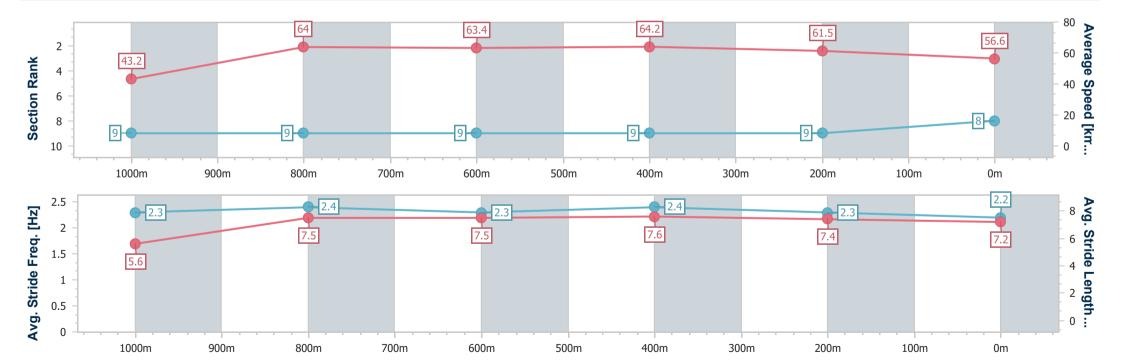
Horse/Jockey Name	Mishani I Am
Final Rank	8
Fastest Section Time (Section)	0:08.34 (Overall)
Top Speed [km/h] (Section)	66.0 (1000m)
Race State	Finished

Race 1: TAB QTIS Two-Year-Old Maiden Handicap - 1100m

08 March 2024 - 13:34

Track Rating: Soft 5, Weather: Fine, Rail Position: +4.5m

Section	Overall	1000m	800m	600m	400m	200m
Section Times	1:06.90 [8] (0:08.34)	0:58.56 [9] (0:11.26)	0:47.30 [9] (0:11.66)	0:35.64 [9] (0:11.22)	0:24.42 [9] (0:11.71)	0:12.71 [9] (0:12.71)
Average Speed [km/h]	43.2	64.0	63.4	64.2	61.5	56.6
Top Speed [km/h]	60.7	66.0	65.7	65.2	63.7	59.5
Avg. Dist. to Rail [m]	3.7	0.5	3.1	4.7	4.5	4.1
Avg. Stride Freq. [Hz]	2.3	2.4	2.3	2.4	2.3	2.2
Avg. Stride Length [m]	5.6	7.5	7.5	7.6	7.4	7.2



Report Created: Fri 8 March 2024 14:16 GMT+10

[] Ranking at each section and finish

-:--- No data available at this section

NA No data available



Page 9/10



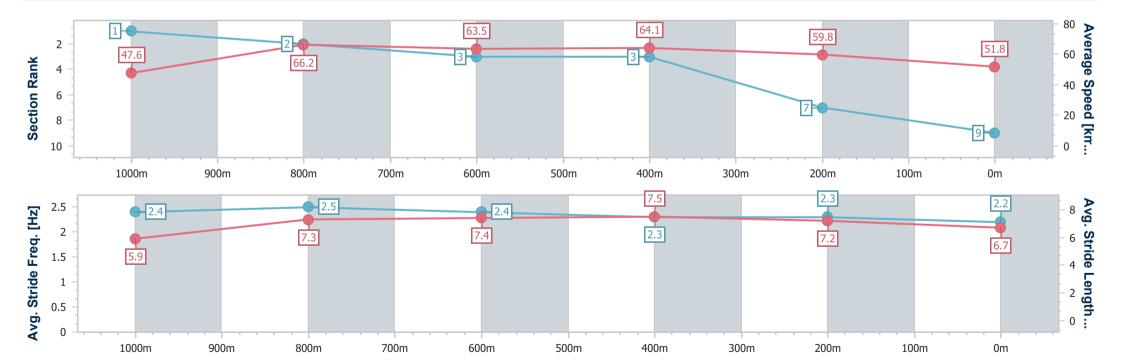
Horse/Jockey Name	Mimmy's Secret
Final Rank	9
Fastest Section Time (Section)	0:07.60 (Overall)
Top Speed [km/h] (Section)	68.2 (1000m)
Race State	Finished

Race 1: TAB QTIS Two-Year-Old Maiden Handicap - 1100m

08 March 2024 - 13:34

Track Rating: Soft 5, Weather: Fine, Rail Position: +4.5m

Section	Overall	1000m	800m	600m	400m	200m
Section Times	1:07.69 [9] (0:07.60)	1:00.09 [1] (0:11.08)	0:49.01 [2] (0:11.76)	0:37.25 [3] (0:11.26)	0:25.99 [3] (0:12.06)	0:13.93 [7] (0:13.93)
Average Speed [km/h]	47.6	66.2	63.5	64.1	59.8	51.8
Top Speed [km/h]	64.7	68.2	65.5	65.6	62.9	56.7
Avg. Dist. to Rail [m]	8.0	3.3	4.9	5.4	4.4	6.5
Avg. Stride Freq. [Hz]	2.4	2.5	2.4	2.3	2.3	2.2
Avg. Stride Length [m]	5.9	7.3	7.4	7.5	7.2	6.7



Report Created: Fri 8 March 2024 14:16 GMT+10

[] Ranking at each section and finish

-:--- No data available at this section

NA No data available



Page 10/10

Race 2: ALLENSTOWN UPHOLSTERY SERVICE Class 2 Handicap - 1200m

08 March 2024 - 14:12

Track Rating: Soft 5, Weather: Fine, Rail Position: +4.5m

Section Field		s				Overall 1:10.04 (0:13.12)	1000m 0:56.92 (0:11.15)	800m 0:45.77 (0:11.60)	600m 0:34.17 (0:11.16)	400m 0:23.01 (0:11.13)	200m 0:11.88 (0:11.88)		Last 600m 0:34.17	
Rank	TAE	3 Horse/Jockey	Barrier	Top Speed [km/h]	Fastest Section							Margin		Distance Travelled [m]
1	2	DOUBTING EYE	2	68.0	0:11.13	1:10.04 [1]	0:56.81 [2]	0:45.67 [2]	0:34.17 [1]	0:23.01 [1]	0:11.88 [1]	1:10.04	0:34.17	
		Warwick Satherley		400m	400m	(0:13.23)	(0:11.14)	(0:11.50)	(0:11.16)	(0:11.13)	(0:11.88)			
2	4	GILBERT'S GOLD	4	67.0	0:11.02	1:10.15 [2]	0:56.86 [3]	0:45.58 [3]	0:34.08 [3]	0:23.06 [2]	0:11.87 [2]	0.63L	0:34.08	-5
		Adrian Layt		600m	600m	(0:13.29)	(0:11.28)	(0:11.50)	(0:11.02)	(0:11.19)	(0:11.87)			
3	1	GOLDSCHLAGER	1	67.1	0:11.01	1:10.26 [3]	0:56.51 [6]	0:45.30 [6]	0:33.95 [5]	0:22.90 [5]	0:11.89 [3]	1.28L	0:33.95	-7
		Justin Huxtable		600m	400m	(0:13.75)	(0:11.21)	(0:11.35)	(0:11.05)	(0:11.01)	(0:11.89)			
4	6	THE LAST SAGA	6	66.1	0:11.12	1:10.81 [4]	0:57.39 [4]	0:46.13 [4]	0:34.64 [4]	0:23.52 [4]	0:12.15 [4]	4.53L	0:34.64	-4
		Adam Sewell		600m	600m	(0:13.42)	(0:11.26)	(0:11.49)	(0:11.12)	(0:11.37)	(0:12.15)			
5	5	LANOVA	5	66.5	0:11.08	1:11.19 [5]	0:57.47 [5]	0:46.32 [5]	0:34.76 [6]	0:23.68 [6]	0:12.31 [6]	6.76L	0:34.76	+2
		Chris Whiteley		600m	600m	(0:13.72)	(0:11.15)	(0:11.56)	(0:11.08)	(0:11.37)	(0:12.31)			
6	7	CHILLI PALMER	7	66.4	0:11.15	1:11.67 [6]	0:58.55 [1]	0:47.40 [1]	0:35.79 [2]	0:24.57 [3]	0:12.85 [5]	9.57L	0:35.79	-2
		Georgina Cartwright		1000m	1000m	(0:13.12)	(0:11.15)	(0:11.61)	(0:11.22)	(0:11.72)	(0:12.85)			

Scratched: Islero (#3)

Report Created: Fri 8 March 2024 14:40 GMT+10 (Note: Timing is based on position data)

Ranking at each section and finishNo data available at this sectionNo data available





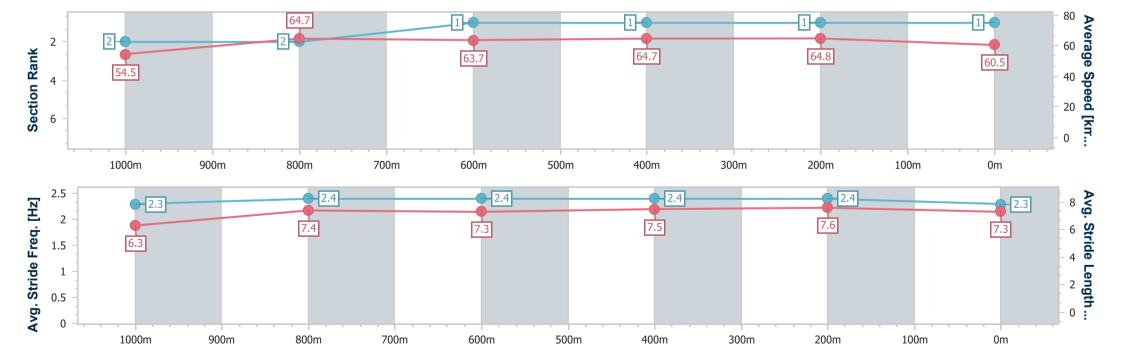
Horse/Jockey Name	Doubting Eye
Final Rank	1
Fastest Section Time (Section)	0:11.13 (400m)
Top Speed [km/h] (Section)	68.0 (400m)
Race State	Finished

Race 2: ALLENSTOWN UPHOLSTERY SERVICE Class 2
Handicap - 1200m

08 March 2024 - 14:12

Track Rating: Soft 5, Weather: Fine, Rail Position: +4.5m

Section	Overall	1000m	800m	600m	400m	200m
Section Times	1:10.04 [1] (0:13.23)	0:56.81 [2] (0:11.14)	0:45.67 [2] (0:11.50)	0:34.17 [1] (0:11.16)	0:23.01 [1] (0:11.13)	0:11.88 [1] (0:11.88)
Average Speed [km/h]	54.5	64.7	63.7	64.7	64.8	60.5
Top Speed [km/h]	65.5	65.6	66.0	66.4	68.0	62.6
Avg. Dist. to Rail [m]	1.7	0.5	2.3	4.0	4.1	3.6
Avg. Stride Freq. [Hz]	2.3	2.4	2.4	2.4	2.4	2.3
Avg. Stride Length [m]	6.3	7.4	7.3	7.5	7.6	7.3



Report Created: Fri 8 March 2024 14:40 GMT+10

[] Ranking at each section and finish

-:--- No data available at this section

NA No data available





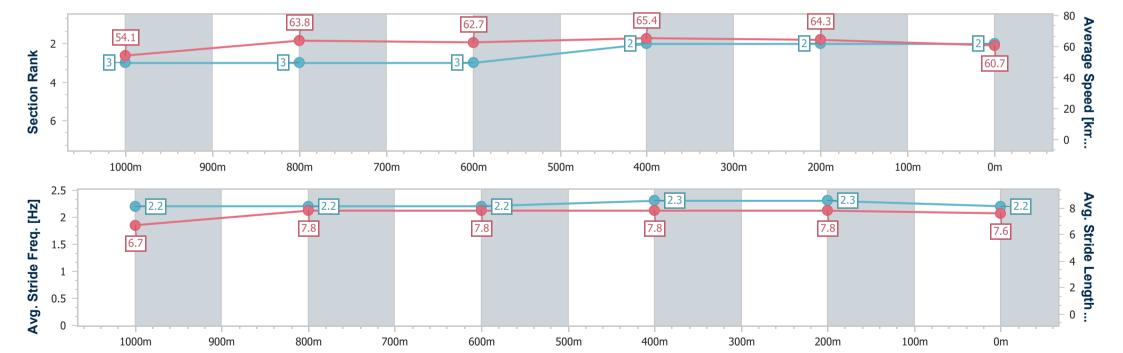
Horse/Jockey Name	Gilbert's Gold
Final Rank	2
Fastest Section Time (Section)	0:11.02 (600m)
Top Speed [km/h] (Section)	67.0 (600m)
Race State	Finished

Race 2: ALLENSTOWN UPHOLSTERY SERVICE Class 2
Handicap - 1200m

08 March 2024 - 14:12

Track Rating: Soft 5, Weather: Fine, Rail Position: +4.5m

Section	Overall	1000m	800m	600m	400m	200m
Section	Overall	1000111	800111	000111	400111	200111
Section Times	1:10.15 [2] (0:13.29)	0:56.86 [3] (0:11.28)	0:45.58 [3] (0:11.50)	0:34.08 [3] (0:11.02)	0:23.06 [2] (0:11.19)	0:11.87 [2] (0:11.87)
Average Speed [km/h]	54.1	63.8	62.7	65.4	64.3	60.7
Top Speed [km/h]	64.2	65.0	63.7	67.0	66.7	62.8
Avg. Dist. to Rail [m]	0.7	0.2	0.2	1.7	3.9	4.6
Avg. Stride Freq. [Hz]	2.2	2.2	2.2	2.3	2.3	2.2
Avg. Stride Length [m]	6.7	7.8	7.8	7.8	7.8	7.6



Report Created: Fri 8 March 2024 14:40 GMT+10

[] Ranking at each section and finish

-:--.- No data available at this section

No data available

NA





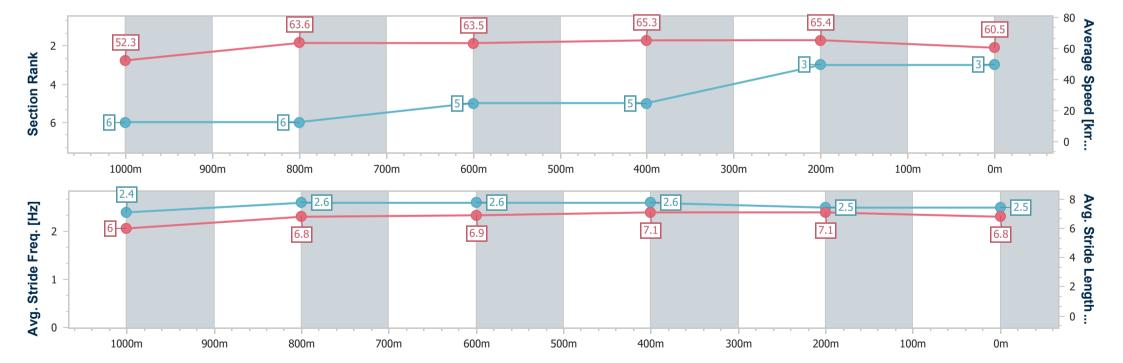
Horse/Jockey Name	Goldschlager
Final Rank	3
Fastest Section Time (Section)	0:11.01 (400m)
Top Speed [km/h] (Section)	67.1 (600m)
Race State	Finished

Race 2: ALLENSTOWN UPHOLSTERY SERVICE Class 2
Handicap - 1200m

08 March 2024 - 14:12

Track Rating: Soft 5, Weather: Fine, Rail Position: +4.5m

Section	Overall	1000m	800m	600m	400m	200m
Section Times	1:10.26 [3] (0:13.75)	0:56.51 [6] (0:11.21)	0:45.30 [6] (0:11.35)	0:33.95 [5] (0:11.05)	0:22.90 [5] (0:11.01)	0:11.89 [3] (0:11.89)
Average Speed [km/h]	52.3	63.6	63.5	65.3	65.4	60.5
Top Speed [km/h]	62.7	65.0	64.3	67.1	66.8	64.7
Avg. Dist. to Rail [m]	1.9	1.6	8.0	1.7	2.6	3.2
Avg. Stride Freq. [Hz]	2.4	2.6	2.6	2.6	2.5	2.5
Avg. Stride Length [m]	6.0	6.8	6.9	7.1	7.1	6.8



Report Created: Fri 8 March 2024 14:40 GMT+10

[] Ranking at each section and finish

-:--- No data available at this section

NA No data available



Page 4/7

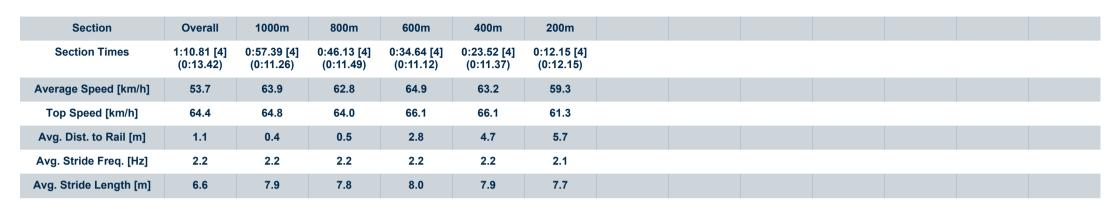


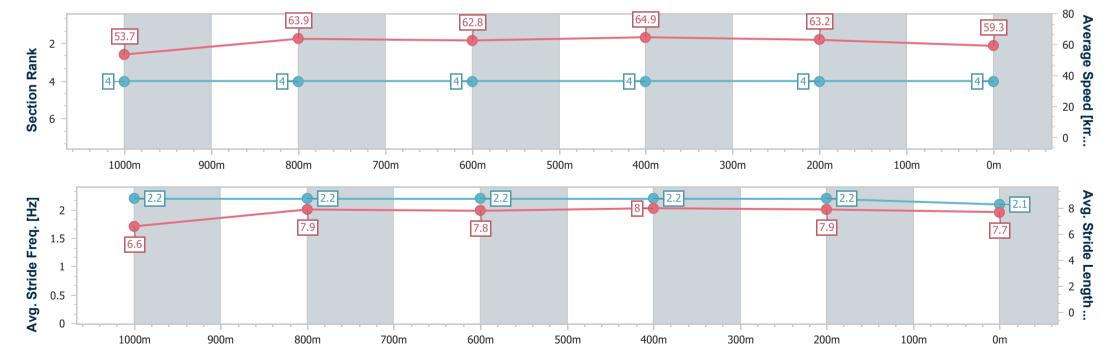
Horse/Jockey Name	The Last Saga
Final Rank	4
Fastest Section Time (Section)	0:11.12 (600m)
Top Speed [km/h] (Section)	66.1 (600m)
Race State	Finished

Race 2: ALLENSTOWN UPHOLSTERY SERVICE Class 2
Handicap - 1200m

08 March 2024 - 14:12

Track Rating: Soft 5, Weather: Fine, Rail Position: +4.5m





Report Created: Fri 8 March 2024 14:40 GMT+10

[] Ranking at each section and finish

-:--- No data available at this section

NA No data available



Page 5/7



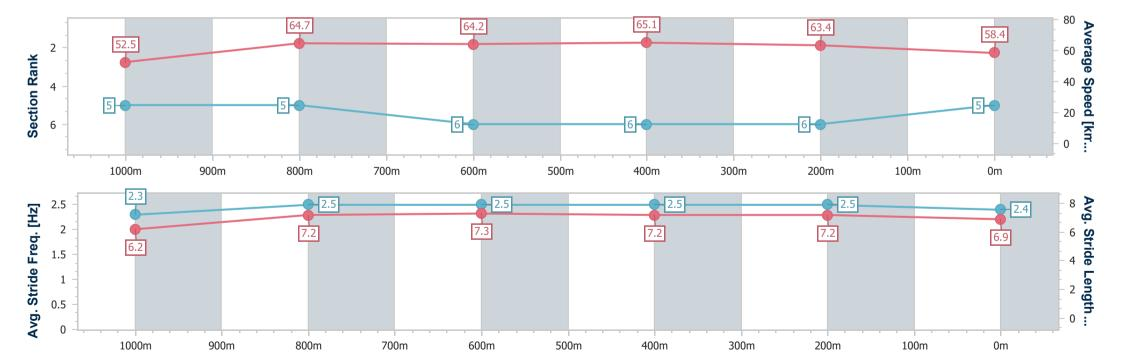
Horse/Jockey Name	Lanova
Final Rank	5
Fastest Section Time (Section)	0:11.08 (600m)
Top Speed [km/h] (Section)	66.5 (600m)
Race State	Finished

Race 2: ALLENSTOWN UPHOLSTERY SERVICE Class 2
Handicap - 1200m

08 March 2024 - 14:12

Track Rating: Soft 5, Weather: Fine, Rail Position: +4.5m

Section	Overall	1000m	800m	600m	400m	200m
Section Times	1:11.19 [5] (0:13.72)	0:57.47 [5] (0:11.15)	0:46.32 [5] (0:11.56)	0:34.76 [6] (0:11.08)	0:23.68 [6] (0:11.37)	0:12.31 [6] (0:12.31)
Average Speed [km/h]	52.5	64.7	64.2	65.1	63.4	58.4
Top Speed [km/h]	64.2	65.1	65.3	66.5	66.4	61.7
Avg. Dist. to Rail [m]	1.1	0.4	3.8	5.3	6.8	8.1
Avg. Stride Freq. [Hz]	2.3	2.5	2.5	2.5	2.5	2.4
Avg. Stride Length [m]	6.2	7.2	7.3	7.2	7.2	6.9



Report Created: Fri 8 March 2024 14:40 GMT+10

[] Ranking at each section and finish

-:--- No data available at this section

NA No data available



Page 6/7



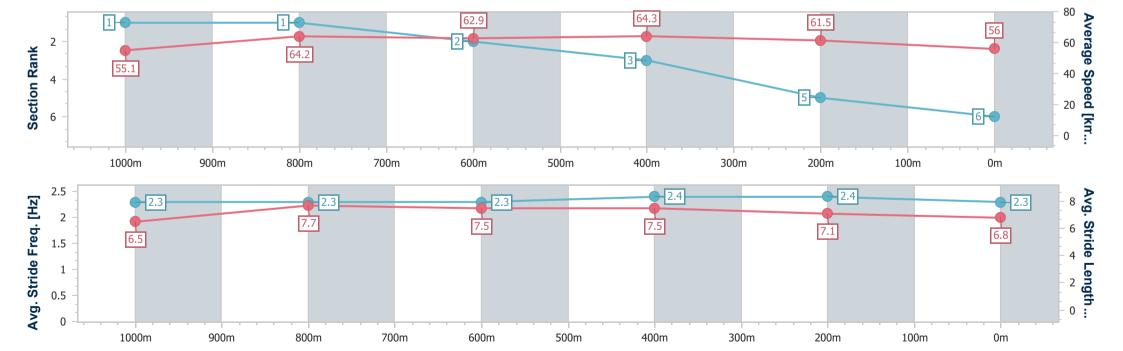
Horse/Jockey Name	Chilli Palmer
Final Rank	6
Fastest Section Time (Section)	0:11.15 (1000m)
Top Speed [km/h] (Section)	66.4 (1000m)
Race State	Finished

Race 2: ALLENSTOWN UPHOLSTERY SERVICE Class 2

Handicap - 1200m 08 March 2024 - 14:12

Track Rating: Soft 5, Weather: Fine, Rail Position: +4.5m

Section	Overall	1000m	800m	600m	400m	200m
Section Times	1:11.67 [6]	0:58.55 [1]	0:47.40 [1]	0:35.79 [2]	0:24.57 [3]	0:12.85 [5]
Section Times	(0:13.12)	(0:11.15)	(0:11.61)	(0:11.22)	(0:11.72)	(0:12.85)
Average Speed [km/h]	55.1	64.2	62.9	64.3	61.5	56.0
Top Speed [km/h]	65.7	66.4	64.4	66.0	64.0	60.4
Avg. Dist. to Rail [m]	1.1	0.7	2.1	3.3	2.7	4.0
Avg. Stride Freq. [Hz]	2.3	2.3	2.3	2.4	2.4	2.3
Avg. Stride Length [m]	6.5	7.7	7.5	7.5	7.1	6.8



Report Created: Fri 8 March 2024 14:40 GMT+10

[] Ranking at each section and finish

-:--- No data available at this section

NA No data available



Page 7/7

Race 3: MP SECURITY BENCHMARK 60 Handicap - 1600m

08 March 2024 - 14:50

Track Rating: Soft 5, Weather: Fine, Rail Position: +4.5m

Section Field		s				Overall 1:35.96 (0:13.55)	1400m 1:22.41 (0:11.61)	1200m 1:10.80 (0:11.72)	1000m 0:59.08 (0:11.91)	800m 0:47.17 (0:11.98)	600m 0:35.19 (0:11.41)	400m 0:23.78 (0:11.71)	Last 600m 0:35.19	
Rank	TAE	3 Horse/Jockey	Barrier	Top Speed [km/h]	Fastest Section									Distance Travelled [m]
1	1	DEVIL KICK	1	65.7	0:11.19	1:35.96 [1]	1:21.86 [5]	1:10.16 [5]	0:58.28 [5]	0:46.43 [5]	0:34.44 [5]	0:23.25 [4]	0:34.44	
		Yvette Lewis		600m	600m	(0:14.10)	(0:11.70)	(0:11.88)	(0:11.85)	(0:11.99)	(0:11.19)	(0:11.28)		
2	2	ALEACO	2	64.8	0:11.40	1:36.51 [2]	1:22.88 [2]	1:11.24 [2]	0:59.52 [2]	0:47.66 [2]	0:35.73 [2]	0:24.33 [1]	0:35.73	+1
		Warwick Satherley		600m	600m	(0:13.63)	(0:11.64)	(0:11.72)	(0:11.86)	(0:11.93)	(0:11.40)	(0:11.71)		
3	3	ROY'S ROAD	3	63.7	0:11.44	1:36.76 [3]	1:23.02 [3]	1:11.28 [3]	0:59.54 [3]	0:47.57 [3]	0:35.70 [3]	0:24.26 [3]	0:35.70	+3
		Les Tilley		400m	600m	(0:13.74)	(0:11.74)	(0:11.74)	(0:11.97)	(0:11.87)	(0:11.44)	(0:11.69)		
4	6	RALLY	6	63.3	0:11.51	1:36.97 [4]	1:23.42 [1]	1:11.81 [1]	1:00.09 [1]	0:48.18 [1]	0:36.20 [1]	0:24.69 [2]	0:36.20	+1
		Georgina Cartwright		600m	600m	(0:13.55)	(0:11.61)	(0:11.72)	(0:11.91)	(0:11.98)	(0:11.51)	(0:11.88)		
5	5	WHATJEUDOIN'	5	62.8	0:11.63	1:37.93 [5]	1:24.14 [4]	1:12.43 [4]	1:00.62 [4]	0:48.57 [4]	0:36.56 [4]	0:24.93 [5]	0:36.56	-2
		Justin Stanley		1400m	600m	(0:13.79)	(0:11.71)	(0:11.81)	(0:12.05)	(0:12.01)	(0:11.63)	(0:12.00)		

Scratched: Material Mistress (#7), Vana Star (#4)

Report Created: Fri 8 March 2024 15:18 GMT+10 (Note: Timing is based on position data)

[] Ranking at each section and finish:---- No data available at this sectionNA No data available



Race 3: MP SECURITY BENCHMARK 60 Handicap - 1600m

08 March 2024 - 14:50

Track Rating: Soft 5, Weather: Fine, Rail Position: +4.5m

Section Field		3				200m 0:12.07 (0:12.07)			Last 600m 0:35.19	
Rank	TAE	B Horse/Jockey	Barrier	Top Speed [km/h]	Fastest Section		Margin			Distance Travelled [m]
1	1	DEVIL KICK	1	65.7	0:11.19	0:11.97 [2]	1:35.96		0:34.44	
		Yvette Lewis		600m	600m	(0:11.97)				
2	2	ALEACO	2	64.8	0:11.40	0:12.62 [1]	3.21L		0:35.73	+1
		Warwick Satherley		600m	600m	(0:12.62)				
3	3	ROY'S ROAD	3	63.7	0:11.44	0:12.57 [4]	4.7L		0:35.70	+3
		Les Tilley		400m	600m	(0:12.57)				
4	6	RALLY	6	63.3	0:11.51	0:12.81 [3]	5.93L		0:36.20	+1
		Georgina Cartwright		600m	600m	(0:12.81)				
5	5	WHATJEUDOIN'	5	62.8	0:11.63	0:12.93 [5]	11.58L		0:36.56	-2

Scratched: Material Mistress (#7), Vana Star (#4)

Justin Stanley

Report Created: Fri 8 March 2024 15:18 GMT+10 (Note: Timing is based on position data)

1400m

600m

(0:12.93)

[] Ranking at each section and finish:---- No data available at this sectionNA No data available





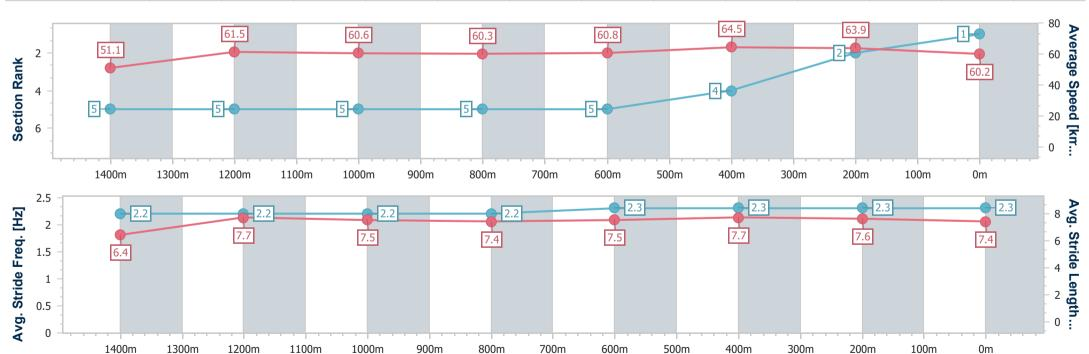
Horse/Jockey Name	Devil Kick
Final Rank	1
Fastest Section Time (Section)	0:11.19 (600m)
Top Speed [km/h] (Section)	65.7 (600m)
Race State	Finished

Race 3: MP SECURITY BENCHMARK 60 Handicap - 1600m

08 March 2024 - 14:50

Track Rating: Soft 5, Weather: Fine, Rail Position: +4.5m

Section	Overall	1400m	1200m	1000m	800m	600m	400m	200m		
Section Times	1:35.96 [1] (0:14.10)	1:21.86 [5] (0:11.70)	1:10.16 [5] (0:11.88)	0:58.28 [5] (0:11.85)	0:46.43 [5] (0:11.99)	0:34.44 [5] (0:11.19)	0:23.25 [4] (0:11.28)	0:11.97 [2] (0:11.97)		
Average Speed [km/h]	51.1	61.5	60.6	60.3	60.8	64.5	63.9	60.2		
Top Speed [km/h]	60.4	62.8	62.3	62.6	62.3	65.7	65.5	62.9		
Avg. Dist. to Rail [m]	0.7	0.7	0.6	0.9	1.5	4.7	6.3	7.3		
Avg. Stride Freq. [Hz]	2.2	2.2	2.2	2.2	2.3	2.3	2.3	2.3		
Avg. Stride Length [m]	6.4	7.7	7.5	7.4	7.5	7.7	7.6	7.4		



Report Created: Fri 8 March 2024 15:18 GMT+10

[] Ranking at each section and finish

-:--- No data available at this section

NA No data available



Page 3/7



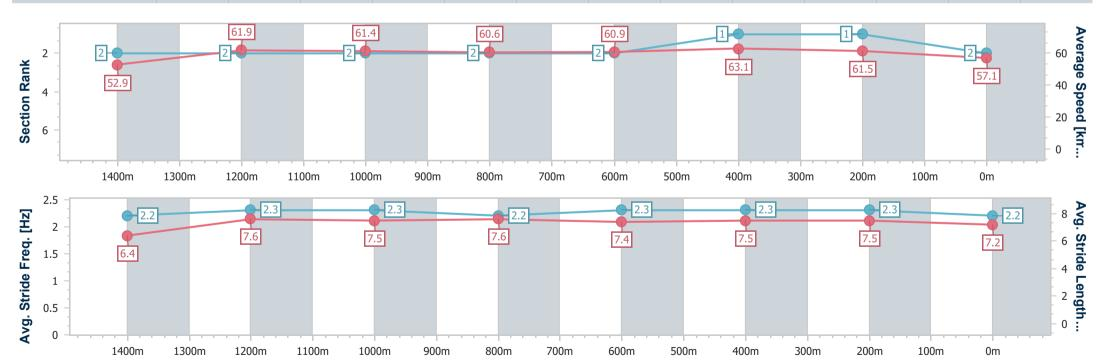
Horse/Jockey Name	Aleaco
Final Rank	2
Fastest Section Time (Section)	0:11.40 (600m)
Top Speed [km/h] (Section)	64.8 (600m)
Race State	Finished

Race 3: MP SECURITY BENCHMARK 60 Handicap - 1600m

08 March 2024 - 14:50

Track Rating: Soft 5, Weather: Fine, Rail Position: +4.5m

Section	Overall	1400m	1200m	1000m	800m	600m	400m	200m			
Section Times	1:36.51 [2] (0:13.63)	1:22.88 [2] (0:11.64)	1:11.24 [2] (0:11.72)	0:59.52 [2] (0:11.86)	0:47.66 [2] (0:11.93)	0:35.73 [2] (0:11.40)	0:24.33 [1] (0:11.71)	0:12.62 [1] (0:12.62)			
Average Speed [km/h]	52.9	61.9	61.4	60.6	60.9	63.1	61.5	57.1			
Top Speed [km/h]	64.2	62.7	61.9	61.9	62.1	64.8	63.6	59.7			
Avg. Dist. to Rail [m]	2.7	1.0	0.3	0.3	1.2	2.8	3.3	3.6			
Avg. Stride Freq. [Hz]	2.2	2.3	2.3	2.2	2.3	2.3	2.3	2.2			
Avg. Stride Length [m]	6.4	7.6	7.5	7.6	7.4	7.5	7.5	7.2			



Report Created: Fri 8 March 2024 15:18 GMT+10

[] Ranking at each section and finish

-:--- No data available at this section

NA No data available



Page 4/7



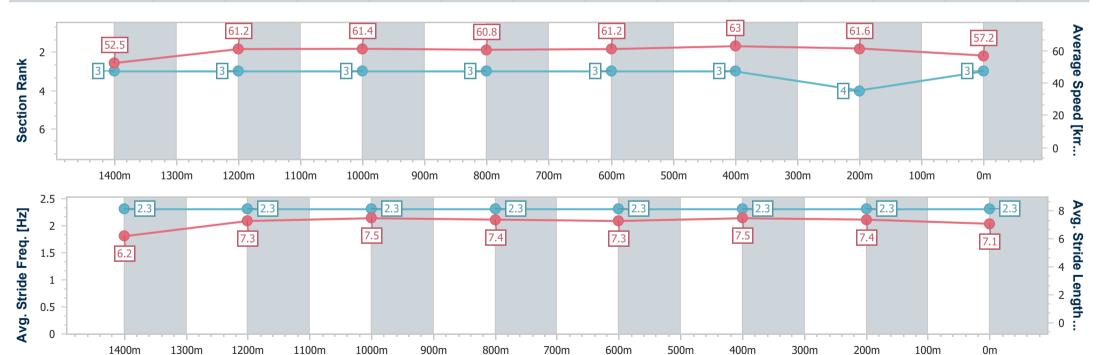
Horse/Jockey Name	Roy's Road
Final Rank	3
Fastest Section Time (Section)	0:11.44 (600m)
Top Speed [km/h] (Section)	63.7 (400m)
Race State	Finished

Race 3: MP SECURITY BENCHMARK 60 Handicap - 1600m

08 March 2024 - 14:50

Track Rating: Soft 5, Weather: Fine, Rail Position: +4.5m

Section	Overall	1400m	1200m	1000m	800m	600m	400m	200m			
Section Times	1:36.76 [3] (0:13.74)	1:23.02 [3] (0:11.74)	1:11.28 [3] (0:11.74)	0:59.54 [3] (0:11.97)	0:47.57 [3] (0:11.87)	0:35.70 [3] (0:11.44)	0:24.26 [3] (0:11.69)	0:12.57 [4] (0:12.57)			
Average Speed [km/h]	52.5	61.2	61.4	60.8	61.2	63.0	61.6	57.2			
Top Speed [km/h]	61.0	62.6	62.1	62.4	63.1	63.6	63.7	59.8			
Avg. Dist. to Rail [m]	1.1	0.3	0.8	1.5	1.4	3.1	4.1	5.6			
Avg. Stride Freq. [Hz]	2.3	2.3	2.3	2.3	2.3	2.3	2.3	2.3			
Avg. Stride Length [m]	6.2	7.3	7.5	7.4	7.3	7.5	7.4	7.1			



Report Created: Fri 8 March 2024 15:18 GMT+10

[] Ranking at each section and finish

-:--- No data available at this section

NA No data available



Page 5/7



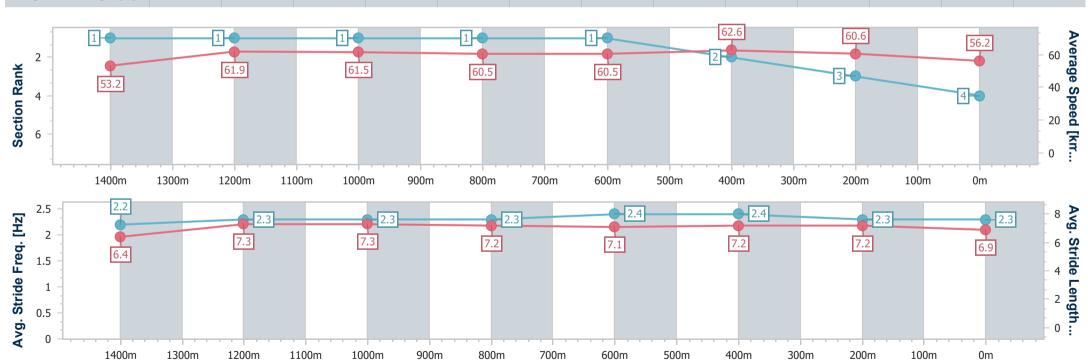
Horse/Jockey Name	Rally
Final Rank	4
Fastest Section Time (Section)	0:11.51 (600m)
Top Speed [km/h] (Section)	63.3 (600m)
Race State	Finished

Race 3: MP SECURITY BENCHMARK 60 Handicap - 1600m

08 March 2024 - 14:50

Track Rating: Soft 5, Weather: Fine, Rail Position: +4.5m

Section	Overall	1400m	1200m	1000m	800m	600m	400m	200m			
Section Times	1:36.97 [4] (0:13.55)	1:23.42 [1] (0:11.61)	1:11.81 [1] (0:11.72)	1:00.09 [1] (0:11.91)	0:48.18 [1] (0:11.98)	0:36.20 [1] (0:11.51)	0:24.69 [2] (0:11.88)	0:12.81 [3] (0:12.81)			
Average Speed [km/h]	53.2	61.9	61.5	60.5	60.5	62.6	60.6	56.2			
Top Speed [km/h]	61.5	62.7	62.2	62.3	62.1	63.3	62.5	58.6			
Avg. Dist. to Rail [m]	0.4	0.1	0.2	0.3	0.8	1.4	2.3	2.8			
Avg. Stride Freq. [Hz]	2.2	2.3	2.3	2.3	2.4	2.4	2.3	2.3			
Avg. Stride Length [m]	6.4	7.3	7.3	7.2	7.1	7.2	7.2	6.9			



Report Created: Fri 8 March 2024 15:18 GMT+10

[] Ranking at each section and finish

-:--- No data available at this section

NA No data available



Page 6/7



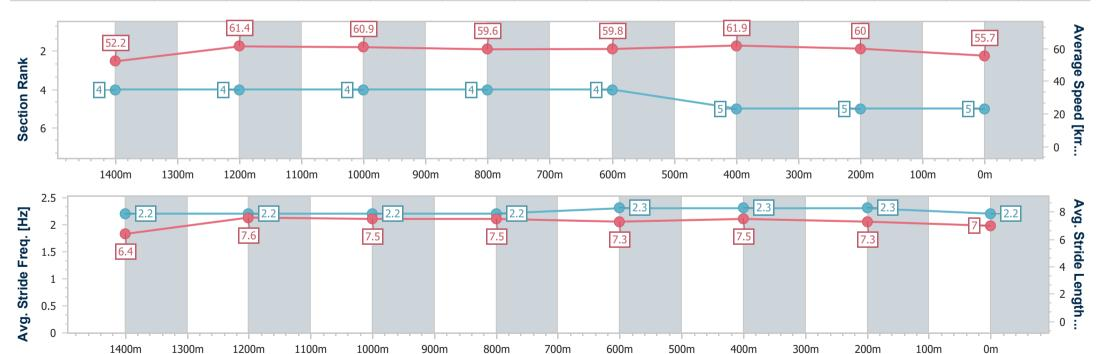
Horse/Jockey Name	Whatjeudoin'
Final Rank	5
Fastest Section Time (Section)	0:11.63 (600m)
Top Speed [km/h] (Section)	62.8 (1400m)
Race State	Finished

Race 3: MP SECURITY BENCHMARK 60 Handicap - 1600m

08 March 2024 - 14:50

Track Rating: Soft 5, Weather: Fine, Rail Position: +4.5m

Section	Overall	1400m	1200m	1000m	800m	600m	400m	200m			
Section Times	1:37.93 [5] (0:13.79)	1:24.14 [4] (0:11.71)	1:12.43 [4] (0:11.81)	1:00.62 [4] (0:12.05)	0:48.57 [4] (0:12.01)	0:36.56 [4] (0:11.63)	0:24.93 [5] (0:12.00)	0:12.93 [5] (0:12.93)			
Average Speed [km/h]	52.2	61.4	60.9	59.6	59.8	61.9	60.0	55.7			
Top Speed [km/h]	60.4	62.8	61.9	62.0	60.6	62.5	61.9	58.2			
Avg. Dist. to Rail [m]	0.8	0.5	0.2	0.3	0.9	1.4	3.4	4.9			
Avg. Stride Freq. [Hz]	2.2	2.2	2.2	2.2	2.3	2.3	2.3	2.2			
Avg. Stride Length [m]	6.4	7.6	7.5	7.5	7.3	7.5	7.3	7.0			



Report Created: Fri 8 March 2024 15:18 GMT+10

[] Ranking at each section and finish

-:--- No data available at this section

NA No data available



Page 7/7

Race 4: GREAT NORTHERN BENCHMARK 65 Handicap - 1400m

08 March 2024 - 15:28

Track Rating: Soft 5, Weather: Fine, Rail Position: +4.5m

Section Field		3				Overall 1:26.03 (0:13.82)	1200m 1:12.21 (0:12.79)	1000m 0:59.42 (0:13.12)	800m 0:46.30 (0:12.73)	600m 0:33.57 (0:11.49)	400m 0:22.08 (0:10.87)	Last 600m 0:33.57	
Rank	TAB	B Horse/Jockey	Barrier	Top Speed [km/h]	Fastest Section								Distance Travelled [m]
1	8	LYNRIC LASS	8	68.2	0:10.72	1:26.03 [1]	1:11.84 [3]	0:59.04 [2]	0:46.08 [2]	0:33.38 [2]	0:21.92 [2]	0:33.38	
		Adrian Layt		400m	400m	(0:14.19)	(0:12.80)	(0:12.96)	(0:12.70)	(0:11.46)	(0:10.72)		
2	3	CANNY BE BETTER	3	67.5	0:10.87	1:26.11 [2]	1:12.29 [1]	0:59.50 [1]	0:46.38 [1]	0:33.65 [1]	0:22.16 [1]	0:33.65	-3
		Justin Stanley		400m	400m	(0:13.82)	(0:12.79)	(0:13.12)	(0:12.73)	(0:11.49)	(0:10.87)		
3	4	DESERT MOON	4	67.4	0:10.77	1:26.22 [3]	1:12.04 [2]	0:59.17 [3]	0:46.12 [3]	0:33.38 [3]	0:21.90 [3]	0:33.38	-2
		Warwick Satherley		400m	400m	(0:14.18)	(0:12.87)	(0:13.05)	(0:12.74)	(0:11.48)	(0:10.77)		
4	1	SRINI	1	68.6	0:10.68	1:26.36 [4]	1:11.93 [4]	0:59.12 [4]	0:46.08 [4]	0:33.42 [4]	0:21.95 [4]	0:33.42	+1
		Ryan Wiggins		400m	400m	(0:14.43)	(0:12.81)	(0:13.04)	(0:12.66)	(0:11.47)	(0:10.68)		
5	7	KELLERS SHELTER	7	67.7	0:10.74	1:26.48 [5]	1:11.84 [6]	0:59.05 [6]	0:46.02 [6]	0:33.32 [6]	0:21.90 [5]	0:33.32	+3
		Georgina Cartwright		400m	400m	(0:14.64)	(0:12.79)	(0:13.03)	(0:12.70)	(0:11.42)	(0:10.74)		
6	2	MAJESTICS REQUEST	2	67.9	0:10.74	1:26.52 [6]	1:11.92 [5]	0:59.16 [5]	0:46.21 [5]	0:33.45 [5]	0:21.87 [6]	0:33.45	-3
		Ashley Butler		400m	400m	(0:14.60)	(0:12.76)	(0:12.95)	(0:12.76)	(0:11.58)	(0:10.74)		

Scratched: Roy's Road (#5), Sundara (#6)

Report Created: Fri 8 March 2024 16:21 GMT+10 (Note: Timing is based on position data)

Ranking at each section and finishNo data available at this sectionNANo data available



Race 4: GREAT NORTHERN BENCHMARK 65 Handicap - 1400m

08 March 2024 - 15:28

Track Rating: Soft 5, Weather: Fine, Rail Position: +4.5m

Section Field		s				200m 0:11.21 (0:11.21)			Last 600m 0:33.57	
Rank	TAE	3 Horse/Jockey	Barrier	Top Speed [km/h]	Fastest Section		Margin			Distance Travelled [m]
1	8	LYNRIC LASS	8	68.2	0:10.72	0:11.20 [2]	1:26.03		0:33.38	
		Adrian Layt		400m	400m	(0:11.20)				
2	3	CANNY BE BETTER	3	67.5	0:10.87	0:11.29 [1]	0.47L		0:33.65	-3
		Justin Stanley		400m	400m	(0:11.29)				
3	4	DESERT MOON	4	67.4	0:10.77	0:11.13 [4]	1.17L		0:33.38	-2
		Warwick Satherley		400m	400m	(0:11.13)				
4	1	SRINI	1	68.6	0:10.68	0:11.27 [3]	1.99L		0:33.42	+1
		Ryan Wiggins		400m	400m	(0:11.27)				
5	7	KELLERS SHELTER	7	67.7	0:10.74	0:11.16 [5]	2.67L		0:33.32	+3
		Georgina Cartwright		400m	400m	(0:11.16)				
6	2	MAJESTICS REQUEST	2	67.9	0:10.74	0:11.13 [6]	2.9L		0:33.45	-3
		Ashley Butler		400m	400m	(0:11.13)				

Scratched: Roy's Road (#5), Sundara (#6)

Report Created: Fri 8 March 2024 16:21 GMT+10 (Note: Timing is based on position data)

Ranking at each section and finishNo data available at this sectionNo data available





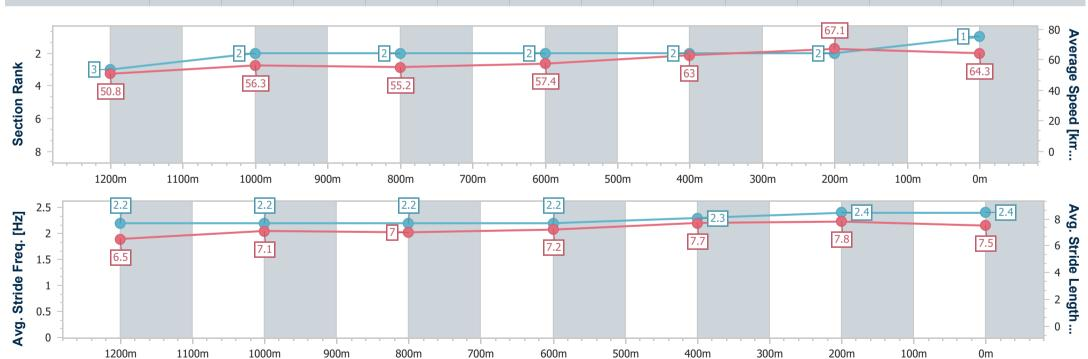
Horse/Jockey Name	Lynric Lass
Final Rank	1
Fastest Section Time (Section)	0:10.72 (400m)
Top Speed [km/h] (Section)	68.2 (400m)
Race State	Finished

Race 4: GREAT NORTHERN BENCHMARK 65 Handicap - 1400m

08 March 2024 - 15:28

Track Rating: Soft 5, Weather: Fine, Rail Position: +4.5m

Section	Overall	1200m	1000m	800m	600m	400m	200m
Section Times	1:26.03 [1] (0:14.19)	1:11.84 [3] (0:12.80)	0:59.04 [2] (0:12.96)	0:46.08 [2] (0:12.70)	0:33.38 [2] (0:11.46)	0:21.92 [2] (0:10.72)	0:11.20 [2] (0:11.20)
Average Speed [km/h]	50.8	56.3	55.2	57.4	63.0	67.1	64.3
Top Speed [km/h]	59.6	59.0	56.3	59.3	67.0	68.2	67.3
Avg. Dist. to Rail [m]	2.4	0.6	1.0	1.7	3.8	4.1	4.8
Avg. Stride Freq. [Hz]	2.2	2.2	2.2	2.2	2.3	2.4	2.4
Avg. Stride Length [m]	6.5	7.1	7.0	7.2	7.7	7.8	7.5



Report Created: Fri 8 March 2024 16:21 GMT+10

[] Ranking at each section and finish

-:--- No data available at this section

NA No data available





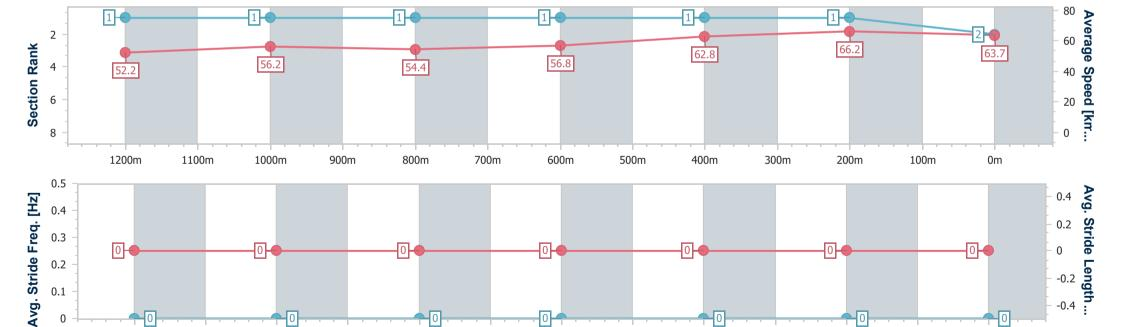
Horse/Jockey Name	Canny Be Better
Final Rank	2
Fastest Section Time (Section)	0:10.87 (400m)
Top Speed [km/h] (Section)	67.5 (400m)
Race State	Finished

Race 4: GREAT NORTHERN BENCHMARK 65 Handicap -1400m

08 March 2024 - 15:28

Track Rating: Soft 5, Weather: Fine, Rail Position: +4.5m

Section	Overall	1200m	1000m	800m	600m	400m	200m
Section Times	1:26.11 [2] (0:13.82)	1:12.29 [1] (0:12.79)	0:59.50 [1] (0:13.12)	0:46.38 [1] (0:12.73)	0:33.65 [1] (0:11.49)	0:22.16 [1] (0:10.87)	0:11.29 [1] (0:11.29)
Average Speed [km/h]	52.2	56.2	54.4	56.8	62.8	66.2	63.7
Top Speed [km/h]	59.2	57.5	55.4	58.9	65.9	67.5	65.5
Avg. Dist. to Rail [m]	1.8	1.1	1.4	1.1	2.2	2.1	2.8
Avg. Stride Freq. [Hz]	,-						
Avg. Stride Length [m]	,-						



600m

500m

400m

300m

700m

800m

Report Created: Fri 8 March 2024 16:21 GMT+10

1100m

1000m

900m

Ranking at each section and finish []

No data available at this section -:----

1200m

No data available NA

0



0m

100m

200m



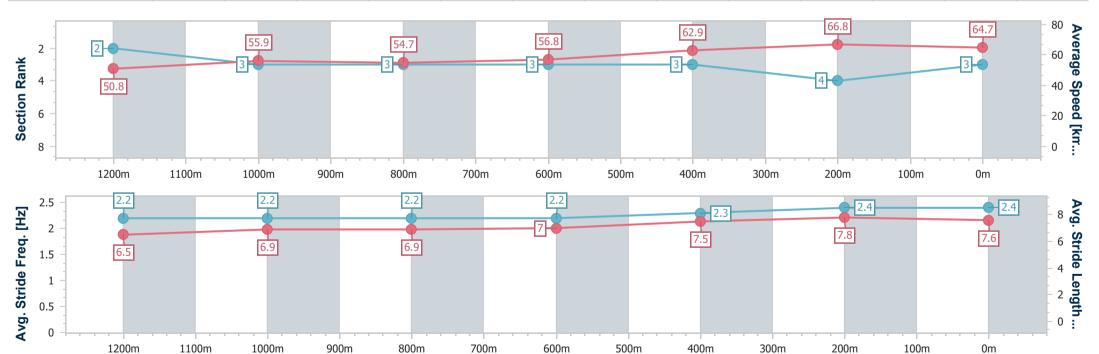
Horse/Jockey Name	Desert Moon
Final Rank	3
Fastest Section Time (Section)	0:10.77 (400m)
Top Speed [km/h] (Section)	67.4 (400m)
Race State	Finished

Race 4: GREAT NORTHERN BENCHMARK 65 Handicap - 1400m

08 March 2024 - 15:28

Track Rating: Soft 5, Weather: Fine, Rail Position: +4.5m

Section	Overall	1200m	1000m	800m	600m	400m	200m
Section Times	1:26.22 [3] (0:14.18)	1:12.04 [2] (0:12.87)	0:59.17 [3] (0:13.05)	0:46.12 [3] (0:12.74)	0:33.38 [3] (0:11.48)	0:21.90 [3] (0:10.77)	0:11.13 [4] (0:11.13)
Average Speed [km/h]	50.8	55.9	54.7	56.8	62.9	66.8	64.7
Top Speed [km/h]	58.1	57.9	56.1	58.7	66.7	67.4	67.3
Avg. Dist. to Rail [m]	1.1	1.1	1.3	1.3	2.9	3.6	5.2
Avg. Stride Freq. [Hz]	2.2	2.2	2.2	2.2	2.3	2.4	2.4
Avg. Stride Length [m]	6.5	6.9	6.9	7.0	7.5	7.8	7.6



Report Created: Fri 8 March 2024 16:21 GMT+10

[] Ranking at each section and finish

-:--- No data available at this section

NA No data available



Page 5/8



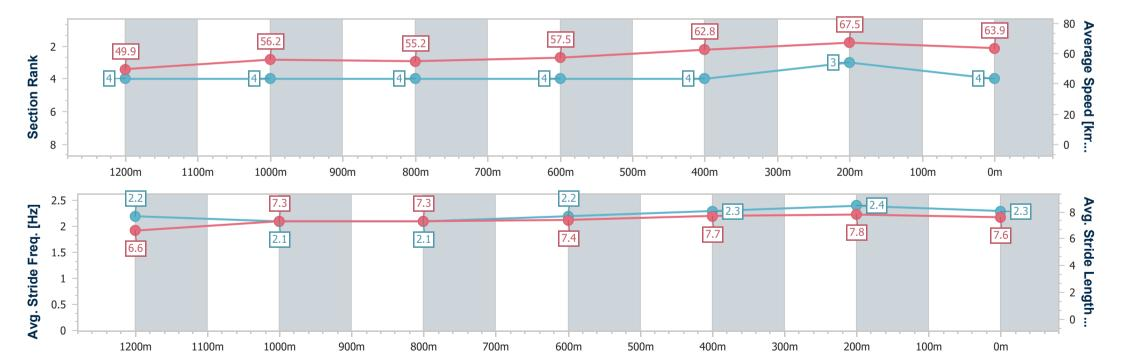
Horse/Jockey Name	Srini
Final Rank	4
Fastest Section Time (Section)	0:10.68 (400m)
Top Speed [km/h] (Section)	68.6 (400m)
Race State	Finished

Race 4: GREAT NORTHERN BENCHMARK 65 Handicap - 1400m

08 March 2024 - 15:28

Track Rating: Soft 5, Weather: Fine, Rail Position: +4.5m

Section	Overall	1200m	1000m	800m	600m	400m	200m
Section Times	1:26.36 [4] (0:14.43)	1:11.93 [4] (0:12.81)	0:59.12 [4] (0:13.04)	0:46.08 [4] (0:12.66)	0:33.42 [4] (0:11.47)	0:21.95 [4] (0:10.68)	0:11.27 [3] (0:11.27)
Average Speed [km/h]	49.9	56.2	55.2	57.5	62.8	67.5	63.9
Top Speed [km/h]	57.5	57.7	56.0	59.5	66.5	68.6	66.7
Avg. Dist. to Rail [m]	0.9	0.1	0.2	1.5	3.3	4.0	6.0
Avg. Stride Freq. [Hz]	2.2	2.1	2.1	2.2	2.3	2.4	2.3
Avg. Stride Length [m]	6.6	7.3	7.3	7.4	7.7	7.8	7.6



Report Created: Fri 8 March 2024 16:21 GMT+10

[] Ranking at each section and finish

-:--- No data available at this section

NA No data available



Page 6/8



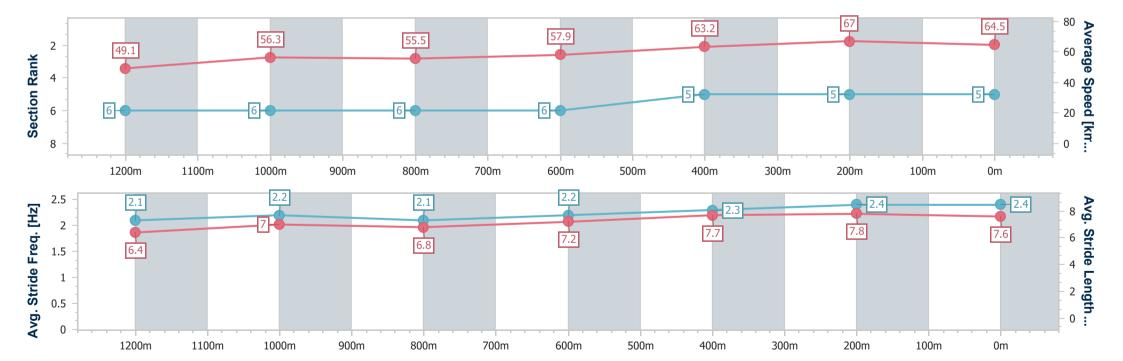
Horse/Jockey Name	Kellers Shelter
Final Rank	5
Fastest Section Time (Section)	0:10.74 (400m)
Top Speed [km/h] (Section)	67.7 (400m)
Race State	Finished

Race 4: GREAT NORTHERN BENCHMARK 65 Handicap - 1400m

08 March 2024 - 15:28

Track Rating: Soft 5, Weather: Fine, Rail Position: +4.5m

Section	Overall	1200m	1000m	800m	600m	400m	200m
Section Times	1:26.48 [5] (0:14.64)	1:11.84 [6] (0:12.79)	0:59.05 [6] (0:13.03)	0:46.02 [6] (0:12.70)	0:33.32 [6] (0:11.42)	0:21.90 [5] (0:10.74)	0:11.16 [5] (0:11.16)
Average Speed [km/h]	49.1	56.3	55.5	57.9	63.2	67.0	64.5
Top Speed [km/h]	57.8	58.4	56.1	60.5	65.5	67.7	67.2
Avg. Dist. to Rail [m]	1.9	0.3	0.5	2.6	3.4	4.2	5.7
Avg. Stride Freq. [Hz]	2.1	2.2	2.1	2.2	2.3	2.4	2.4
Avg. Stride Length [m]	6.4	7.0	6.8	7.2	7.7	7.8	7.6



Report Created: Fri 8 March 2024 16:21 GMT+10

[] Ranking at each section and finish

-:--- No data available at this section

NA No data available



Page 7/8



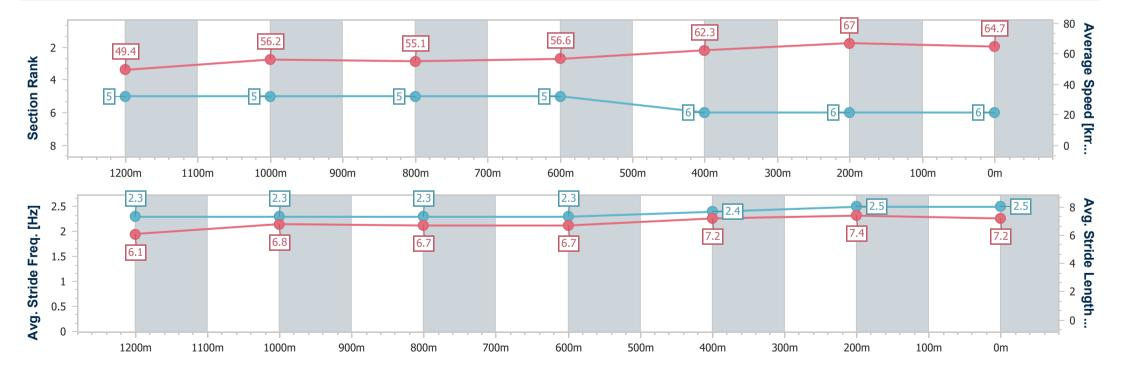
Horse/Jockey Name	Majestics Request
Final Rank	6
Fastest Section Time (Section)	0:10.74 (400m)
Top Speed [km/h] (Section)	67.9 (400m)
Race State	Finished

Race 4: GREAT NORTHERN BENCHMARK 65 Handicap - 1400m

08 March 2024 - 15:28

Track Rating: Soft 5, Weather: Fine, Rail Position: +4.5m

Section	Overall	1200m	1000m	800m	600m	400m	200m
Section Times	1:26.52 [6] (0:14.60)	1:11.92 [5] (0:12.76)	0:59.16 [5] (0:12.95)	0:46.21 [5] (0:12.76)	0:33.45 [5] (0:11.58)	0:21.87 [6] (0:10.74)	0:11.13 [6] (0:11.13)
Average Speed [km/h]	49.4	56.2	55.1	56.6	62.3	67.0	64.7
Top Speed [km/h]	56.8	57.5	55.7	59.1	64.8	67.9	66.8
Avg. Dist. to Rail [m]	0.8	1.4	1.7	1.1	2.9	3.3	4.5
Avg. Stride Freq. [Hz]	2.3	2.3	2.3	2.3	2.4	2.5	2.5
Avg. Stride Length [m]	6.1	6.8	6.7	6.7	7.2	7.4	7.2



Report Created: Fri 8 March 2024 16:21 GMT+10

[] Ranking at each section and finish

-:--- No data available at this section

NA No data available



Race 5: \$600,000 CAPRICORNIA YEARLING SALE CARNIVAL QTIS Three-Year-Old Maiden Handicap - 1100m

08 March 2024 - 16:07

Track Rating: Soft 5, Weather: Fine, Rail Position: +4.5m

Section Field		5				Overall 1:03.64 (0:06.82)	1000m 0:56.82 (0:10.81)	800m 0:46.01 (0:11.22)	600m 0:34.79 (0:11.41)	400m 0:23.38 (0:11.65)	200m 0:11.73 (0:11.73)		Last 600m 0:34.79	
Rank	TAE	B Horse/Jockey	Barrier	Top Speed [km/h]	Fastest Section							Margin		Distance Travelled [m]
1	12	WHITSUNDAY SESSION	12	67.8	0:06.82	1:03.64 [1]	0:56.82 [1]	0:45.60 [2]	0:34.14 [2]	0:23.05 [2]	0:11.73 [1]	1:03.64	0:34.14	
		Justin Stanley		1000m	Overall	(0:06.82)	(0:11.22)	(0:11.46)	(0:11.09)	(0:11.32)	(0:11.73)			
2	2	HANGIN' AROUND	2	65.1	0:06.98	1:03.89 [2]	0:56.91 [3]	0:45.68 [3]	0:34.31 [3]	0:22.96 [3]	0:11.48 [3]	1.46L	0:34.31	-2
		Ashley Butler		200m	Overall	(0:06.98)	(0:11.23)	(0:11.37)	(0:11.35)	(0:11.48)	(0:11.48)			
3	8	JERIDAH	8	67.7	0:07.27	1:04.79 [3]	0:57.52 [8]	0:45.87 [7]	0:34.49 [5]	0:23.66 [4]	0:11.81 [6]	6.71L	0:34.49	+14
		Georgina Cartwright		600m	Overall	(0:07.27)	(0:11.65)	(0:11.38)	(0:10.83)	(0:11.85)	(0:11.81)			
4	16	CERARED	16	69.0	0:06.91	1:05.04 [4]	0:58.13 [2]	0:47.41 [1]	0:36.19 [1]	0:24.78 [1]	0:12.96 [2]	8.18L	0:36.19	-1
		Adam Sewell		1000m	Overall	(0:06.91)	(0:10.72)	(0:11.22)	(0:11.41)	(0:11.82)	(0:12.96)			
5	10	ME TIME	10	67.8	0:07.27	1:05.23 [5]	0:57.96 [7]	0:46.23 [9]	0:34.68 [8]	0:23.88 [6]	0:12.40 [4]	9.33L	0:34.68	+4
		Adrian Layt		600m	Overall	(0:07.27)	(0:11.73)	(0:11.55)	(0:10.80)	(0:11.48)	(0:12.40)			
6	6	MIDTHUNDER	6	66.8	0:07.42	1:05.25 [6]	0:57.83 [10]	0:46.11 [10]	0:34.54 [10]	0:23.48 [9]	0:12.29 [5]	9.44L	0:34.54	+5
		Tasha Chambers		400m	Overall	(0:07.42)	(0:11.72)	(0:11.57)	(0:11.06)	(0:11.19)	(0:12.29)			
7	13	HEDON'TWANTME	13	65.1	0:07.06	1:05.39 [7]	0:58.33 [4]	0:46.81 [5]	0:35.09 [6]	0:23.88 [7]	0:12.34 [8]	10.29L	0:35.09	+5
		Les Tilley		600m	Overall	(0:07.06)	(0:11.52)	(0:11.72)	(0:11.21)	(0:11.54)	(0:12.34)			
8	3	THE CRANOCH	3	66.3	0:07.14	1:05.55 [8]	0:58.41 [5]	0:47.07 [4]	0:35.55 [4]	0:24.25 [5]	0:12.56 [7]	11.19L	0:35.55	+11
		Justin Huxtable		1000m	Overall	(0:07.14)	(0:11.34)	(0:11.52)	(0:11.30)	(0:11.69)	(0:12.56)			
9	5	BIKER	5	65.5	0:07.37	1:06.05 [9]	0:58.68 [9]	0:47.09 [8]	0:35.65 [7]	0:24.40 [8]	0:12.84 [9]	14.15L	0:35.65	+2
		Colin Lennon		1000m	Overall	(0:07.37)	(0:11.59)	(0:11.44)	(0:11.25)	(0:11.56)	(0:12.84)			
10	4	ANDYORSE	4	63.7	0:07.54	1:06.56 [10]	0:59.02 [11]	0:46.92 [11]	0:35.35 [11]	0:23.91 [11]	0:12.32 [11]	17.14L	0:35.35	-2
		Yvette Lewis		600m	Overall	(0:07.54)	(0:12.10)	(0:11.57)	(0:11.44)	(0:11.59)	(0:12.32)			

Scratched: Flying Maple (#15), Fresh Powder (#7), Make Mine Diamonds (#9), Croagh Patrick (#14), Rip Up Ruby (#11)

Report Created: Fri 8 March 2024 18:12 GMT+10 (Note: Timing is based on position data)

[] Ranking at each section and finish .:-.- No data available at this section

No data available

NA



Race 5: \$600,000 CAPRICORNIA YEARLING SALE CARNIVAL QTIS Three-Year-Old Maiden Handicap - 1100m

08 March 2024 - 16:07

Track Rating: Soft 5, Weather: Fine, Rail Position: +4.5m

Section Field Times			Overall 1:03.64 (0:06.82)	1000m 0:56.82 (0:10.81)	800m 0:46.01 (0:11.22)	600m 0:34.79 (0:11.41)	400m 0:23.38 (0:11.65)	200m 0:11.73 (0:11.73)		Last 600m 0:34.79	
Rank TAB Horse/Jockey	Barrier Top S		test tion						Margin		Distance Travelled [m]
11 1 BEGGAR'S BANQUET	1 65	5.2 0:0	'.18 1:06.67 [11]	0:59.49 [6]	0:47.77 [6]	0:35.97 [9]	0:24.52 [10]	0:12.57 [10]	17.82L	0:35.97	+4
Warwick Satherley	60	00m Ov	erall (0:07.18)	(0:11.72)	(0:11.80)	(0:11.45)	(0:11.95)	(0:12.57)			

Scratched: Flying Maple (#15), Fresh Powder (#7), Make Mine Diamonds (#9), Croagh Patrick (#14), Rip Up Ruby (#11)

Report Created: Fri 8 March 2024 18:12 GMT+10 (Note: Timing is based on position data)

[] Ranking at each section and finish:---- No data available at this sectionNo data available





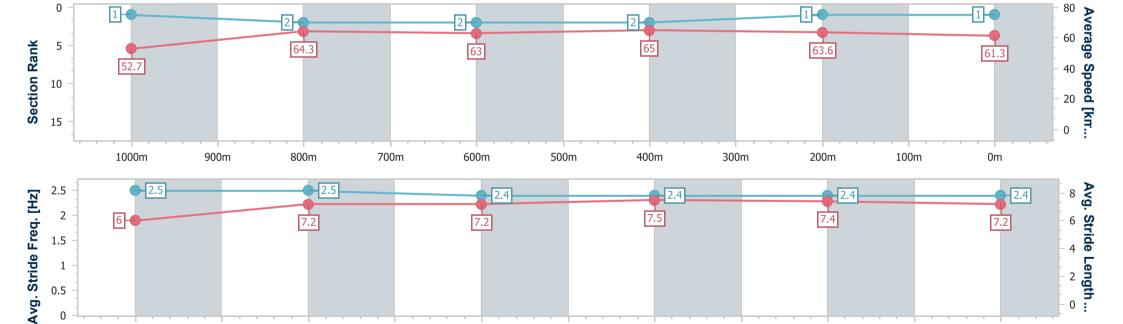
Horse/Jockey Name	Whitsunday Session
Final Rank	1
Fastest Section Time (Section)	0:06.82 (Overall)
Top Speed [km/h] (Section)	67.8 (1000m)
Race State	Finished

Race 5: \$600,000 CAPRICORNIA YEARLING SALE CARNIVAL QTIS Three-Year-Old Maiden Handicap - 1100m

08 March 2024 - 16:07

Track Rating: Soft 5, Weather: Fine, Rail Position: +4.5m

Section	Overall	1000m	800m	600m	400m	200m
Section Times	1:03.64 [1] (0:06.82)	0:56.82 [1] (0:11.22)	0:45.60 [2] (0:11.46)	0:34.14 [2] (0:11.09)	0:23.05 [2] (0:11.32)	0:11.73 [1] (0:11.73)
Average Speed [km/h]	52.7	64.3	63.0	65.0	63.6	61.3
Top Speed [km/h]	63.0	67.8	63.7	66.3	65.3	63.8
Avg. Dist. to Rail [m]	3.9	0.9	0.5	2.1	3.6	2.5
Avg. Stride Freq. [Hz]	2.5	2.5	2.4	2.4	2.4	2.4
Avg. Stride Length [m]	6.0	7.2	7.2	7.5	7.4	7.2



500m

400m

300m

200m

Report Created: Fri 8 March 2024 18:12 GMT+10

900m

800m

700m

600m

Ranking at each section and finish []

No data available at this section -0----

1000m

No data available NA

0



0m

Page 3/13

100m



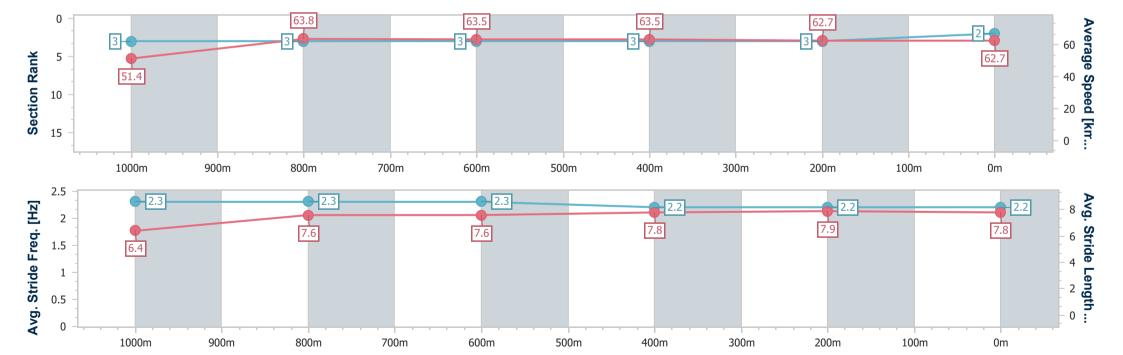
Horse/Jockey Name	Hangin' Around
Final Rank	2
Fastest Section Time (Section)	0:06.98 (Overall)
Top Speed [km/h] (Section)	65.1 (200m)
Race State	Finished

Race 5: \$600,000 CAPRICORNIA YEARLING SALE CARNIVAL QTIS Three-Year-Old Maiden Handicap - 1100m

08 March 2024 - 16:07

Track Rating: Soft 5, Weather: Fine, Rail Position: +4.5m

	Section	Overall	1000m	800m	600m	400m	200m
S	Section Times	1:03.89 [2] (0:06.98)	0:56.91 [3] (0:11.23)	0:45.68 [3] (0:11.37)	0:34.31 [3] (0:11.35)	0:22.96 [3] (0:11.48)	0:11.48 [3] (0:11.48)
Aver	age Speed [km/h]	51.4	63.8	63.5	63.5	62.7	62.7
То	p Speed [km/h]	61.3	64.8	64.8	64.6	64.3	65.1
Avg	. Dist. to Rail [m]	0.7	0.9	0.9	2.2	2.8	3.9
Avg.	Stride Freq. [Hz]	2.3	2.3	2.3	2.2	2.2	2.2
Avg.	Stride Length [m]	6.4	7.6	7.6	7.8	7.9	7.8



Report Created: Fri 8 March 2024 18:12 GMT+10

[] Ranking at each section and finish

-:--- No data available at this section

NA No data available





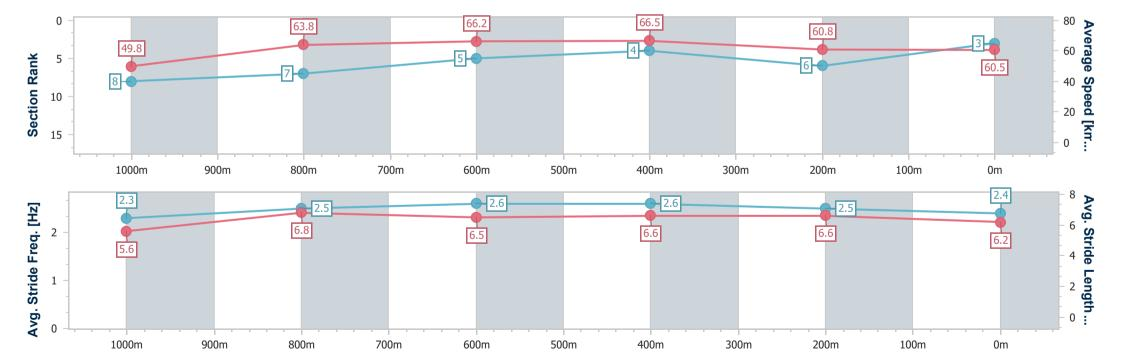
Horse/Jockey Name	Jeridah
Final Rank	3
Fastest Section Time (Section)	0:07.27 (Overall)
Top Speed [km/h] (Section)	67.7 (600m)
Race State	Finished

Race 5: \$600,000 CAPRICORNIA YEARLING SALE CARNIVAL QTIS Three-Year-Old Maiden Handicap - 1100m

08 March 2024 - 16:07

Track Rating: Soft 5, Weather: Fine, Rail Position: +4.5m

Section	Overall	1000m	800m	600m	400m	200m
Section Times	1:04.79 [3] (0:07.27)	0:57.52 [8] (0:11.65)	0:45.87 [7] (0:11.38)	0:34.49 [5] (0:10.83)	0:23.66 [4] (0:11.85)	0:11.81 [6] (0:11.81)
Average Speed [km/h]	49.8	63.8	66.2	66.5	60.8	60.5
Top Speed [km/h]	56.1	66.6	67.3	67.7	62.6	64.8
Avg. Dist. to Rail [m]	2.8	3.1	2.8	2.1	3.9	6.1
Avg. Stride Freq. [Hz]	2.3	2.5	2.6	2.6	2.5	2.4
Avg. Stride Length [m]	5.6	6.8	6.5	6.6	6.6	6.2



Report Created: Fri 8 March 2024 18:12 GMT+10

[] Ranking at each section and finish

-:--- No data available at this section

NA No data available



Page 5/13



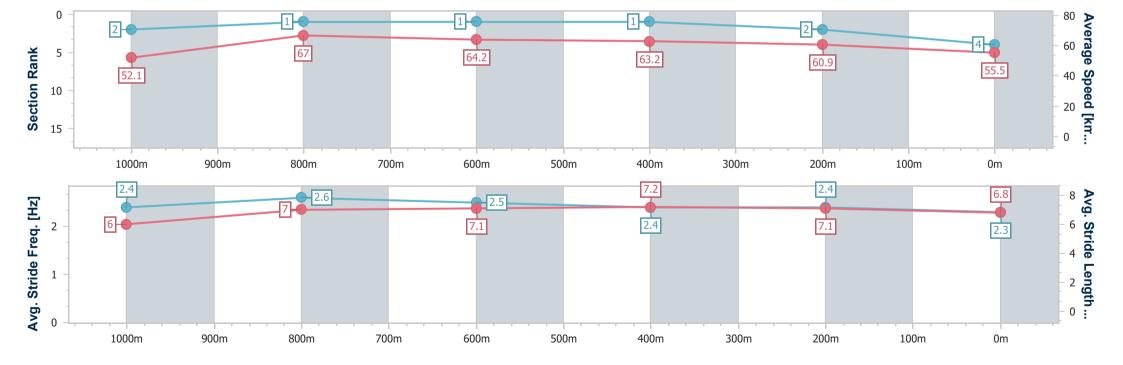
Horse/Jockey Name	Cerared
Final Rank	4
Fastest Section Time (Section)	0:06.91 (Overall)
Top Speed [km/h] (Section)	69.0 (1000m)
Race State	Finished

Race 5: \$600,000 CAPRICORNIA YEARLING SALE CARNIVAL QTIS Three-Year-Old Maiden Handicap - 1100m

08 March 2024 - 16:07

Track Rating: Soft 5, Weather: Fine, Rail Position: +4.5m

Section	Overall	1000m	800m	600m	400m	200m
Section Times	1:05.04 [4] (0:06.91)	0:58.13 [2] (0:10.72)	0:47.41 [1] (0:11.22)	0:36.19 [1] (0:11.41)	0:24.78 [1] (0:11.82)	0:12.96 [2] (0:12.96)
Average Speed [km/h]	52.1	67.0	64.2	63.2	60.9	55.5
Top Speed [km/h]	65.4	69.0	66.9	63.6	62.6	58.6
Avg. Dist. to Rail [m]	6.7	0.8	1.0	1.5	2.7	2.8
Avg. Stride Freq. [Hz]	2.4	2.6	2.5	2.4	2.4	2.3
Avg. Stride Length [m]	6.0	7.0	7.1	7.2	7.1	6.8



Report Created: Fri 8 March 2024 18:12 GMT+10

[] Ranking at each section and finish

-:--- No data available at this section

NA No data available





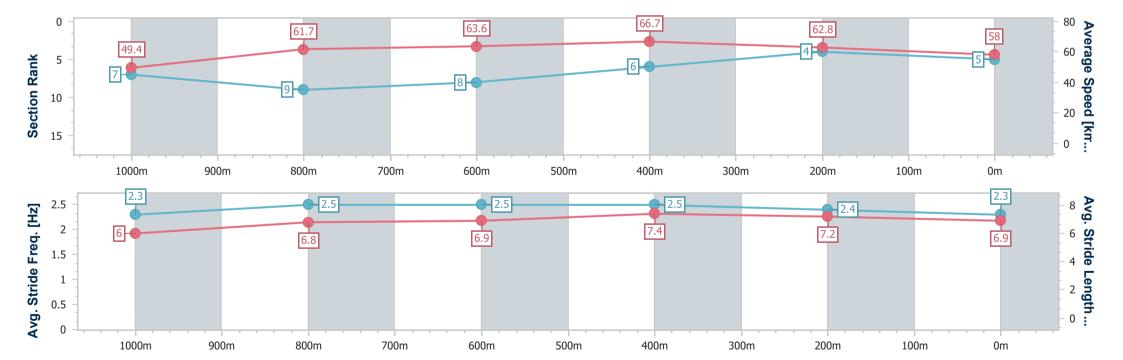
Horse/Jockey Name	Me Time
Final Rank	5
Fastest Section Time (Section)	0:07.27 (Overall)
Top Speed [km/h] (Section)	67.8 (600m)
Race State	Finished

Race 5: \$600,000 CAPRICORNIA YEARLING SALE CARNIVAL QTIS Three-Year-Old Maiden Handicap - 1100m

08 March 2024 - 16:07

Track Rating: Soft 5, Weather: Fine, Rail Position: +4.5m

Section	Overall	1000m	800m	600m	400m	200m
Section Times	1:05.23 [5] (0:07.27)	0:57.96 [7] (0:11.73)	0:46.23 [9] (0:11.55)	0:34.68 [8] (0:10.80)	0:23.88 [6] (0:11.48)	0:12.40 [4] (0:12.40)
Average Speed [km/h]	49.4	61.7	63.6	66.7	62.8	58.0
Top Speed [km/h]	61.8	64.5	66.0	67.8	66.1	61.2
Avg. Dist. to Rail [m]	0.3	0.7	2.6	1.1	2.8	3.7
Avg. Stride Freq. [Hz]	2.3	2.5	2.5	2.5	2.4	2.3
Avg. Stride Length [m]	6.0	6.8	6.9	7.4	7.2	6.9



Report Created: Fri 8 March 2024 18:12 GMT+10

[] Ranking at each section and finish

-:--- No data available at this section

NA No data available



Page 7/13

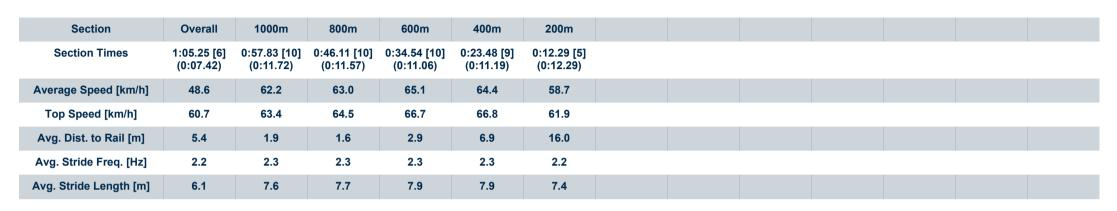


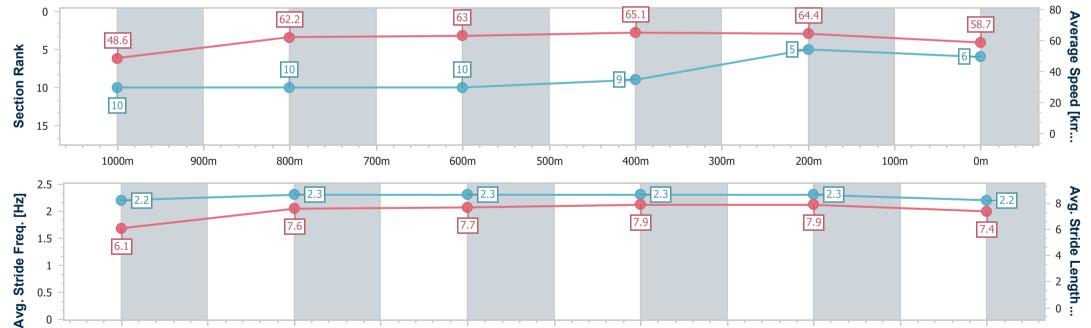
Horse/Jockey Name	Midthunder
Final Rank	6
Fastest Section Time (Section)	0:07.42 (Overall)
Top Speed [km/h] (Section)	66.8 (400m)
Race State	Finished

Race 5: \$600.000 CAPRICORNIA YEARLING SALE CARNIVAL QTIS Three-Year-Old Maiden Handicap - 1100m

08 March 2024 - 16:07

Track Rating: Soft 5, Weather: Fine, Rail Position: +4.5m





500m

400m

300m

200m

Report Created: Fri 8 March 2024 18:12 GMT+10

900m

800m

700m

600m

1000m

0

[] Ranking at each section and finish

No data available at this section -:----NA No data available



0m

Page 8/13

100m



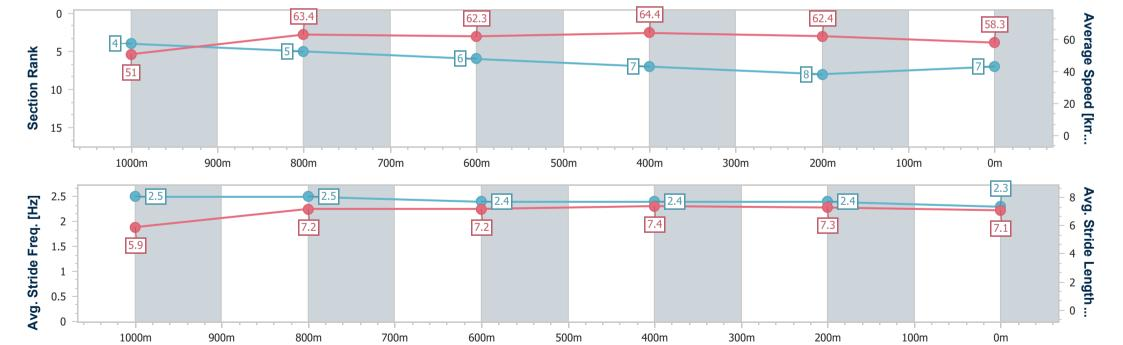
Horse/Jockey Name	Hedon'twantme
Final Rank	7
Fastest Section Time (Section)	0:07.06 (Overall)
Top Speed [km/h] (Section)	65.1 (600m)
Race State	Finished

Race 5: \$600,000 CAPRICORNIA YEARLING SALE CARNIVAL QTIS Three-Year-Old Maiden Handicap - 1100m

08 March 2024 - 16:07

Track Rating: Soft 5, Weather: Fine, Rail Position: +4.5m

Section	Overall	1000m	800m	600m	400m	200m
Section Times	1:05.39 [7] (0:07.06)	0:58.33 [4] (0:11.52)	0:46.81 [5] (0:11.72)	0:35.09 [6] (0:11.21)	0:23.88 [7] (0:11.54)	0:12.34 [8] (0:12.34)
Average Speed [km/h]	51.0	63.4	62.3	64.4	62.4	58.3
Top Speed [km/h]	61.7	64.8	63.5	65.1	63.7	61.9
Avg. Dist. to Rail [m]	5.6	2.5	2.0	2.9	4.2	6.9
Avg. Stride Freq. [Hz]	2.5	2.5	2.4	2.4	2.4	2.3
Avg. Stride Length [m]	5.9	7.2	7.2	7.4	7.3	7.1



Report Created: Fri 8 March 2024 18:12 GMT+10

[] Ranking at each section and finish

-:--- No data available at this section

NA No data available



Page 9/13



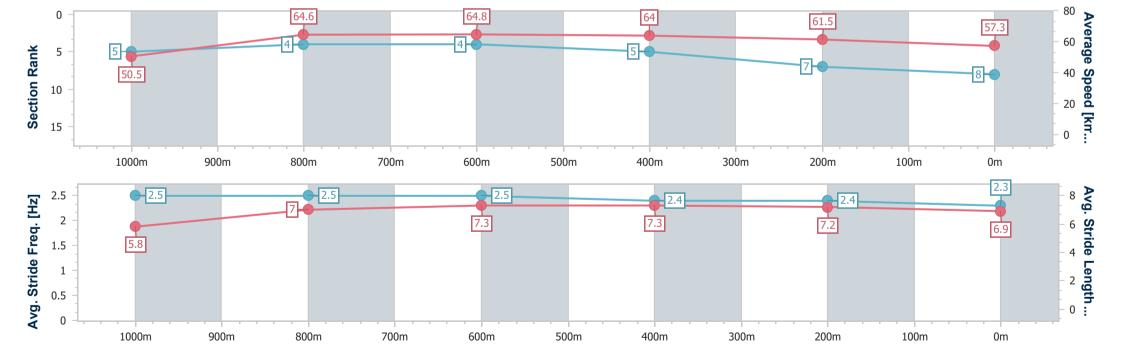
Horse/Jockey Name	The Cranoch
Final Rank	8
Fastest Section Time (Section)	0:07.14 (Overall)
Top Speed [km/h] (Section)	66.3 (1000m)
Race State	Finished

Race 5: \$600,000 CAPRICORNIA YEARLING SALE CARNIVAL QTIS Three-Year-Old Maiden Handicap - 1100m

08 March 2024 - 16:07

Track Rating: Soft 5, Weather: Fine, Rail Position: +4.5m

Section	Overall	1000m	800m	600m	400m	200m
Section Times	1:05.55 [8] (0:07.14)	0:58.41 [5] (0:11.34)	0:47.07 [4] (0:11.52)	0:35.55 [4] (0:11.30)	0:24.25 [5] (0:11.69)	0:12.56 [7] (0:12.56)
Average Speed [km/h]	50.5	64.6	64.8	64.0	61.5	57.3
Top Speed [km/h]	63.4	66.3	66.2	64.4	63.8	59.9
Avg. Dist. to Rail [m]	2.8	2.4	4.8	3.3	3.1	3.8
Avg. Stride Freq. [Hz]	2.5	2.5	2.5	2.4	2.4	2.3
Avg. Stride Length [m]	5.8	7.0	7.3	7.3	7.2	6.9



Report Created: Fri 8 March 2024 18:12 GMT+10

[] Ranking at each section and finish

-:--- No data available at this section

NA No data available



Page 10/13



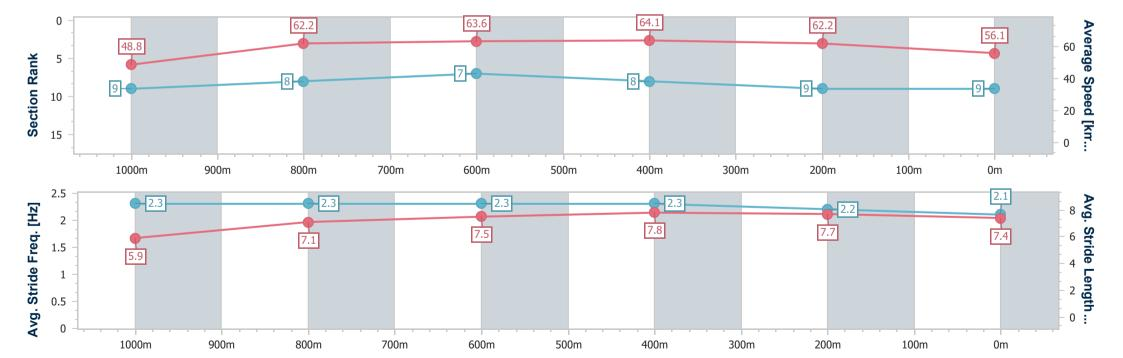
Horse/Jockey Name	Biker
Final Rank	9
Fastest Section Time (Section)	0:07.37 (Overall)
Top Speed [km/h] (Section)	65.5 (1000m)
Race State	Finished

Race 5: \$600,000 CAPRICORNIA YEARLING SALE CARNIVAL QTIS Three-Year-Old Maiden Handicap - 1100m

08 March 2024 - 16:07

Track Rating: Soft 5, Weather: Fine, Rail Position: +4.5m

Section	Overall	1000m	800m	600m	400m	200m
Section Times	1:06.05 [9] (0:07.37)	0:58.68 [9] (0:11.59)	0:47.09 [8] (0:11.44)	0:35.65 [7] (0:11.25)	0:24.40 [8] (0:11.56)	0:12.84 [9] (0:12.84)
Average Speed [km/h]	48.8	62.2	63.6	64.1	62.2	56.1
Top Speed [km/h]	61.5	65.5	64.5	65.1	64.6	60.3
Avg. Dist. to Rail [m]	1.2	0.6	1.5	1.8	2.1	4.0
Avg. Stride Freq. [Hz]	2.3	2.3	2.3	2.3	2.2	2.1
Avg. Stride Length [m]	5.9	7.1	7.5	7.8	7.7	7.4



Report Created: Fri 8 March 2024 18:12 GMT+10

[] Ranking at each section and finish

-:--- No data available at this section

NA No data available



Page 11/13



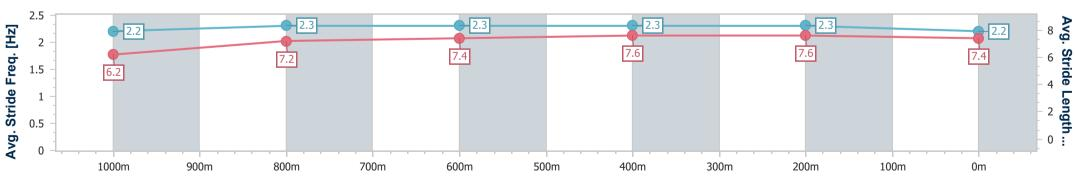
Horse/Jockey Name	Andyorse
Final Rank	10
Fastest Section Time (Section)	0:07.54 (Overall)
Top Speed [km/h] (Section)	63.7 (600m)
Race State	Finished

Race 5: \$600,000 CAPRICORNIA YEARLING SALE CARNIVAL QTIS Three-Year-Old Maiden Handicap - 1100m

08 March 2024 - 16:07

Track Rating: Soft 5, Weather: Fine, Rail Position: +4.5m

itao			imonou					Track R	ating: Soft 5, We	eather: Fine,	Rail Position: +	4.5m	
Section	Overall	1000m	800m	600m	400m	200m							
Section Times	1:06.56 [10] (0:07.54)	0:59.02 [11] (0:12.10)	0:46.92 [11] (0:11.57)	0:35.35 [11] (0:11.44)	0:23.91 [11] (0:11.59)	0:12.32 [11] (0:12.32)							
verage Speed [km/h]	47.9	59.3	62.1	62.9	62.1	58.5							
Top Speed [km/h]	59.3	61.2	62.9	63.7	63.5	62.0							
vg. Dist. to Rail [m]	1.4	0.4	0.4	1.4	2.2	3.2							
g. Stride Freq. [Hz]	2.2	2.3	2.3	2.3	2.3	2.2							
g. Stride Length [m]	6.2	7.2	7.4	7.6	7.6	7.4							
0 - 47.9 5 - 111 15 -		1:	1		11		62.9		1	1		10	
1000m	900m	800)m	700m	600m	500m	400m	300m	າ 20	0m	100m	0m	
2.5			22				_ [-	2 2					



Report Created: Fri 8 March 2024 18:12 GMT+10

[] Ranking at each section and finish

-:--- No data available at this section

NA No data available



Page 12/13

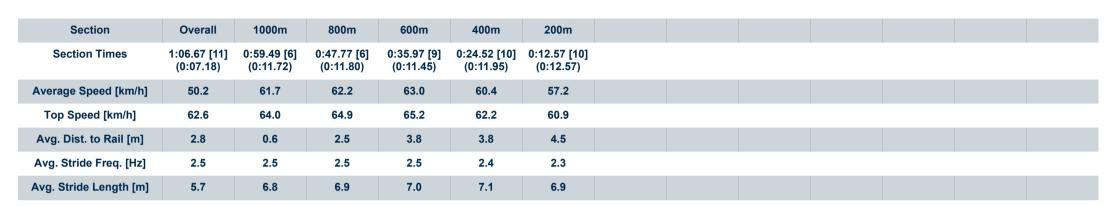


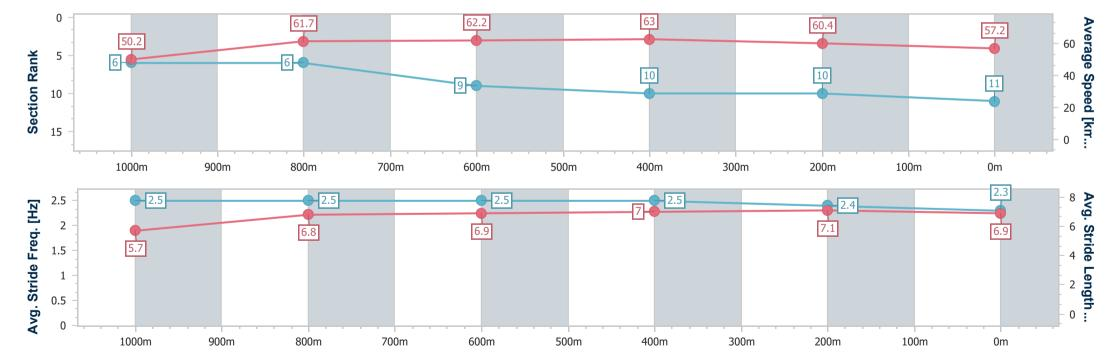
Horse/Jockey Name	Beggar's Banquet
Final Rank	11
Fastest Section Time (Section)	0:07.18 (Overall)
Top Speed [km/h] (Section)	65.2 (600m)
Race State	Finished

Race 5: \$600,000 CAPRICORNIA YEARLING SALE CARNIVAL QTIS Three-Year-Old Maiden Handicap - 1100m

08 March 2024 - 16:07

Track Rating: Soft 5, Weather: Fine, Rail Position: +4.5m





Report Created: Fri 8 March 2024 18:12 GMT+10

[] Ranking at each section and finish

-:--- No data available at this section

NA No data available



Page 13/13

Race 6: BROWN BROTHERS QTIS Maiden Handicap - 1300m

08 March 2024 - 16:43

Track Rating: Soft 5, Weather: Fine, Rail Position: +4.5m

Section Field		5				Overall 1:17.78 (0:07.85)	1200m 1:09.93 (0:11.21)	1000m 0:58.72 (0:11.69)	800m 0:47.03 (0:12.10)	600m 0:34.93 (0:11.57)	400m 0:23.36 (0:11.53)	Last 600m 0:34.93	
Rank	TAE	B Horse/Jockey	Barrier	Top Speed [km/h]	Fastest Section								Distance Travelled [m]
1	2	FULMEN	2	64.2	0:08.02	1:17.78 [1]	1:09.76 [6]	0:58.29 [6]	0:46.68 [5]	0:34.69 [4]	0:23.21 [3]	0:34.69	
		Justin Stanley		400m	Overall	(0:08.02)	(0:11.47)	(0:11.61)	(0:11.99)	(0:11.48)	(0:11.38)		
2	16	YOUNG HENRY	16	65.7	0:08.16	1:17.98 [2]	1:09.82 [7]	0:58.13 [9]	0:46.39 [9]	0:34.16 [10]	0:22.95 [10]	0:34.16	+5
		Adam Sewell		400m	Overall	(0:08.16)	(0:11.69)	(0:11.74)	(0:12.23)	(0:11.21)	(0:11.25)		
3	9	BANKONAJET	9	66.4	0:08.23	1:18.22 [3]	1:09.99 [9]	0:58.38 [8]	0:46.72 [8]	0:34.65 [8]	0:23.43 [6]	0:34.65	+4
		Tasha Chambers		600m	Overall	(0:08.23)	(0:11.61)	(0:11.66)	(0:12.07)	(0:11.22)	(0:11.52)		
4	6	BOLD ROUGE	6	64.7	0:08.16	1:18.33 [4]	1:10.17 [8]	0:58.75 [7]	0:47.04 [7]	0:34.83 [7]	0:23.38 [8]	0:34.83	+7
		Ryan Wiggins		1200m	Overall	(0:08.16)	(0:11.42)	(0:11.71)	(0:12.21)	(0:11.45)	(0:11.54)		
5	7	FRESH POWDER	7	66.0	0:07.87	1:18.45 [5]	1:10.58 [3]	0:59.22 [2]	0:47.70 [1]	0:35.60 [1]	0:24.03 [1]	0:35.60	+5
		Warwick Satherley		1200m	Overall	(0:07.87)	(0:11.36)	(0:11.52)	(0:12.10)	(0:11.57)	(0:11.71)		
6	10	CROAGH PATRICK	10	65.7	0:08.38	1:18.49 [6]	1:10.11 [11]	0:58.42 [10]	0:46.75 [10]	0:34.70 [9]	0:23.46 [9]	0:34.70	+4
		Justin Huxtable		600m	Overall	(0:08.38)	(0:11.69)	(0:11.67)	(0:12.05)	(0:11.24)	(0:11.49)		
7	4	ISLE EIGHT	4	66.8	0:09.24	1:18.58 [7]	1:09.34 [13]	0:58.04 [13]	0:46.45 [13]	0:34.26 [12]	0:23.05 [13]	0:34.26	+4
		Yvette Lewis		600m	Overall	(0:09.24)	(0:11.30)	(0:11.59)	(0:12.19)	(0:11.21)	(0:11.19)		
8	14	DAUNTING LADY	14	66.6	0:08.36	1:18.63 [8]	1:10.27 [10]	0:58.45 [11]	0:46.78 [11]	0:34.60 [11]	0:23.38 [11]	0:34.60	+7
		Adrian Layt		600m	Overall	(0:08.36)	(0:11.82)	(0:11.67)	(0:12.18)	(0:11.22)	(0:11.35)		
9	12	READY TO GROOVE	12	66.7	0:08.45	1:18.68 [9]	1:10.23 [12]	0:58.33 [12]	0:46.58 [12]	0:34.28 [13]	0:23.19 [12]	0:34.28	+10
		Brooke Johnson		400m	Overall	(0:08.45)	(0:11.90)	(0:11.75)	(0:12.30)	(0:11.09)	(0:11.27)		
10	5	TOUR DE FIELD	5	66.3	0:07.89	1:19.11 [10]	1:11.22 [5]	0:59.83 [3]	0:48.00 [6]	0:35.78 [6]	0:24.27 [7]	0:35.78	+12
		Les Tilley		1000m	Overall	(0:07.89)	(0:11.39)	(0:11.83)	(0:12.22)	(0:11.51)	(0:11.65)		

Scratched: Sir Grace (#3), Flying Maple (#15), Lord Vader (#17), Andiron (#13)

Report Created: Fri 8 March 2024 18:15 GMT+10 (Note: Timing is based on position data)

[] Ranking at each section and finish No data available at this section No data available

NA

SCN Saddle cloth number DNF Did not finish DNT Did not track



Race 6: BROWN BROTHERS QTIS Maiden Handicap - 1300m

08 March 2024 - 16:43

Track Rating: Soft 5, Weather: Fine, Rail Position: +4.5m

Section Field		5				Overall 1:17.78 (0:07.85)	1200m 1:09.93 (0:11.21)	1000m 0:58.72 (0:11.69)	800m 0:47.03 (0:12.10)	600m 0:34.93 (0:11.57)	400m 0:23.36 (0:11.53)	Last 600m 0:34.93	
Rank	TAB	Horse/Jockey	Barrier	Top Speed [km/h]	Fastest Section								Distance Travelled [m]
11	1	MASONRY MAN	1	65.4	0:07.85	1:19.27 [11]	1:11.42 [2]	0:59.98 [4]	0:48.45 [3]	0:36.21 [3]	0:24.63 [5]	0:36.21	+11
		Georgina Cartwright		1000m	Overall	(0:07.85)	(0:11.44)	(0:11.53)	(0:12.24)	(0:11.58)	(0:11.81)		
12	11	POTESTAS	11	64.9	0:07.88	1:19.88 [12]	1:12.00 [4]	1:00.56 [5]	0:48.95 [4]	0:36.78 [5]	0:25.26 [4]	0:36.78	+3
		Colin Lennon		1000m	Overall	(0:07.88)	(0:11.44)	(0:11.61)	(0:12.17)	(0:11.52)	(0:11.88)		
13	8	TWO OF US	8	65.2	0:07.85	1:20.00 [13]	1:12.15 [1]	1:00.94 [1]	0:49.24 [2]	0:37.11 [2]	0:25.56 [2]	0:37.11	+5
		Chris Whiteley		1200m	Overall	(0:07.85)	(0:11.21)	(0:11.70)	(0:12.13)	(0:11.55)	(0:12.19)		

Scratched: Sir Grace (#3), Flying Maple (#15), Lord Vader (#17), Andiron (#13)

Report Created: Fri 8 March 2024 18:15 GMT+10 (Note: Timing is based on position data)

Ranking at each section and finish No data available at this section

No data available

[]

NA

SCN Saddle cloth number
DNF Did not finish
DNT Did not track



Race 6: BROWN BROTHERS QTIS Maiden Handicap - 1300m

08 March 2024 - 16:43

Track Rating: Soft 5, Weather: Fine, Rail Position: +4.5m

Section Field		s				200m 0:11.83 (0:11.83)			Last 600m 0:34.93	
Rank	TAE	3 Horse/Jockey	Barrier	Top Speed [km/h]	Fastest Section		Margin			Distance Travelled [m]
1	2	FULMEN	2	64.2	0:08.02	0:11.83 [1]	1:17.78		0:34.69	
		Justin Stanley		400m	Overall	(0:11.83)				
2	16	YOUNG HENRY	16	65.7	0:08.16	0:11.70 [3]	1.16L		0:34.16	+5
		Adam Sewell		400m	Overall	(0:11.70)				
3	9	BANKONAJET	9	66.4	0:08.23	0:11.91 [4]	2.59L		0:34.65	+4
		Tasha Chambers		600m	Overall	(0:11.91)				
4	6	BOLD ROUGE	6	64.7	0:08.16	0:11.84 [7]	3.23L		0:34.83	+7
		Ryan Wiggins		1200m	Overall	(0:11.84)				
5	7	FRESH POWDER	7	66.0	0:07.87	0:12.32 [2]	3.91L		0:35.60	+5
		Warwick Satherley		1200m	Overall	(0:12.32)				
6	10	CROAGH PATRICK	10	65.7	0:08.38	0:11.97 [9]	4.16L		0:34.70	+4
		Justin Huxtable		600m	Overall	(0:11.97)				
7	4	ISLE EIGHT	4	66.8	0:09.24	0:11.86 [12]	4.73L		0:34.26	+4
		Yvette Lewis		600m	Overall	(0:11.86)				
8	14	DAUNTING LADY	14	66.6	0:08.36	0:12.03 [10]	5.01L		0:34.60	+7
		Adrian Layt		600m	Overall	(0:12.03)				
9	12	READY TO GROOVE	12	66.7	0:08.45	0:11.92 [13]	5.27L		0:34.28	+10
		Brooke Johnson		400m	Overall	(0:11.92)				
10	5	TOUR DE FIELD	5	66.3	0:07.89	0:12.62 [6]	7.82L		0:35.78	+12
		Les Tilley		1000m	Overall	(0:12.62)				

Scratched: Sir Grace (#3), Flying Maple (#15), Lord Vader (#17), Andiron (#13)

Report Created: Fri 8 March 2024 18:15 GMT+10 (Note: Timing is based on position data)

[] Ranking at each section and finish:---- No data available at this sectionNo data available

SCN Saddle cloth number
DNF Did not finish
DNT Did not track



Race 6: BROWN BROTHERS QTIS Maiden Handicap - 1300m

08 March 2024 - 16:43

Track Rating: Soft 5, Weather: Fine, Rail Position: +4.5m

Section 200m Last 600m **Field Times** 0:11.83 0:34.93 (0:11.83)Rank TAB Horse/Jockey **Barrier Top Speed Fastest** Distance Margin [km/h] Section Travelled [m] 1 MASONRY MAN 1 65.4 11 0:07.85 0:12.82 [5] 8.75L 0:36.21 +11 Georgina Cartwright 1000m Overall (0:12.82)64.9 0:07.88 0:13.38 [8] 12.33L 0:36.78 +3 11 POTESTAS 12 11 Colin Lennon 1000m (0:13.38)Overall

13.05L

Scratched: Sir Grace (#3), Flying Maple (#15), Lord Vader (#17), Andiron (#13)

65.2

1200m

0:07.85

Overall

0:13.37 [11]

(0:13.37)

Report Created: Fri 8 March 2024 18:15 GMT+10 (Note: Timing is based on position data)

[] Ranking at each section and finish---- No data available at this sectionNA No data available

8 TWO OF US Chris Whiteley

SCN Saddle cloth number
DNF Did not finish
DNT Did not track



0:37.11

+5



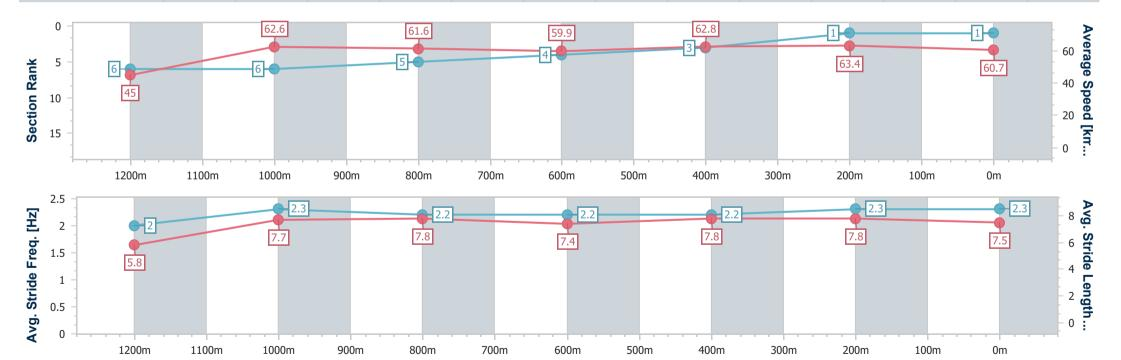
Horse/Jockey Name	Fulmen
Final Rank	1
Fastest Section Time (Section)	0:08.02 (Overall)
Top Speed [km/h] (Section)	64.2 (400m)
Race State	Finished

Race 6: BROWN BROTHERS QTIS Maiden Handicap - 1300m

08 March 2024 - 16:43

Track Rating: Soft 5, Weather: Fine, Rail Position: +4.5m

Section	Overall	1200m	1000m	800m	600m	400m	200m
Section Times	1:17.78 [1] (0:08.02)	1:09.76 [6] (0:11.47)	0:58.29 [6] (0:11.61)	0:46.68 [5] (0:11.99)	0:34.69 [4] (0:11.48)	0:23.21 [3] (0:11.38)	0:11.83 [1] (0:11.83)
Average Speed [km/h]	45.0	62.6	61.6	59.9	62.8	63.4	60.7
Top Speed [km/h]	61.2	63.3	63.1	61.1	63.9	64.2	63.3
Avg. Dist. to Rail [m]	1.1	0.7	1.0	0.7	2.6	4.2	4.4
Avg. Stride Freq. [Hz]	2.0	2.3	2.2	2.2	2.2	2.3	2.3
Avg. Stride Length [m]	5.8	7.7	7.8	7.4	7.8	7.8	7.5



Report Created: Fri 8 March 2024 18:15 GMT+10

[] Ranking at each section and finish

-:--- No data available at this section

NA No data available



Page 5/17



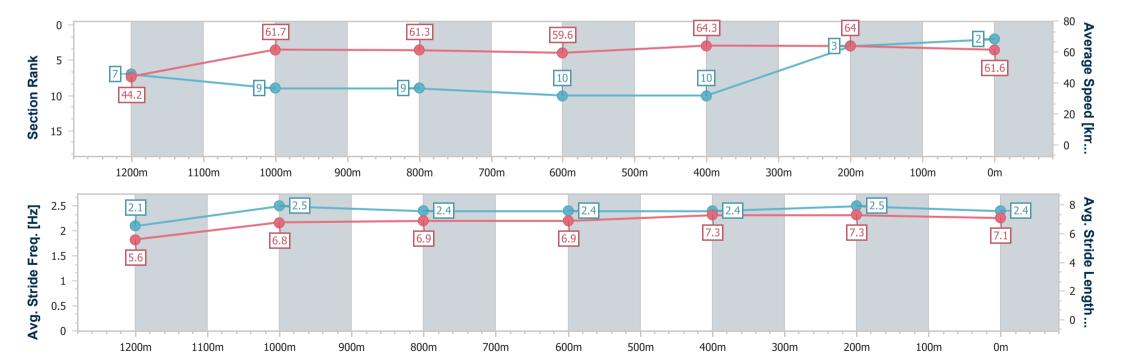
Horse/Jockey Name	Young Henry
Final Rank	2
Fastest Section Time (Section)	0:08.16 (Overall)
Top Speed [km/h] (Section)	65.7 (400m)
Race State	Finished

Race 6: BROWN BROTHERS QTIS Maiden Handicap - 1300m

08 March 2024 - 16:43

Track Rating: Soft 5, Weather: Fine, Rail Position: +4.5m

Section	Overall	1200m	1000m	800m	600m	400m	200m
Section Times	1:17.98 [2] (0:08.16)	1:09.82 [7] (0:11.69)	0:58.13 [9] (0:11.74)	0:46.39 [9] (0:12.23)	0:34.16 [10] (0:11.21)	0:22.95 [10] (0:11.25)	0:11.70 [3] (0:11.70)
Average Speed [km/h]	44.2	61.7	61.3	59.6	64.3	64.0	61.6
Top Speed [km/h]	59.4	63.3	62.0	60.9	65.7	65.7	63.3
Avg. Dist. to Rail [m]	5.7	1.1	0.3	1.5	3.9	7.1	6.8
Avg. Stride Freq. [Hz]	2.1	2.5	2.4	2.4	2.4	2.5	2.4
Avg. Stride Length [m]	5.6	6.8	6.9	6.9	7.3	7.3	7.1



Report Created: Fri 8 March 2024 18:15 GMT+10

[] Ranking at each section and finish

-:--- No data available at this section

NA No data available



Page 6/17



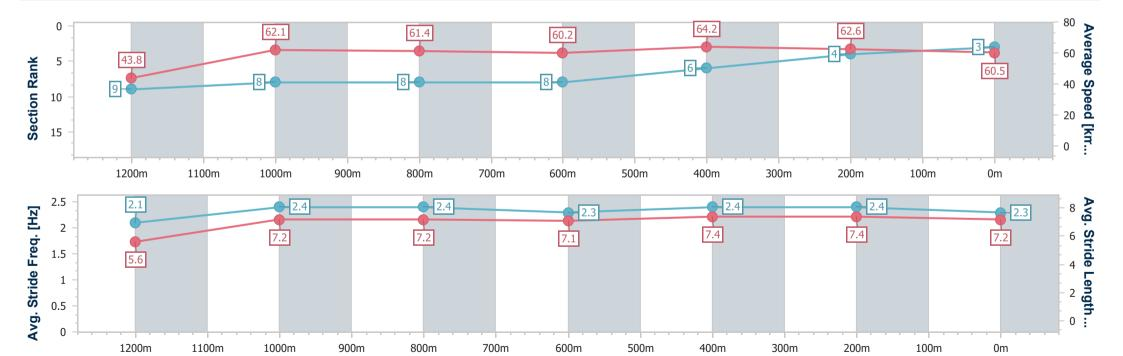
Horse/Jockey Name	Bankonajet
Final Rank	3
Fastest Section Time (Section)	0:08.23 (Overall)
Top Speed [km/h] (Section)	66.4 (600m)
Race State	Finished

Race 6: BROWN BROTHERS QTIS Maiden Handicap - 1300m

08 March 2024 - 16:43

Track Rating: Soft 5, Weather: Fine, Rail Position: +4.5m

Section	Overall	1200m	1000m	800m	600m	400m	200m
Section Times	1:18.22 [3] (0:08.23)	1:09.99 [9] (0:11.61)	0:58.38 [8] (0:11.66)	0:46.72 [8] (0:12.07)	0:34.65 [8] (0:11.22)	0:23.43 [6] (0:11.52)	0:11.91 [4] (0:11.91)
Average Speed [km/h]	43.8	62.1	61.4	60.2	64.2	62.6	60.5
Top Speed [km/h]	59.5	63.5	62.4	62.1	66.4	64.2	62.8
Avg. Dist. to Rail [m]	5.0	0.6	0.7	1.2	3.3	4.8	6.2
Avg. Stride Freq. [Hz]	2.1	2.4	2.4	2.3	2.4	2.4	2.3
Avg. Stride Length [m]	5.6	7.2	7.2	7.1	7.4	7.4	7.2



Report Created: Fri 8 March 2024 18:15 GMT+10

[] Ranking at each section and finish

-:--- No data available at this section

NA No data available



Page 7/17



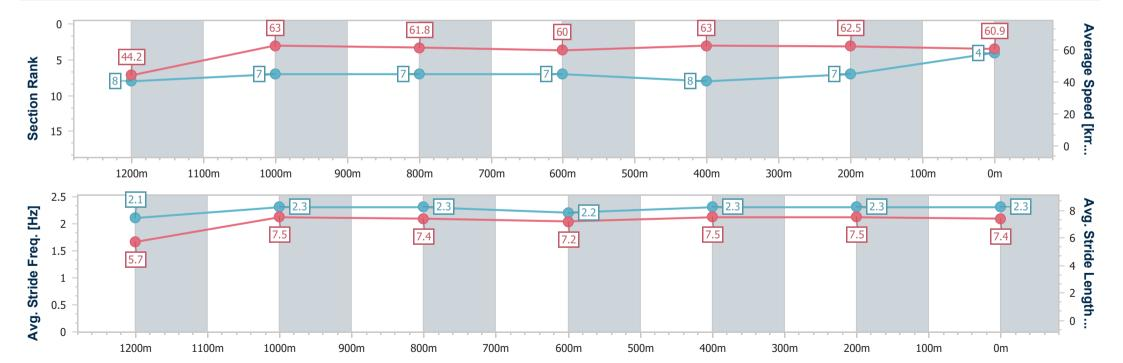
Horse/Jockey Name	Bold Rouge
Final Rank	4
Fastest Section Time (Section)	0:08.16 (Overall)
Top Speed [km/h] (Section)	64.7 (1200m)
Race State	Finished

Race 6: BROWN BROTHERS QTIS Maiden Handicap - 1300m

08 March 2024 - 16:43

Track Rating: Soft 5, Weather: Fine, Rail Position: +4.5m

Section	Overall	1200m	1000m	800m	600m	400m	200m
Section Times	1:18.33 [4] (0:08.16)	1:10.17 [8] (0:11.42)	0:58.75 [7] (0:11.71)	0:47.04 [7] (0:12.21)	0:34.83 [7] (0:11.45)	0:23.38 [8] (0:11.54)	0:11.84 [7] (0:11.84)
Average Speed [km/h]	44.2	63.0	61.8	60.0	63.0	62.5	60.9
Top Speed [km/h]	60.3	64.7	62.6	61.0	63.8	64.3	62.9
Avg. Dist. to Rail [m]	3.8	1.3	0.7	2.3	5.1	8.0	9.2
Avg. Stride Freq. [Hz]	2.1	2.3	2.3	2.2	2.3	2.3	2.3
Avg. Stride Length [m]	5.7	7.5	7.4	7.2	7.5	7.5	7.4



Report Created: Fri 8 March 2024 18:15 GMT+10

[] Ranking at each section and finish

-:--- No data available at this section

NA No data available





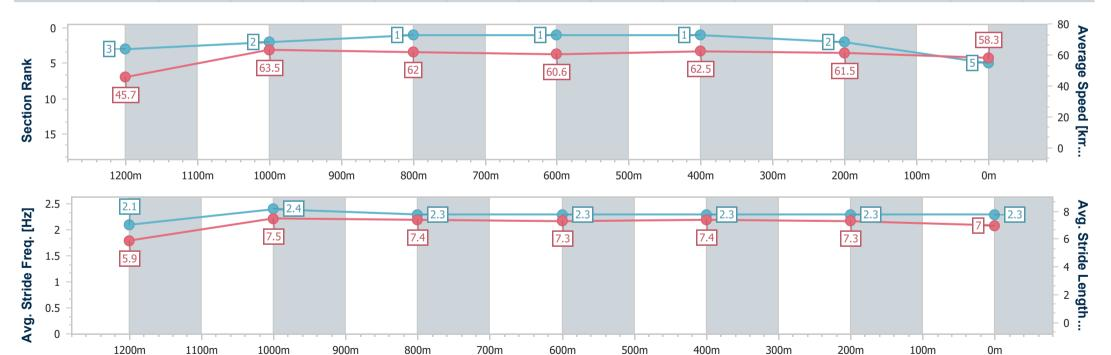
Horse/Jockey Name	Fresh Powder
Final Rank	5
Fastest Section Time (Section)	0:07.87 (Overall)
Top Speed [km/h] (Section)	66.0 (1200m)
Race State	Finished

Race 6: BROWN BROTHERS QTIS Maiden Handicap - 1300m

08 March 2024 - 16:43

Track Rating: Soft 5, Weather: Fine, Rail Position: +4.5m

Section	Overall	1200m	1000m	800m	600m	400m	200m
Section Times	1:18.45 [5] (0:07.87)	1:10.58 [3] (0:11.36)	0:59.22 [2] (0:11.52)	0:47.70 [1] (0:12.10)	0:35.60 [1] (0:11.57)	0:24.03 [1] (0:11.71)	0:12.32 [2] (0:12.32)
Average Speed [km/h]	45.7	63.5	62.0	60.6	62.5	61.5	58.3
Top Speed [km/h]	63.6	66.0	64.6	62.1	64.0	64.0	60.6
Avg. Dist. to Rail [m]	1.4	0.8	0.8	2.3	4.7	3.9	3.2
Avg. Stride Freq. [Hz]	2.1	2.4	2.3	2.3	2.3	2.3	2.3
Avg. Stride Length [m]	5.9	7.5	7.4	7.3	7.4	7.3	7.0



Report Created: Fri 8 March 2024 18:15 GMT+10

[] Ranking at each section and finish

-:--- No data available at this section

NA No data available



Page 9/17



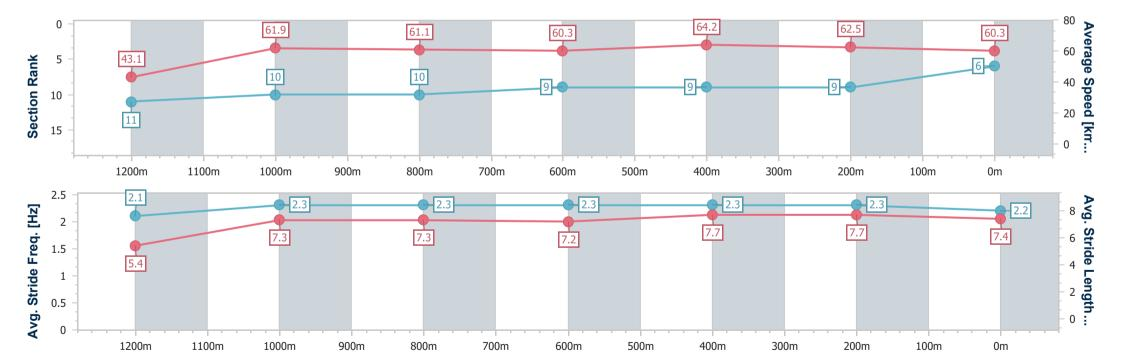
Horse/Jockey Name	Croagh Patrick
Final Rank	6
Fastest Section Time (Section)	0:08.38 (Overall)
Top Speed [km/h] (Section)	65.7 (600m)
Race State	Finished

Race 6: BROWN BROTHERS QTIS Maiden Handicap - 1300m

08 March 2024 - 16:43

Track Rating: Soft 5, Weather: Fine, Rail Position: +4.5m

Section	Overall	1200m	1000m	800m	600m	400m	200m
Section Times	1:18.49 [6] (0:08.38)	1:10.11 [11] (0:11.69)	0:58.42 [10] (0:11.67)	0:46.75 [10] (0:12.05)	0:34.70 [9] (0:11.24)	0:23.46 [9] (0:11.49)	0:11.97 [9] (0:11.97)
Average Speed [km/h]	43.1	61.9	61.1	60.3	64.2	62.5	60.3
Top Speed [km/h]	58.7	63.1	62.0	61.9	65.7	65.2	62.0
Avg. Dist. to Rail [m]	8.9	1.2	1.3	1.4	3.3	4.8	5.2
Avg. Stride Freq. [Hz]	2.1	2.3	2.3	2.3	2.3	2.3	2.2
Avg. Stride Length [m]	5.4	7.3	7.3	7.2	7.7	7.7	7.4



Report Created: Fri 8 March 2024 18:15 GMT+10

[] Ranking at each section and finish

-:--- No data available at this section

NA No data available



Page 10/17



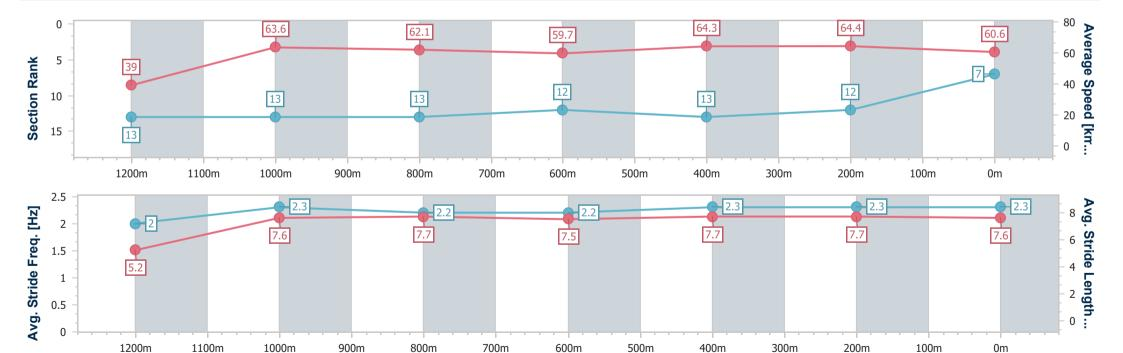
Horse/Jockey Name	Isle Eight
Final Rank	7
Fastest Section Time (Section)	0:09.24 (Overall)
Top Speed [km/h] (Section)	66.8 (600m)
Race State	Finished

Race 6: BROWN BROTHERS QTIS Maiden Handicap - 1300m

08 March 2024 - 16:43

Track Rating: Soft 5, Weather: Fine, Rail Position: +4.5m

Section	Overall	1200m	1000m	800m	600m	400m	200m
Section Times	1:18.58 [7] (0:09.24)	1:09.34 [13] (0:11.30)	0:58.04 [13] (0:11.59)	0:46.45 [13] (0:12.19)	0:34.26 [12] (0:11.21)	0:23.05 [13] (0:11.19)	0:11.86 [12] (0:11.86)
Average Speed [km/h]	39.0	63.6	62.1	59.7	64.3	64.4	60.6
Top Speed [km/h]	61.7	65.8	64.1	62.5	66.8	66.6	62.3
Avg. Dist. to Rail [m]	3.7	0.6	0.2	1.5	2.9	3.9	4.6
Avg. Stride Freq. [Hz]	2.0	2.3	2.2	2.2	2.3	2.3	2.3
Avg. Stride Length [m]	5.2	7.6	7.7	7.5	7.7	7.7	7.6



Report Created: Fri 8 March 2024 18:15 GMT+10

[] Ranking at each section and finish

-:--.- No data available at this section

No data available

NA

data processed by TRIPLESDATA

Page 11/17



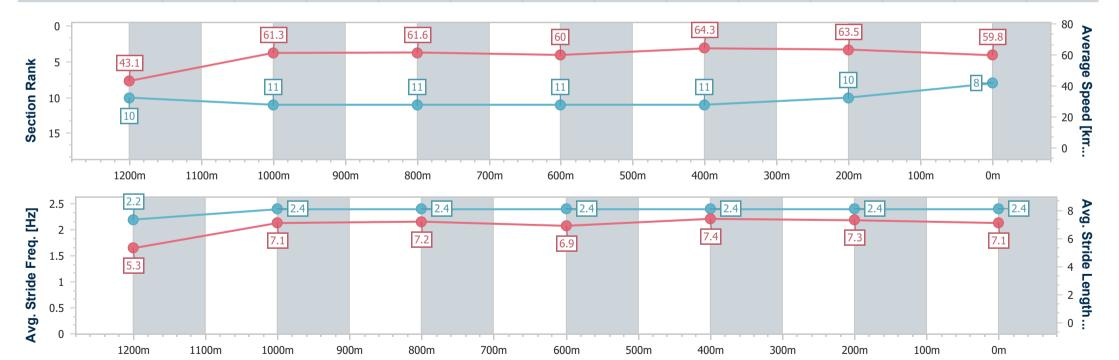
Horse/Jockey Name	Daunting Lady
Final Rank	8
Fastest Section Time (Section)	0:08.36 (Overall)
Top Speed [km/h] (Section)	66.6 (600m)
Race State	Finished

Race 6: BROWN BROTHERS QTIS Maiden Handicap - 1300m

08 March 2024 - 16:43

Track Rating: Soft 5, Weather: Fine, Rail Position: +4.5m

Section	Overall	1200m	1000m	800m	600m	400m	200m
Section Times	1:18.63 [8] (0:08.36)	1:10.27 [10] (0:11.82)	0:58.45 [11] (0:11.67)	0:46.78 [11] (0:12.18)	0:34.60 [11] (0:11.22)	0:23.38 [11] (0:11.35)	0:12.03 [10] (0:12.03)
Average Speed [km/h]	43.1	61.3	61.6	60.0	64.3	63.5	59.8
Top Speed [km/h]	57.4	62.7	62.8	62.7	66.6	66.2	62.2
Avg. Dist. to Rail [m]	11.4	2.1	0.5	2.0	4.6	8.5	9.3
Avg. Stride Freq. [Hz]	2.2	2.4	2.4	2.4	2.4	2.4	2.4
Avg. Stride Length [m]	5.3	7.1	7.2	6.9	7.4	7.3	7.1



Report Created: Fri 8 March 2024 18:15 GMT+10

[] Ranking at each section and finish

-:--- No data available at this section

NA No data available



Page 12/17



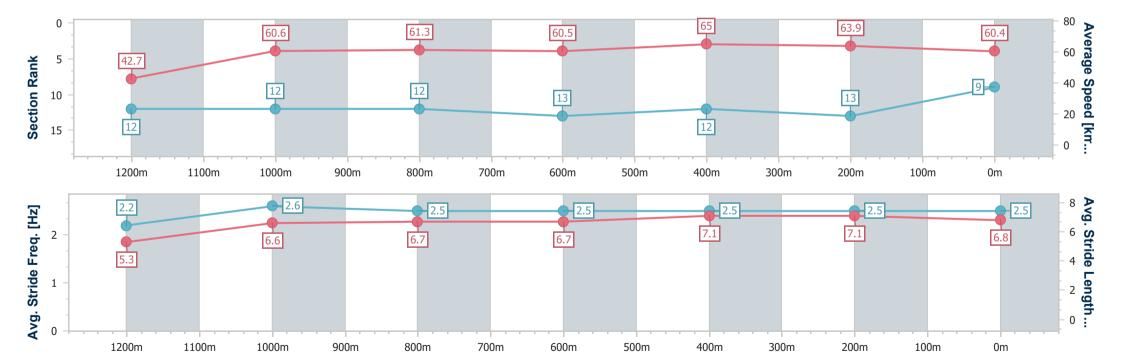
Horse/Jockey Name	Ready To Groove
Final Rank	9
Fastest Section Time (Section)	0:08.45 (Overall)
Top Speed [km/h] (Section)	66.7 (400m)
Race State	Finished

Race 6: BROWN BROTHERS QTIS Maiden Handicap - 1300m

08 March 2024 - 16:43

Track Rating: Soft 5, Weather: Fine, Rail Position: +4.5m

Se	ection	Overall	1200m	1000m	800m	600m	400m	200m	
Section	on Times	1:18.68 [9] (0:08.45)	1:10.23 [12] (0:11.90)	0:58.33 [12] (0:11.75)	0:46.58 [12] (0:12.30)	0:34.28 [13] (0:11.09)	0:23.19 [12] (0:11.27)	0:11.92 [13] (0:11.92)	
Average S	Speed [km/h]	42.7	60.6	61.3	60.5	65.0	63.9	60.4	
Top Spe	eed [km/h]	57.2	62.5	62.9	63.6	66.6	66.7	61.9	
Avg. Dist	t. to Rail [m]	7.3	1.1	0.9	4.2	2.5	3.0	3.4	
Avg. Strid	de Freq. [Hz]	2.2	2.6	2.5	2.5	2.5	2.5	2.5	
Avg. Stride	le Length [m]	5.3	6.6	6.7	6.7	7.1	7.1	6.8	



Report Created: Fri 8 March 2024 18:15 GMT+10

[] Ranking at each section and finish

-:--- No data available at this section

NA No data available



Page 13/17



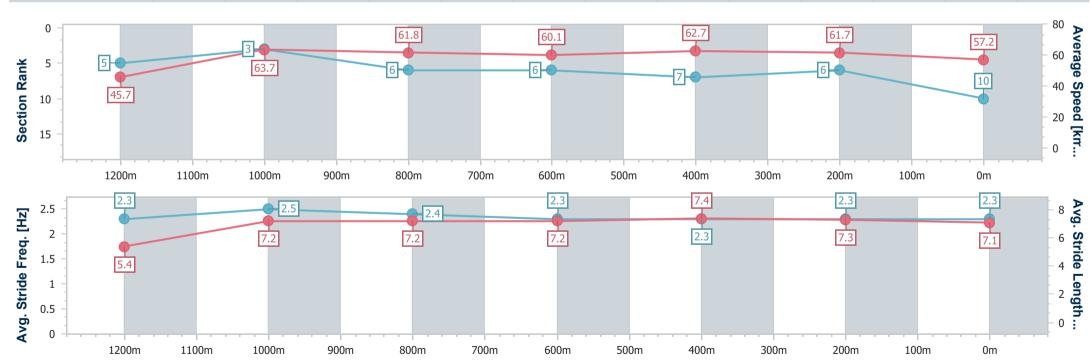
Horse/Jockey Name	Tour De Field
Final Rank	10
Fastest Section Time (Section)	0:07.89 (Overall)
Top Speed [km/h] (Section)	66.3 (1000m)
Race State	Finished

Race 6: BROWN BROTHERS QTIS Maiden Handicap - 1300m

08 March 2024 - 16:43

Track Rating: Soft 5, Weather: Fine, Rail Position: +4.5m

Section	Overall	1200m	1000m	800m	600m	400m	200m
Section Times	1:19.11 [10] (0:07.89)	1:11.22 [5] (0:11.39)	0:59.83 [3] (0:11.83)	0:48.00 [6] (0:12.22)	0:35.78 [6] (0:11.51)	0:24.27 [7] (0:11.65)	0:12.62 [6] (0:12.62)
Average Speed [km/h]	45.7	63.7	61.8	60.1	62.7	61.7	57.2
Top Speed [km/h]	61.4	65.3	66.3	62.4	64.8	64.1	59.6
Avg. Dist. to Rail [m]	10.6	5.4	2.9	2.7	4.8	7.3	7.7
Avg. Stride Freq. [Hz]	2.3	2.5	2.4	2.3	2.3	2.3	2.3
Avg. Stride Length [m]	5.4	7.2	7.2	7.2	7.4	7.3	7.1



Report Created: Fri 8 March 2024 18:15 GMT+10

[] Ranking at each section and finish

-:--- No data available at this section

NA No data available

Page 14/17



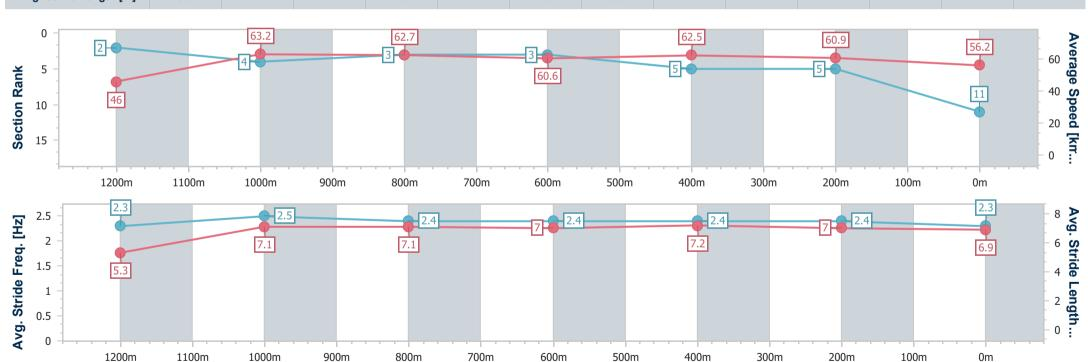
Horse/Jockey Name	Masonry Man
Final Rank	11
Fastest Section Time (Section)	0:07.85 (Overall)
Top Speed [km/h] (Section)	65.4 (1000m)
Race State	Finished

Race 6: BROWN BROTHERS QTIS Maiden Handicap - 1300m

08 March 2024 - 16:43

Track Rating: Soft 5, Weather: Fine, Rail Position: +4.5m

Section	Overall	1200m	1000m	800m	600m	400m	200m
Section Times	1:19.27 [11] (0:07.85)	1:11.42 [2] (0:11.44)	0:59.98 [4] (0:11.53)	0:48.45 [3] (0:12.24)	0:36.21 [3] (0:11.58)	0:24.63 [5] (0:11.81)	0:12.82 [5] (0:12.82)
Average Speed [km/h]	46.0	63.2	62.7	60.6	62.5	60.9	56.2
Top Speed [km/h]	62.0	64.5	65.4	61.9	63.7	63.5	59.6
Avg. Dist. to Rail [m]	7.2	3.2	0.9	3.8	5.8	7.0	7.7
Avg. Stride Freq. [Hz]	2.3	2.5	2.4	2.4	2.4	2.4	2.3
Avg. Stride Length [m]	5.3	7.1	7.1	7.0	7.2	7.0	6.9



Report Created: Fri 8 March 2024 18:15 GMT+10

Ranking at each section and finish []

No data available at this section -0----No data available NA



Page 15/17



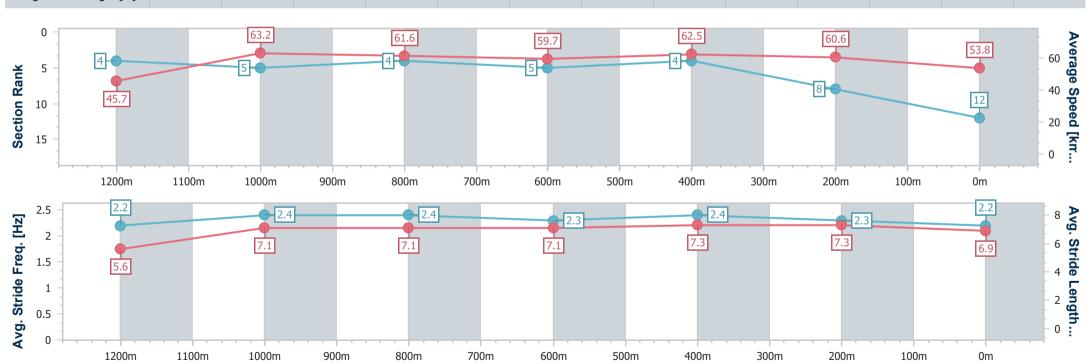
Horse/Jockey Name	Potestas
Final Rank	12
Fastest Section Time (Section)	0:07.88 (Overall)
Top Speed [km/h] (Section)	64.9 (1000m)
Race State	Finished

Race 6: BROWN BROTHERS QTIS Maiden Handicap - 1300m

08 March 2024 - 16:43

Track Rating: Soft 5, Weather: Fine, Rail Position: +4.5m

Section	Overall	1200m	1000m	800m	600m	400m	200m
Section Times	1:19.88 [12] (0:07.88)	1:12.00 [4] (0:11.44)	1:00.56 [5] (0:11.61)	0:48.95 [4] (0:12.17)	0:36.78 [5] (0:11.52)	0:25.26 [4] (0:11.88)	0:13.38 [8] (0:13.38)
Average Speed [km/h]	45.7	63.2	61.6	59.7	62.5	60.6	53.8
Top Speed [km/h]	62.3	64.1	64.9	61.0	63.8	63.1	58.3
Avg. Dist. to Rail [m]	4.2	1.1	1.0	1.5	3.1	4.0	4.8
Avg. Stride Freq. [Hz]	2.2	2.4	2.4	2.3	2.4	2.3	2.2
Avg. Stride Length [m]	5.6	7.1	7.1	7.1	7.3	7.3	6.9



Report Created: Fri 8 March 2024 18:15 GMT+10

[] Ranking at each section and finish

-:--- No data available at this section

NA No data available



Page 16/17



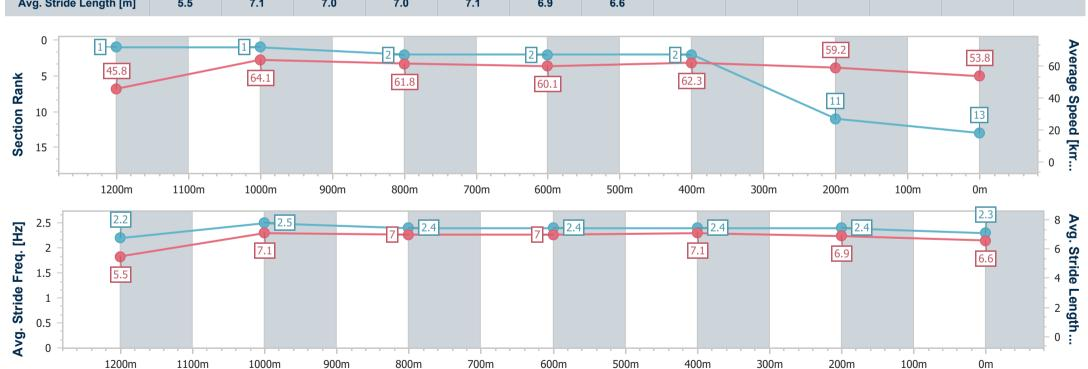
Horse/Jockey Name	Two Of Us
Final Rank	13
Fastest Section Time (Section)	0:07.85 (Overall)
Top Speed [km/h] (Section)	65.2 (1200m)
Race State	Finished

Race 6: BROWN BROTHERS QTIS Maiden Handicap - 1300m

08 March 2024 - 16:43

Track Rating: Soft 5, Weather: Fine, Rail Position: +4.5m

Section	Overall	1200m	1000m	800m	600m	400m	200m
Section Times	1:20.00 [13] (0:07.85)	1:12.15 [1] (0:11.21)	1:00.94 [1] (0:11.70)	0:49.24 [2] (0:12.13)	0:37.11 [2] (0:11.55)	0:25.56 [2] (0:12.19)	0:13.37 [11] (0:13.37)
Average Speed [km/h]	45.8	64.1	61.8	60.1	62.3	59.2	53.8
Top Speed [km/h]	62.0	65.2	63.3	61.4	62.7	61.4	57.0
Avg. Dist. to Rail [m]	1.6	0.8	0.8	2.0	1.0	0.6	0.8
Avg. Stride Freq. [Hz]	2.2	2.5	2.4	2.4	2.4	2.4	2.3
Avg. Stride Length [m]	5.5	7.1	7.0	7.0	7.1	6.9	6.6



Report Created: Fri 8 March 2024 18:15 GMT+10

[] Ranking at each section and finish

-:--- No data available at this section

NA No data available



Page 17/17

Race 7: ROCKY SIGHT AND SOUND BENCHMARK 65 Handicap - 1050m

08 March 2024 - 17:22

Track Rating: Soft 5, Weather: Fine, Rail Position: +4.5m

Section Field						Overall 1:00.42 (0:04.82)	1000m 0:55.60 (0:11.13)	800m 0:44.47 (0:11.22)	600m 0:33.25 (0:10.93)	400m 0:22.32 (0:10.95)	200m 0:11.37 (0:11.37)		Last 600m 0:33.25	
Rank	TAB	Horse/Jockey	Barrier	Top Speed [km/h]	Fastest Section							Margin		Distance Travelled [m]
1	1	THISLAND IS MYLAND	1	68.7	0:04.91	1:00.42 [1]	0:55.51 [4]	0:43.88 [6]	0:32.67 [5]	0:21.95 [6]	0:11.30 [2]	1:00.42	0:32.67	
		Justin Huxtable		400m	Overall	(0:04.91)	(0:11.63)	(0:11.21)	(0:10.72)	(0:10.65)	(0:11.30)			
2	6	BENCOOLEN	6	70.1	0:05.26	1:00.76 [2]	0:55.50 [9]	0:43.71 [9]	0:32.58 [9]	0:22.06 [8]	0:11.27 [9]	1.96L	0:32.58	+1
		Justin Stanley		400m	Overall	(0:05.26)	(0:11.79)	(0:11.13)	(0:10.52)	(0:10.79)	(0:11.27)			
3	10	BEST SONG	10	67.7	0:04.82	1:00.81 [3]	0:55.99 [1]	0:44.56 [3]	0:33.24 [3]	0:22.54 [3]	0:11.53 [4]	2.29L	0:33.24	-2
		Georgina Cartwright		600m	Overall	(0:04.82)	(0:11.43)	(0:11.32)	(0:10.70)	(0:11.01)	(0:11.53)			
4	4	RUBUNKAR	4	67.8	0:04.86	1:00.86 [4]	0:56.00 [3]	0:44.71 [2]	0:33.48 [2]	0:22.67 [2]	0:11.81 [1]	2.55L	0:33.48	+1
		Brooke Johnson		600m	Overall	(0:04.86)	(0:11.29)	(0:11.23)	(0:10.81)	(0:10.86)	(0:11.81)			
5	8	FIGHT IN THE DOG	8	69.0	0:05.15	1:00.92 [5]	0:55.77 [6]	0:44.38 [5]	0:33.12 [6]	0:22.47 [5]	0:11.55 [5]	2.9L	0:33.12	+7
		Tasha Chambers		600m	Overall	(0:05.15)	(0:11.39)	(0:11.26)	(0:10.65)	(0:10.92)	(0:11.55)			
6	9	MISHANI MYSTIQUE	9	69.4	0:05.24	1:01.16 [6]	0:55.92 [7]	0:44.34 [8]	0:32.99 [8]	0:22.44 [9]	0:11.69 [7]	4.34L	0:32.99	+4
		Adam Sewell		400m	Overall	(0:05.24)	(0:11.58)	(0:11.35)	(0:10.55)	(0:10.75)	(0:11.69)			
7	5	SANTORINI SUMMER	5	69.5	0:05.25	1:01.56 [7]	0:56.31 [8]	0:44.81 [7]	0:33.69 [7]	0:23.06 [7]	0:12.28 [3]	6.67L	0:33.69	+4
		Adrian Layt		600m	Overall	(0:05.25)	(0:11.50)	(0:11.12)	(0:10.63)	(0:10.78)	(0:12.28)			
8	7	DRAGON'S SNIP	7	68.4	0:04.93	1:01.87 [8]	0:56.94 [5]	0:45.50 [4]	0:34.21 [4]	0:23.49 [4]	0:12.44 [6]	8.48L	0:34.21	+7
		Ryan Wiggins		600m	Overall	(0:04.93)	(0:11.44)	(0:11.29)	(0:10.72)	(0:11.05)	(0:12.44)			
9	3	FAY FAYE	3	67.1	0:04.83	1:02.85 [9]	0:58.02 [2]	0:46.90 [1]	0:35.68 [1]	0:24.75 [1]	0:13.37 [8]	14.28L	0:35.68	+1
		Yvette Lewis		600m	Overall	(0:04.83)	(0:11.12)	(0:11.22)	(0:10.93)	(0:11.38)	(0:13.37)			

Scratched: Track Tale (#2)

Report Created: Fri 8 March 2024 18:18 GMT+10 (Note: Timing is based on position data)

[] Ranking at each section and finish-:--- No data available at this sectionNo data available

SCN Saddle cloth number
DNF Did not finish
DNT Did not track



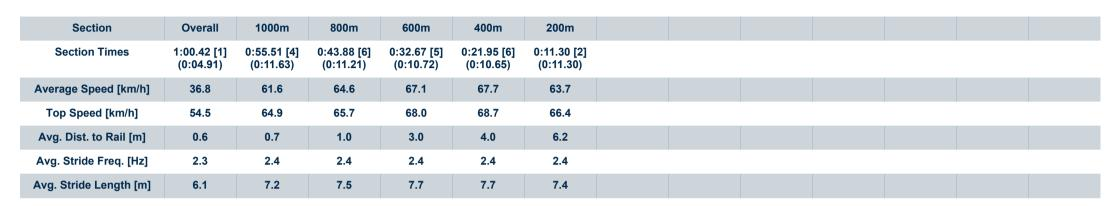


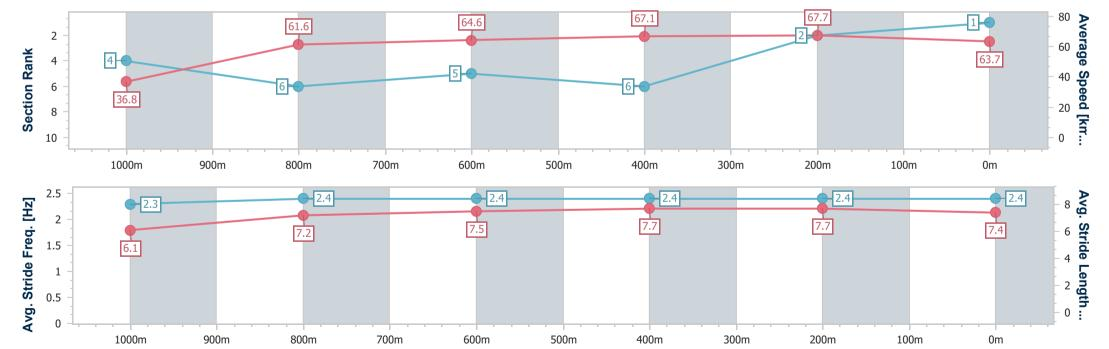
Horse/Jockey Name	Thisland Is Myland
Final Rank	1
Fastest Section Time (Section)	0:04.91 (Overall)
Top Speed [km/h] (Section)	68.7 (400m)
Race State	Finished

Race 7: ROCKY SIGHT AND SOUND BENCHMARK 65 Handicap - 1050m

08 March 2024 - 17:22

Track Rating: Soft 5, Weather: Fine, Rail Position: +4.5m





Report Created: Fri 8 March 2024 18:18 GMT+10

[] Ranking at each section and finish

-:--- No data available at this section

NA No data available



Page 2/10



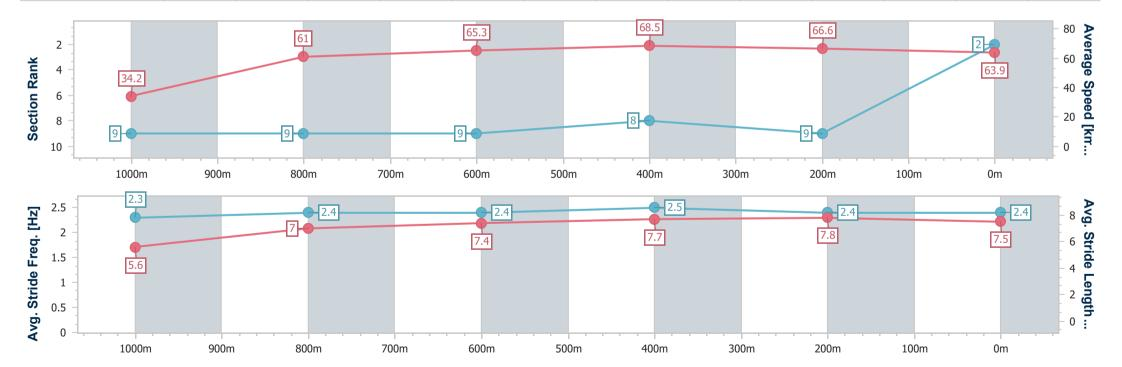
Horse/Jockey Name	Bencoolen
Final Rank	2
Fastest Section Time (Section)	0:05.26 (Overall)
Top Speed [km/h] (Section)	70.1 (400m)
Race State	Finished

Race 7: ROCKY SIGHT AND SOUND BENCHMARK 65 Handicap - 1050m

08 March 2024 - 17:22

Track Rating: Soft 5, Weather: Fine, Rail Position: +4.5m

Section	Overall	1000m	800m	600m	400m	200m
Section Times	1:00.76 [2] (0:05.26)	0:55.50 [9] (0:11.79)	0:43.71 [9] (0:11.13)	0:32.58 [9] (0:10.52)	0:22.06 [8] (0:10.79)	0:11.27 [9] (0:11.27)
Average Speed [km/h]	34.2	61.0	65.3	68.5	66.6	63.9
Top Speed [km/h]	52.1	65.0	67.5	69.9	70.1	66.1
Avg. Dist. to Rail [m]	6.5	1.1	1.0	1.6	1.4	1.7
Avg. Stride Freq. [Hz]	2.3	2.4	2.4	2.5	2.4	2.4
Avg. Stride Length [m]	5.6	7.0	7.4	7.7	7.8	7.5



Report Created: Fri 8 March 2024 18:18 GMT+10

[] Ranking at each section and finish

-:--- No data available at this section

NA No data available



Page 3/10

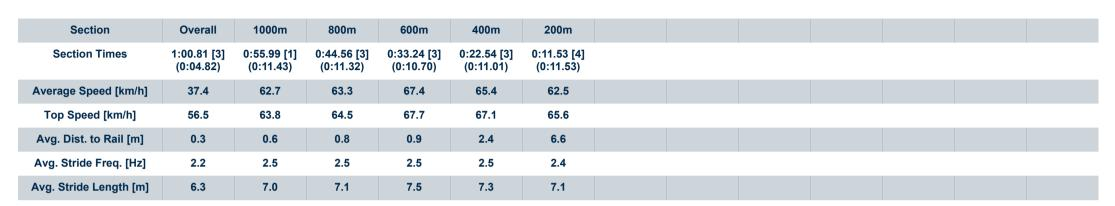


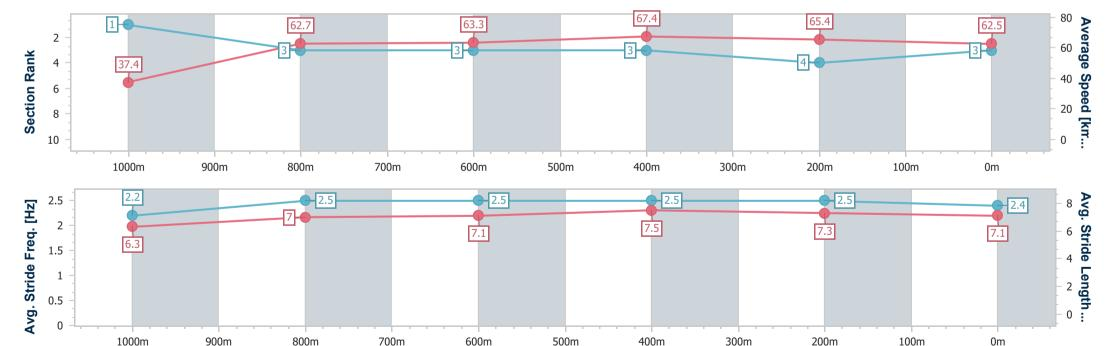
Horse/Jockey Name	Best Song
Final Rank	3
Fastest Section Time (Section)	0:04.82 (Overall)
Top Speed [km/h] (Section)	67.7 (600m)
Race State	Finished

Race 7: ROCKY SIGHT AND SOUND BENCHMARK 65 Handicap - 1050m

08 March 2024 - 17:22

Track Rating: Soft 5, Weather: Fine, Rail Position: +4.5m





Report Created: Fri 8 March 2024 18:18 GMT+10

[] Ranking at each section and finish

-:--- No data available at this section

NA No data available



Page 4/10



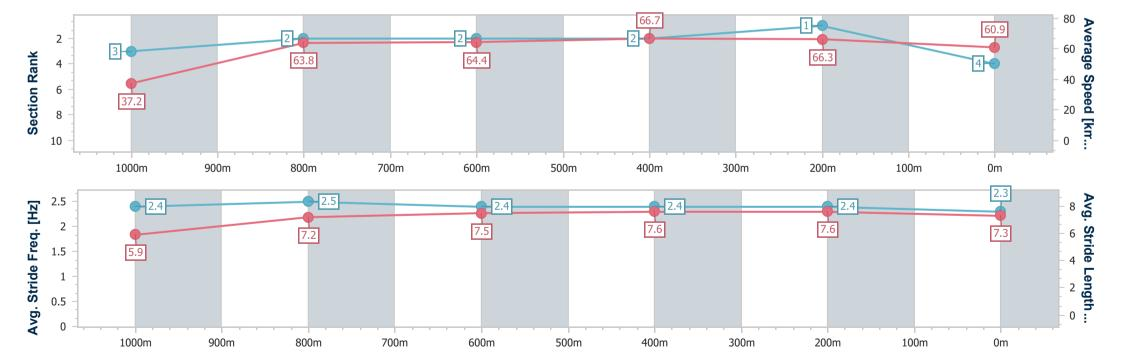
Horse/Jockey Name	Rubunkar
Final Rank	4
Fastest Section Time (Section)	0:04.86 (Overall)
Top Speed [km/h] (Section)	67.8 (600m)
Race State	Finished

Race 7: ROCKY SIGHT AND SOUND BENCHMARK 65 Handicap - 1050m

08 March 2024 - 17:22

Track Rating: Soft 5, Weather: Fine, Rail Position: +4.5m

Section	Overall	1000m	800m	600m	400m	200m
Section Times	1:00.86 [4] (0:04.86)	0:56.00 [3] (0:11.29)	0:44.71 [2] (0:11.23)	0:33.48 [2] (0:10.81)	0:22.67 [2] (0:10.86)	0:11.81 [1] (0:11.81)
Average Speed [km/h]	37.2	63.8	64.4	66.7	66.3	60.9
Top Speed [km/h]	57.2	65.9	65.5	67.8	67.7	64.7
Avg. Dist. to Rail [m]	1.0	0.3	0.8	1.3	1.0	1.1
Avg. Stride Freq. [Hz]	2.4	2.5	2.4	2.4	2.4	2.3
Avg. Stride Length [m]	5.9	7.2	7.5	7.6	7.6	7.3



Report Created: Fri 8 March 2024 18:18 GMT+10

[] Ranking at each section and finish

-:--- No data available at this section

NA No data available



Page 5/10

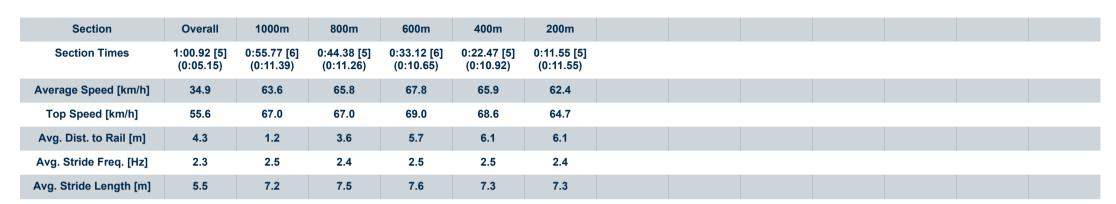


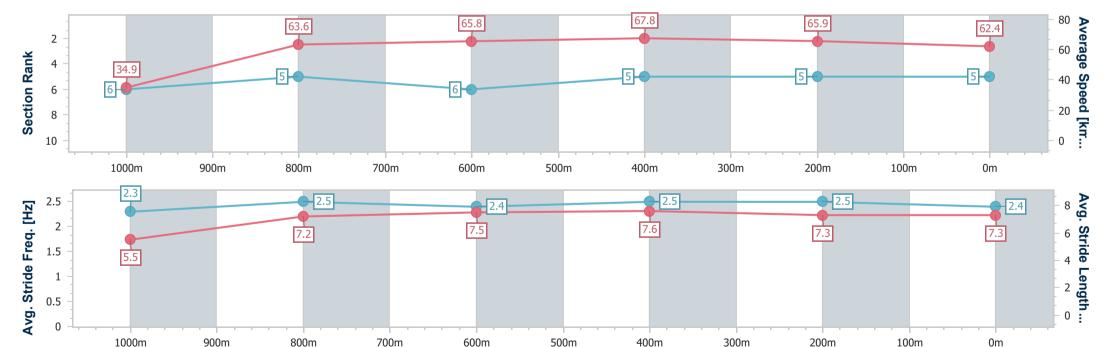
Horse/Jockey Name	Fight In The Dog
Final Rank	5
Fastest Section Time (Section)	0:05.15 (Overall)
Top Speed [km/h] (Section)	69.0 (600m)
Race State	Finished

Race 7: ROCKY SIGHT AND SOUND BENCHMARK 65 Handicap - 1050m

08 March 2024 - 17:22

Track Rating: Soft 5, Weather: Fine, Rail Position: +4.5m





Report Created: Fri 8 March 2024 18:18 GMT+10

[] Ranking at each section and finish

-:--- No data available at this section

NA No data available



Page 6/10



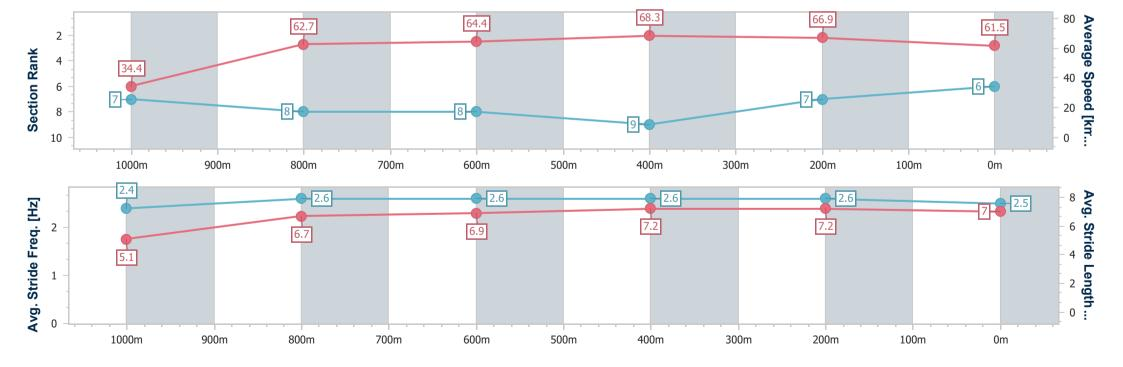
Horse/Jockey Name	Mishani Mystique
Final Rank	6
Fastest Section Time (Section)	0:05.24 (Overall)
Top Speed [km/h] (Section)	69.4 (400m)
Race State	Finished

Race 7: ROCKY SIGHT AND SOUND BENCHMARK 65 Handicap - 1050m

08 March 2024 - 17:22

Track Rating: Soft 5, Weather: Fine, Rail Position: +4.5m

Section	Overall	1000m	800m	600m	400m	200m
Section Times	1:01.16 [6] (0:05.24)	0:55.92 [7] (0:11.58)	0:44.34 [8] (0:11.35)	0:32.99 [8] (0:10.55)	0:22.44 [9] (0:10.75)	0:11.69 [7] (0:11.69)
Average Speed [km/h]	34.4	62.7	64.4	68.3	66.9	61.5
Top Speed [km/h]	55.6	66.2	66.2	69.3	69.4	64.3
Avg. Dist. to Rail [m]	5.9	2.0	1.8	2.7	5.6	8.4
Avg. Stride Freq. [Hz]	2.4	2.6	2.6	2.6	2.6	2.5
Avg. Stride Length [m]	5.1	6.7	6.9	7.2	7.2	7.0



Report Created: Fri 8 March 2024 18:18 GMT+10

[] Ranking at each section and finish

-:--- No data available at this section

NA No data available



Page 7/10



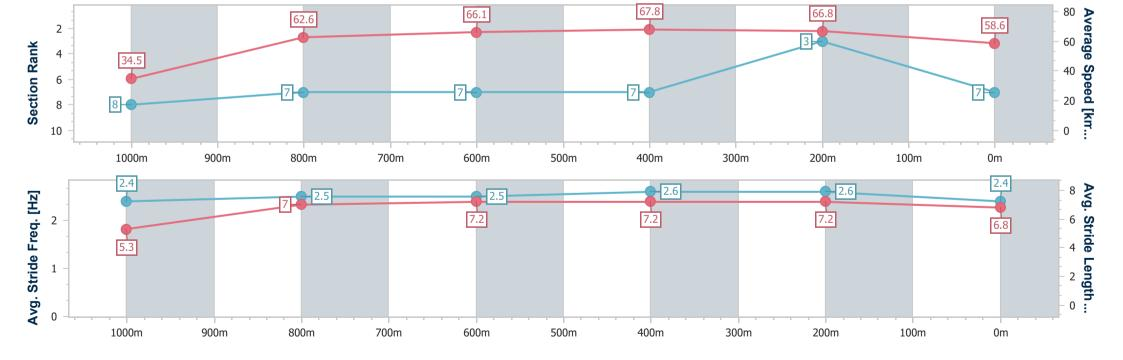
Horse/Jockey Name	Santorini Summer
Final Rank	7
Fastest Section Time (Section)	0:05.25 (Overall)
Top Speed [km/h] (Section)	69.5 (600m)
Race State	Finished

Race 7: ROCKY SIGHT AND SOUND BENCHMARK 65 Handicap - 1050m

08 March 2024 - 17:22

Track Rating: Soft 5, Weather: Fine, Rail Position: +4.5m

Section	Overall	1000m	800m	600m	400m	200m
Section Times	1:01.56 [7] (0:05.25)	0:56.31 [8] (0:11.50)	0:44.81 [7] (0:11.12)	0:33.69 [7] (0:10.63)	0:23.06 [7] (0:10.78)	0:12.28 [3] (0:12.28)
Average Speed [km/h]	34.5	62.6	66.1	67.8	66.8	58.6
Top Speed [km/h]	56.6	66.3	67.4	69.5	69.3	64.8
Avg. Dist. to Rail [m]	1.8	0.7	2.7	4.3	3.8	5.9
Avg. Stride Freq. [Hz]	2.4	2.5	2.5	2.6	2.6	2.4
Avg. Stride Length [m]	5.3	7.0	7.2	7.2	7.2	6.8



Report Created: Fri 8 March 2024 18:18 GMT+10

[] Ranking at each section and finish

-:--- No data available at this section

NA No data available

Page 8/10



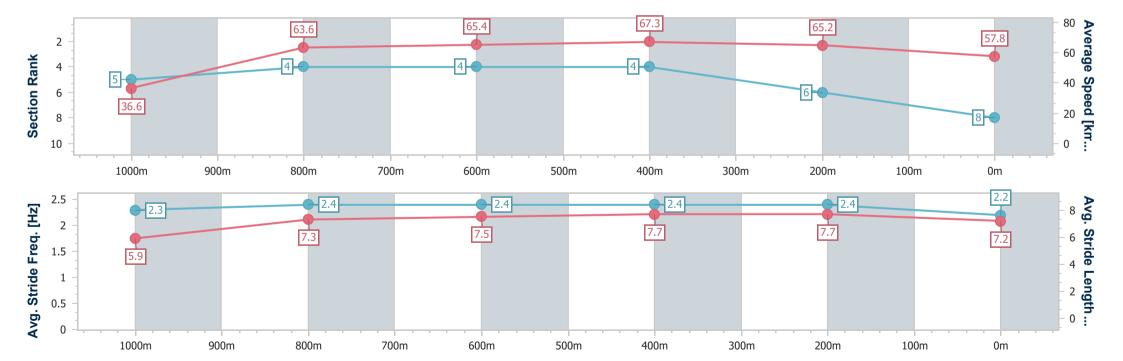
Horse/Jockey Name	Dragon's Snip
Final Rank	8
Fastest Section Time (Section)	0:04.93 (Overall)
Top Speed [km/h] (Section)	68.4 (600m)
Race State	Finished

Race 7: ROCKY SIGHT AND SOUND BENCHMARK 65 Handicap - 1050m

08 March 2024 - 17:22

Track Rating: Soft 5, Weather: Fine, Rail Position: +4.5m

Section	Overall	1000m	800m	600m	400m	200m
Occuon	Overall	1000111	000111	000111	400111	200111
Section Times	1:01.87 [8] (0:04.93)	0:56.94 [5] (0:11.44)	0:45.50 [4] (0:11.29)	0:34.21 [4] (0:10.72)	0:23.49 [4] (0:11.05)	0:12.44 [6] (0:12.44)
Average Speed [km/h]	36.6	63.6	65.4	67.3	65.2	57.8
Top Speed [km/h]	58.1	68.0	67.7	68.4	68.2	62.3
Avg. Dist. to Rail [m]	4.0	1.9	3.2	6.0	6.1	7.7
Avg. Stride Freq. [Hz]	2.3	2.4	2.4	2.4	2.4	2.2
Avg. Stride Length [m]	5.9	7.3	7.5	7.7	7.7	7.2



Report Created: Fri 8 March 2024 18:18 GMT+10

[] Ranking at each section and finish

-:--- No data available at this section

NA No data available



Page 9/10



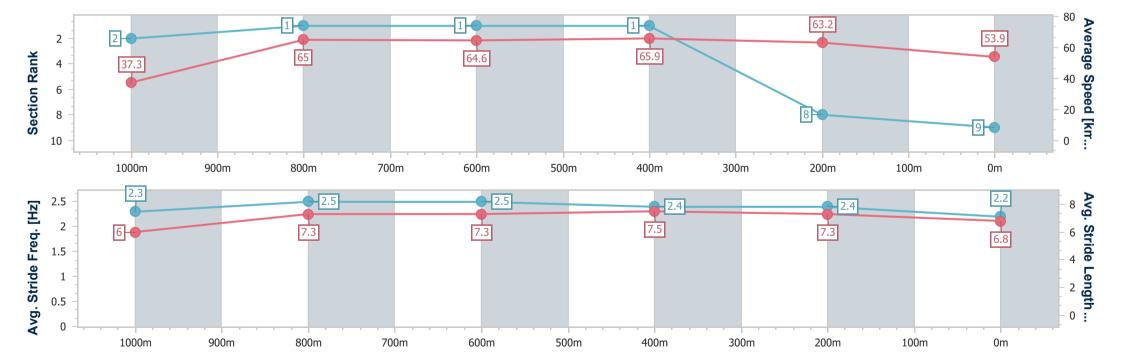
Horse/Jockey Name	Fay Faye
Final Rank	9
Fastest Section Time (Section)	0:04.83 (Overall)
Top Speed [km/h] (Section)	67.1 (600m)
Race State	Finished

Race 7: ROCKY SIGHT AND SOUND BENCHMARK 65 Handicap - 1050m

08 March 2024 - 17:22

Track Rating: Soft 5, Weather: Fine, Rail Position: +4.5m

04	0	4000	000	000	400	000
Section	Overall	1000m	800m	600m	400m	200m
Section Times	1:02.85 [9] (0:04.83)	0:58.02 [2] (0:11.12)	0:46.90 [1] (0:11.22)	0:35.68 [1] (0:10.93)	0:24.75 [1] (0:11.38)	0:13.37 [8] (0:13.37)
Average Speed [km/h]	37.3	65.0	64.6	65.9	63.2	53.9
Top Speed [km/h]	58.2	66.8	65.6	67.1	66.6	59.9
Avg. Dist. to Rail [m]	5.2	1.5	0.9	2.2	2.3	3.4
Avg. Stride Freq. [Hz]	2.3	2.5	2.5	2.4	2.4	2.2
Avg. Stride Length [m]	6.0	7.3	7.3	7.5	7.3	6.8



Report Created: Fri 8 March 2024 18:18 GMT+10

[] Ranking at each section and finish

-:--- No data available at this section

NA No data available



Page 10/10