

Race 1: CELEBRATING WOMEN IN RACING Maiden Plate - 2200m



09 March 2024 - 11:11

Track Rating: Soft 5, Weather: Fine, Rail Position: +10m

Section Field		s				Overall 2:20.76 (0:15.56)	2000m 2:05.20 (0:11.43)	1800m 1:53.77 (0:12.27)	1600m 1:41.50 (0:13.19)	1400m 1:28.31 (0:13.37)	1200m 1:14.94 (0:13.25)	1000m 1:01.69 (0:12.90)	Last 600m 0:36.47	
Rank	TAB	B Horse/Jockey	Barrier	Top Speed [km/h]	Fastest Section									Distance Travelled [m]
1	4	GIDDY GAN'S JOY	4	66.5	0:11.63	2:20.76 [1]	2:04.78 [7]	1:53.15 [7]	1:40.67 [7]	1:27.29 [7]	1:14.00 [7]	1:00.84 [7]	0:35.84	
		Jason Taylor		Overall	2000m	(0:15.98)	(0:11.63)	(0:12.48)	(0:13.38)	(0:13.29)	(0:13.16)	(0:12.93)		
2	5	LADY DEANNE	5	66.6	0:11.29	2:21.10 [2]	2:05.21 [4]	1:53.92 [2]	1:41.50 [4]	1:28.22 [4]	1:14.91 [3]	1:01.59 [4]	0:36.65	+5
		Adin Thompson		2000m	2000m	(0:15.89)	(0:11.29)	(0:12.42)	(0:13.28)	(0:13.31)	(0:13.32)	(0:12.86)		
3	8	TAVIESLASS	8	63.5	0:11.68	2:22.61 [3]	2:06.90 [3]	1:55.22 [5]	1:42.79 [5]	1:29.43 [6]	1:16.11 [6]	1:02.85 [6]	0:37.91	+3
		Alisha Donald		Overall	2000m	(0:15.71)	(0:11.68)	(0:12.43)	(0:13.36)	(0:13.32)	(0:13.26)	(0:12.86)		
4	1	ADESSO	1	63.2	0:11.53	2:22.85 [4]	2:07.16 [2]	1:55.63 [4]	1:43.29 [3]	1:30.05 [3]	1:16.64 [4]	1:03.45 [3]	0:38.29	-5
		Nozi Tomizawa		2000m	2000m	(0:15.69)	(0:11.53)	(0:12.34)	(0:13.24)	(0:13.41)	(0:13.19)	(0:12.86)		
5	3	WEWON	3	65.3	0:11.43	2:22.97 [5]	2:07.41 [1]	1:55.98 [1]	1:43.64 [2]	1:30.42 [2]	1:17.05 [2]	1:03.81 [2]	0:38.63	+3
		Micheal Hellyer		Overall	2000m	(0:15.56)	(0:11.43)	(0:12.34)	(0:13.22)	(0:13.37)	(0:13.24)	(0:12.84)		
6	2	VAIN LUKE	2	62.8	0:11.84	2:23.29 [6]	2:06.73 [8]	1:54.89 [8]	1:42.32 [8]	1:29.24 [8]	1:15.95 [8]	1:02.64 [8]	0:38.26	+4
		Noel Callow		800m	2000m	(0:16.56)	(0:11.84)	(0:12.57)	(0:13.08)	(0:13.29)	(0:13.31)	(0:12.46)		
7	7	SISTINE CHAPEL	7	65.8	0:11.30	2:23.33 [7]	2:07.43 [5]	1:56.13 [3]	1:44.07 [1]	1:30.88 [1]	1:17.51 [1]	1:04.26 [1]	0:39.04	-8
		Jai Williams		2000m	2000m	(0:15.90)	(0:11.30)	(0:12.06)	(0:13.19)	(0:13.37)	(0:13.25)	(0:12.90)		
8	6	SHEEZABENFICA	6	62.8	0:11.57	2:24.31 [8]	2:08.40 [6]	1:56.83 [6]	1:44.48 [6]	1:31.15 [5]	1:17.83 [5]	1:04.67 [5]	0:39.61	-8
		Scott Galloway		2000m	2000m	(0:15.91)	(0:11.57)	(0:12.35)	(0:13.33)	(0:13.32)	(0:13.16)	(0:12.96)		

Report Created: Sat 9 March 2024 11:35 GMT+10 (Note: Timing is based on position data)

[] Ranking at each section and finish:---- No data available at this sectionNo data available

SCN Saddle cloth number
DNF Did not finish
DNT Did not track





Race 1: CELEBRATING WOMEN IN RACING Maiden Plate - 2200m



09 March 2024 - 11:11

Track Rating: Soft 5, Weather: Fine, Rail Position: +10m

Section Field		s				800m 0:48.79 (0:12.32)	600m 0:36.47 (0:12.15)	400m 0:24.32 (0:12.33)	200m 0:11.99 (0:11.99)		Last 600m 0:36.47	
Rank	TAE	3 Horse/Jockey	Barrier	Top Speed [km/h]	Fastest Section					Margin		Distance Travelled [m]
1	4	GIDDY GAN'S JOY	4	66.5	0:11.63	0:47.91 [7]	0:35.84 [7]	0:23.89 [7]	0:11.92 [2]	2:20.76	0:35.84	
		Jason Taylor		Overall	2000m	(0:12.07)	(0:11.95)	(0:11.97)	(0:11.92)			
2	5	LADY DEANNE	5	66.6	0:11.29	0:48.73 [4]	0:36.65 [3]	0:24.66 [1]	0:12.33 [1]	0.34L	0:36.65	+5
		Adin Thompson		2000m	2000m	(0:12.08)	(0:11.99)	(0:12.33)	(0:12.33)			
3	8	TAVIESLASS	8	63.5	0:11.68	0:49.99 [6]	0:37.91 [5]	0:25.83 [5]	0:13.42 [3]	1.51L	0:37.91	+3
		Alisha Donald		Overall	2000m	(0:12.08)	(0:12.08)	(0:12.41)	(0:13.42)			
4	1	ADESSO	1	63.2	0:11.53	0:50.59 [3]	0:38.29 [4]	0:26.09 [4]	0:13.34 [6]	0.24L	0:38.29	-5
		Nozi Tomizawa		2000m	2000m	(0:12.30)	(0:12.20)	(0:12.75)	(0:13.34)			
5	3	WEWON	3	65.3	0:11.43	0:50.97 [2]	0:38.63 [2]	0:26.48 [2]	0:13.66 [4]	0.12L	0:38.63	+3
		Micheal Hellyer		Overall	2000m	(0:12.34)	(0:12.15)	(0:12.82)	(0:13.66)			
6	2	VAIN LUKE	2	62.8	0:11.84	0:50.18 [8]	0:38.26 [8]	0:26.31 [8]	0:13.64 [7]	0.32L	0:38.26	+4
		Noel Callow		800m	2000m	(0:11.92)	(0:11.95)	(0:12.67)	(0:13.64)			
7	7	SISTINE CHAPEL	7	65.8	0:11.30	0:51.36 [1]	0:39.04 [1]	0:26.81 [3]	0:13.83 [5]	0.04L	0:39.04	-8
		Jai Williams		2000m	2000m	(0:12.32)	(0:12.23)	(0:12.98)	(0:13.83)			
8	6	SHEEZABENFICA	6	62.8	0:11.57	0:51.71 [5]	0:39.61 [6]	0:27.49 [6]	0:14.52 [8]	0.98L	0:39.61	-8
		Scott Galloway		2000m	2000m	(0:12.10)	(0:12.12)	(0:12.97)	(0:14.52)			

Report Created: Sat 9 March 2024 11:35 GMT+10 (Note: Timing is based on position data)

[] Ranking at each section and finish:---- No data available at this sectionNA No data available

SCN Saddle cloth number
DNF Did not finish
DNT Did not track





Horse/Jockey Name Giddy Gan's Joy Final Rank 1 Fastest Section Time (Section) Top Speed [km/h] (Section) Race State Giddy Gan's Joy 0:11.63 (2000m) Finished



Ipswich QLD Professional

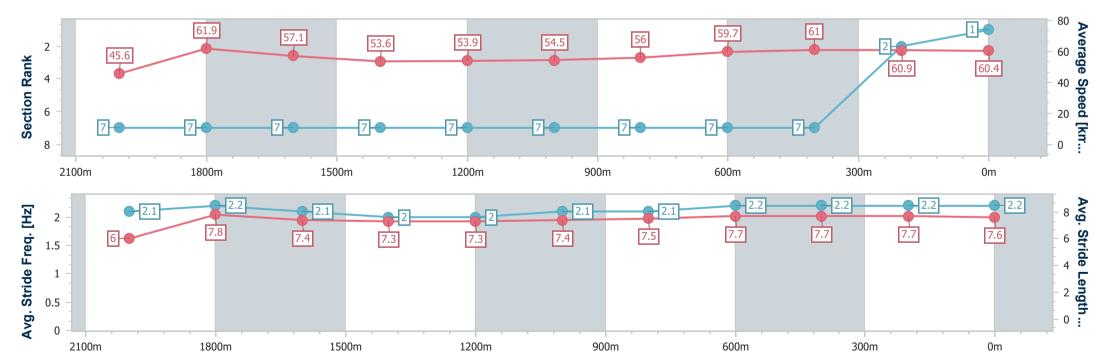
Race 1: CELEBRATING WOMEN IN RACING Maiden Plate - 2200m



09 March 2024 - 11:11

Track Rating: Soft 5, Weather: Fine, Rail Position: +10m

Section	Overall	2000m	1800m	1600m	1400m	1200m	1000m	800m	600m	400m	200m	
Section Times	2:20.76 [1] (0:15.98)	2:04.78 [7] (0:11.63)	1:53.15 [7] (0:12.48)	1:40.67 [7] (0:13.38)	1:27.29 [7] (0:13.29)	1:14.00 [7] (0:13.16)	1:00.84 [7] (0:12.93)	0:47.91 [7] (0:12.07)	0:35.84 [7] (0:11.95)	0:23.89 [7] (0:11.97)	0:11.92 [2] (0:11.92)	
Average Speed [km/h]	45.6	61.9	57.1	53.6	53.9	54.5	56.0	59.7	61.0	60.9	60.4	
Top Speed [km/h]	66.5	62.5	61.1	55.0	55.3	56.1	57.6	61.1	61.9	61.2	61.2	
Avg. Dist. to Rail [m]	11.7	1.2	1.3	1.7	1.4	0.4	0.9	1.2	2.5	2.9	2.4	
Avg. Stride Freq. [Hz]	2.1	2.2	2.1	2.0	2.0	2.1	2.1	2.2	2.2	2.2	2.2	
Avg. Stride Length [m]	6.0	7.8	7.4	7.3	7.3	7.4	7.5	7.7	7.7	7.7	7.6	



Report Created: Sat 9 March 2024 11:35 GMT+10

[] Ranking at each section and finish

-:--- No data available at this section

NA No data available



Page 3/10



Horse/Jockey Name Final Rank 2 Fastest Section Time (Section) Top Speed [km/h] (Section) Race State Lady Deanne 2 0:11.29 (2000m) Finished



Ipswich QLD Professional

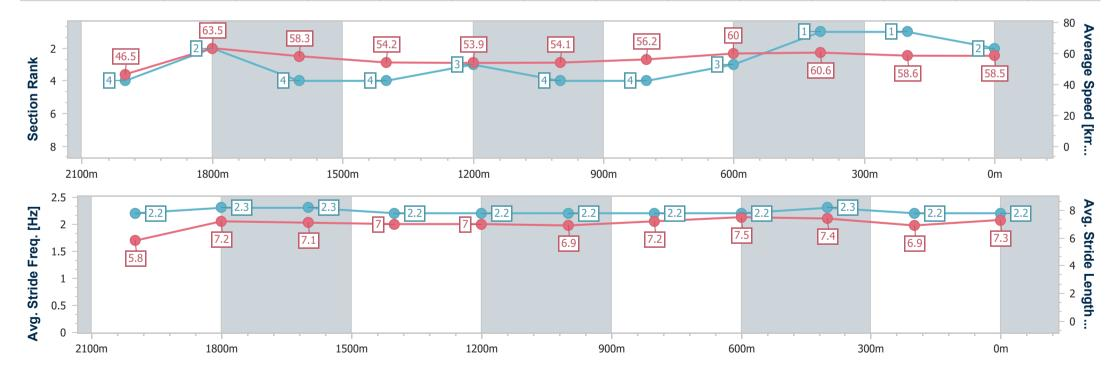
Race 1: CELEBRATING WOMEN IN RACING Maiden Plate - 2200m



09 March 2024 - 11:11

Track Rating: Soft 5, Weather: Fine, Rail Position: +10m

Section	Overall	2000m	1800m	1600m	1400m	1200m	1000m	800m	600m	400m	200m	
Section Times	2:21.10 [2] (0:15.89)	2:05.21 [4] (0:11.29)	1:53.92 [2] (0:12.42)	1:41.50 [4] (0:13.28)	1:28.22 [4] (0:13.31)	1:14.91 [3] (0:13.32)	1:01.59 [4] (0:12.86)	0:48.73 [4] (0:12.08)	0:36.65 [3] (0:11.99)	0:24.66 [1] (0:12.33)	0:12.33 [1] (0:12.33)	
Average Speed [km/h]	46.5	63.5	58.3	54.2	53.9	54.1	56.2	60.0	60.6	58.6	58.5	
Top Speed [km/h]	62.7	66.6	61.6	56.0	54.6	55.3	58.6	60.9	61.3	60.0	59.0	
Avg. Dist. to Rail [m]	12.1	1.1	0.8	1.2	0.8	0.6	1.6	1.4	1.5	1.1	0.5	
Avg. Stride Freq. [Hz]	2.2	2.3	2.3	2.2	2.2	2.2	2.2	2.2	2.3	2.2	2.2	
Avg. Stride Length [m]	5.8	7.2	7.1	7.0	7.0	6.9	7.2	7.5	7.4	6.9	7.3	



Report Created: Sat 9 March 2024 11:35 GMT+10

[] Ranking at each section and finish

-:--- No data available at this section

NA No data available



Page 4/10



Horse/Jockey Name Tavieslass Final Rank 3 Fastest Section Time (Section) 0:11.68 (2000m) Top Speed [km/h] (Section) 63.5 (Overall) Race State Finished



Ipswich QLD Professional

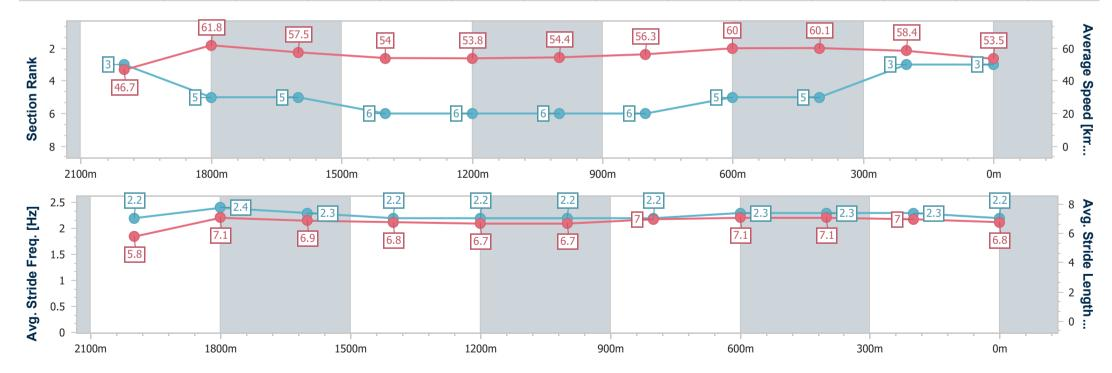
Race 1: CELEBRATING WOMEN IN RACING Maiden Plate - 2200m



09 March 2024 - 11:11

Track Rating: Soft 5, Weather: Fine, Rail Position: +10m

Section	Overall	2000m	1800m	1600m	1400m	1200m	1000m	800m	600m	400m	200m	
Section Times	2:22.61 [3] (0:15.71)	2:06.90 [3] (0:11.68)	1:55.22 [5] (0:12.43)	1:42.79 [5] (0:13.36)	1:29.43 [6] (0:13.32)	1:16.11 [6] (0:13.26)	1:02.85 [6] (0:12.86)	0:49.99 [6] (0:12.08)	0:37.91 [5] (0:12.08)	0:25.83 [5] (0:12.41)	0:13.42 [3] (0:13.42)	
Average Speed [km/h]	46.7	61.8	57.5	54.0	53.8	54.4	56.3	60.0	60.1	58.4	53.5	
Top Speed [km/h]	63.5	62.6	61.1	54.7	55.1	56.5	58.5	60.8	60.7	59.8	57.0	
Avg. Dist. to Rail [m]	11.4	0.3	0.4	0.9	0.7	0.7	1.9	1.5	1.6	2.0	2.2	
Avg. Stride Freq. [Hz]	2.2	2.4	2.3	2.2	2.2	2.2	2.2	2.3	2.3	2.3	2.2	
Avg. Stride Length [m]	5.8	7.1	6.9	6.8	6.7	6.7	7.0	7.1	7.1	7.0	6.8	



Report Created: Sat 9 March 2024 11:35 GMT+10

[] Ranking at each section and finish

-:--- No data available at this section







Ipswich QLD Professional

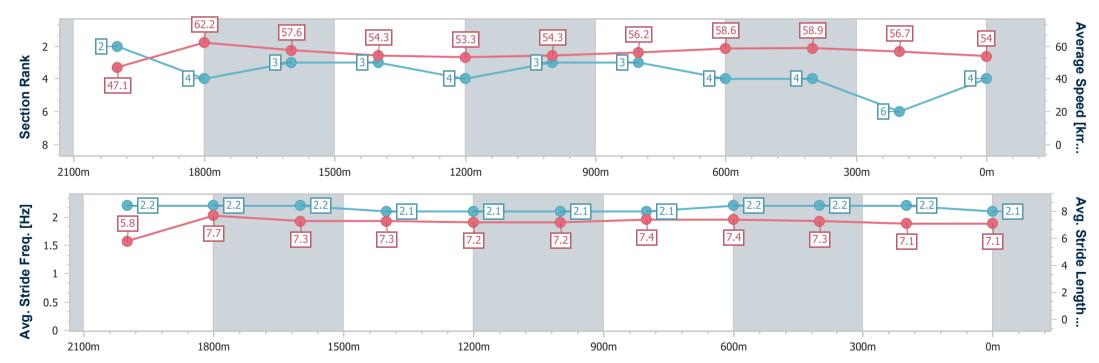
Race 1: CELEBRATING WOMEN IN RACING Maiden Plate - 2200m



09 March 2024 - 11:11

Track Rating: Soft 5, Weather: Fine, Rail Position: +10m

Section	Overall	2000m	1800m	1600m	1400m	1200m	1000m	800m	600m	400m	200m	
Section Times	2:22.85 [4] (0:15.69)	2:07.16 [2] (0:11.53)	1:55.63 [4] (0:12.34)	1:43.29 [3] (0:13.24)	1:30.05 [3] (0:13.41)	1:16.64 [4] (0:13.19)	1:03.45 [3] (0:12.86)	0:50.59 [3] (0:12.30)	0:38.29 [4] (0:12.20)	0:26.09 [4] (0:12.75)	0:13.34 [6] (0:13.34)	
Average Speed [km/h]	47.1	62.2	57.6	54.3	53.3	54.3	56.2	58.6	58.9	56.7	54.0	
Top Speed [km/h]	63.2	63.2	61.8	55.7	54.0	55.3	57.2	60.0	59.7	58.7	55.4	
Avg. Dist. to Rail [m]	12.6	0.5	1.9	1.9	1.7	0.8	0.6	0.5	0.3	0.8	2.5	
Avg. Stride Freq. [Hz]	2.2	2.2	2.2	2.1	2.1	2.1	2.1	2.2	2.2	2.2	2.1	
Avg. Stride Length [m]	5.8	7.7	7.3	7.3	7.2	7.2	7.4	7.4	7.3	7.1	7.1	



Report Created: Sat 9 March 2024 11:35 GMT+10

[] Ranking at each section and finish

-:--- No data available at this section

NA No data available



Page 6/10



Horse/Jockey Name Final Rank 5 Fastest Section Time (Section) Top Speed [km/h] (Section) Race State Wewon 5 0:11.43 (2000m) Finished



Ipswich QLD Professional

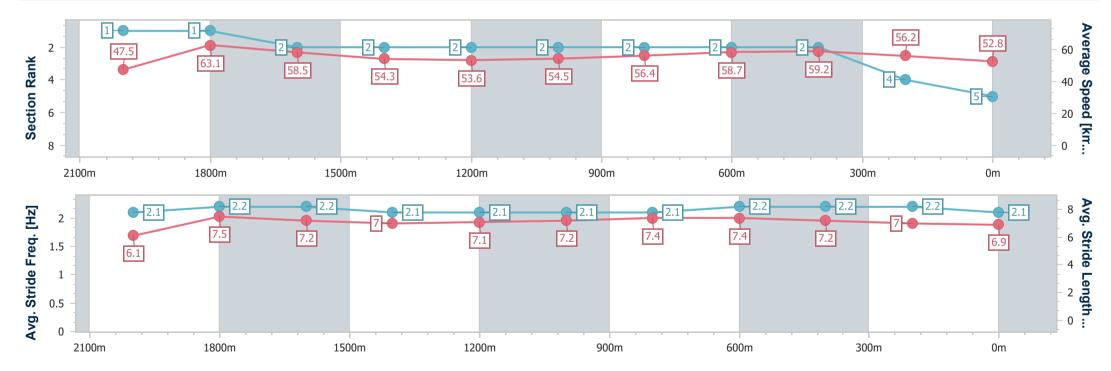
Race 1: CELEBRATING WOMEN IN RACING Maiden Plate - 2200m



09 March 2024 - 11:11

Track Rating: Soft 5, Weather: Fine, Rail Position: +10m

Section	Overall	2000m	1800m	1600m	1400m	1200m	1000m	800m	600m	400m	200m	
Section Times	2:22.97 [5] (0:15.56)	2:07.41 [1] (0:11.43)	1:55.98 [1] (0:12.34)	1:43.64 [2] (0:13.22)	1:30.42 [2] (0:13.37)	1:17.05 [2] (0:13.24)	1:03.81 [2] (0:12.84)	0:50.97 [2] (0:12.34)	0:38.63 [2] (0:12.15)	0:26.48 [2] (0:12.82)	0:13.66 [4] (0:13.66)	
Average Speed [km/h]	47.5	63.1	58.5	54.3	53.6	54.5	56.4	58.7	59.2	56.2	52.8	
Top Speed [km/h]	65.3	63.7	62.3	55.5	54.1	55.3	57.4	59.9	60.1	58.1	54.8	
Avg. Dist. to Rail [m]	14.1	2.7	0.7	1.0	0.7	0.5	1.7	1.1	0.6	0.5	0.4	
Avg. Stride Freq. [Hz]	2.1	2.2	2.2	2.1	2.1	2.1	2.1	2.2	2.2	2.2	2.1	
Avg. Stride Length [m]	6.1	7.5	7.2	7.0	7.1	7.2	7.4	7.4	7.2	7.0	6.9	



Report Created: Sat 9 March 2024 11:35 GMT+10

[] Ranking at each section and finish

-:--- No data available at this section

NA No data available



Page 7/10



Horse/Jockey Name Final Rank Fastest Section Time (Section) Top Speed [km/h] (Section) Race State Vain Luke 6 0:11.84 (2000m) 62.8 (800m) Finished



Ipswich QLD Professional

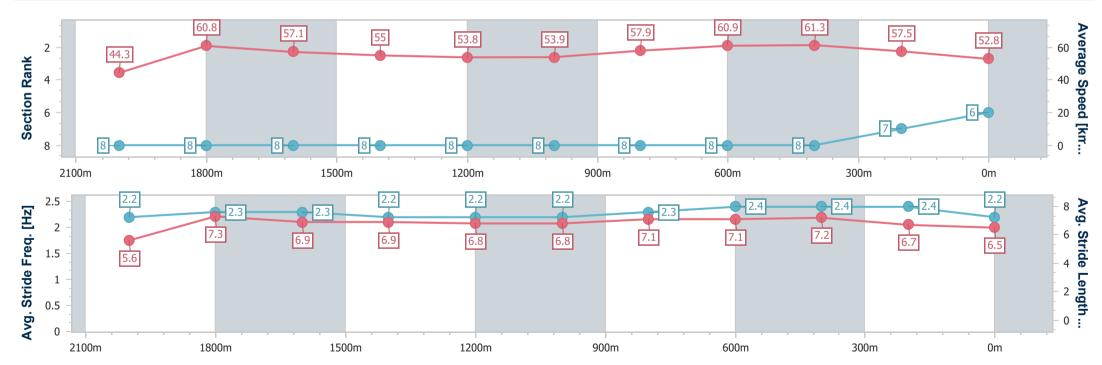
Race 1: CELEBRATING WOMEN IN RACING Maiden Plate - 2200m



09 March 2024 - 11:11

Track Rating: Soft 5, Weather: Fine, Rail Position: +10m

Section	Overall	2000m	1800m	1600m	1400m	1200m	1000m	800m	600m	400m	200m	
Section Times	2:23.29 [6] (0:16.56)	2:06.73 [8] (0:11.84)	1:54.89 [8] (0:12.57)	1:42.32 [8] (0:13.08)	1:29.24 [8] (0:13.29)	1:15.95 [8] (0:13.31)	1:02.64 [8] (0:12.46)	0:50.18 [8] (0:11.92)	0:38.26 [8] (0:11.95)	0:26.31 [8] (0:12.67)	0:13.64 [7] (0:13.64)	
Average Speed [km/h]	44.3	60.8	57.1	55.0	53.8	53.9	57.9	60.9	61.3	57.5	52.8	
Top Speed [km/h]	60.5	62.0	59.1	56.8	54.5	57.3	59.4	62.8	62.2	59.8	55.7	
Avg. Dist. to Rail [m]	9.4	0.5	0.6	1.3	1.5	0.8	0.9	2.1	3.4	3.5	3.5	
Avg. Stride Freq. [Hz]	2.2	2.3	2.3	2.2	2.2	2.2	2.3	2.4	2.4	2.4	2.2	
Avg. Stride Length [m]	5.6	7.3	6.9	6.9	6.8	6.8	7.1	7.1	7.2	6.7	6.5	



Report Created: Sat 9 March 2024 11:35 GMT+10

[] Ranking at each section and finish

-:--- No data available at this section

NA No data available



Page 8/10



Horse/Jockey Name Final Rank 7 Fastest Section Time (Section) Top Speed [km/h] (Section) Race State Sistine Chapel 7 6:11.30 (2000m) Finished



Ipswich QLD Professional

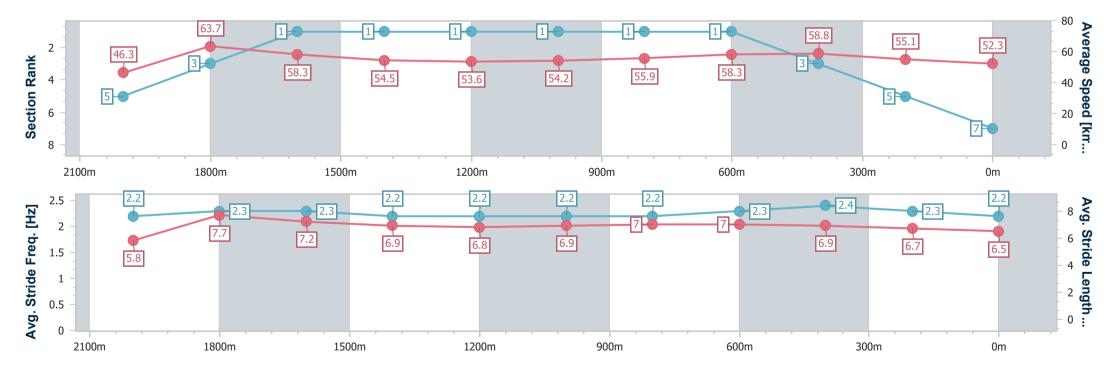
Race 1: CELEBRATING WOMEN IN RACING Maiden Plate - 2200m



09 March 2024 - 11:11

Track Rating: Soft 5, Weather: Fine, Rail Position: +10m

Section	Overall	2000m	1800m	1600m	1400m	1200m	1000m	800m	600m	400m	200m	
Section Times	2:23.33 [7] (0:15.90)	2:07.43 [5] (0:11.30)	1:56.13 [3] (0:12.06)	1:44.07 [1] (0:13.19)	1:30.88 [1] (0:13.37)	1:17.51 [1] (0:13.25)	1:04.26 [1] (0:12.90)	0:51.36 [1] (0:12.32)	0:39.04 [1] (0:12.23)	0:26.81 [3] (0:12.98)	0:13.83 [5] (0:13.83)	
Average Speed [km/h]	46.3	63.7	58.3	54.5	53.6	54.2	55.9	58.3	58.8	55.1	52.3	
Top Speed [km/h]	63.8	65.8	62.2	55.3	54.2	55.3	56.9	59.4	59.9	56.8	54.5	
Avg. Dist. to Rail [m]	11.6	0.4	2.9	2.5	1.7	0.8	0.6	0.5	0.6	1.0	1.3	
Avg. Stride Freq. [Hz]	2.2	2.3	2.3	2.2	2.2	2.2	2.2	2.3	2.4	2.3	2.2	
Avg. Stride Length [m]	5.8	7.7	7.2	6.9	6.8	6.9	7.0	7.0	6.9	6.7	6.5	



Report Created: Sat 9 March 2024 11:35 GMT+10

[] Ranking at each section and finish

-:--- No data available at this section

NA No data available



Page 9/10



Horse/Jockey Name Final Rank Fastest Section Time (Section) Top Speed [km/h] (Section) Race State Sheezabenfica 8 0:11.57 (2000m) 62.8 (2000m) Finished



Ipswich QLD Professional

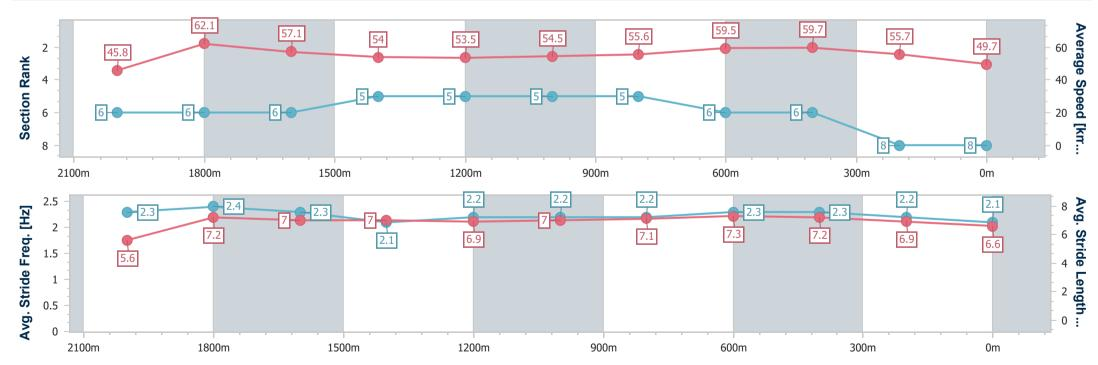
Race 1: CELEBRATING WOMEN IN RACING Maiden Plate - 2200m



09 March 2024 - 11:11

Track Rating: Soft 5, Weather: Fine, Rail Position: +10m

Section	Overall	2000m	1800m	1600m	1400m	1200m	1000m	800m	600m	400m	200m	
Section Times	2:24.31 [8] (0:15.91)	2:08.40 [6] (0:11.57)	1:56.83 [6] (0:12.35)	1:44.48 [6] (0:13.33)	1:31.15 [5] (0:13.32)	1:17.83 [5] (0:13.16)	1:04.67 [5] (0:12.96)	0:51.71 [5] (0:12.10)	0:39.61 [6] (0:12.12)	0:27.49 [6] (0:12.97)	0:14.52 [8] (0:14.52)	
Average Speed [km/h]	45.8	62.1	57.1	54.0	53.5	54.5	55.6	59.5	59.7	55.7	49.7	
Top Speed [km/h]	62.2	62.8	61.2	54.9	54.3	55.5	57.5	61.2	61.4	57.7	53.5	
Avg. Dist. to Rail [m]	11.2	1.1	2.5	2.7	2.0	0.8	0.4	0.3	0.3	1.5	1.7	
Avg. Stride Freq. [Hz]	2.3	2.4	2.3	2.1	2.2	2.2	2.2	2.3	2.3	2.2	2.1	
Avg. Stride Length [m]	5.6	7.2	7.0	7.0	6.9	7.0	7.1	7.3	7.2	6.9	6.6	



Report Created: Sat 9 March 2024 11:35 GMT+10

[] Ranking at each section and finish

-:--- No data available at this section

NA No data available



Page 10/10



Race 2: THE SHED COMPANY IPSWICH BENCHMARK 65 Handicap - 800m



09 March 2024 - 11:50

Track Rating: Soft 5, Weather: Fine, Rail Position: +10m

Section Field		3				Overall 0:45.35 (0:13.26)	600m 0:32.09 (0:10.20)	400m 0:21.89 (0:10.69)	200m 0:11.20 (0:11.20)		Last 600m 0:32.09	
Rank	TAE	B Horse/Jockey	Barrier	Top Speed [km/h]	Fastest Section					Margin		Distance Travelled [m]
1	3	HAYAI UMA	3	71.8	0:10.20	0:45.35 [1]	0:32.09 [1]	0:21.89 [1]	0:11.20 [1]	0:45.35	0:32.09	
		Alisha Donald		600m	600m	(0:13.26)	(0:10.20)	(0:10.69)	(0:11.20)			
2	4	CABRINELLA	4	71.6	0:10.28	0:45.92 [2]	0:32.09 [6]	0:21.81 [5]	0:11.22 [3]	0.57L	0:32.09	+0
		Olivia Webb		600m	600m	(0:13.83)	(0:10.28)	(0:10.59)	(0:11.22)			
3	6	ILLICIATE AFFAIRS	6	71.1	0:10.40	0:46.05 [3]	0:32.56 [3]	0:22.16 [3]	0:11.33 [4]	0.13L	0:32.56	+1
		Tyler Leslight		600m	600m	(0:13.49)	(0:10.40)	(0:10.83)	(0:11.33)			
4	5	PIANIST	5	71.0	0:10.38	0:46.21 [4]	0:32.52 [4]	0:22.14 [4]	0:11.40 [5]	0.16L	0:32.52	+2
		Jag Guthmann-Chester		600m	600m	(0:13.69)	(0:10.38)	(0:10.74)	(0:11.40)			
5	1	UNDERHAND	1	72.1	0:10.23	0:46.23 [5]	0:32.92 [2]	0:22.69 [2]	0:11.81 [2]	0.02L	0:32.92	+2
		Emily Lang		600m	600m	(0:13.31)	(0:10.23)	(0:10.88)	(0:11.81)			
6	2	SADDLE BOY	2	70.8	0:10.47	0:46.59 [6]	0:32.85 [5]	0:22.38 [6]	0:11.33 [6]	0.36L	0:32.85	+2
		Jake Molloy		600m	600m	(0:13.74)	(0:10.47)	(0:11.05)	(0:11.33)			

Scratched: Szabo (#7)

Report Created: Sat 9 March 2024 12:05 GMT+10 (Note: Timing is based on position data)

[] Ranking at each section and finish:---- No data available at this sectionNA No data available

SCN Saddle cloth number
DNF Did not finish
DNT Did not track





Horse/Jockey Name	Hayai Uma
Final Rank	1
Fastest Section Time (Section)	0:10.20 (600m)
Top Speed [km/h] (Section)	71.8 (600m)
Pace State	Finished



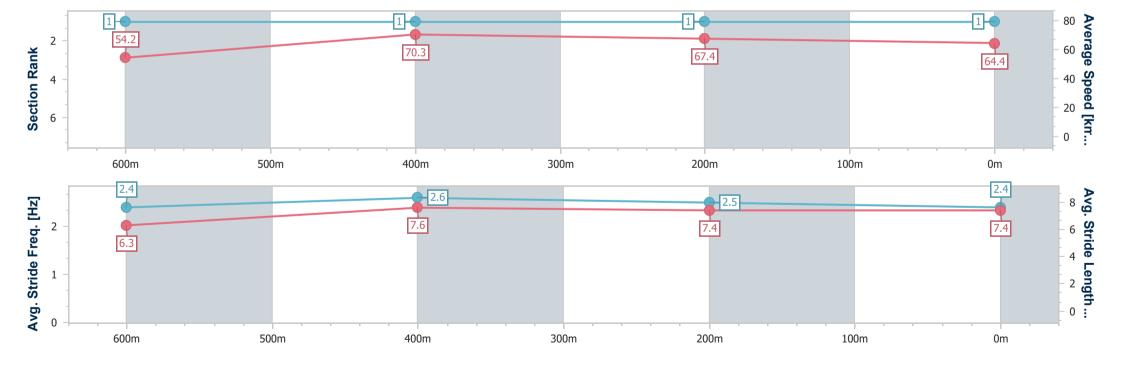
Race 2: THE SHED COMPANY IPSWICH BENCHMARK 65 Handicap - 800m



09 March 2024 - 11:50

Track Rating: Soft 5, Weather: Fine, Rail Position: +10m

Section	Overall	600m	400m	200m	
Section Times	0:45.35 [1] (0:13.26)	0:32.09 [1] (0:10.20)	0:21.89 [1] (0:10.69)	0:11.20 [1] (0:11.20)	
Average Speed [km/h]	54.2	70.3	67.4	64.4	
Top Speed [km/h]	71.8	71.8	68.7	66.8	
Avg. Dist. to Rail [m]	0.6	0.9	0.5	1.5	
Avg. Stride Freq. [Hz]	2.4	2.6	2.5	2.4	
Avg. Stride Length [m]	6.3	7.6	7.4	7.4	



Report Created: Sat 9 March 2024 12:05 GMT+10

[] Ranking at each section and finish

-:--- No data available at this section





Horse/Jockey Name	Cabrinella
Final Rank	2
Fastest Section Time (Section)	0:10.28 (600m)
Top Speed [km/h] (Section)	71.6 (600m)
Pace State	Finished



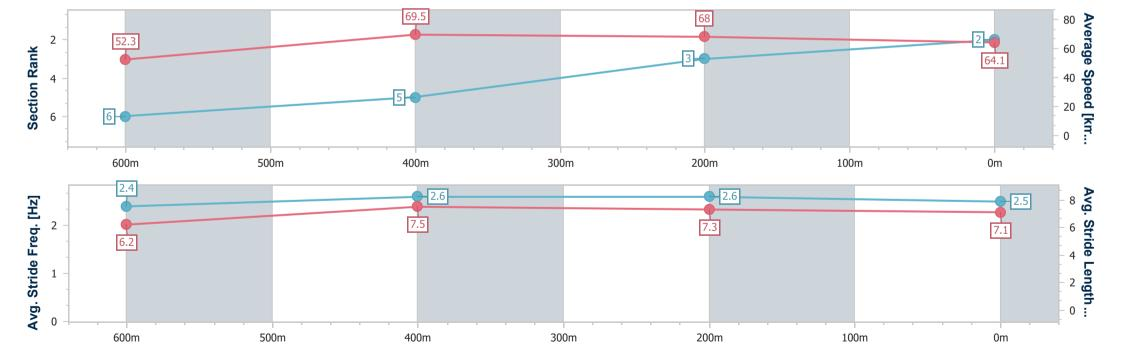
Race 2: THE SHED COMPANY IPSWICH BENCHMARK 65 Handicap - 800m



09 March 2024 - 11:50

Track Rating: Soft 5, Weather: Fine, Rail Position: +10m

Section	Overall	600m	400m	200m
Section Times	0:45.92 [2] (0:13.83)	0:32.09 [6] (0:10.28)	0:21.81 [5] (0:10.59)	0:11.22 [3] (0:11.22)
Average Speed [km/h]	52.3	69.5	68.0	64.1
Top Speed [km/h]	71.5	71.6	69.1	66.8
Avg. Dist. to Rail [m]	1.3	1.2	0.8	2.0
Avg. Stride Freq. [Hz]	2.4	2.6	2.6	2.5
Avg. Stride Length [m]	6.2	7.5	7.3	7.1



Report Created: Sat 9 March 2024 12:05 GMT+10

[] Ranking at each section and finish

-:--- No data available at this section





Horse/Jockey Name	Illiciate Affairs
Final Rank	3
Fastest Section Time (Section)	0:10.40 (600m)
Top Speed [km/h] (Section)	71.1 (600m)
Pace State	Finished



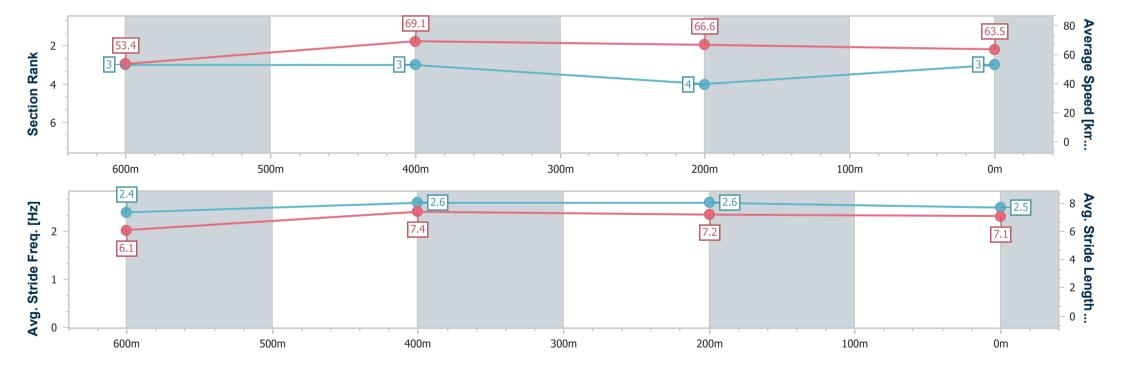
Race 2: THE SHED COMPANY IPSWICH BENCHMARK 65 Handicap - 800m



09 March 2024 - 11:50

Track Rating: Soft 5, Weather: Fine, Rail Position: +10m

Section	Overall	600m	400m	200m					
Section Times	0:46.05 [3] (0:13.49)	0:32.56 [3] (0:10.40)	0:22.16 [3] (0:10.83)	0:11.33 [4] (0:11.33)					
Average Speed [km/h]	53.4	69.1	66.6	63.5					
Top Speed [km/h]	71.1	71.1	67.8	66.0					
Avg. Dist. to Rail [m]	0.4	0.5	1.2	4.1					
Avg. Stride Freq. [Hz]	2.4	2.6	2.6	2.5					
Avg. Stride Length [m]	6.1	7.4	7.2	7.1					



Report Created: Sat 9 March 2024 12:05 GMT+10

[] Ranking at each section and finish

-:--- No data available at this section

NA No data available



Page 4/7



Horse/Jockey Name	Pianist
Final Rank	4
Fastest Section Time (Section)	0:10.38 (600m)
Top Speed [km/h] (Section)	71.0 (600m)
Paca State	Finished



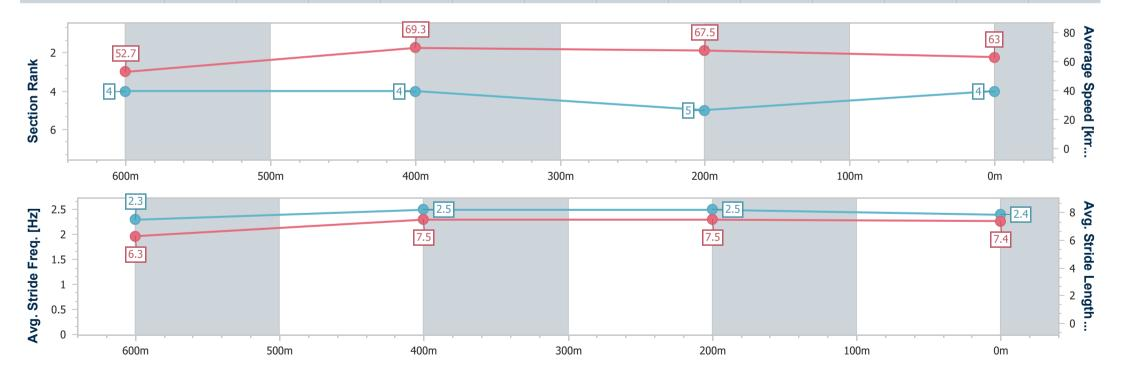
Race 2: THE SHED COMPANY IPSWICH BENCHMARK 65 Handicap - 800m



09 March 2024 - 11:50

Track Rating: Soft 5, Weather: Fine, Rail Position: +10m

Section	Overall	600m	400m	200m
Section Times	0:46.21 [4] (0:13.69)	0:32.52 [4] (0:10.38)	0:22.14 [4] (0:10.74)	0:11.40 [5] (0:11.40)
Average Speed [km/h]	52.7	69.3	67.5	63.0
Top Speed [km/h]	70.7	71.0	68.1	66.7
Avg. Dist. to Rail [m]	1.4	0.4	2.3	5.1
Avg. Stride Freq. [Hz]	2.3	2.5	2.5	2.4
Avg. Stride Length [m]	6.3	7.5	7.5	7.4



Report Created: Sat 9 March 2024 12:05 GMT+10

No data available at this section

[] Ranking at each section and finish





Horse/Jockey Name	Underhand
Final Rank	5
Fastest Section Time (Section)	0:10.23 (600m)
Top Speed [km/h] (Section)	72.1 (600m)
Race State	Finished



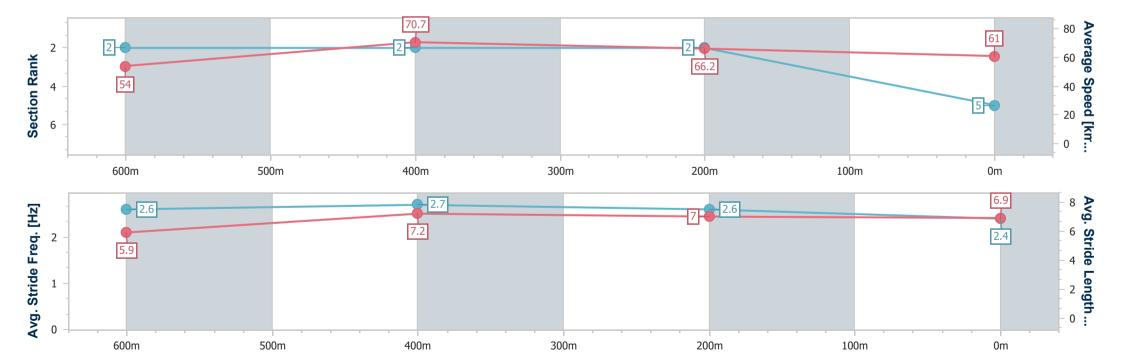
Race 2: THE SHED COMPANY IPSWICH BENCHMARK 65 Handicap - 800m



09 March 2024 - 11:50

Track Rating: Soft 5, Weather: Fine, Rail Position: +10m

Section	Overall	600m	400m	200m
Section Times	0:46.23 [5] (0:13.31)	0:32.92 [2] (0:10.23)	0:22.69 [2] (0:10.88)	0:11.81 [2] (0:11.81)
Average Speed [km/h]	54.0	70.7	66.2	61.0
Top Speed [km/h]	72.0	72.1	68.0	64.7
Avg. Dist. to Rail [m]	2.7	0.7	0.6	0.5
Avg. Stride Freq. [Hz]	2.6	2.7	2.6	2.4
Avg. Stride Length [m]	5.9	7.2	7.0	6.9



Report Created: Sat 9 March 2024 12:05 GMT+10

[] Ranking at each section and finish

-:--- No data available at this section

NA No data available



Page 6/7



Horse/Jockey Name	Saddle Boy
Final Rank	6
Fastest Section Time (Section)	0:10.47 (600m)
Top Speed [km/h] (Section)	70.8 (600m)
Race State	Finished



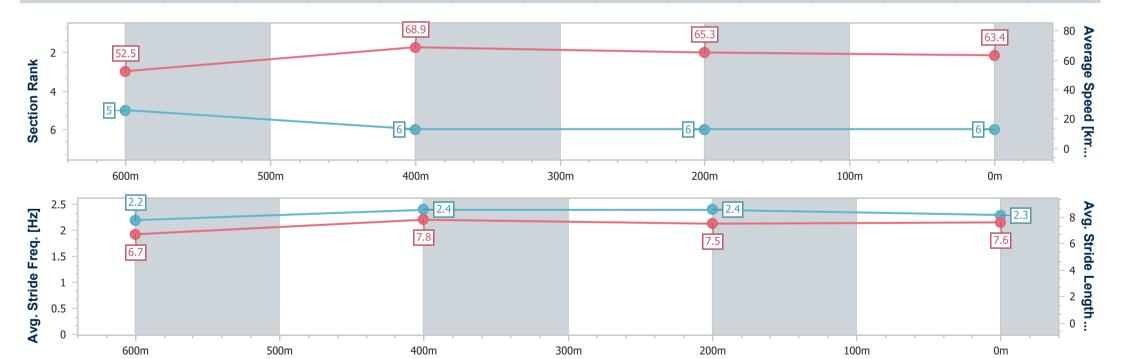
Race 2: THE SHED COMPANY IPSWICH BENCHMARK 65 Handicap - 800m



09 March 2024 - 11:50

Track Rating: Soft 5, Weather: Fine, Rail Position: +10m

Section	Overall	600m	400m	200m
Section Times	0:46.59 [6] (0:13.74)	0:32.85 [5] (0:10.47)	0:22.38 [6] (0:11.05)	0:11.33 [6] (0:11.33)
Average Speed [km/h]	52.5	68.9	65.3	63.4
Top Speed [km/h]	70.6	70.8	66.2	64.9
Avg. Dist. to Rail [m]	2.9	0.7	0.8	0.5
Avg. Stride Freq. [Hz]	2.2	2.4	2.4	2.3
Avg. Stride Length [m]	6.7	7.8	7.5	7.6



Report Created: Sat 9 March 2024 12:05 GMT+10

[] Ranking at each section and finish

-:--- No data available at this section





Race 3: ROSE JENSEN KENT LAWYERS QTIS Three-Year-Old BENCHMARK 62 Handicap - 1350m

09 March 2024 - 12:29



Track Rating: Soft 5, Weather: Fine, Rail Position: +10m

Section Field						Overall 1:21.64 (0:11.29)	1200m 1:10.35 (0:11.35)	1000m 0:59.00 (0:11.56)	800m 0:47.44 (0:11.76)	600m 0:35.68 (0:11.49)	400m 0:24.19 (0:12.04)	Last 600m 0:35.68	
Rank	TAB	Horse/Jockey	Barrier	Top Speed [km/h]	Fastest Section								Distance Travelled [m]
1	3	PURVEYOR	3	64.8	0:11.39	1:21.64 [1]	1:09.92 [4]	0:58.53 [4]	0:46.92 [4]	0:35.35 [3]	0:23.79 [3]	0:35.35	
		Jag Guthmann-Chester		1200m	1200m	(0:11.72)	(0:11.39)	(0:11.61)	(0:11.57)	(0:11.56)	(0:11.71)		
2	5	SURREAL ASCOT	5	64.1	0:11.35	1:21.73 [2]	1:10.37 [2]	0:59.02 [2]	0:47.46 [2]	0:35.76 [2]	0:24.28 [1]	0:35.76	+1
		Jai Williams		1200m	1200m	(0:11.36)	(0:11.35)	(0:11.56)	(0:11.70)	(0:11.48)	(0:12.04)		
3	2	THE PUNISHER	2	65.8	0:11.19	1:21.82 [3]	1:09.77 [6]	0:58.26 [7]	0:46.72 [6]	0:35.12 [6]	0:23.93 [4]	0:35.12	+5
		Emily Lang		600m	600m	(0:12.05)	(0:11.51)	(0:11.54)	(0:11.60)	(0:11.19)	(0:11.69)		
4	1	THE INFLICTOR	1	63.8	0:11.51	1:22.03 [4]	1:10.23 [5]	0:58.72 [5]	0:47.14 [5]	0:35.51 [5]	0:23.87 [6]	0:35.51	+5
		Savannah McCann		600m	1200m	(0:11.80)	(0:11.51)	(0:11.58)	(0:11.63)	(0:11.64)	(0:11.87)		
5	4	TOP FUN	4	64.8	0:11.41	1:22.45 [5]	1:10.32 [7]	0:58.91 [6]	0:47.29 [7]	0:35.61 [7]	0:24.08 [7]	0:35.61	-1
		Tyler Leslight		1200m	1200m	(0:12.13)	(0:11.41)	(0:11.62)	(0:11.68)	(0:11.53)	(0:11.94)		
6	6	THE SHAMAN	6	63.8	0:11.29	1:22.73 [6]	1:11.44 [1]	1:00.09 [1]	0:48.53 [1]	0:36.77 [1]	0:25.21 [2]	0:36.77	-1
		Madeleine Wishart		1200m	Overall	(0:11.29)	(0:11.35)	(0:11.56)	(0:11.76)	(0:11.56)	(0:12.28)		
7	7	BLACK COUNTRY	7	67.1	0:11.52	1:24.24 [7]	1:12.67 [3]	1:01.15 [3]	0:49.57 [3]	0:37.92 [4]	0:26.27 [5]	0:37.92	+3
		Adin Thompson		Overall	1200m	(0:11.57)	(0:11.52)	(0:11.58)	(0:11.65)	(0:11.65)	(0:12.31)		

Scratched: Revitup Charlie (#8)

Report Created: Sat 9 March 2024 12:55 GMT+10 (Note: Timing is based on position data)

[] Ranking at each section and finish :--.- No data available at this section

No data available

NA

SCN Saddle cloth number
DNF Did not finish
DNT Did not track





Race 3: ROSE JENSEN KENT LAWYERS QTIS Three-Year-Old BENCHMARK 62 Handicap - 1350m

09 March 2024 - 12:29



Track Rating: Soft 5, Weather: Fine, Rail Position: +10m

Section	200m	Last 600m
Field Times	0:12.15 (0:12.15)	0:35.68

Rank	TAB	B Horse/Jockey	Barrier	Top Speed [km/h]	Fastest Section		Margin		Distance Travelled [m]
1	3	PURVEYOR	3	64.8	0:11.39	0:12.08 [2]	1:21.64	0:35.35	
		Jag Guthmann-Chester		1200m	1200m	(0:12.08)			
2	5	SURREAL ASCOT	5	64.1	0:11.35	0:12.24 [1]	0.09L	0:35.76	+1
		Jai Williams		1200m	1200m	(0:12.24)			
3	2	THE PUNISHER	2	65.8	0:11.19	0:12.24 [3]	0.09L	0:35.12	+5
		Emily Lang		600m	600m	(0:12.24)			
4	1	THE INFLICTOR	1	63.8	0:11.51	0:12.00 [5]	0.21L	0:35.51	+5
		Savannah McCann		600m	1200m	(0:12.00)			
5	4	TOP FUN	4	64.8	0:11.41	0:12.14 [7]	0.42L	0:35.61	-1
		Tyler Leslight		1200m	1200m	(0:12.14)			
6	6	THE SHAMAN	6	63.8	0:11.29	0:12.93 [4]	0.28L	0:36.77	-1
		Madeleine Wishart		1200m	Overall	(0:12.93)			
7	7	BLACK COUNTRY	7	67.1	0:11.52	0:13.96 [6]	1.51L	0:37.92	+3
		Adin Thompson		Overall	1200m	(0:13.96)			

Scratched: Revitup Charlie (#8)

NA

Report Created: Sat 9 March 2024 12:55 GMT+10 (Note: Timing is based on position data)

[] Ranking at each section and finish No data available at this section No data available

SCN Saddle cloth number DNF Did not finish DNT Did not track





Horse/Jockey Name	Purveyor
Final Rank	1
Fastest Section Time (Section)	0:11.39 (1200m)
Top Speed [km/h] (Section)	64.8 (1200m)
Race State	Finished



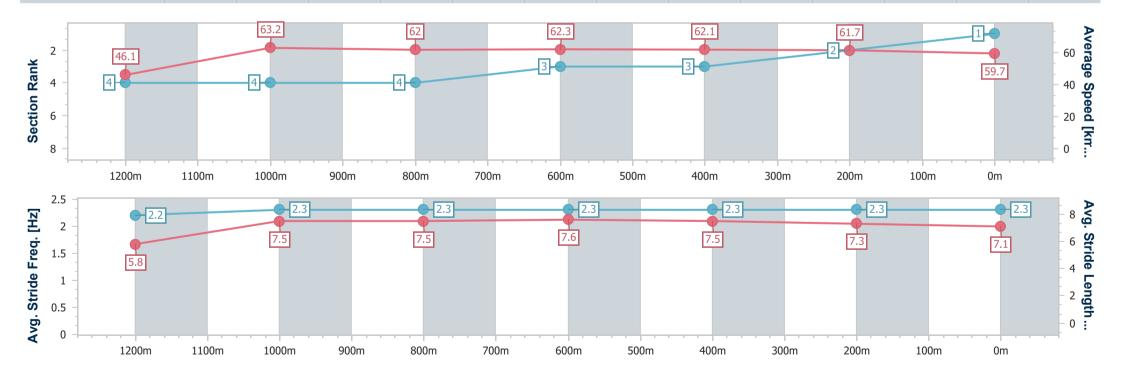
Race 3: ROSE JENSEN KENT LAWYERS QTIS Three-Year-Old BENCHMARK 62 Handicap - 1350m



09 March 2024 - 12:29

Track Rating: Soft 5, Weather: Fine, Rail Position: +10m

Section	Overall	1200m	1000m	800m	600m	400m	200m
Section Times	1:21.64 [1] (0:11.72)	1:09.92 [4] (0:11.39)	0:58.53 [4] (0:11.61)	0:46.92 [4] (0:11.57)	0:35.35 [3] (0:11.56)	0:23.79 [3] (0:11.71)	0:12.08 [2] (0:12.08)
Average Speed [km/h]	46.1	63.2	62.0	62.3	62.1	61.7	59.7
Top Speed [km/h]	64.3	64.8	63.1	62.8	63.6	63.3	61.5
Avg. Dist. to Rail [m]	0.7	0.5	0.4	0.6	0.7	1.1	0.8
Avg. Stride Freq. [Hz]	2.2	2.3	2.3	2.3	2.3	2.3	2.3
Avg. Stride Length [m]	5.8	7.5	7.5	7.6	7.5	7.3	7.1



Report Created: Sat 9 March 2024 12:55 GMT+10

[] Ranking at each section and finish

No data available at this section

NA No data available

-0----





Horse/Jockey Name	Surreal Ascot
Final Rank	2
Fastest Section Time (Section)	0:11.35 (1200m)
Top Speed [km/h] (Section)	64.1 (1200m)
Race State	Finished



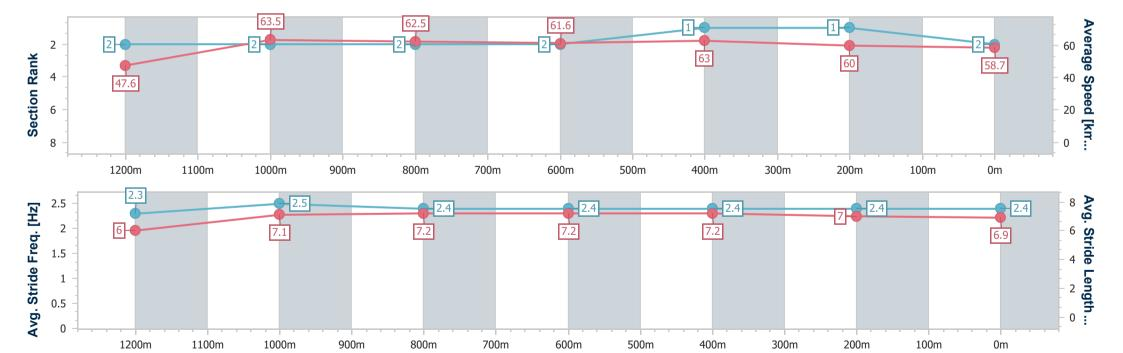
Race 3: ROSE JENSEN KENT LAWYERS QTIS Three-Year-Old BENCHMARK 62 Handicap - 1350m



09 March 2024 - 12:29

Track Rating: Soft 5, Weather: Fine, Rail Position: +10m

Section	Overall	1200m	1000m	800m	600m	400m	200m
Section Times	1:21.73 [2] (0:11.36)	1:10.37 [2] (0:11.35)	0:59.02 [2] (0:11.56)	0:47.46 [2] (0:11.70)	0:35.76 [2] (0:11.48)	0:24.28 [1] (0:12.04)	0:12.24 [1] (0:12.24)
Average Speed [km/h]	47.6	63.5	62.5	61.6	63.0	60.0	58.7
Top Speed [km/h]	62.8	64.1	63.5	62.7	63.7	61.4	60.1
Avg. Dist. to Rail [m]	1.1	0.8	1.3	0.6	0.4	0.5	0.7
Avg. Stride Freq. [Hz]	2.3	2.5	2.4	2.4	2.4	2.4	2.4
Avg. Stride Length [m]	6.0	7.1	7.2	7.2	7.2	7.0	6.9



Report Created: Sat 9 March 2024 12:55 GMT+10

[] Ranking at each section and finish

-:--- No data available at this section





Horse/Jockey Name	The Punisher
Final Rank	3
Fastest Section Time (Section)	0:11.19 (600m)
Top Speed [km/h] (Section)	65.8 (600m)
Race State	Finished



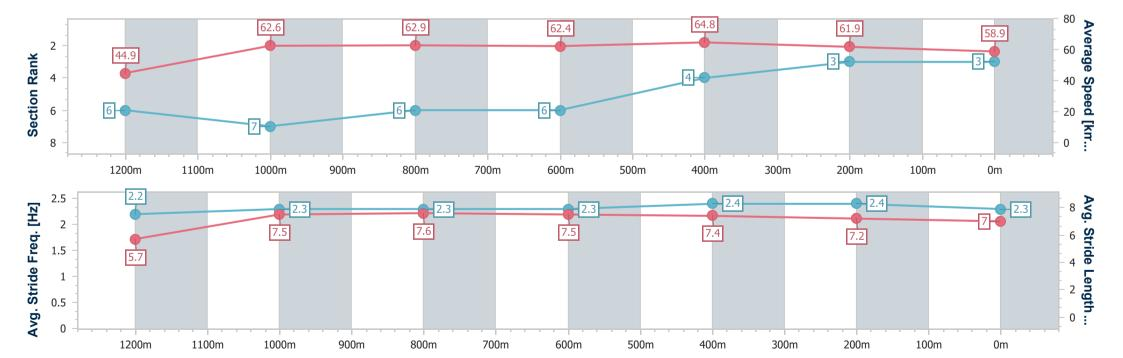
Race 3: ROSE JENSEN KENT LAWYERS QTIS Three-Year-Old BENCHMARK 62 Handicap - 1350m



09 March 2024 - 12:29

Track Rating: Soft 5, Weather: Fine, Rail Position: +10m

Section	Overall	1200m	1000m	800m	600m	400m	200m
Section Times	1:21.82 [3] (0:12.05)	1:09.77 [6] (0:11.51)	0:58.26 [7] (0:11.54)	0:46.72 [6] (0:11.60)	0:35.12 [6] (0:11.19)	0:23.93 [4] (0:11.69)	0:12.24 [3] (0:12.24)
Average Speed [km/h]	44.9	62.6	62.9	62.4	64.8	61.9	58.9
Top Speed [km/h]	61.7	64.1	63.9	64.2	65.8	64.1	60.7
Avg. Dist. to Rail [m]	2.5	1.5	2.0	1.3	1.7	2.5	2.9
Avg. Stride Freq. [Hz]	2.2	2.3	2.3	2.3	2.4	2.4	2.3
Avg. Stride Length [m]	5.7	7.5	7.6	7.5	7.4	7.2	7.0



Report Created: Sat 9 March 2024 12:55 GMT+10

[] Ranking at each section and finish

-:--- No data available at this section





Horse/Jockey Name	The Inflictor
Final Rank	4
Fastest Section Time (Section)	0:11.51 (1200m)
Top Speed [km/h] (Section)	63.8 (600m)
Race State	Finished



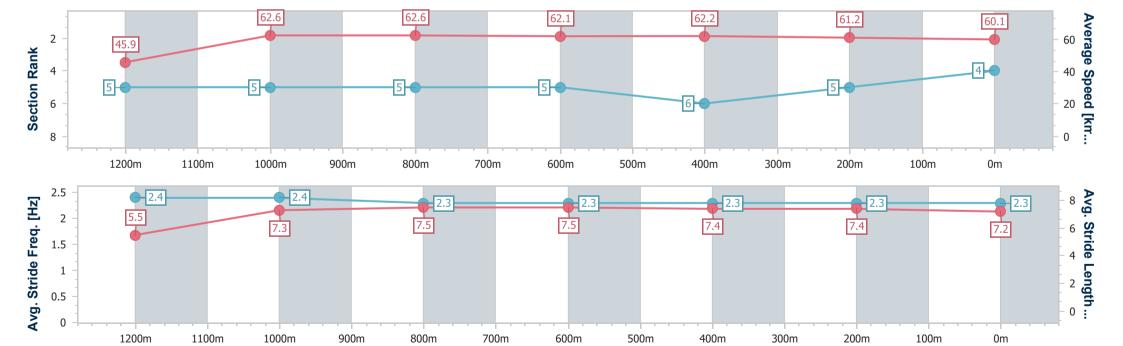
Race 3: ROSE JENSEN KENT LAWYERS QTIS Three-Year-Old BENCHMARK 62 Handicap - 1350m



09 March 2024 - 12:29

Track Rating: Soft 5, Weather: Fine, Rail Position: +10m

Section	Overall	1200m	1000m	800m	600m	400m	200m
Section Times	1:22.03 [4] (0:11.80)	1:10.23 [5] (0:11.51)	0:58.72 [5] (0:11.58)	0:47.14 [5] (0:11.63)	0:35.51 [5] (0:11.64)	0:23.87 [6] (0:11.87)	0:12.00 [5] (0:12.00)
Average Speed [km/h]	45.9	62.6	62.6	62.1	62.2	61.2	60.1
Top Speed [km/h]	62.9	63.6	63.2	62.6	63.8	62.4	61.7
Avg. Dist. to Rail [m]	1.9	1.4	1.6	1.3	0.9	3.6	4.3
Avg. Stride Freq. [Hz]	2.4	2.4	2.3	2.3	2.3	2.3	2.3
Avg. Stride Length [m]	5.5	7.3	7.5	7.5	7.4	7.4	7.2



Report Created: Sat 9 March 2024 12:55 GMT+10

[] Ranking at each section and finish

-:--- No data available at this section





Horse/Jockey Name Final Rank 5 Fastest Section Time (Section) Top Speed [km/h] (Section) Race State Top Fun 6 0:11.41 (1200m) 64.8 (1200m) Finished



Ipswich QLD Professional

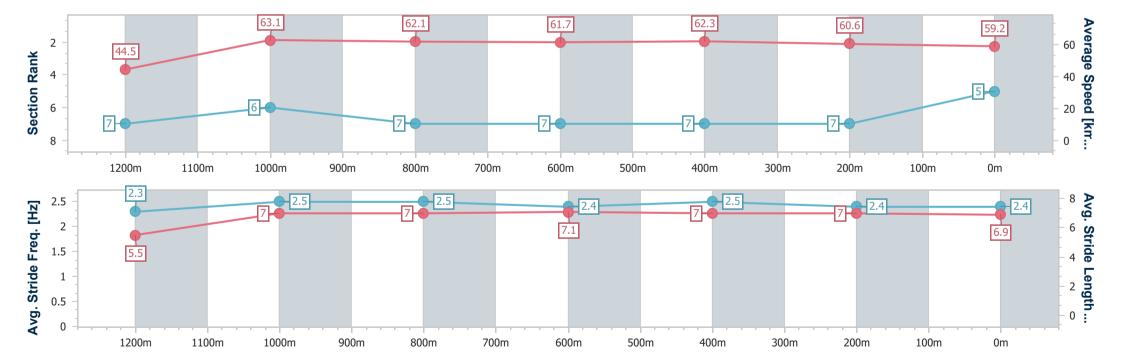
Race 3: ROSE JENSEN KENT LAWYERS QTIS Three-Year-Old BENCHMARK 62 Handicap - 1350m



09 March 2024 - 12:29

Track Rating: Soft 5, Weather: Fine, Rail Position: +10m

Section	Overall	1200m	1000m	800m	600m	400m	200m
Section Times	1:22.45 [5] (0:12.13)	1:10.32 [7] (0:11.41)	0:58.91 [6] (0:11.62)	0:47.29 [7] (0:11.68)	0:35.61 [7] (0:11.53)	0:24.08 [7] (0:11.94)	0:12.14 [7] (0:12.14)
Average Speed [km/h]	44.5	63.1	62.1	61.7	62.3	60.6	59.2
Top Speed [km/h]	62.6	64.8	63.2	62.9	64.0	62.3	62.2
Avg. Dist. to Rail [m]	1.1	0.6	0.6	0.5	0.5	0.7	0.3
Avg. Stride Freq. [Hz]	2.3	2.5	2.5	2.4	2.5	2.4	2.4
Avg. Stride Length [m]	5.5	7.0	7.0	7.1	7.0	7.0	6.9



Report Created: Sat 9 March 2024 12:55 GMT+10

[] Ranking at each section and finish

-:--- No data available at this section





Horse/Jockey Name Final Rank Fastest Section Time (Section) Top Speed [km/h] (Section) Race State The Shaman 6 0:11.29 (Overall) 63.8 (1200m) Finished



Ipswich QLD Professional

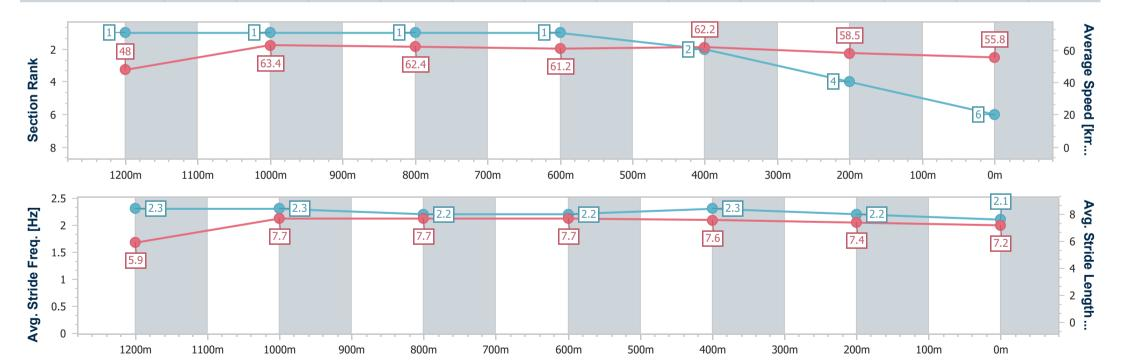
Race 3: ROSE JENSEN KENT LAWYERS QTIS Three-Year-Old BENCHMARK 62 Handicap - 1350m



09 March 2024 - 12:29

Track Rating: Soft 5, Weather: Fine, Rail Position: +10m

Section	Overall	1200m	1000m	800m	600m	400m	200m
Section Times	1:22.73 [6] (0:11.29)	1:11.44 [1] (0:11.35)	1:00.09 [1] (0:11.56)	0:48.53 [1] (0:11.76)	0:36.77 [1] (0:11.56)	0:25.21 [2] (0:12.28)	0:12.93 [4] (0:12.93)
Average Speed [km/h]	48.0	63.4	62.4	61.2	62.2	58.5	55.8
Top Speed [km/h]	62.4	63.8	63.5	62.2	63.5	60.6	57.7
Avg. Dist. to Rail [m]	0.9	0.6	0.9	0.6	0.7	0.7	1.4
Avg. Stride Freq. [Hz]	2.3	2.3	2.2	2.2	2.3	2.2	2.1
Avg. Stride Length [m]	5.9	7.7	7.7	7.7	7.6	7.4	7.2



Report Created: Sat 9 March 2024 12:55 GMT+10

[] Ranking at each section and finish

-:--- No data available at this section





Horse/Jockey Name	Black Country
Final Rank	7
Fastest Section Time (Section)	0:11.52 (1200m)
Top Speed [km/h] (Section)	67.1 (Overall)
Race State	Finished



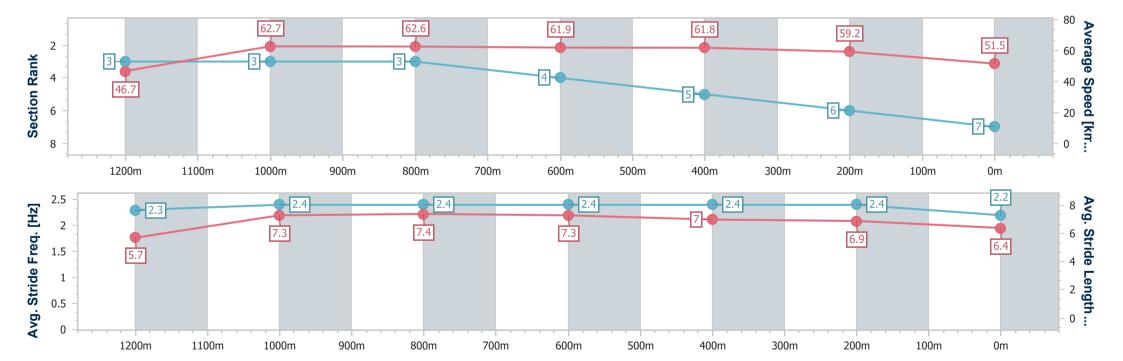
Race 3: ROSE JENSEN KENT LAWYERS QTIS Three-Year-Old BENCHMARK 62 Handicap - 1350m



09 March 2024 - 12:29

Track Rating: Soft 5, Weather: Fine, Rail Position: +10m

Section	Overall	1200m	1000m	800m	600m	400m	200m
Section Times	1:24.24 [7] (0:11.57)	1:12.67 [3] (0:11.52)	1:01.15 [3] (0:11.58)	0:49.57 [3] (0:11.65)	0:37.92 [4] (0:11.65)	0:26.27 [5] (0:12.31)	0:13.96 [6] (0:13.96)
Average Speed [km/h]	46.7	62.7	62.6	61.9	61.8	59.2	51.5
Top Speed [km/h]	67.1	66.0	63.1	63.1	63.6	60.8	57.9
Avg. Dist. to Rail [m]	3.6	1.1	1.5	0.7	0.7	2.3	2.2
Avg. Stride Freq. [Hz]	2.3	2.4	2.4	2.4	2.4	2.4	2.2
Avg. Stride Length [m]	5.7	7.3	7.4	7.3	7.0	6.9	6.4



Report Created: Sat 9 March 2024 12:55 GMT+10

[] Ranking at each section and finish

-:--- No data available at this section





Race 4: IPSWICH PARTY HIRE QTIS Three-Year-Old BENCHMARK 65 Handicap - 1100m

09 March 2024 - 13:04



Track Rating: Soft 5, Weather: Fine, Rail Position: +10m

Rate	Section Field		5				Overall 1:04.93 (0:08.40)	1000m 0:56.53 (0:11.13)	800m 0:45.40 (0:11.33)	600m 0:34.07 (0:11.32)	400m 0:22.75 (0:11.19)	200m 0:11.56 (0:11.56)		Last 600m 0:34.07	
Andrew Spinks 1000m Overall (0:08.56) (0:10.97) (0:11.32) (0:11.32) (0:11.19) (0:11.56) 2 5 SPIRIT OF BRODIE 5 65.8 0:08.52 1:05.31 [2] 0:56.79 [2] 0:45.49 [5] 0:34.00 [6] 0:22.70 [6] 0:11.50 [3] 0.38L 0:34.00 +9 Cody Collis 400m Overall (0:08.52) (0:11.30) (0:11.30) (0:11.30) (0:11.30) (0:11.20) (0:11.50) 3 7 WASABI KICK 7 66.0 0:08.40 1:05.34 [3] 0:56.94 [1] 0:45.71 [2] 0:34.39 [2] 0:23.12 [2] 0:11.66 [2] 0.03L 0:34.39 +6 Emily Lang 1000m Overall (0:08.40) (0:11.23) (0:11.23) (0:11.27) (0:11.46) (0:11.66) 4 8 REVITUP CHARLIE 8 65.4 0:08.53 1:05.81 [4] 0:57.28 [4] 0:46.10 [3] 0:34.75 [3] 0:23.37 [4] 0:11.88 [5] 0.47L 0:34.75 +2 Karl Zechner 1000m Overall (0:08.53) (0:11.18) (0:11.35) (0:11.38) (0:11.49) (0:11.88) (0:11.88) (0:11.88) (0:11.89) (0:11.88) (0:11.89	Rank	TAE	B Horse/Jockey	Barrier									Margin		
2 5 SPIRIT OF BRODIE 5 65.8 0:08.52 1:05.31 [2] 0:56.79 [2] 0:45.49 [5] 0:34.00 [6] 0:22.70 [6] 0:11.50 [3] 0.38L 0:34.00 +9 Cody Collis 400m Overall (0:08.52) (0:11.30) (0:11.49) (0:11.30) (0:11.20) (0:11.50) (0:11.66 [2] 0.03L 0:34.39 +6 Emily Lang (0:0.50.40) (0:0.50.40) (0:11.23) (0:11.23) (0:11.27) (0:11.46) (0:11.66 [2] 0.03L 0:34.39 +6 Emily Lang (0:0.50.40) (0:11.50) (0:11.20) (0:11.20) (0:11.46) (0:11.66 [2] 0.03L 0:34.39 +6 Emily Lang (0:0.50.40) (0:11.50) (0:11.20) (0:11.20) (0:11.20) (0:11.46) (0:11.66 [2] 0.03L 0:34.39 +6 Emily Lang (0:0.50.40) (0:11.66) (0	1	6	BEACHSIDE BABE	6	67.9	0:08.56	1:04.93 [1]	0:56.37 [5]	0:45.40 [1]	0:34.07 [1]	0:22.75 [1]	0:11.56 [1]	1:04.93	0:34.07	
Cody Collis 400m Overall (0:08.52) (0:11.30) (0:11.49) (0:11.30) (0:11.20) (0:11.50) 3 7 WASABI KICK 7 66.0 0:08.40 1:05.34 [3] 0:56.94 [1] 0:45.71 [2] 0:34.39 [2] 0:23.12 [2] 0:11.66 [2] 0.03L 0:34.39 +6 Emily Lang 1000m Overall (0:08.40) (0:11.23) (0:11.32) (0:11.27) (0:11.46) (0:11.66) 4 8 REVITUP CHARLIE 8 65.4 0:08.53 1:05.81 [4] 0:57.28 [4] 0:46.10 [3] 0:34.75 [3] 0:23.37 [4] 0:11.88 [5] 0.47L 0:34.75 +2 Karl Zechner 1000m Overall (0:08.53) (0:11.18) (0:11.18) (0:11.38) (0:11.49) (0:11.88) 5 1 MASTERPLAN 1 65.9 0:08.72 1:05.83 [5] 0:57.11 [6] 0:45.90 [6] 0:34.60 [5] 0:23.26 [5] 0:11.78 [6] 0.02L 0:34.60 +4 Noel Callow 1000m Overall (0:08.72) (0:11.21) (0:11.30) (0:11.34) (0:11.48) (0:11.78) 6 2 DOYLE 2 65.7 0:08.53 1:05.94 [6] 0:57.41 [3] 0:46.15 [4] 0:34.87 [4] 0:23.53 [3] 0:12.13 [4] 0.11L 0:34.87 +6 Adin Thompson 1000m Overall (0:08.53) (0:11.26) (0:11.28) (0:11.34) (0:11.40) (0:12.13) 7 9 BALLROOM BLITZ 9 66.2 0:08.80 1:06.11 [7] 0:57.31 [7] 0:46.14 [7] 0:34.75 [7] 0:23.31 [8] 0:11.86 [7] 0.17L 0:34.75 +1 Shania Willis 1000m Overall (0:08.92) (0:11.27) (0:11.24) (0:11.33) (0:11.50) (0:11.96) 9 4 RISKY INVESTMENT 4 65.1 0:09.03 1:06.70 [9] 0:57.67 [9] 0:46.41 [9] 0:35.15 [9] 0:23.67 [9] 0:12.08 [9] 0.48L 0:35.15 +3			Andrew Spinks		1000m	Overall	(0:08.56)	(0:10.97)	(0:11.33)	(0:11.32)	(0:11.19)	(0:11.56)			
3 7 WASABIKICK 7 66.0 0:08.40 1:05.34 [3] 0:56.94 [1] 0:46.71 [2] 0:34.39 [2] 0:23.12 [2] 0:11.66 [2] 0.03L 0:34.39 +6 Emily Lang 1000m Overall (0:08.40) (0:11.23) (0:11.27) (0:11.46) (0:11.66 [2] 0.03L 0:34.39 +6 4 8 REVITUP CHARLIE 8 65.4 0:08.53 1:05.81 [4] 0:57.28 [4] 0:46.10 [3] 0:34.75 [3] 0:23.37 [4] 0:11.88 [5] 0.47L 0:34.75 +2 Karl Zechner 1000m Overall (0:08.53) (0:11.18) (0:11.35) (0:11.38) (0:11.49) (0:11.88) 0:34.60 [5] 0:23.26 [5] 0:11.78 [6] 0.02L 0:34.60 +4 Noel Callow 1000m Overall (0:08.72) (0:11.21) (0:11.30) (0:11.34) (0:11.48) (0:11.78) 6 2 DOYLE 2 65.7 0:08.53 1:05.94 [6] 0:57.41 [3] 0:46.15 [4] 0:34.87 [4] 0:23.53 [3]	2	5	SPIRIT OF BRODIE	5	65.8	0:08.52	1:05.31 [2]	0:56.79 [2]	0:45.49 [5]	0:34.00 [6]	0:22.70 [6]	0:11.50 [3]	0.38L	0:34.00	+9
Emily Lang 1000m Overall (0:08.40) (0:11.23) (0:11.27) (0:11.46) (0:11.66) 4 8 REVITUP CHARLIE 8 65.4 0:08.53 1:05.81 [4] 0:57.28 [4] 0:46.10 [3] 0:34.75 [3] 0:23.37 [4] 0:11.88 [5] 0.47L 0:34.75 +2 Karl Zechner 1000m Overall (0:08.53) (0:11.18) (0:11.35) (0:11.38) (0:11.49) (0:11.88) 5 1 MASTERPLAN 1 65.9 0:08.72 1:05.83 [5] 0:57.11 [6] 0:45.90 [6] 0:34.60 [5] 0:23.26 [5] 0:11.78 [6] 0.02L 0:34.60 +4 Noel Callow 1000m Overall (0:08.72) (0:11.21) (0:11.30) (0:11.34) (0:11.34) (0:11.48) (0:11.78) 6 2 DOYLE 2 65.7 0:08.53 1:05.94 [6] 0:57.41 [3] 0:46.15 [4] 0:34.87 [4] 0:23.53 [3] 0:12.13 [4] 0.11L 0:34.87 +6 Adin Thompson 1000m Overall (0:08.53) (0:11.26) (0:11.28) (0:11.28) (0:11.34) (0:11.40) (0:11.40) (0:11.86)			Cody Collis		400m	Overall	(0:08.52)	(0:11.30)	(0:11.49)	(0:11.30)	(0:11.20)	(0:11.50)			
4 8 REVITUP CHARLIE 8 65.4 0:08.53 1:05.81 [4] 0:57.28 [4] 0:46.10 [3] 0:34.75 [3] 0:23.37 [4] 0:11.88 [5] 0.47L 0:34.75 +2 Karl Zechner 1000m Overall (0:08.53) (0:11.18) (0:11.35) (0:11.38) (0:11.49) (0:11.88) 5 1 MASTERPLAN 1 65.9 0:08.72 1:05.83 [5] 0:57.11 [6] 0:45.90 [6] 0:34.60 [5] 0:23.26 [5] 0:11.78 [6] 0.02L 0:34.60 +4 Noel Callow 1000m Overall (0:08.72) (0:11.21) (0:11.30) (0:11.34) (0:11.48) (0:11.78 6 2 DOYLE 2 65.7 0:08.53 1:05.94 [6] 0:57.41 [3] 0:46.15 [4] 0:34.87 [4] 0:23.53 [3] 0:12.13 [4] 0.11L 0:34.87 +6 Adin Thompson 1000m Overall (0:08.53) (0:11.26) (0:11.28) (0:11.34) (0:11.40) (0:12.13) 0:12.13 0:12.13 0:11.86 [7] 0.17L 0:34.75 [7] 0:46.14 [7] 0:34.75 [7] 0:23.31 [8] 0:11.86 [7]	3	7	WASABI KICK	7	66.0	0:08.40	1:05.34 [3]	0:56.94 [1]	0:45.71 [2]	0:34.39 [2]	0:23.12 [2]	0:11.66 [2]	0.03L	0:34.39	+6
Karl Zechner 1000m Overall (0:08.53) (0:11.8) (0:11.35) (0:11.38) (0:11.49) (0:11.88) 5 1 MASTERPLAN 1 65.9 0:08.72 1:05.83 [5] 0:57.11 [6] 0:34.60 [5] 0:23.26 [5] 0:11.78 [6] 0.02L 0:34.60 +4 Noel Callow 1000m Overall (0:08.72) (0:11.21) (0:11.30) (0:11.34) (0:11.48) (0:11.78) 6 2 DOYLE 2 65.7 0:08.53 1:05.94 [6] 0:57.41 [3] 0:46.15 [4] 0:34.87 [4] 0:23.53 [3] 0:12.13 [4] 0.11L 0:34.87 +6 Adin Thompson 1000m Overall (0:08.53) (0:11.26) (0:11.28) (0:11.34) (0:11.40) (0:12.13) 7 9 BALLROOM BLITZ 9 66.2 0:08.80 1:06.11 [7] 0:57.31 [7] 0:46.14 [7] 0:34.75 [7] 0:23.31 [8] 0:11.86 [7] 0.17L 0:34.75 +1 Shania Willis 1000m Overall (0:08.80)			Emily Lang		1000m	Overall	(0:08.40)	(0:11.23)	(0:11.32)	(0:11.27)	(0:11.46)	(0:11.66)			
5 1 MASTERPLAN 1 65.9 0:08.72 1:05.83 [5] 0:57.11 [6] 0:45.90 [6] 0:34.60 [5] 0:23.26 [5] 0:11.78 [6] 0.02L 0:34.60 +4 Noel Callow 1000m Overall (0:08.72) (0:11.21) (0:11.30) (0:11.34) (0:11.48) (0:11.78) 6 2 DOYLE 2 65.7 0:08.53 1:05.94 [6] 0:57.41 [3] 0:46.15 [4] 0:34.87 [4] 0:23.53 [3] 0:12.13 [4] 0.11L 0:34.87 +6 Adin Thompson 1000m Overall (0:08.53) (0:11.28) (0:11.28) (0:11.34) (0:11.40) (0:12.13) 7 9 BALLROOM BLITZ 9 66.2 0:08.80 1:06.11 [7] 0:57.31 [7] 0:46.14 [7] 0:34.75 [7] 0:23.31 [8] 0:11.86 [7] 0.17L 0:34.75 +1 Shania Willis 1000m Overall (0:08.80) (0:11.39) (0:11.44) (0:11.45) (0:11.86) 8 3 PRINCE OF SOOVIEW 3 66	4	8	REVITUP CHARLIE	8	65.4	0:08.53	1:05.81 [4]	0:57.28 [4]	0:46.10 [3]	0:34.75 [3]	0:23.37 [4]	0:11.88 [5]	0.47L	0:34.75	+2
Noel Callow 1000m Overall (0:08.72) (0:11.21) (0:11.30) (0:11.34) (0:11.48) (0:11.78)			Karl Zechner		1000m	Overall	(0:08.53)	(0:11.18)	(0:11.35)	(0:11.38)	(0:11.49)	(0:11.88)			
6 2 DOYLE 2 65.7 0:08.53 1:05.94 [6] 0:57.41 [3] 0:46.15 [4] 0:34.87 [4] 0:23.53 [3] 0:12.13 [4] 0.11L 0:34.87 +6 Adin Thompson 1000m Overall (0:08.53) (0:11.26) (0:11.28) (0:11.34) (0:11.40) (0:12.13) 7 9 BALLROOM BLITZ 9 66.2 0:08.80 1:06.11 [7] 0:57.31 [7] 0:46.14 [7] 0:34.75 [7] 0:23.31 [8] 0:11.86 [7] 0.17L 0:34.75 +1 Shania Willis 1000m Overall (0:08.80) (0:11.17) (0:11.39) (0:11.44) (0:11.45) (0:11.86) 8 3 PRINCE OF SOOVIEW 3 66.0 0:08.92 1:06.22 [8] 0:57.30 [8] 0:46.03 [8] 0:34.79 [8] 0:23.46 [7] 0:11.96 [8] 0.11L 0:34.79 +4 Jai Williams 1000m Overall (0:08.92) (0:11.27) (0:11.24) (0:11.33) (0:11.50) (0:11.96) 9 4 RISKY INVESTMENT 4 65.1 0:09.03 1:06.70 [9] 0:57.67 [9] 0:46.41 [9] 0:35.15 [9] 0:23.67 [9] 0:12.08 [9] 0.48L 0:35.15 +3	5	1	MASTERPLAN	1	65.9	0:08.72	1:05.83 [5]	0:57.11 [6]	0:45.90 [6]	0:34.60 [5]	0:23.26 [5]	0:11.78 [6]	0.02L	0:34.60	+4
Adin Thompson 1000m Overall (0:08.53) (0:11.26) (0:11.28) (0:11.34) (0:11.40) (0:12.13) 7 9 BALLROOM BLITZ 9 66.2 0:08.80 1:06.11 [7] 0:57.31 [7] 0:46.14 [7] 0:34.75 [7] 0:23.31 [8] 0:11.86 [7] 0.17L 0:34.75 +1 Shania Willis 1000m Overall (0:08.80) (0:11.17) (0:11.39) (0:11.44) (0:11.45) (0:11.86) 8 3 PRINCE OF SOOVIEW 3 66.0 0:08.92 1:06.22 [8] 0:57.30 [8] 0:46.03 [8] 0:34.79 [8] 0:23.46 [7] 0:11.96 [8] 0.11L 0:34.79 +4 Jai Williams 1000m Overall (0:08.92) (0:11.27) (0:11.24) (0:11.33) (0:11.50) (0:11.96) 9 4 RISKY INVESTMENT 4 65.1 0:09.03 1:06.70 [9] 0:57.67 [9] 0:46.41 [9] 0:35.15 [9] 0:23.67 [9] 0:12.08 [9] 0.48L 0:35.15 +3			Noel Callow		1000m	Overall	(0:08.72)	(0:11.21)	(0:11.30)	(0:11.34)	(0:11.48)	(0:11.78)			
7 9 BALLROOM BLITZ 9 66.2 0:08.80 1:06.11 [7] 0:57.31 [7] 0:46.14 [7] 0:34.75 [7] 0:23.31 [8] 0:11.86 [7] 0.17L 0:34.75 +1 Shania Willis 1000m Overall (0:08.80) (0:11.17) (0:11.39) (0:11.44) (0:11.45) (0:11.86) 8 3 PRINCE OF SOOVIEW 3 66.0 0:08.92 1:06.22 [8] 0:57.30 [8] 0:46.03 [8] 0:34.79 [8] 0:23.46 [7] 0:11.96 [8] 0.11L 0:34.79 +4 Jai Williams 1000m Overall (0:08.92) (0:11.27) (0:11.24) (0:11.33) (0:11.50) (0:11.96) 9 4 RISKY INVESTMENT 4 65.1 0:09.03 1:06.70 [9] 0:57.67 [9] 0:46.41 [9] 0:35.15 [9] 0:23.67 [9] 0:12.08 [9] 0.48L 0:35.15 +3	6	2	DOYLE	2	65.7	0:08.53	1:05.94 [6]	0:57.41 [3]	0:46.15 [4]	0:34.87 [4]	0:23.53 [3]	0:12.13 [4]	0.11L	0:34.87	+6
Shania Willis 1000m Overall (0:08.80) (0:11.17) (0:11.39) (0:11.44) (0:11.45) (0:11.86) 8 3 PRINCE OF SOOVIEW 3 66.0 0:08.92 1:06.22 [8] 0:57.30 [8] 0:46.03 [8] 0:34.79 [8] 0:23.46 [7] 0:11.96 [8] 0.11L 0:34.79 +4 Jai Williams 1000m Overall (0:08.92) (0:11.27) (0:11.24) (0:11.33) (0:11.50) (0:11.96) 9 4 RISKY INVESTMENT 4 65.1 0:09.03 1:06.70 [9] 0:57.67 [9] 0:46.41 [9] 0:35.15 [9] 0:23.67 [9] 0:12.08 [9] 0.48L 0:35.15 +3			Adin Thompson		1000m	Overall	(0:08.53)	(0:11.26)	(0:11.28)	(0:11.34)	(0:11.40)	(0:12.13)			
8 3 PRINCE OF SOOVIEW 3 66.0 0:08.92 1:06.22 [8] 0:57.30 [8] 0:46.03 [8] 0:34.79 [8] 0:23.46 [7] 0:11.96 [8] 0.11L 0:34.79 +4 Jai Williams 1000m Overall (0:08.92) (0:11.27) (0:11.24) (0:11.33) (0:11.50) (0:11.96) 9 4 RISKY INVESTMENT 4 65.1 0:09.03 1:06.70 [9] 0:57.67 [9] 0:46.41 [9] 0:35.15 [9] 0:23.67 [9] 0:12.08 [9] 0.48L 0:35.15 +3	7	9	BALLROOM BLITZ	9	66.2	0:08.80	1:06.11 [7]	0:57.31 [7]	0:46.14 [7]	0:34.75 [7]	0:23.31 [8]	0:11.86 [7]	0.17L	0:34.75	+1
Jai Williams 1000m Overall (0:08.92) (0:11.27) (0:11.24) (0:11.33) (0:11.50) (0:11.96) 9 4 RISKY INVESTMENT 4 65.1 0:09.03 1:06.70 [9] 0:57.67 [9] 0:46.41 [9] 0:35.15 [9] 0:23.67 [9] 0:12.08 [9] 0.48L 0:35.15 +3			Shania Willis		1000m	Overall	(0:08.80)	(0:11.17)	(0:11.39)	(0:11.44)	(0:11.45)	(0:11.86)			
9 4 RISKY INVESTMENT 4 65.1 0:09.03 1:06.70 [9] 0:57.67 [9] 0:46.41 [9] 0:35.15 [9] 0:23.67 [9] 0:12.08 [9] 0.48L 0:35.15 +3	8	3	PRINCE OF SOOVIEW	3	66.0	0:08.92	1:06.22 [8]	0:57.30 [8]	0:46.03 [8]	0:34.79 [8]	0:23.46 [7]	0:11.96 [8]	0.11L	0:34.79	+4
			Jai Williams		1000m	Overall	(0:08.92)	(0:11.27)	(0:11.24)	(0:11.33)	(0:11.50)	(0:11.96)			
Dale Smith 1000m Overall (0:09.03) (0:11.26) (0:11.48) (0:11.59) (0:12.08)	9	4	RISKY INVESTMENT	4	65.1	0:09.03	1:06.70 [9]	0:57.67 [9]	0:46.41 [9]	0:35.15 [9]	0:23.67 [9]	0:12.08 [9]	0.48L	0:35.15	+3
			Dale Smith		1000m	Overall	(0:09.03)	(0:11.26)	(0:11.26)	(0:11.48)	(0:11.59)	(0:12.08)			

Report Created: Sat 9 March 2024 13:28 GMT+10 (Note: Timing is based on position data)

[] Ranking at each section and finish .:-..- No data available at this section

No data available

NA

DNF Did not finishDNT Did not track

Saddle cloth number

SCN



Page 1/10



Horse/Jockey Name Final Rank 1 Fastest Section Time (Section) Top Speed [km/h] (Section) Race State Beachside Babe 0:08.56 (Overall) 67.9 (1000m) Finished



Ipswich QLD Professional

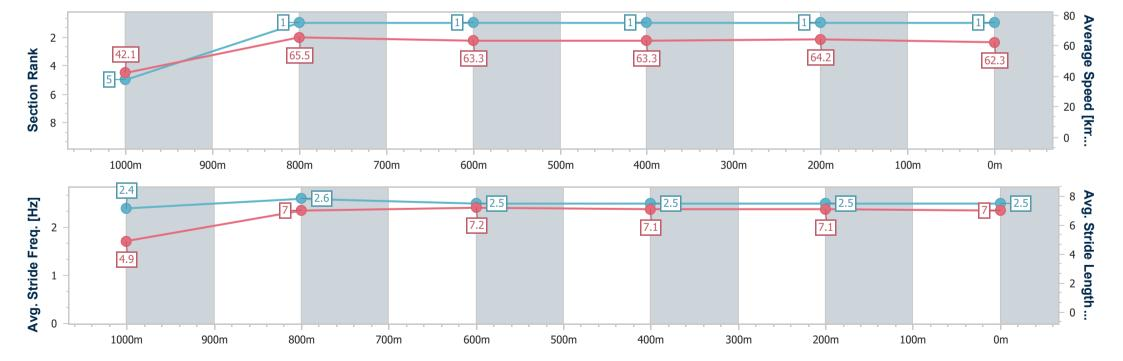
Race 4: IPSWICH PARTY HIRE QTIS Three-Year-Old BENCHMARK 65 Handicap - 1100m



09 March 2024 - 13:04

Track Rating: Soft 5, Weather: Fine, Rail Position: +10m

Section	Overall	1000m	800m	600m	400m	200m			
Section Times	1:04.93 [1] (0:08.56)	0:56.37 [5] (0:10.97)	0:45.40 [1] (0:11.33)	0:34.07 [1] (0:11.32)	0:22.75 [1] (0:11.19)	0:11.56 [1] (0:11.56)			
Average Speed [km/h]	42.1	65.5	63.3	63.3	64.2	62.3			
Top Speed [km/h]	67.7	67.9	63.7	64.1	64.8	64.3			
Avg. Dist. to Rail [m]	4.5	0.9	1.5	1.1	0.6	1.3			
Avg. Stride Freq. [Hz]	2.4	2.6	2.5	2.5	2.5	2.5			
Avg. Stride Length [m]	4.9	7.0	7.2	7.1	7.1	7.0			



Report Created: Sat 9 March 2024 13:28 GMT+10

No data available at this section

[] Ranking at each section and finish

NA No data available

-0----





Horse/Jockey Name **Spirit Of Brodie Final Rank** 2 0:08.52 (Overall) **Fastest Section Time (Section)** Top Speed [km/h] (Section) 65.8 (400m) Race State Finished



Ipswich QLD Professional

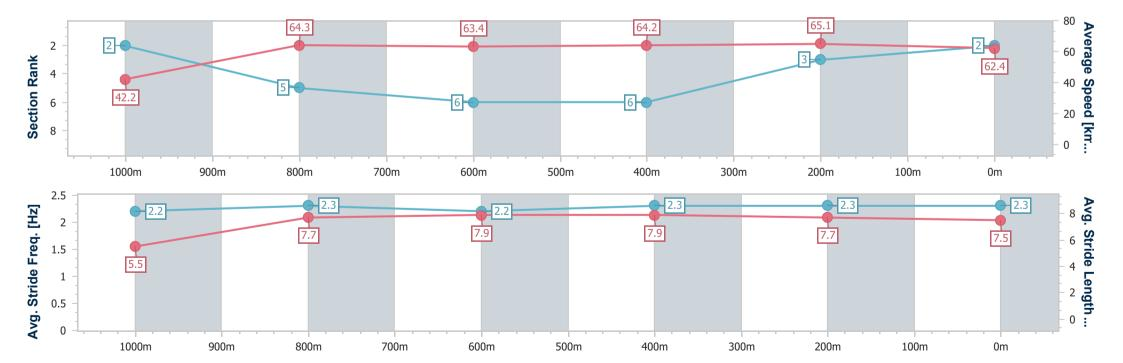
Race 4: IPSWICH PARTY HIRE QTIS Three-Year-Old **BENCHMARK 65 Handicap - 1100m**



09 March 2024 - 13:04

Track Rating: Soft 5, Weather: Fine, Rail Position: +10m

Section	Overall	1000m	800m	600m	400m	200m
Section Times	1:05.31 [2] (0:08.52)	0:56.79 [2] (0:11.30)	0:45.49 [5] (0:11.49)	0:34.00 [6] (0:11.30)	0:22.70 [6] (0:11.20)	0:11.50 [3] (0:11.50)
Average Speed [km/h]	42.2	64.3	63.4	64.2	65.1	62.4
Top Speed [km/h]	61.7	65.3	64.5	65.3	65.8	64.6
Avg. Dist. to Rail [m]	7.3	3.3	2.7	1.8	3.9	4.3
Avg. Stride Freq. [Hz]	2.2	2.3	2.2	2.3	2.3	2.3
Avg. Stride Length [m]	5.5	7.7	7.9	7.9	7.7	7.5



Report Created: Sat 9 March 2024 13:28 GMT+10

[] Ranking at each section and finish

No data available at this section NA No data available

-0----





Horse/Jockey Name Wasabi Kick Final Rank 3 Fastest Section Time (Section) 0:08.40 (Overall) Top Speed [km/h] (Section) 66.0 (1000m) Race State Finished



Ipswich QLD Professional

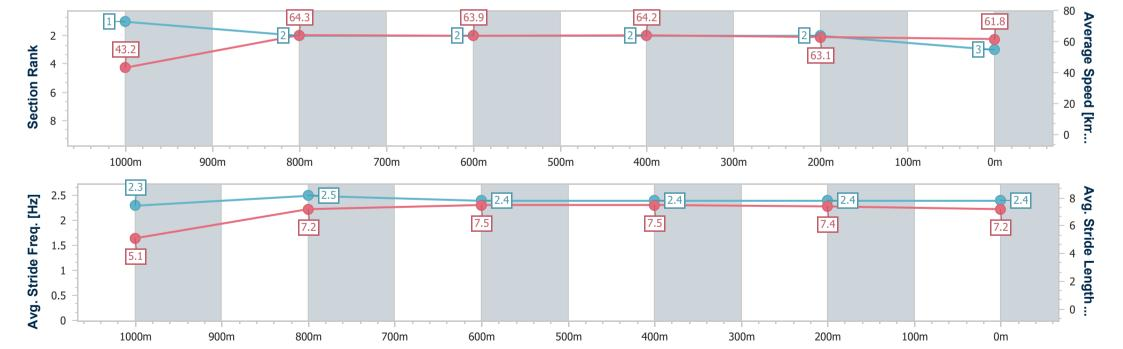
Race 4: IPSWICH PARTY HIRE QTIS Three-Year-Old BENCHMARK 65 Handicap - 1100m



09 March 2024 - 13:04

Track Rating: Soft 5, Weather: Fine, Rail Position: +10m

Section	Overall	1000m	800m	600m	400m	200m
Section Times	1:05.34 [3] (0:08.40)	0:56.94 [1] (0:11.23)	0:45.71 [2] (0:11.32)	0:34.39 [2] (0:11.27)	0:23.12 [2] (0:11.46)	0:11.66 [2] (0:11.66)
Average Speed [km/h]	43.2	64.3	63.9	64.2	63.1	61.8
Top Speed [km/h]	63.6	66.0	64.6	64.5	64.1	63.0
Avg. Dist. to Rail [m]	6.9	2.4	0.7	0.6	1.6	2.2
Avg. Stride Freq. [Hz]	2.3	2.5	2.4	2.4	2.4	2.4
Avg. Stride Length [m]	5.1	7.2	7.5	7.5	7.4	7.2



Report Created: Sat 9 March 2024 13:28 GMT+10

[] Ranking at each section and finish

-:--- No data available at this section





Horse/Jockey Name Revitup Charlie Final Rank 4 Fastest Section Time (Section) 0:08.53 (Overall) Top Speed [km/h] (Section) 65.4 (1000m) Race State Finished



Ipswich QLD Professional

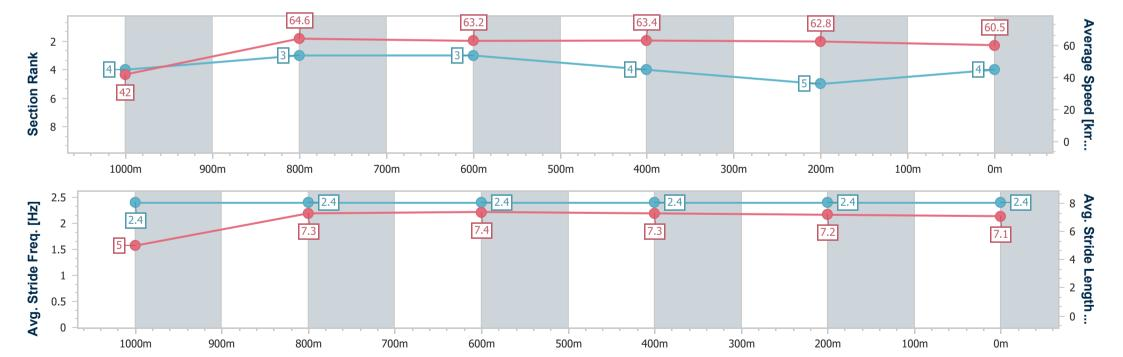
Race 4: IPSWICH PARTY HIRE QTIS Three-Year-Old BENCHMARK 65 Handicap - 1100m



09 March 2024 - 13:04

Track Rating: Soft 5, Weather: Fine, Rail Position: +10m

Section	Overall	1000m	800m	600m	400m	200m
Section Times	1:05.81 [4] (0:08.53)	0:57.28 [4] (0:11.18)	0:46.10 [3] (0:11.35)	0:34.75 [3] (0:11.38)	0:23.37 [4] (0:11.49)	0:11.88 [5] (0:11.88)
Average Speed [km/h]	42.0	64.6	63.2	63.4	62.8	60.5
Top Speed [km/h]	63.1	65.4	64.2	64.1	63.9	62.2
Avg. Dist. to Rail [m]	3.3	0.9	0.9	0.6	0.4	0.5
Avg. Stride Freq. [Hz]	2.4	2.4	2.4	2.4	2.4	2.4
Avg. Stride Length [m]	5.0	7.3	7.4	7.3	7.2	7.1



Report Created: Sat 9 March 2024 13:28 GMT+10

[] Ranking at each section and finish

-:--- No data available at this section

NA No data available



Page 5/10



Horse/Jockey Name	Masterplan
Final Rank	5
Fastest Section Time (Section)	0:08.72 (Overall)
Top Speed [km/h] (Section)	65.9 (1000m)
Race State	Finished



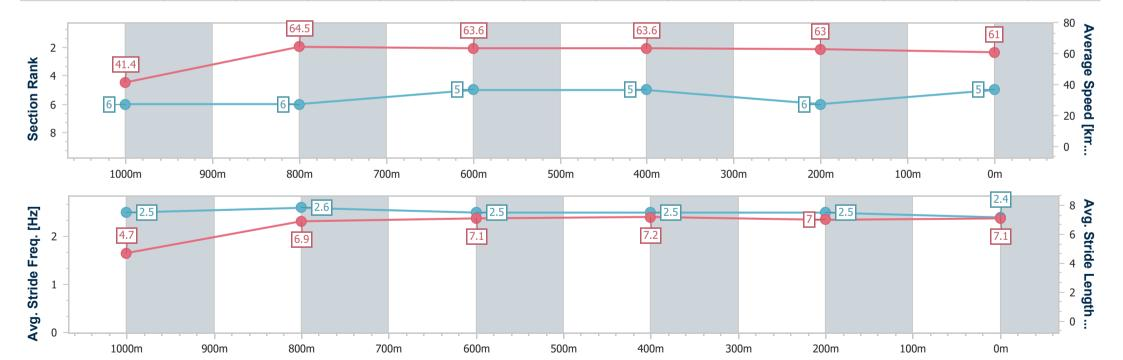
Race 4: IPSWICH PARTY HIRE QTIS Three-Year-Old BENCHMARK 65 Handicap - 1100m



09 March 2024 - 13:04

Track Rating: Soft 5, Weather: Fine, Rail Position: +10m

Section	Overall	1000m	800m	600m	400m	200m
Section Times	1:05.83 [5] (0:08.72)	0:57.11 [6] (0:11.21)	0:45.90 [6] (0:11.30)	0:34.60 [5] (0:11.34)	0:23.26 [5] (0:11.48)	0:11.78 [6] (0:11.78)
Average Speed [km/h]	41.4	64.5	63.6	63.6	63.0	61.0
Top Speed [km/h]	63.4	65.9	64.6	64.3	63.8	62.9
Avg. Dist. to Rail [m]	6.7	2.3	0.6	0.3	1.4	1.2
Avg. Stride Freq. [Hz]	2.5	2.6	2.5	2.5	2.5	2.4
Avg. Stride Length [m]	4.7	6.9	7.1	7.2	7.0	7.1



Report Created: Sat 9 March 2024 13:28 GMT+10

[] Ranking at each section and finish

-:--- No data available at this section

NA No data available



Page 6/10



Horse/Jockey Name	Doyle
Final Rank	6
Fastest Section Time (Section)	0:08.53 (Overall)
Top Speed [km/h] (Section)	65.7 (1000m)
Race State	Finished



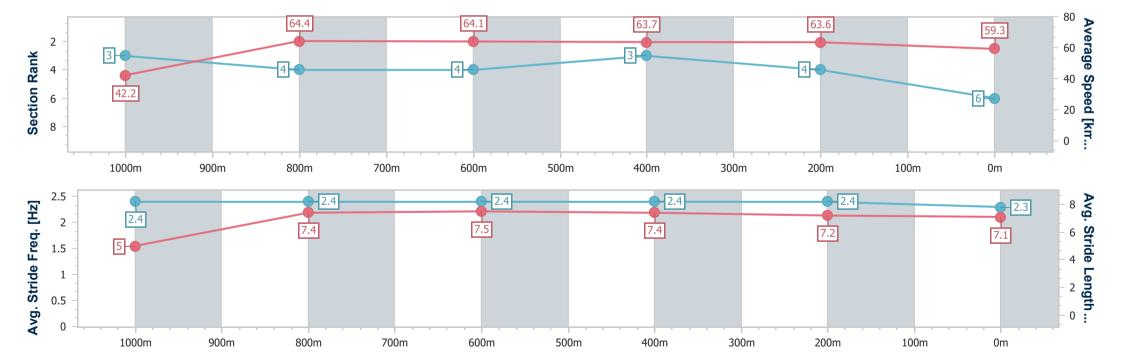
Race 4: IPSWICH PARTY HIRE QTIS Three-Year-Old BENCHMARK 65 Handicap - 1100m



09 March 2024 - 13:04

Track Rating: Soft 5, Weather: Fine, Rail Position: +10m

Section	Overall	1000m	800m	600m	400m	200m
Section Times	1:05.94 [6] (0:08.53)	0:57.41 [3] (0:11.26)	0:46.15 [4] (0:11.28)	0:34.87 [4] (0:11.34)	0:23.53 [3] (0:11.40)	0:12.13 [4] (0:12.13)
Average Speed [km/h]	42.2	64.4	64.1	63.7	63.6	59.3
Top Speed [km/h]	64.0	65.7	64.8	64.0	64.5	62.3
Avg. Dist. to Rail [m]	4.0	1.5	0.6	0.7	2.1	2.5
Avg. Stride Freq. [Hz]	2.4	2.4	2.4	2.4	2.4	2.3
Avg. Stride Length [m]	5.0	7.4	7.5	7.4	7.2	7.1



Report Created: Sat 9 March 2024 13:28 GMT+10

[] Ranking at each section and finish

-:--- No data available at this section





Horse/Jockey Name	Ballroom Blitz
Final Rank	7
Fastest Section Time (Section)	0:08.80 (Overall)
Top Speed [km/h] (Section)	66.2 (1000m)
Race State	Finished



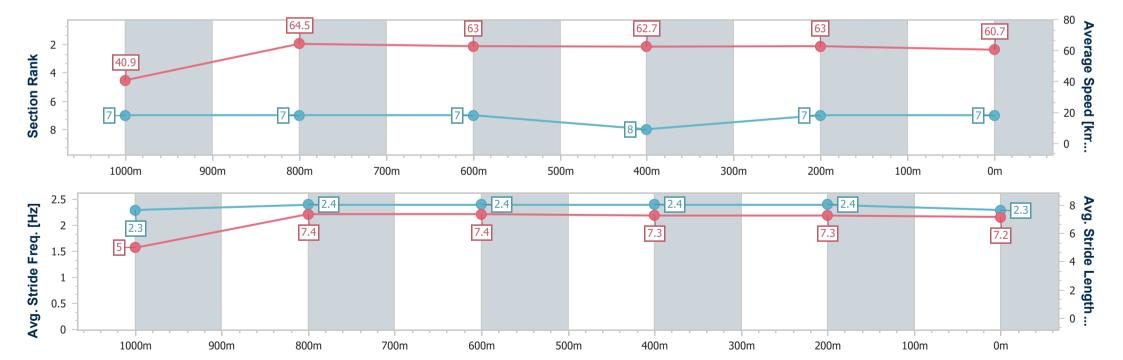
Race 4: IPSWICH PARTY HIRE QTIS Three-Year-Old BENCHMARK 65 Handicap - 1100m



09 March 2024 - 13:04

Track Rating: Soft 5, Weather: Fine, Rail Position: +10m

Section	Overall	1000m	800m	600m	400m	200m
Section Times	1:06.11 [7] (0:08.80)	0:57.31 [7] (0:11.17)	0:46.14 [7] (0:11.39)	0:34.75 [7] (0:11.44)	0:23.31 [8] (0:11.45)	0:11.86 [7] (0:11.86)
Average Speed [km/h]	40.9	64.5	63.0	62.7	63.0	60.7
Top Speed [km/h]	63.0	66.2	64.9	64.2	63.4	63.0
Avg. Dist. to Rail [m]	2.5	1.3	0.8	1.2	0.3	0.5
Avg. Stride Freq. [Hz]	2.3	2.4	2.4	2.4	2.4	2.3
Avg. Stride Length [m]	5.0	7.4	7.4	7.3	7.3	7.2



Report Created: Sat 9 March 2024 13:28 GMT+10

[] Ranking at each section and finish

-:--- No data available at this section

NA No data available



Page 8/10



Horse/Jockey Name Prince Of Sooview Final Rank 8 Fastest Section Time (Section) 0:08.92 (Overall) Top Speed [km/h] (Section) 66.0 (1000m) Race State Finished



Ipswich QLD Professional

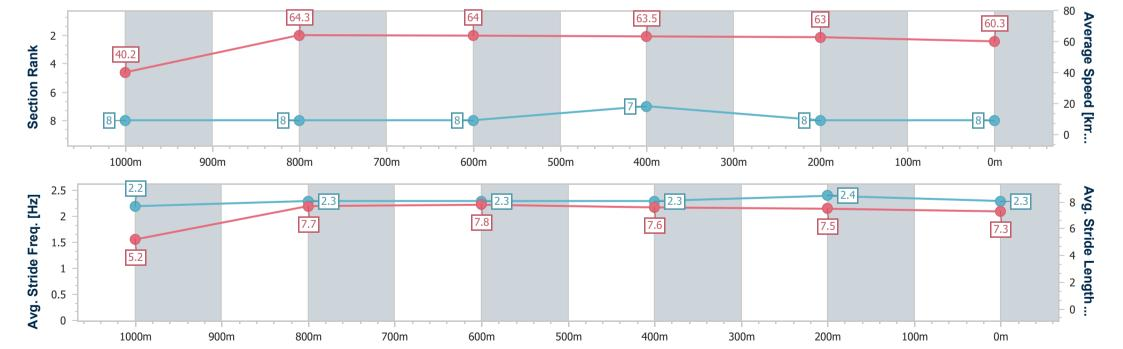
Race 4: IPSWICH PARTY HIRE QTIS Three-Year-Old BENCHMARK 65 Handicap - 1100m



09 March 2024 - 13:04

Track Rating: Soft 5, Weather: Fine, Rail Position: +10m

Section	Overall	1000m	800m	600m	400m	200m
Section Times	1:06.22 [8] (0:08.92)	0:57.30 [8] (0:11.27)	0:46.03 [8] (0:11.24)	0:34.79 [8] (0:11.33)	0:23.46 [7] (0:11.50)	0:11.96 [8] (0:11.96)
Average Speed [kn	n/h] 40.2	64.3	64.0	63.5	63.0	60.3
Top Speed [km/h	n] 63.6	66.0	64.9	64.7	64.6	62.0
Avg. Dist. to Rail	m] 8.7	1.5	0.4	0.5	2.0	2.1
Avg. Stride Freq. [Hz] 2.2	2.3	2.3	2.3	2.4	2.3
Avg. Stride Length	[m] 5.2	7.7	7.8	7.6	7.5	7.3



Report Created: Sat 9 March 2024 13:28 GMT+10

[] Ranking at each section and finish

-:--- No data available at this section

NA No data available



Page 9/10



Horse/Jockey Name Risky Investment Final Rank 9 Fastest Section Time (Section) 0:09.03 (Overall) Top Speed [km/h] (Section) 65.1 (1000m) Race State Finished



Ipswich QLD Professional

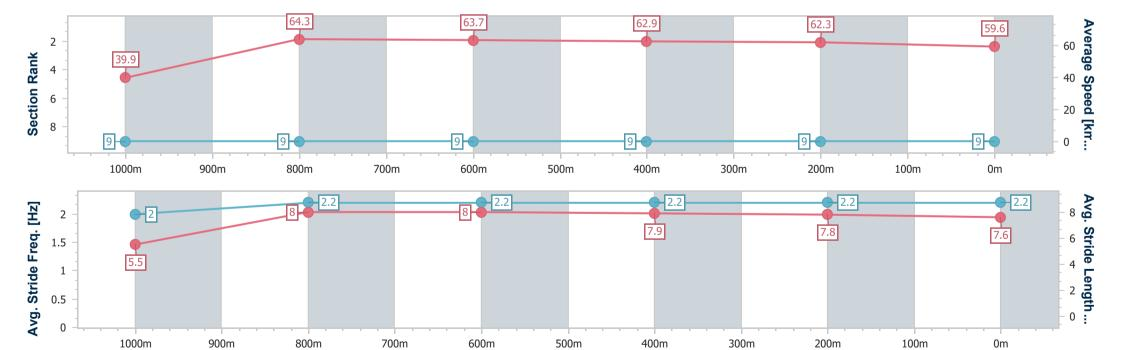
Race 4: IPSWICH PARTY HIRE QTIS Three-Year-Old BENCHMARK 65 Handicap - 1100m



09 March 2024 - 13:04

Track Rating: Soft 5, Weather: Fine, Rail Position: +10m

Section	Overall	1000m	800m	600m	400m	200m
Section Times	1:06.70 [9] (0:09.03)	0:57.67 [9] (0:11.26)	0:46.41 [9] (0:11.26)	0:35.15 [9] (0:11.48)	0:23.67 [9] (0:11.59)	0:12.08 [9] (0:12.08)
Average Speed [km/h]	39.9	64.3	63.7	62.9	62.3	59.6
Top Speed [km/h]	63.4	65.1	64.2	63.9	62.9	61.9
Avg. Dist. to Rail [m]	6.9	0.8	0.7	1.0	1.0	0.6
Avg. Stride Freq. [Hz]	2.0	2.2	2.2	2.2	2.2	2.2
Avg. Stride Length [m]	5.5	8.0	8.0	7.9	7.8	7.6



Report Created: Sat 9 March 2024 13:28 GMT+10

[] Ranking at each section and finish

-:--- No data available at this section

NA No data available



Page 10/10



Race 5: GREAT NORTHERN Maiden Plate - 1100m





Track Rating: Soft 5, Weather: Fine, Rail Position: +10m

Section Field		5				Overall 1:05.97 (0:08.16)	1000m 0:57.81 (0:10.85)	800m 0:46.96 (0:11.11)	600m 0:35.85 (0:11.79)	400m 0:24.06 (0:11.98)	200m 0:12.08 (0:12.08)		Last 600m 0:35.85	
Rank	TAB	B Horse/Jockey	Barrier	Top Speed [km/h]	Fastest Section							Margin		Distance Travelled [m]
1	4	STORM FORCE TEN	4	67.5	0:08.44	1:05.97 [1]	0:57.53 [4]	0:46.58 [5]	0:35.51 [4]	0:23.70 [4]	0:11.97 [2]	1:05.97	0:35.51	
		Cody Collis		1000m	Overall	(0:08.44)	(0:10.95)	(0:11.07)	(0:11.81)	(0:11.73)	(0:11.97)			
2	6	LA STELLA ATLETA	6	67.8	0:08.60	1:06.01 [2]	0:57.41 [8]	0:46.66 [4]	0:35.60 [3]	0:23.86 [3]	0:11.99 [4]	0.04L	0:35.60	-5
		Micheal Hellyer		1000m	Overall	(0:08.60)	(0:10.75)	(0:11.06)	(0:11.74)	(0:11.87)	(0:11.99)			
3	13	HI JULES	13	66.5	0:08.47	1:06.04 [3]	0:57.57 [6]	0:46.60 [6]	0:35.51 [6]	0:23.68 [6]	0:12.04 [3]	0.03L	0:35.51	-4
		Andrew Spinks		1000m	Overall	(0:08.47)	(0:10.97)	(0:11.09)	(0:11.83)	(0:11.64)	(0:12.04)			
4	8	ANTILLES	8	67.0	0:08.62	1:06.19 [4]	0:57.57 [9]	0:46.64 [8]	0:35.43 [8]	0:23.70 [7]	0:11.91 [6]	0.15L	0:35.43	+3
		Shania Willis		1000m	Overall	(0:08.62)	(0:10.93)	(0:11.21)	(0:11.73)	(0:11.79)	(0:11.91)			
5	5	DARE I SAY	5	67.3	0:08.46	1:06.28 [5]	0:57.82 [5]	0:46.78 [7]	0:35.52 [7]	0:23.59 [8]	0:11.87 [8]	0.09L	0:35.52	+6
		Adin Thompson		1000m	Overall	(0:08.46)	(0:11.04)	(0:11.26)	(0:11.93)	(0:11.72)	(0:11.87)			
6	3	KING OF THE VIBE	3	67.9	0:08.16	1:06.43 [6]	0:58.27 [1]	0:47.42 [1]	0:36.31 [1]	0:24.52 [1]	0:12.54 [1]	0.15L	0:36.31	-2
		Jag Guthmann-Chester		1000m	Overall	(0:08.16)	(0:10.85)	(0:11.11)	(0:11.79)	(0:11.98)	(0:12.54)			
7	10	QUEEN OF DARK	10	67.1	0:08.31	1:06.52 [7]	0:58.21 [2]	0:47.28 [3]	0:36.02 [5]	0:24.16 [5]	0:12.11 [7]	0.09L	0:36.02	+1
		Dale Smith		1000m	Overall	(0:08.31)	(0:10.93)	(0:11.26)	(0:11.86)	(0:12.05)	(0:12.11)			
8	1	LORIKEET	1	65.1	0:08.52	1:06.59 [8]	0:58.07 [7]	0:46.78 [10]	0:35.53 [10]	0:23.86 [9]	0:11.90 [9]	0.07L	0:35.53	+2
		Casey Waddell		1000m	Overall	(0:08.52)	(0:11.29)	(0:11.25)	(0:11.67)	(0:11.96)	(0:11.90)			
9	11	EXCEED TO AMBITION	11	68.7	0:08.36	1:07.41 [9]	0:59.05 [3]	0:48.30 [2]	0:37.11 [2]	0:25.30 [2]	0:13.18 [5]	0.82L	0:37.11	+3
		Jai Williams		1000m	Overall	(0:08.36)	(0:10.75)	(0:11.19)	(0:11.81)	(0:12.12)	(0:13.18)			
10	7	LUVYABUNCHES Savannah McCann	7	67.1 1000m	0:08.63 Overall	1:08.61 [10] (0:08.63)	0:59.98 [10] (0:10.97)	0:49.01 [9] (0:11.23)	0:37.78 [9] (0:12.00)	0:25.78 [10] (0:12.62)	0:13.16 [10] (0:13.16)	1.2L	0:37.78	-3

Scratched: Paper Cowboy (#2), More Than You (#9), Ballroom Blitz (#12)

Report Created: Sat 9 March 2024 14:02 GMT+10 (Note: Timing is based on position data)

[] Ranking at each section and finish No data available at this section

No data available

NA

SCN Saddle cloth number Did not finish

DNF DNT Did not track



Page 1/11



Horse/Jockey Name Final Rank Fastest Section Time (Section) Top Speed [km/h] (Section) Race State Storm Force Ten 0:08.44 (Overall) 67.5 (1000m) Finished



Ipswich QLD Professional

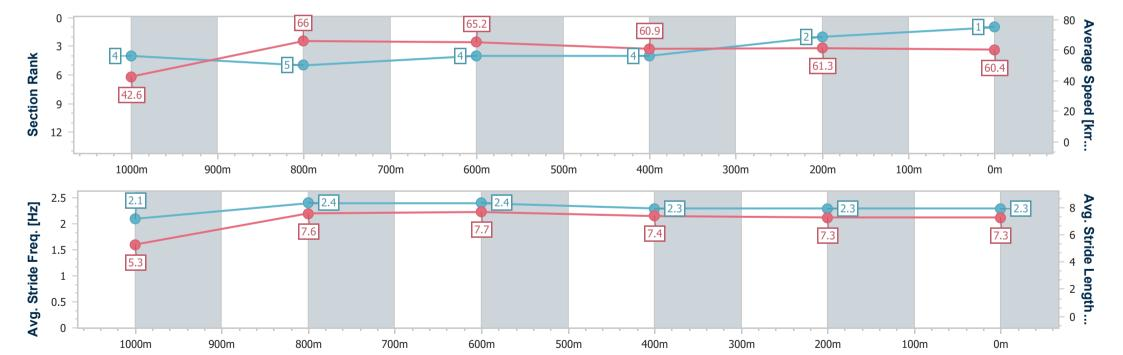
Race 5: GREAT NORTHERN Maiden Plate - 1100m



09 March 2024 - 13:43

Track Rating: Soft 5, Weather: Fine, Rail Position: +10m

Section	Overall	1000m	800m	600m	400m	200m			
Section Times	1:05.97 [1] (0:08.44)	0:57.53 [4] (0:10.95)	0:46.58 [5] (0:11.07)	0:35.51 [4] (0:11.81)	0:23.70 [4] (0:11.73)	0:11.97 [2] (0:11.97)			
Average Speed [km/h]	42.6	66.0	65.2	60.9	61.3	60.4			
Top Speed [km/h]	63.8	67.5	65.6	63.6	63.7	62.9			
Avg. Dist. to Rail [m]	3.0	1.5	0.5	0.3	1.3	3.0			
Avg. Stride Freq. [Hz]	2.1	2.4	2.4	2.3	2.3	2.3			
Avg. Stride Length [m]	5.3	7.6	7.7	7.4	7.3	7.3			



Report Created: Sat 9 March 2024 14:02 GMT+10

[] Ranking at each section and finish

-:--- No data available at this section





Horse/Jockey Name	La Stella Atleta
Final Rank	2
Fastest Section Time (Section)	0:08.60 (Overall)
Top Speed [km/h] (Section)	67.8 (1000m)
Race State	Finished



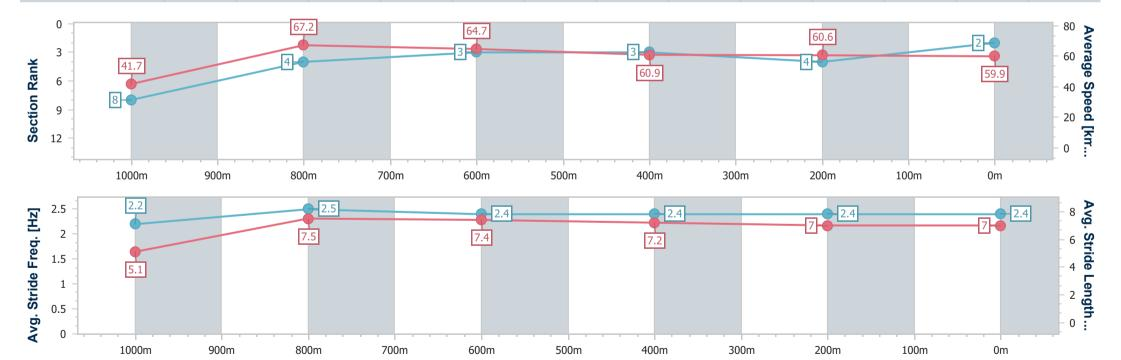
Race 5: GREAT NORTHERN Maiden Plate - 1100m



09 March 2024 - 13:43

Track Rating: Soft 5, Weather: Fine, Rail Position: +10m

Section	Overall	1000m	800m	600m	400m	200m
Section Times	1:06.01 [2] (0:08.60)	0:57.41 [8] (0:10.75)	0:46.66 [4] (0:11.06)	0:35.60 [3] (0:11.74)	0:23.86 [3] (0:11.87)	0:11.99 [4] (0:11.99)
Average Speed [km/h]	41.7	67.2	64.7	60.9	60.6	59.9
Top Speed [km/h]	67.2	67.8	66.8	63.1	61.3	61.0
Avg. Dist. to Rail [m]	5.7	1.7	1.7	1.9	1.2	0.5
Avg. Stride Freq. [Hz]	2.2	2.5	2.4	2.4	2.4	2.4
Avg. Stride Length [m]	5.1	7.5	7.4	7.2	7.0	7.0



Report Created: Sat 9 March 2024 14:02 GMT+10

[] Ranking at each section and finish

-:--- No data available at this section





Horse/Jockey Name Hi Jules Final Rank 3 Fastest Section Time (Section) Top Speed [km/h] (Section) Race State Hi Jules 6:008.47 (Overall) Finished



Ipswich QLD Professional

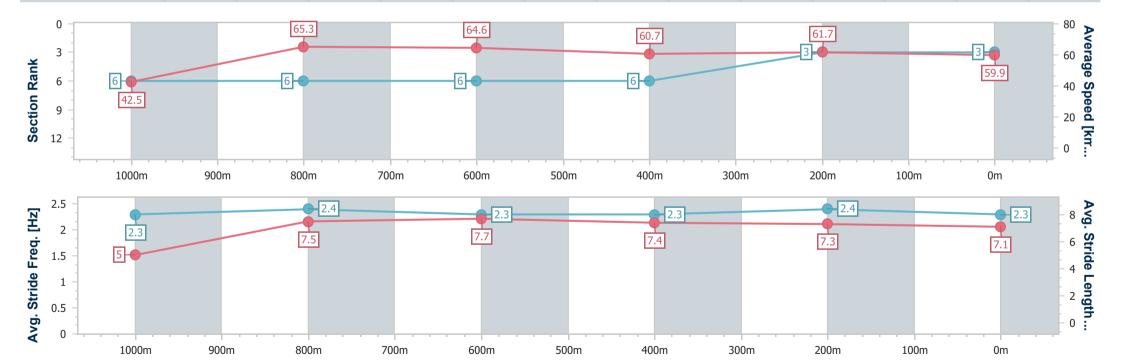
Race 5: GREAT NORTHERN Maiden Plate - 1100m



09 March 2024 - 13:43

Track Rating: Soft 5, Weather: Fine, Rail Position: +10m

Section	Overall	1000m	800m	600m	400m	200m
Section Times	1:06.04 [3] (0:08.47)	0:57.57 [6] (0:10.97)	0:46.60 [6] (0:11.09)	0:35.51 [6] (0:11.83)	0:23.68 [6] (0:11.64)	0:12.04 [3] (0:12.04)
Average Speed [km/h]	42.5	65.3	64.6	60.7	61.7	59.9
Top Speed [km/h]	64.5	66.5	66.0	62.6	63.0	61.9
Avg. Dist. to Rail [m]	1.6	1.3	1.5	1.2	0.8	2.0
Avg. Stride Freq. [Hz]	2.3	2.4	2.3	2.3	2.4	2.3
Avg. Stride Length [m]	5.0	7.5	7.7	7.4	7.3	7.1



Report Created: Sat 9 March 2024 14:02 GMT+10

[] Ranking at each section and finish

-:--- No data available at this section





Horse/Jockey Name Antilles Final Rank 4 Fastest Section Time (Section) 0:08.62 (Overall) Top Speed [km/h] (Section) 67.0 (1000m) Race State Finished



Ipswich QLD Professional

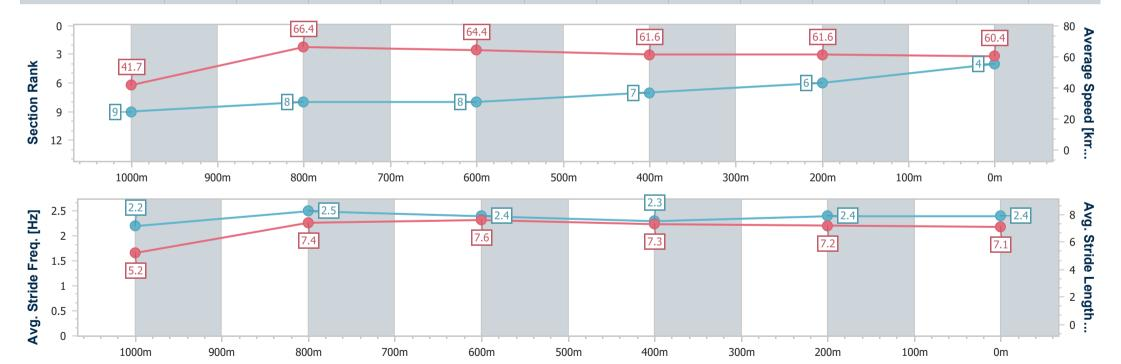
Race 5: GREAT NORTHERN Maiden Plate - 1100m



09 March 2024 - 13:43

Track Rating: Soft 5, Weather: Fine, Rail Position: +10m

Section	Overall	1000m	800m	600m	400m	200m
Section Times	1:06.19 [4] (0:08.62)	0:57.57 [9] (0:10.93)	0:46.64 [8] (0:11.21)	0:35.43 [8] (0:11.73)	0:23.70 [7] (0:11.79)	0:11.91 [6] (0:11.91)
Average Speed [km/h]	41.7	66.4	64.4	61.6	61.6	60.4
Top Speed [km/h]	65.0	67.0	66.4	64.2	62.3	61.4
Avg. Dist. to Rail [m]	6.9	3.8	1.1	1.1	3.0	6.7
Avg. Stride Freq. [Hz]	2.2	2.5	2.4	2.3	2.4	2.4
Avg. Stride Length [m]	5.2	7.4	7.6	7.3	7.2	7.1



Report Created: Sat 9 March 2024 14:02 GMT+10

[] Ranking at each section and finish

-:--- No data available at this section





Horse/Jockey Name Dare I Say Final Rank 5 Fastest Section Time (Section) Top Speed [km/h] (Section) Race State Dare I Say 67.3 (1000m) Finished



Ipswich QLD Professional

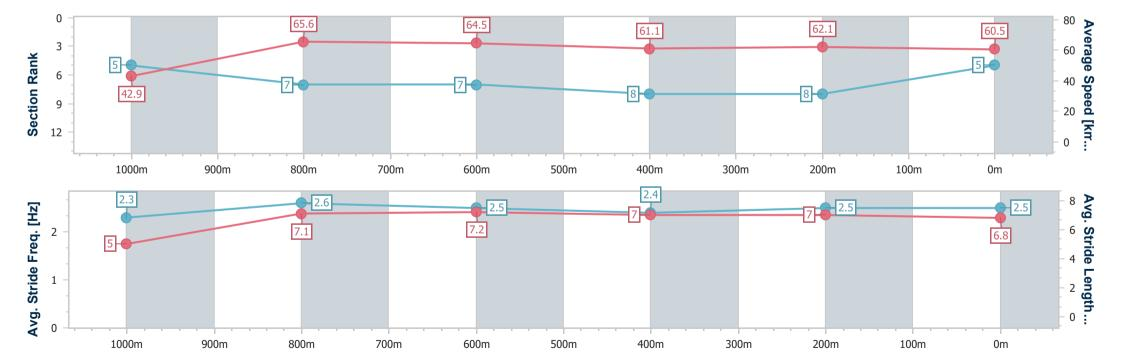
Race 5: GREAT NORTHERN Maiden Plate - 1100m



09 March 2024 - 13:43

Track Rating: Soft 5, Weather: Fine, Rail Position: +10m

Section	Overall	1000m	800m	600m	400m	200m
Section Times	1:06.28 [5] (0:08.46)	0:57.82 [5] (0:11.04)	0:46.78 [7] (0:11.26)	0:35.52 [7] (0:11.93)	0:23.59 [8] (0:11.72)	0:11.87 [8] (0:11.87)
Average Speed [km/h]	42.9	65.6	64.5	61.1	62.1	60.5
Top Speed [km/h]	66.5	67.3	65.8	63.9	63.0	62.8
Avg. Dist. to Rail [m]	7.7	4.0	2.4	2.6	3.9	3.8
Avg. Stride Freq. [Hz]	2.3	2.6	2.5	2.4	2.5	2.5
Avg. Stride Length [m]	5.0	7.1	7.2	7.0	7.0	6.8



Report Created: Sat 9 March 2024 14:02 GMT+10

[] Ranking at each section and finish

-:--- No data available at this section





Horse/Jockey Name Final Rank Fastest Section Time (Section) Top Speed [km/h] (Section) Race State King Of The Vibe 6 6 67.9 (1000m) Finished



Ipswich QLD Professional

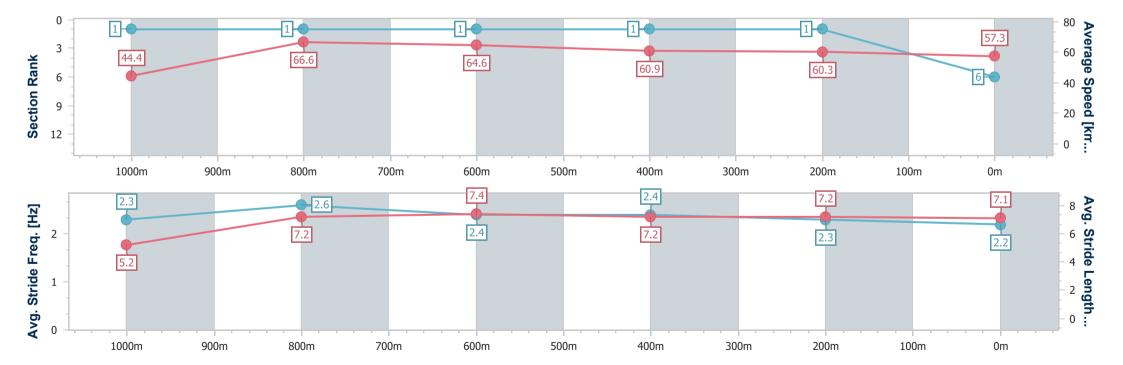
Race 5: GREAT NORTHERN Maiden Plate - 1100m



09 March 2024 - 13:43

Track Rating: Soft 5, Weather: Fine, Rail Position: +10m

Section	Overall	1000m	800m	600m	400m	200m
Section Times	1:06.43 [6] (0:08.16)	0:58.27 [1] (0:10.85)	0:47.42 [1] (0:11.11)	0:36.31 [1] (0:11.79)	0:24.52 [1] (0:11.98)	0:12.54 [1] (0:12.54)
Average Speed [km/h]	44.4	66.6	64.6	60.9	60.3	57.3
Top Speed [km/h]	65.0	67.9	67.1	63.0	61.0	59.4
Avg. Dist. to Rail [m]	6.6	2.0	0.8	0.9	0.4	0.5
Avg. Stride Freq. [Hz]	2.3	2.6	2.4	2.4	2.3	2.2
Avg. Stride Length [m]	5.2	7.2	7.4	7.2	7.2	7.1



Report Created: Sat 9 March 2024 14:02 GMT+10

[] Ranking at each section and finish

-:--- No data available at this section

NA No data available



Page 7/11



Horse/Jockey Name Queen Of Dark Final Rank 7 Fastest Section Time (Section) 0:08.31 (Overall) Top Speed [km/h] (Section) 67.1 (1000m) Race State Finished



Ipswich QLD Professional

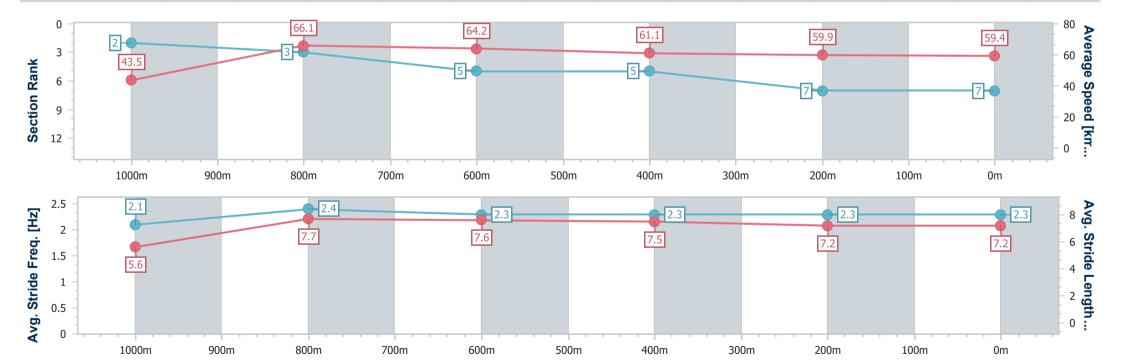
Race 5: GREAT NORTHERN Maiden Plate - 1100m



09 March 2024 - 13:43

Track Rating: Soft 5, Weather: Fine, Rail Position: +10m

Section	Overall	1000m	800m	600m	400m	200m
Section Times	1:06.52 [7] (0:08.31)	0:58.21 [2] (0:10.93)	0:47.28 [3] (0:11.26)	0:36.02 [5] (0:11.86)	0:24.16 [5] (0:12.05)	0:12.11 [7] (0:12.11)
Average Speed [km/h]	43.5	66.1	64.2	61.1	59.9	59.4
Top Speed [km/h]	65.1	67.1	66.4	63.0	61.3	61.0
Avg. Dist. to Rail [m]	8.1	2.7	0.8	0.7	1.8	2.6
Avg. Stride Freq. [Hz]	2.1	2.4	2.3	2.3	2.3	2.3
Avg. Stride Length [m]	5.6	7.7	7.6	7.5	7.2	7.2



Report Created: Sat 9 March 2024 14:02 GMT+10

[] Ranking at each section and finish

-:--- No data available at this section





Horse/Jockey Name Final Rank Fastest Section Time (Section) Top Speed [km/h] (Section) Race State Lorikeet 8 0:08.52 (Overall) 65.1 (1000m) Finished



Ipswich QLD Professional

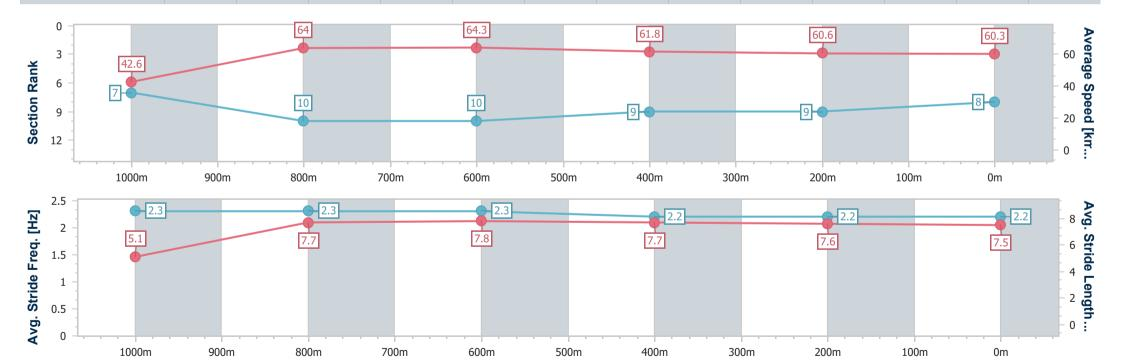
Race 5: GREAT NORTHERN Maiden Plate - 1100m



09 March 2024 - 13:43

Track Rating: Soft 5, Weather: Fine, Rail Position: +10m

Section	Overall	1000m	800m	600m	400m	200m
Section Times	1:06.59 [8] (0:08.52)	0:58.07 [7] (0:11.29)	0:46.78 [10] (0:11.25)	0:35.53 [10] (0:11.67)	0:23.86 [9] (0:11.96)	0:11.90 [9] (0:11.90)
Average Speed [km/h]	42.6	64.0	64.3	61.8	60.6	60.3
Top Speed [km/h]	63.8	65.1	65.0	64.1	61.3	61.4
Avg. Dist. to Rail [m]	9.2	2.7	1.1	0.8	0.5	0.6
Avg. Stride Freq. [Hz]	2.3	2.3	2.3	2.2	2.2	2.2
Avg. Stride Length [m]	5.1	7.7	7.8	7.7	7.6	7.5



Report Created: Sat 9 March 2024 14:02 GMT+10

[] Ranking at each section and finish

-:--- No data available at this section





Horse/Jockey Name Exceed To Ambition Final Rank 9 Fastest Section Time (Section) 0:08.36 (Overall) Top Speed [km/h] (Section) 68.7 (1000m) Race State Finished



Ipswich QLD Professional

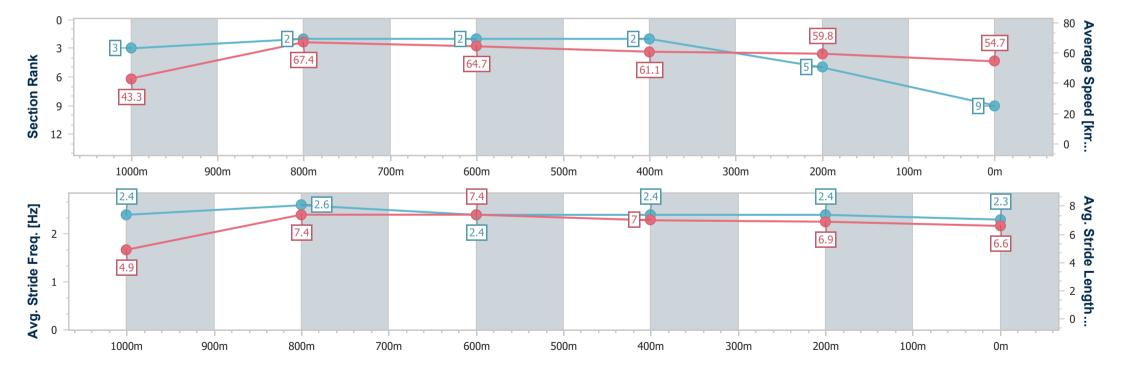
Race 5: GREAT NORTHERN Maiden Plate - 1100m



09 March 2024 - 13:43

Track Rating: Soft 5, Weather: Fine, Rail Position: +10m

Section	Overall	1000m	800m	600m	400m	200m
Section Times	1:07.41 [9] (0:08.36)	0:59.05 [3] (0:10.75)	0:48.30 [2] (0:11.19)	0:37.11 [2] (0:11.81)	0:25.30 [2] (0:12.12)	0:13.18 [5] (0:13.18)
Average Speed [km/h]	43.3	67.4	64.7	61.1	59.8	54.7
Top Speed [km/h]	66.8	68.7	66.4	63.4	61.1	59.0
Avg. Dist. to Rail [m]	10.6	4.2	1.0	0.4	2.1	4.2
Avg. Stride Freq. [Hz]	2.4	2.6	2.4	2.4	2.4	2.3
Avg. Stride Length [m]	4.9	7.4	7.4	7.0	6.9	6.6



Report Created: Sat 9 March 2024 14:02 GMT+10

[] Ranking at each section and finish

-:--- No data available at this section





Horse/Jockey Name Luvyabunches Final Rank 10 Fastest Section Time (Section) Top Speed [km/h] (Section) Race State Luvyabunches 60 67.1 (1000m) Finished



Ipswich QLD Professional

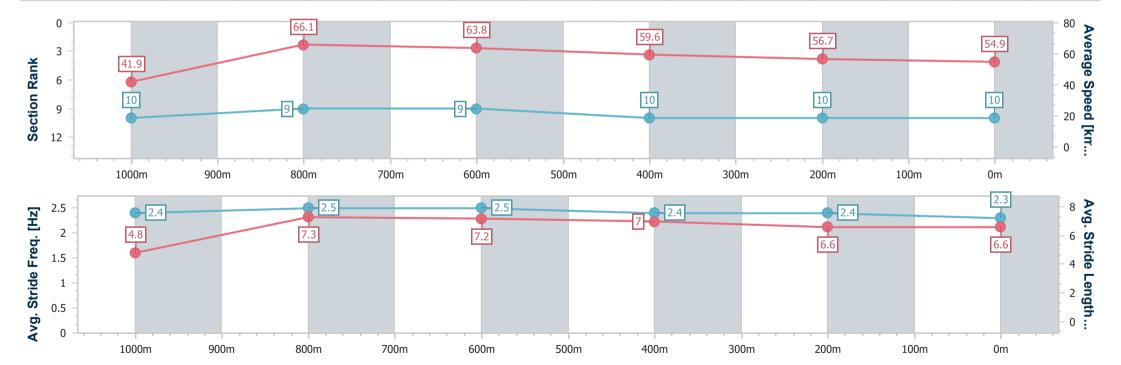
Race 5: GREAT NORTHERN Maiden Plate - 1100m



09 March 2024 - 13:43

Track Rating: Soft 5, Weather: Fine, Rail Position: +10m

Section	Overall	1000m	800m	600m	400m	200m			
Section Times	1:08.61 [10] (0:08.63)	0:59.98 [10] (0:10.97)	0:49.01 [9] (0:11.23)	0:37.78 [9] (0:12.00)	0:25.78 [10] (0:12.62)	0:13.16 [10] (0:13.16)			
Average Speed [km/h]	41.9	66.1	63.8	59.6	56.7	54.9			
Top Speed [km/h]	64.0	67.1	65.5	63.8	57.7	55.6			
Avg. Dist. to Rail [m]	5.0	1.7	0.7	1.6	1.3	1.6			
Avg. Stride Freq. [Hz]	2.4	2.5	2.5	2.4	2.4	2.3			
Avg. Stride Length [m]	4.8	7.3	7.2	7.0	6.6	6.6			



Report Created: Sat 9 March 2024 14:02 GMT+10

[] Ranking at each section and finish

-:--- No data available at this section





Race 6: BARRIER REEF POOLS Maiden Plate - 1100m



Ipswichturfclub

09 March 2024 - 14:20

Track Rating: Soft 5, Weather: Fine, Rail Position: +10m

Section Field		5				Overall 1:05.40 (0:08.50)	1000m 0:56.90 (0:10.62)	800m 0:46.28 (0:10.62)	600m 0:35.66 (0:11.26)	400m 0:24.40 (0:12.07)	200m 0:12.33 (0:12.33)		Last 600m 0:35.66	
Rank	TAB	Horse/Jockey	Barrier	Top Speed [km/h]	Fastest Section							Margin		Distance Travelled [m]
1	1	I AM A MARVEL	1	69.3	0:08.50	1:05.40 [1]	0:56.90 [1]	0:46.28 [1]	0:35.66 [1]	0:24.40 [1]	0:12.33 [1]	1:05.40	0:35.66	
		Noel Callow		1000m	Overall	(0:08.50)	(0:10.62)	(0:10.62)	(0:11.26)	(0:12.07)	(0:12.33)			
2	12	FOREBEARS	12	68.2	0:08.68	1:05.65 [2]	0:56.97 [4]	0:46.19 [2]	0:35.31 [2]	0:24.02 [2]	0:12.17 [2]	0.25L	0:35.31	+1
		Jason Taylor		1000m	Overall	(0:08.68)	(0:10.78)	(0:10.88)	(0:11.29)	(0:11.85)	(0:12.17)			
3	13	GOLD FEVER	13	66.9	0:08.66	1:05.78 [3]	0:57.12 [3]	0:46.08 [4]	0:35.21 [4]	0:23.83 [4]	0:12.13 [3]	0.13L	0:35.21	+0
		Craig Robertson		800m	Overall	(0:08.66)	(0:11.04)	(0:10.87)	(0:11.38)	(0:11.70)	(0:12.13)			
4	6	LITTLE CHARMER	6	66.0	0:08.77	1:05.81 [4]	0:57.04 [5]	0:45.88 [5]	0:34.89 [5]	0:23.61 [5]	0:11.88 [5]	0.03L	0:34.89	+0
		Jag Guthmann-Chester		800m	Overall	(0:08.77)	(0:11.16)	(0:10.99)	(0:11.28)	(0:11.73)	(0:11.88)			
5	10	SUMMER READY	10	66.4	0:08.92	1:06.06 [5]	0:57.14 [7]	0:45.98 [8]	0:34.72 [8]	0:23.44 [8]	0:11.78 [6]	0.25L	0:34.72	+7
		Andrew Spinks		1000m	Overall	(0:08.92)	(0:11.16)	(0:11.26)	(0:11.28)	(0:11.66)	(0:11.78)			
6	11	READY TO BOOM	11	66.4	0:08.62	1:06.29 [6]	0:57.67 [2]	0:46.61 [3]	0:35.73 [3]	0:24.44 [3]	0:12.53 [4]	0.23L	0:35.73	+1
		Dale Smith		800m	Overall	(0:08.62)	(0:11.06)	(0:10.88)	(0:11.29)	(0:11.91)	(0:12.53)			
7	8	MASTERCARD	8	65.9	0:08.85	1:06.94 [7]	0:58.09 [6]	0:46.98 [6]	0:35.72 [7]	0:24.35 [7]	0:12.54 [7]	0.65L	0:35.72	+2
		Adin Thompson		1000m	Overall	(0:08.85)	(0:11.11)	(0:11.26)	(0:11.37)	(0:11.81)	(0:12.54)			
8	7	DENIM DESERT	7	67.8	0:09.10	1:07.25 [8]	0:58.15 [8]	0:47.28 [7]	0:36.32 [6]	0:24.80 [6]	0:12.65 [8]	0.31L	0:36.32	+4
		Matthew Palmer		1000m	Overall	(0:09.10)	(0:10.87)	(0:10.96)	(0:11.52)	(0:12.15)	(0:12.65)			

Scratched: Pot Pot Boom (#9), Crypto King (#4), Broonzy (#2), Gettin' Lippy (#5), Clubhouse (#3)

Report Created: Sat 9 March 2024 14:32 GMT+10 (Note: Timing is based on position data)

[] Ranking at each section and finish .:-..- No data available at this section

No data available

NA

at this sectior

SCN Saddle cloth number
DNF Did not finish
DNT Did not track





Horse/Jockey Name I Am A Marvel Final Rank 1 Fastest Section Time (Section) Top Speed [km/h] (Section) Race State I Am A Marvel 0:08.50 (Overall) 69.3 (1000m) Finished



Ipswich QLD Professional

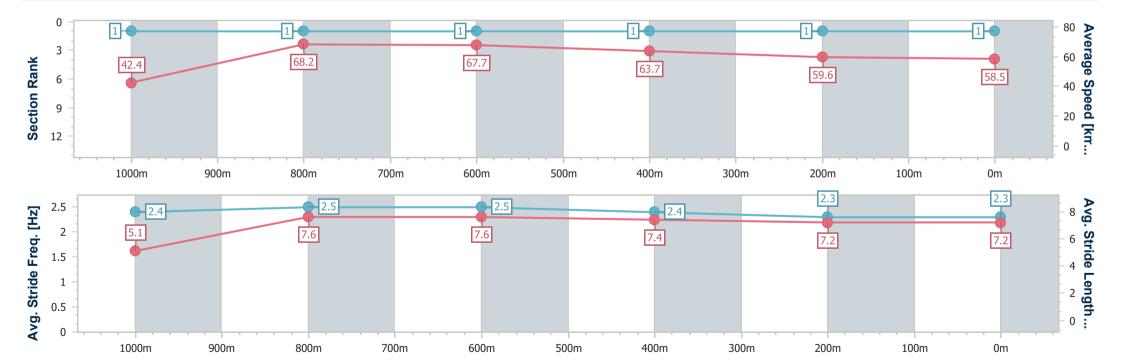
Race 6: BARRIER REEF POOLS Maiden Plate - 1100m



09 March 2024 - 14:20

Track Rating: Soft 5, Weather: Fine, Rail Position: +10m

Section	Overall	1000m	800m	600m	400m	200m
Section Times	1:05.40 [1] (0:08.50)	0:56.90 [1] (0:10.62)	0:46.28 [1] (0:10.62)	0:35.66 [1] (0:11.26)	0:24.40 [1] (0:12.07)	0:12.33 [1] (0:12.33)
Average Speed [km/h]	42.4	68.2	67.7	63.7	59.6	58.5
Top Speed [km/h]	65.6	69.3	67.8	66.8	60.5	60.4
Avg. Dist. to Rail [m]	6.1	2.4	1.0	0.9	0.6	1.4
Avg. Stride Freq. [Hz]	2.4	2.5	2.5	2.4	2.3	2.3
Avg. Stride Length [m]	5.1	7.6	7.6	7.4	7.2	7.2



Report Created: Sat 9 March 2024 14:32 GMT+10

[] Ranking at each section and finish

-:--- No data available at this section





Horse/Jockey Name Forebears Final Rank 2 Fastest Section Time (Section) 0:08.68 (Overall) Top Speed [km/h] (Section) 68.2 (1000m) Race State Finished



Ipswich QLD Professional

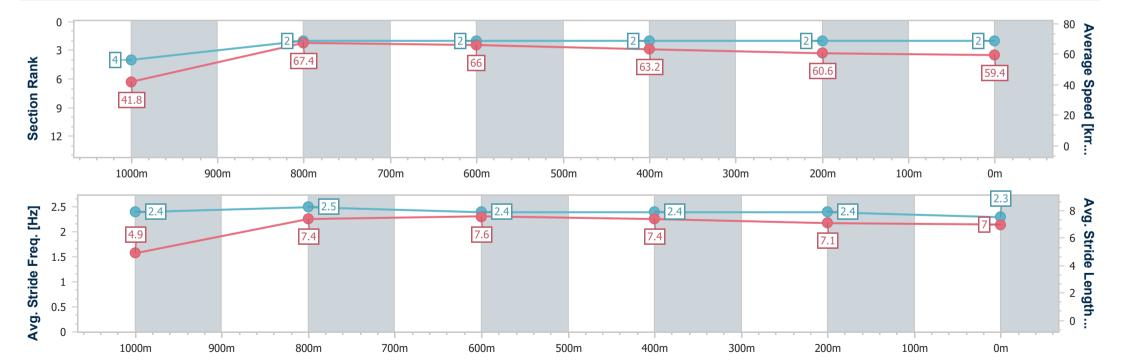
Race 6: BARRIER REEF POOLS Maiden Plate - 1100m



09 March 2024 - 14:20

Track Rating: Soft 5, Weather: Fine, Rail Position: +10m

Section	Overall	1000m	800m	600m	400m	200m
Section Times	1:05.65 [2] (0:08.68)	0:56.97 [4] (0:10.78)	0:46.19 [2] (0:10.88)	0:35.31 [2] (0:11.29)	0:24.02 [2] (0:11.85)	0:12.17 [2] (0:12.17)
Average Speed [km/h]	41.8	67.4	66.0	63.2	60.6	59.4
Top Speed [km/h]	65.7	68.2	66.8	66.1	61.7	60.1
Avg. Dist. to Rail [m]	6.9	2.9	0.9	1.0	0.3	1.1
Avg. Stride Freq. [Hz]	2.4	2.5	2.4	2.4	2.4	2.3
Avg. Stride Length [m]	4.9	7.4	7.6	7.4	7.1	7.0



Report Created: Sat 9 March 2024 14:32 GMT+10

[] Ranking at each section and finish

-:--- No data available at this section





Horse/Jockey Name Final Rank Fastest Section Time (Section) Top Speed [km/h] (Section) Race State Gold Fever 0:08.66 (Overall) 66.9 (800m) Finished



Ipswich QLD Professional

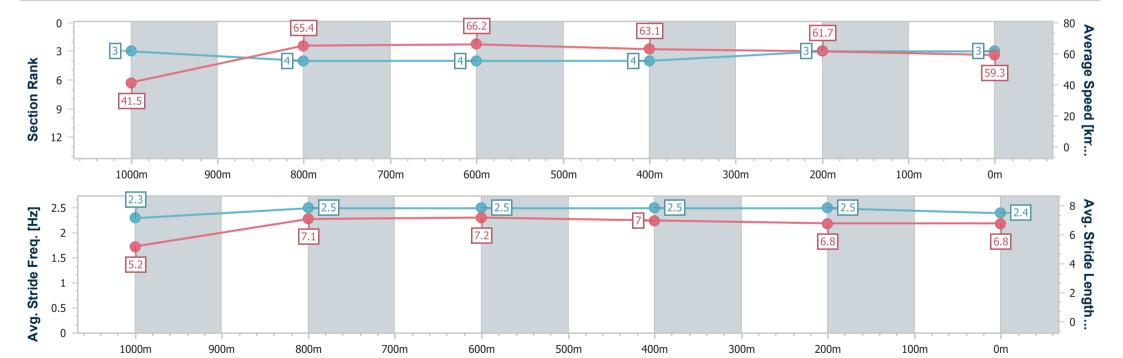
Race 6: BARRIER REEF POOLS Maiden Plate - 1100m



09 March 2024 - 14:20

Track Rating: Soft 5, Weather: Fine, Rail Position: +10m

Section	Overall	1000m	800m	600m	400m	200m
Section Times	1:05.78 [3] (0:08.66)	0:57.12 [3] (0:11.04)	0:46.08 [4] (0:10.87)	0:35.21 [4] (0:11.38)	0:23.83 [4] (0:11.70)	0:12.13 [3] (0:12.13)
Average Speed [km/h]	41.5	65.4	66.2	63.1	61.7	59.3
Top Speed [km/h]	64.8	66.2	66.9	65.2	62.8	60.8
Avg. Dist. to Rail [m]	3.3	0.7	0.7	0.9	1.6	3.9
Avg. Stride Freq. [Hz]	2.3	2.5	2.5	2.5	2.5	2.4
Avg. Stride Length [m]	5.2	7.1	7.2	7.0	6.8	6.8



Report Created: Sat 9 March 2024 14:32 GMT+10

[] Ranking at each section and finish

-:--- No data available at this section





Horse/Jockey Name Little Charmer Final Rank 4 Fastest Section Time (Section) Top Speed [km/h] (Section) Race State Little Charmer 66.0 (800m) Finished



Ipswich QLD Professional

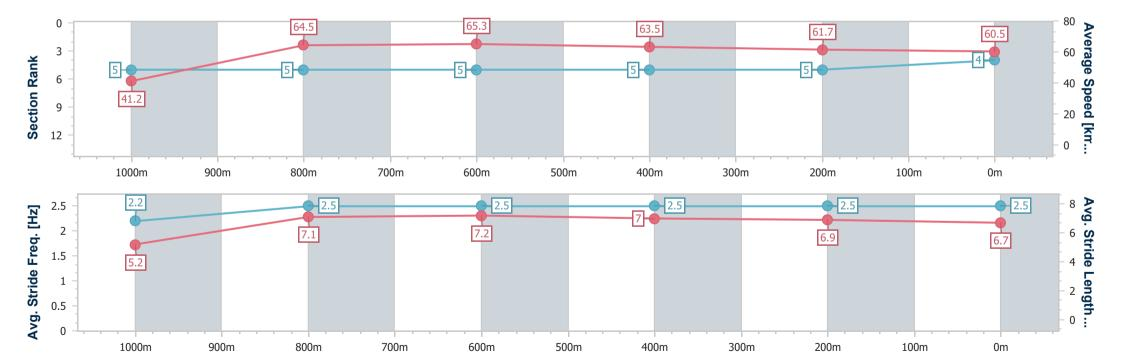
Race 6: BARRIER REEF POOLS Maiden Plate - 1100m



09 March 2024 - 14:20

Track Rating: Soft 5, Weather: Fine, Rail Position: +10m

Section	Overall	1000m	800m	600m	400m	200m
Section Times	1:05.81 [4] (0:08.77)	0:57.04 [5] (0:11.16)	0:45.88 [5] (0:10.99)	0:34.89 [5] (0:11.28)	0:23.61 [5] (0:11.73)	0:11.88 [5] (0:11.88)
Average Speed [km/h]	41.2	64.5	65.3	63.5	61.7	60.5
Top Speed [km/h]	63.5	65.5	66.0	65.4	62.2	61.3
Avg. Dist. to Rail [m]	2.2	0.4	0.9	1.2	2.2	6.3
Avg. Stride Freq. [Hz]	2.2	2.5	2.5	2.5	2.5	2.5
Avg. Stride Length [m]	5.2	7.1	7.2	7.0	6.9	6.7



Report Created: Sat 9 March 2024 14:32 GMT+10

[] Ranking at each section and finish

-:--- No data available at this section





Horse/Jockey Name Final Rank Fastest Section Time (Section) Top Speed [km/h] (Section) Race State Summer Ready 5 0:08.92 (Overall) 66.4 (1000m) Finished



Ipswich QLD Professional

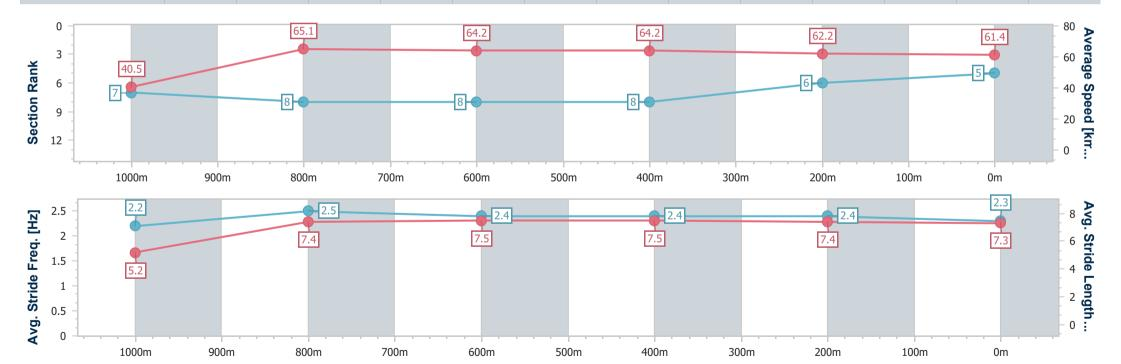
Race 6: BARRIER REEF POOLS Maiden Plate - 1100m



09 March 2024 - 14:20

Track Rating: Soft 5, Weather: Fine, Rail Position: +10m

Section	Overall	1000m	800m	600m	400m	200m
Section Times	1:06.06 [5] (0:08.92)	0:57.14 [7] (0:11.16)	0:45.98 [8] (0:11.26)	0:34.72 [8] (0:11.28)	0:23.44 [8] (0:11.66)	0:11.78 [6] (0:11.78)
Average Speed [km/h]	40.5	65.1	64.2	64.2	62.2	61.4
Top Speed [km/h]	61.7	66.4	65.1	65.2	63.1	62.5
Avg. Dist. to Rail [m]	8.7	4.5	1.4	1.5	3.2	2.6
Avg. Stride Freq. [Hz]	2.2	2.5	2.4	2.4	2.4	2.3
Avg. Stride Length [m]	5.2	7.4	7.5	7.5	7.4	7.3



Report Created: Sat 9 March 2024 14:32 GMT+10

[] Ranking at each section and finish

-:--- No data available at this section





Horse/Jockey Name	Ready To Boom
Final Rank	6
Fastest Section Time (Section)	0:08.62 (Overall)
Top Speed [km/h] (Section)	66.4 (800m)
Race State	Finished



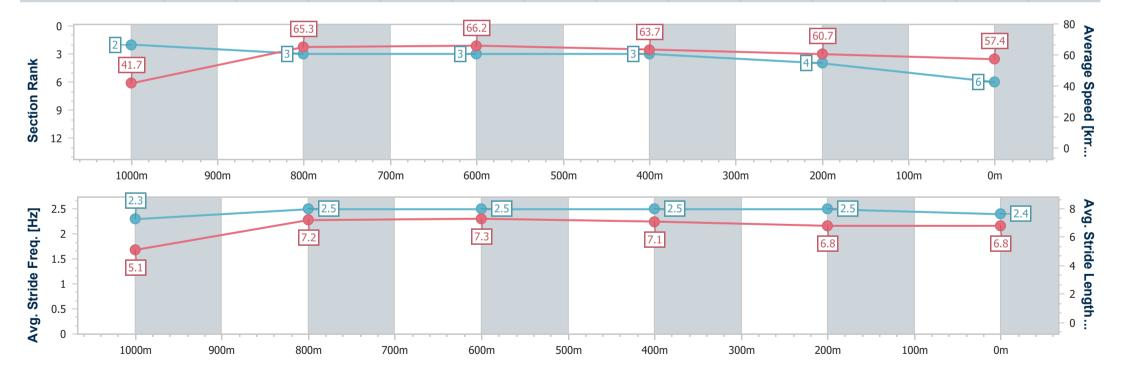
Race 6: BARRIER REEF POOLS Maiden Plate - 1100m



09 March 2024 - 14:20

Track Rating: Soft 5, Weather: Fine, Rail Position: +10m

Section	Overall	1000m	800m	600m	400m	200m
Section Times	1:06.29 [6] (0:08.62)	0:57.67 [2] (0:11.06)	0:46.61 [3] (0:10.88)	0:35.73 [3] (0:11.29)	0:24.44 [3] (0:11.91)	0:12.53 [4] (0:12.53)
Average Speed [km/h]	41.7	65.3	66.2	63.7	60.7	57.4
Top Speed [km/h]	63.9	66.1	66.4	65.8	61.8	59.6
Avg. Dist. to Rail [m]	4.2	1.4	0.5	0.2	1.8	4.4
Avg. Stride Freq. [Hz]	2.3	2.5	2.5	2.5	2.5	2.4
Avg. Stride Length [m]	5.1	7.2	7.3	7.1	6.8	6.8



Report Created: Sat 9 March 2024 14:32 GMT+10

[] Ranking at each section and finish

-:--- No data available at this section





Horse/Jockey Name Mastercard Final Rank 7 Fastest Section Time (Section) 0:08.85 (Overall) Top Speed [km/h] (Section) 65.9 (1000m) Race State Finished



Ipswich QLD Professional

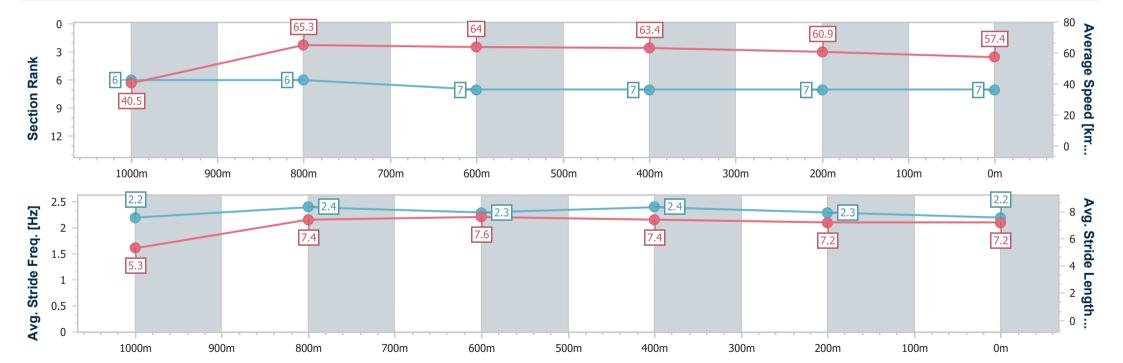
Race 6: BARRIER REEF POOLS Maiden Plate - 1100m



09 March 2024 - 14:20

Track Rating: Soft 5, Weather: Fine, Rail Position: +10m

Section	Overall	1000m	800m	600m	400m	200m
Section Times	1:06.94 [7] (0:08.85)	0:58.09 [6] (0:11.11)	0:46.98 [6] (0:11.26)	0:35.72 [7] (0:11.37)	0:24.35 [7] (0:11.81)	0:12.54 [7] (0:12.54)
Average Speed [km/h]	40.5	65.3	64.0	63.4	60.9	57.4
Top Speed [km/h]	62.6	65.9	64.9	65.1	62.5	59.8
Avg. Dist. to Rail [m]	2.1	1.3	0.7	0.3	0.3	0.8
Avg. Stride Freq. [Hz]	2.2	2.4	2.3	2.4	2.3	2.2
Avg. Stride Length [m]	5.3	7.4	7.6	7.4	7.2	7.2



Report Created: Sat 9 March 2024 14:32 GMT+10

[] Ranking at each section and finish

-:--- No data available at this section





Horse/Jockey Name Final Rank Fastest Section Time (Section) Top Speed [km/h] (Section) Race State Denim Desert 8 0:09.10 (Overall) 67.8 (1000m) Finished



Ipswich QLD Professional

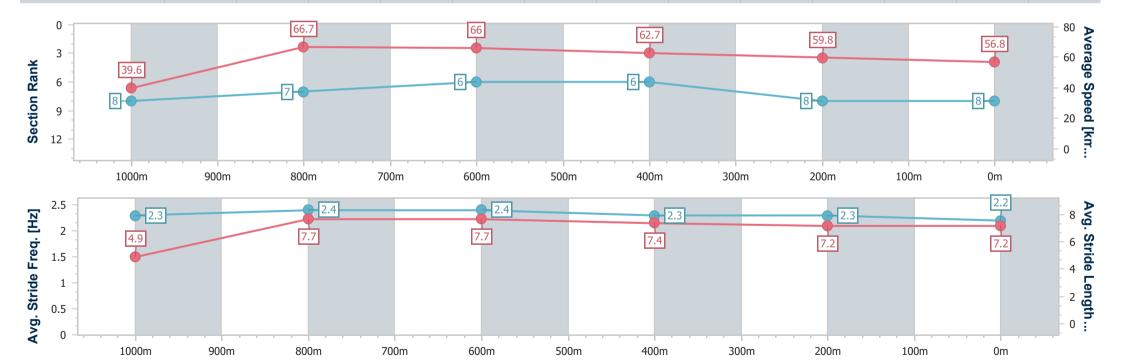
Race 6: BARRIER REEF POOLS Maiden Plate - 1100m



09 March 2024 - 14:20

Track Rating: Soft 5, Weather: Fine, Rail Position: +10m

Section	Overall	1000m	800m	600m	400m	200m
Section Times	1:07.25 [8] (0:09.10)	0:58.15 [8] (0:10.87)	0:47.28 [7] (0:10.96)	0:36.32 [6] (0:11.52)	0:24.80 [6] (0:12.15)	0:12.65 [8] (0:12.65)
Average Speed [km/h]	39.6	66.7	66.0	62.7	59.8	56.8
Top Speed [km/h]	64.4	67.8	66.4	64.9	60.8	59.9
Avg. Dist. to Rail [m]	8.0	2.3	0.7	0.9	2.5	1.6
Avg. Stride Freq. [Hz]	2.3	2.4	2.4	2.3	2.3	2.2
Avg. Stride Length [m]	4.9	7.7	7.7	7.4	7.2	7.2



Report Created: Sat 9 March 2024 14:32 GMT+10

[] Ranking at each section and finish

-:--- No data available at this section





Race 7: IMPERIAL RACING Class 2 Plate - 1100m





Track Rating: Soft 5, Weather: Fine, Rail Position: +10m

Section Field						Overall 1:04.80 (0:08.40)	1000m 0:56.40 (0:11.10)	800m 0:45.30 (0:10.91)	600m 0:34.39 (0:11.13)	400m 0:23.26 (0:11.34)	200m 0:11.92 (0:11.92)		Last 600m 0:34.39	
Rank	TAB	Horse/Jockey	Barrier	Top Speed [km/h]	Fastest Section							Margin		Distance Travelled [m]
1	4	FLAG HALL	4	66.8	0:08.50	1:04.80 [1]	0:56.30 [2]	0:45.30 [1]	0:34.39 [1]	0:23.26 [1]	0:11.92 [1]	1:04.80	0:34.39	
		Jai Williams		1000m	Overall	(0:08.50)	(0:11.00)	(0:10.91)	(0:11.13)	(0:11.34)	(0:11.92)			
2	2	KERNEL BOOM	2	68.2	0:08.68	1:05.43 [2]	0:56.75 [3]	0:45.73 [3]	0:34.82 [3]	0:23.45 [3]	0:12.03 [2]	0.63L	0:34.82	-1
		Dale Smith		1000m	Overall	(0:08.68)	(0:11.02)	(0:10.91)	(0:11.37)	(0:11.42)	(0:12.03)			
3	3	OSTERBERG	3	66.9	0:08.87	1:05.62 [3]	0:56.75 [5]	0:45.47 [5]	0:34.60 [5]	0:23.29 [5]	0:11.84 [5]	0.19L	0:34.60	+3
		Jasper Franklin		1000m	Overall	(0:08.87)	(0:11.28)	(0:10.87)	(0:11.31)	(0:11.45)	(0:11.84)			
4	7	WISH I HAD	7	66.9	0:08.70	1:05.81 [4]	0:57.11 [4]	0:46.04 [4]	0:35.06 [4]	0:23.74 [4]	0:12.13 [4]	0.19L	0:35.06	+5
		Emily Lang		1000m	Overall	(0:08.70)	(0:11.07)	(0:10.98)	(0:11.32)	(0:11.61)	(0:12.13)			
5	8	CAMP LAND	8	66.2	0:08.40	1:05.98 [5]	0:57.58 [1]	0:46.42 [2]	0:35.42 [2]	0:24.09 [2]	0:12.40 [3]	0.17L	0:35.42	+2
		Jag Guthmann-Chester		800m	Overall	(0:08.40)	(0:11.16)	(0:11.00)	(0:11.33)	(0:11.69)	(0:12.40)			
6	10	HELLO IN THERE	10	66.2	0:09.05	1:06.14 [6]	0:57.09 [7]	0:45.69 [7]	0:34.75 [7]	0:23.54 [7]	0:11.95 [6]	0.16L	0:34.75	+3
		Andrew Spinks		800m	Overall	(0:09.05)	(0:11.40)	(0:10.94)	(0:11.21)	(0:11.59)	(0:11.95)			
7	6	BARBARY ROYALE	6	66.7	0:09.04	1:06.64 [7]	0:57.60 [6]	0:46.33 [6]	0:35.49 [6]	0:24.09 [6]	0:12.18 [7]	0.5L	0:35.49	+0
		Casey Waddell		800m	Overall	(0:09.04)	(0:11.27)	(0:10.84)	(0:11.40)	(0:11.91)	(0:12.18)			

Scratched: Brookhaven (#1), Gotebo (#11), Adalie (#5), Ciccone (#9), Anarchy (#12), Maxie Tap (#13)

Report Created: Sat 9 March 2024 15:14 GMT+10 (Note: Timing is based on position data)

[] Ranking at each section and finish:---- No data available at this sectionNA No data available

SCN Saddle cloth number
DNF Did not finish
DNT Did not track





Horse/Jockey Name Flag Hall Final Rank 1 Fastest Section Time (Section) 0:08.50 (Overall) Top Speed [km/h] (Section) 66.8 (1000m) Race State Finished



Ipswich QLD Professional

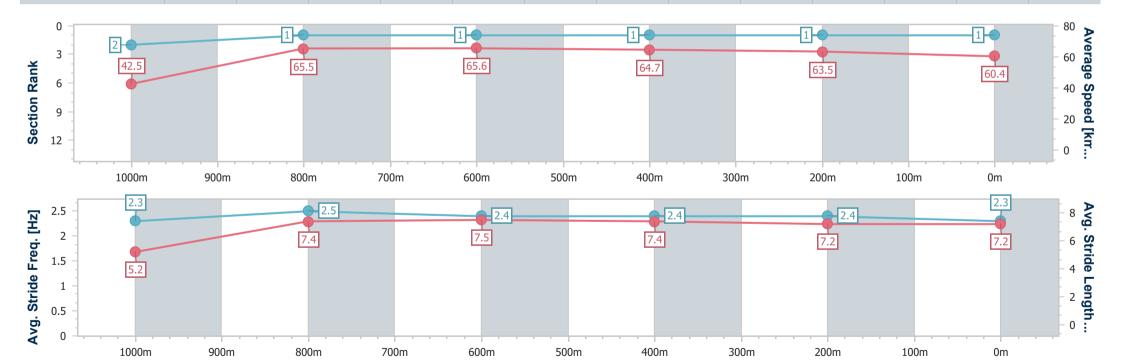
Race 7: IMPERIAL RACING Class 2 Plate - 1100m



09 March 2024 - 14:52

Track Rating: Soft 5, Weather: Fine, Rail Position: +10m

Section	Overall	1000m	800m	600m	400m	200m
Section Times	1:04.80 [1] (0:08.50)	0:56.30 [2] (0:11.00)	0:45.30 [1] (0:10.91)	0:34.39 [1] (0:11.13)	0:23.26 [1] (0:11.34)	0:11.92 [1] (0:11.92)
Average Speed [km/h]	42.5	65.5	65.6	64.7	63.5	60.4
Top Speed [km/h]	64.2	66.8	66.7	66.0	64.4	63.5
Avg. Dist. to Rail [m]	4.0	0.6	1.0	1.0	0.4	1.1
Avg. Stride Freq. [Hz]	2.3	2.5	2.4	2.4	2.4	2.3
Avg. Stride Length [m]	5.2	7.4	7.5	7.4	7.2	7.2



Report Created: Sat 9 March 2024 15:14 GMT+10

[] Ranking at each section and finish

-:--- No data available at this section





Horse/Jockey Name Final Rank 2 Fastest Section Time (Section) Top Speed [km/h] (Section) Race State Kernel Boom 0:08.68 (Overall) 68.2 (1000m) Finished



Ipswich QLD Professional

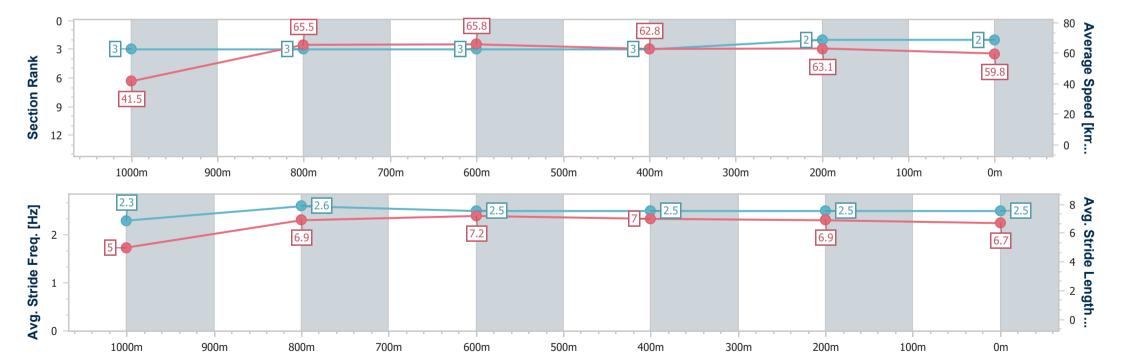
Race 7: IMPERIAL RACING Class 2 Plate - 1100m



09 March 2024 - 14:52

Track Rating: Soft 5, Weather: Fine, Rail Position: +10m

Section	Overall	1000m	800m	600m	400m	200m
Section Times	1:05.43 [2] (0:08.68)	0:56.75 [3] (0:11.02)	0:45.73 [3] (0:10.91)	0:34.82 [3] (0:11.37)	0:23.45 [3] (0:11.42)	0:12.03 [2] (0:12.03)
Average Speed [km/h]	41.5	65.5	65.8	62.8	63.1	59.8
Top Speed [km/h]	62.3	68.2	66.8	65.3	63.8	62.7
Avg. Dist. to Rail [m]	1.6	0.7	0.9	1.2	0.4	1.4
Avg. Stride Freq. [Hz]	2.3	2.6	2.5	2.5	2.5	2.5
Avg. Stride Length [m]	5.0	6.9	7.2	7.0	6.9	6.7



Report Created: Sat 9 March 2024 15:14 GMT+10

[] Ranking at each section and finish

-:--- No data available at this section





Horse/Jockey Name Osterberg Final Rank 3 Fastest Section Time (Section) Top Speed [km/h] (Section) Race State Osterberg 0:08.87 (Overall) 66.9 (1000m) Finished



Ipswich QLD Professional

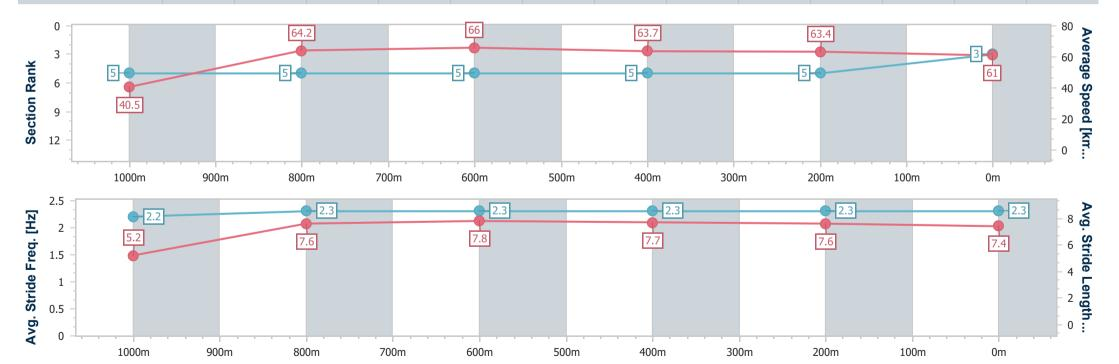
Race 7: IMPERIAL RACING Class 2 Plate - 1100m



09 March 2024 - 14:52

Track Rating: Soft 5, Weather: Fine, Rail Position: +10m

Section	Overall	1000m	800m	600m	400m	200m
Section Times	1:05.62 [3] (0:08.87)	0:56.75 [5] (0:11.28)	0:45.47 [5] (0:10.87)	0:34.60 [5] (0:11.31)	0:23.29 [5] (0:11.45)	0:11.84 [5] (0:11.84)
Average Speed [km/h]	40.5	64.2	66.0	63.7	63.4	61.0
Top Speed [km/h]	58.5	66.9	66.9	65.5	64.5	61.7
Avg. Dist. to Rail [m]	5.3	1.3	0.6	0.7	2.8	4.5
Avg. Stride Freq. [Hz]	2.2	2.3	2.3	2.3	2.3	2.3
Avg. Stride Length [m]	5.2	7.6	7.8	7.7	7.6	7.4



Report Created: Sat 9 March 2024 15:14 GMT+10

[] Ranking at each section and finish

-:--- No data available at this section





Horse/Jockey Name Wish I Had Final Rank 4 Fastest Section Time (Section) 0:08.70 (Overall) Top Speed [km/h] (Section) 66.9 (1000m) Race State Finished



Ipswich QLD Professional

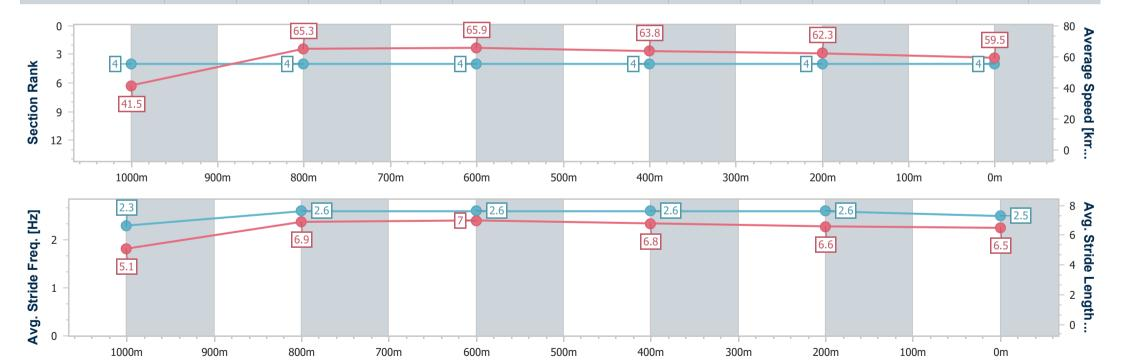
Race 7: IMPERIAL RACING Class 2 Plate - 1100m



09 March 2024 - 14:52

Track Rating: Soft 5, Weather: Fine, Rail Position: +10m

Section	Overall	1000m	800m	600m	400m	200m
Section Times	1:05.81 [4] (0:08.70)	0:57.11 [4] (0:11.07)	0:46.04 [4] (0:10.98)	0:35.06 [4] (0:11.32)	0:23.74 [4] (0:11.61)	0:12.13 [4] (0:12.13)
Average Speed [km/h]	41.5	65.3	65.9	63.8	62.3	59.5
Top Speed [km/h]	60.3	66.9	66.4	65.7	62.9	61.7
Avg. Dist. to Rail [m]	3.7	2.1	0.7	1.0	1.9	3.7
Avg. Stride Freq. [Hz]	2.3	2.6	2.6	2.6	2.6	2.5
Avg. Stride Length [m]	5.1	6.9	7.0	6.8	6.6	6.5



Report Created: Sat 9 March 2024 15:14 GMT+10

[] Ranking at each section and finish

-:--- No data available at this section





Horse/Jockey Name	Camp Land
Final Rank	5
Fastest Section Time (Section)	0:08.40 (Overall)
Top Speed [km/h] (Section)	66.2 (800m)
Race State	Finished



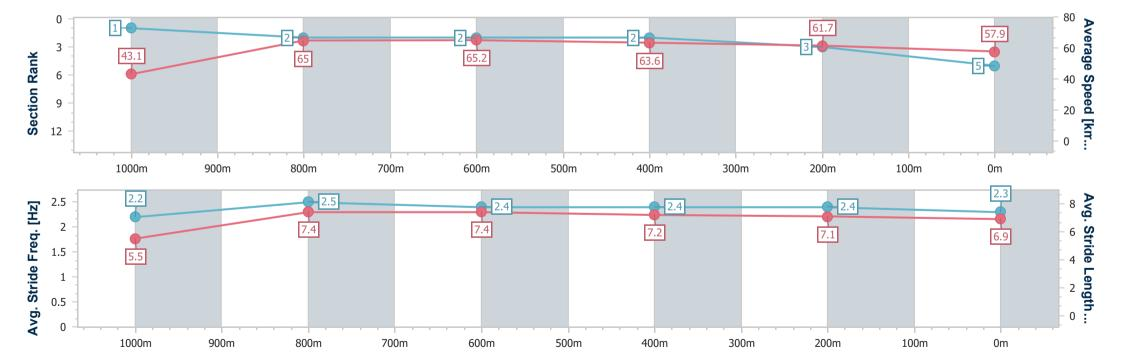
Race 7: IMPERIAL RACING Class 2 Plate - 1100m



09 March 2024 - 14:52

Track Rating: Soft 5, Weather: Fine, Rail Position: +10m

Section	Overall	1000m	800m	600m	400m	200m			
Section Times	1:05.98 [5] (0:08.40)	0:57.58 [1] (0:11.16)	0:46.42 [2] (0:11.00)	0:35.42 [2] (0:11.33)	0:24.09 [2] (0:11.69)	0:12.40 [3] (0:12.40)			
Average Speed [km/h]	43.1	65.0	65.2	63.6	61.7	57.9			
Top Speed [km/h]	63.3	65.4	66.2	65.6	62.5	60.3			
Avg. Dist. to Rail [m]	5.8	2.2	0.6	0.4	0.7	1.7			
Avg. Stride Freq. [Hz]	2.2	2.5	2.4	2.4	2.4	2.3			
Avg. Stride Length [m]	5.5	7.4	7.4	7.2	7.1	6.9			



Report Created: Sat 9 March 2024 15:14 GMT+10

[] Ranking at each section and finish

-:--- No data available at this section

NA No data available



Page 6/8



Horse/Jockey Name Final Rank Fastest Section Time (Section) Top Speed [km/h] (Section) Race State Hello In There 6 0:09.05 (Overall) 66.2 (800m) Finished



Ipswich QLD Professional

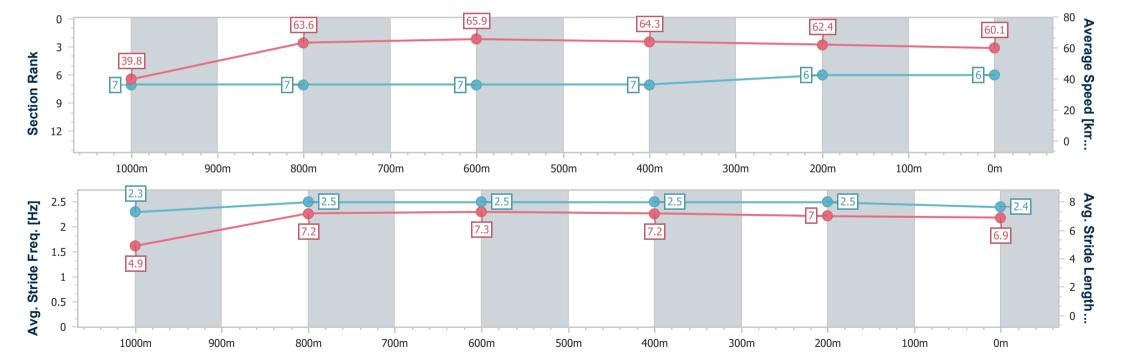
Race 7: IMPERIAL RACING Class 2 Plate - 1100m



09 March 2024 - 14:52

Track Rating: Soft 5, Weather: Fine, Rail Position: +10m

Section	Overall	1000m	800m	600m	400m	200m
Section Times	1:06.14 [6] (0:09.05)	0:57.09 [7] (0:11.40)	0:45.69 [7] (0:10.94)	0:34.75 [7] (0:11.21)	0:23.54 [7] (0:11.59)	0:11.95 [6] (0:11.95)
Average Speed [km/h]	39.8	63.6	65.9	64.3	62.4	60.1
Top Speed [km/h]	58.5	66.1	66.2	66.2	63.5	61.5
Avg. Dist. to Rail [m]	6.5	1.8	0.7	0.4	1.1	1.3
Avg. Stride Freq. [Hz]	2.3	2.5	2.5	2.5	2.5	2.4
Avg. Stride Length [m]	4.9	7.2	7.3	7.2	7.0	6.9



Report Created: Sat 9 March 2024 15:14 GMT+10

No data available at this section

[] Ranking at each section and finish

NA No data available

-:----





Horse/Jockey Name Final Rank 7 Fastest Section Time (Section) Top Speed [km/h] (Section) Race State Barbary Royale 7 6:09.04 (Overall) 66.7 (800m) Finished



Ipswich QLD Professional

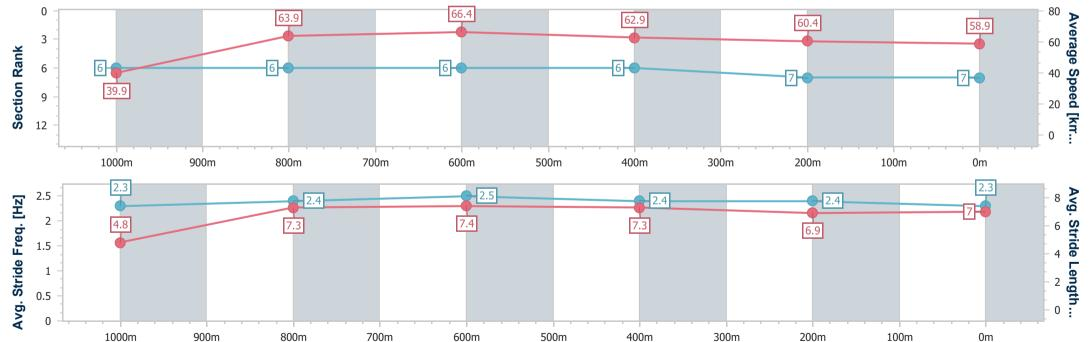
Race 7: IMPERIAL RACING Class 2 Plate - 1100m



09 March 2024 - 14:52

Track Rating: Soft 5, Weather: Fine, Rail Position: +10m

Section	Overall	1000m	800m	600m	400m	200m
Section Times	1:06.64 [7] (0:09.04)	0:57.60 [6] (0:11.27)	0:46.33 [6] (0:10.84)	0:35.49 [6] (0:11.40)	0:24.09 [6] (0:11.91)	0:12.18 [7] (0:12.18)
verage Speed [km/h]	39.9	63.9	66.4	62.9	60.4	58.9
Top Speed [km/h]	62.3	66.6	66.7	64.9	61.2	61.1
Avg. Dist. to Rail [m]	2.3	0.4	0.7	0.9	0.3	0.6
Avg. Stride Freq. [Hz]	2.3	2.4	2.5	2.4	2.4	2.3
Avg. Stride Length [m]	4.8	7.3	7.4	7.3	6.9	7.0



Report Created: Sat 9 March 2024 15:14 GMT+10

[] Ranking at each section and finish

-:--- No data available at this section





Race 8: TAB BENCHMARK 60 Handicap - 1350m





Track Rating: Soft 5, Weather: Fine, Rail Position: +10m

Section Field		\$				Overall 1:22.15 (0:11.54)	1200m 1:10.61 (0:11.50)	1000m 0:59.11 (0:11.91)	800m 0:47.20 (0:11.88)	600m 0:35.32 (0:11.69)	400m 0:23.63 (0:11.81)	Last 600m 0:35.32	
Rank	TAE	B Horse/Jockey	Barrier	Top Speed [km/h]	Fastest Section								Distance Travelled [m]
1	4	HOUSTON ROCKET	4	64.0	0:11.50	1:22.15 [1]	1:10.20 [6]	0:58.40 [8]	0:46.61 [8]	0:34.70 [8]	0:23.11 [7]	0:34.70	
		Emily Lang		1000m	400m	(0:11.95)	(0:11.80)	(0:11.79)	(0:11.91)	(0:11.59)	(0:11.50)		
2	2	SIAN STAR	2	64.4	0:11.50	1:22.18 [2]	1:10.50 [2]	0:59.00 [2]	0:47.15 [2]	0:35.25 [2]	0:23.64 [2]	0:35.25	-4
		Jai Williams		Overall	1200m	(0:11.68)	(0:11.50)	(0:11.85)	(0:11.90)	(0:11.61)	(0:11.79)		
3	10	SATASHI	10	63.7	0:11.56	1:22.66 [3]	1:10.96 [3]	0:59.40 [3]	0:47.44 [4]	0:35.59 [4]	0:23.84 [4]	0:35.59	-6
		Dale Smith		1200m	1200m	(0:11.70)	(0:11.56)	(0:11.96)	(0:11.85)	(0:11.75)	(0:11.81)		
4	5	IVANOV	5	63.2	0:11.68	1:22.68 [4]	1:10.85 [4]	0:59.07 [7]	0:47.27 [6]	0:35.40 [6]	0:23.72 [5]	0:35.40	-1
		Craig Robertson		1200m	600m	(0:11.83)	(0:11.78)	(0:11.80)	(0:11.87)	(0:11.68)	(0:11.94)		
5	3	DESERT MIST	3	64.0	0:11.46	1:22.71 [5]	1:10.83 [5]	0:59.37 [4]	0:47.54 [3]	0:35.65 [3]	0:24.02 [3]	0:35.65	+0
		Matthew Palmer		1200m	1200m	(0:11.88)	(0:11.46)	(0:11.83)	(0:11.89)	(0:11.63)	(0:11.92)		
6	13	SIENNA'S AWARD	13	62.9	0:11.56	1:22.75 [6]	1:10.80 [7]	0:59.24 [5]	0:47.43 [5]	0:35.56 [5]	0:23.77 [6]	0:35.56	-4
		Casey Waddell		1200m	1200m	(0:11.95)	(0:11.56)	(0:11.81)	(0:11.87)	(0:11.79)	(0:11.84)		
7	16	HOOKS	16	64.2	0:11.50	1:22.81 [7]	1:11.27 [1]	0:59.77 [1]	0:47.86 [1]	0:35.98 [1]	0:24.29 [1]	0:35.98	-6
		Todd Banks		1200m	1200m	(0:11.54)	(0:11.50)	(0:11.91)	(0:11.88)	(0:11.69)	(0:11.96)		
8	14	RED STAR RUBI	14	63.2	0:11.57	1:22.98 [8]	1:10.95 [8]	0:59.38 [6]	0:47.56 [7]	0:35.70 [7]	0:23.94 [8]	0:35.70	-6
		Adin Thompson		1200m	1200m	(0:12.03)	(0:11.57)	(0:11.82)	(0:11.86)	(0:11.76)	(0:11.72)		
9	15	SIR ZINO	15	62.9	0:11.74	1:23.32 [9]	1:11.01 [9]	0:59.27 [10]	0:47.47 [10]	0:35.70 [9]	0:23.96 [9]	0:35.70	+1
		Jason Taylor		1000m	1200m	(0:12.31)	(0:11.74)	(0:11.80)	(0:11.77)	(0:11.74)	(0:11.81)		
10	9	SMILE UPON A STAR	9	63.1	0:11.56	1:24.67 [10]	1:12.23 [10]	1:00.67 [9]	0:48.84 [9]	0:36.96 [10]	0:25.17 [10]	0:36.96	-5
		Noel Callow		1200m	1200m	(0:12.44)	(0:11.56)	(0:11.83)	(0:11.88)	(0:11.79)	(0:12.00)		

Scratched: Menari Magic (#6), Millward (#7), Prado (#11), Mannerheim (#8), Jungle Fever (#12), Sarodec (#17), Hill Billy Flyer (#1)

Report Created: Sat 9 March 2024 15:44 GMT+10 (Note: Timing is based on position data)

Ranking at each section and finish
No data available at this section

NA No data available

SCN Saddle cloth number
DNF Did not finish
DNT Did not track





Race 8: TAB BENCHMARK 60 Handicap - 1350m

09 March 2024 - 15:25



Track Rating: Soft 5, Weather: Fine, Rail Position: +10m

 Section
 200m
 Last 600m

 Field Times
 0:11.82 (0:11.82)
 0:35.32

						(0.11.02)				
Rank	TAB	Horse/Jockey	Barrier	Top Speed [km/h]	Fastest Section		Margin			Distance Travelled [m
1	4	HOUSTON ROCKET	4	64.0	0:11.50	0:11.61 [3]	1:22.15		0:34.70	
		Emily Lang		1000m	400m	(0:11.61)				
2	2	SIAN STAR	2	64.4	0:11.50	0:11.85 [1]	0.03L		0:35.25	-4
		Jai Williams		Overall	1200m	(0:11.85)				
3	10	SATASHI	10	63.7	0:11.56	0:12.03 [5]	0.48L		0:35.59	-6
		Dale Smith		1200m	1200m	(0:12.03)				
4	5	IVANOV	5	63.2	0:11.68	0:11.78 [8]	0.02L		0:35.40	-1
		Craig Robertson		1200m	600m	(0:11.78)				
5	3	DESERT MIST	3	64.0	0:11.46	0:12.10 [4]	0.03L		0:35.65	+0
		Matthew Palmer		1200m	1200m	(0:12.10)				
6	13	SIENNA'S AWARD	13	62.9	0:11.56	0:11.93 [7]	0.04L		0:35.56	-4
		Casey Waddell		1200m	1200m	(0:11.93)				
7	16	HOOKS	16	64.2	0:11.50	0:12.33 [2]	0.06L		0:35.98	-6
		Todd Banks		1200m	1200m	(0:12.33)				
8	14	RED STAR RUBI	14	63.2	0:11.57	0:12.22 [6]	0.17L		0:35.70	-6
		Adin Thompson		1200m	1200m	(0:12.22)				
9	15	SIR ZINO	15	62.9	0:11.74	0:12.15 [9]	0.34L		0:35.70	+1
		Jason Taylor		1000m	1200m	(0:12.15)				
10	9	SMILE UPON A STAR	9	63.1	0:11.56	0:13.17 [10]	1.35L		0:36.96	-5
		Noel Callow		1200m	1200m	(0:13.17)				

Scratched: Menari Magic (#6), Millward (#7), Prado (#11), Mannerheim (#8), Jungle Fever (#12), Sarodec (#17), Hill Billy Flyer (#1)

Report Created: Sat 9 March 2024 15:44 GMT+10 (Note: Timing is based on position data)

[] Ranking at each section and finish .:-..- No data available at this section

NA

No data available at this sec No data available SCN Saddle cloth number
DNF Did not finish
DNT Did not track



Page 2/1



Horse/Jockey Name Houston Rocket Final Rank 1 Fastest Section Time (Section) 0:11.50 (400m) Top Speed [km/h] (Section) 64.0 (1000m)

Finished



Ipswich QLD Professional

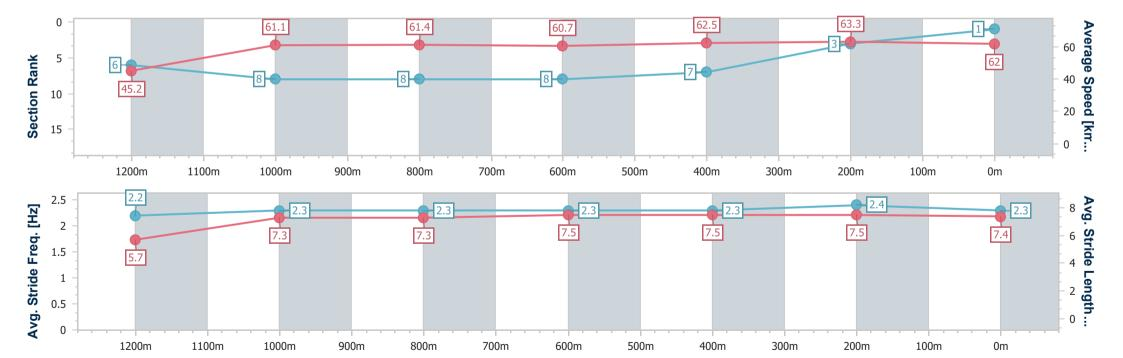
Race 8: TAB BENCHMARK 60 Handicap - 1350m



09 March 2024 - 15:25

Track Rating: Soft 5, Weather: Fine, Rail Position: +10m

Section	Overall	1200m	1000m	800m	600m	400m	200m
Section Times	1:22.15 [1] (0:11.95)	1:10.20 [6] (0:11.80)	0:58.40 [8] (0:11.79)	0:46.61 [8] (0:11.91)	0:34.70 [8] (0:11.59)	0:23.11 [7] (0:11.50)	0:11.61 [3] (0:11.61)
Average Speed [km/h]	45.2	61.1	61.4	60.7	62.5	63.3	62.0
Top Speed [km/h]	62.2	63.9	64.0	61.8	63.8	63.9	63.6
Avg. Dist. to Rail [m]	1.2	0.6	1.5	1.1	1.3	2.8	2.3
Avg. Stride Freq. [Hz]	2.2	2.3	2.3	2.3	2.3	2.4	2.3
Avg. Stride Length [m]	5.7	7.3	7.3	7.5	7.5	7.5	7.4



Report Created: Sat 9 March 2024 15:44 GMT+10

[] Ranking at each section and finish

-:--- No data available at this section





Horse/Jockey Name Sian Star Final Rank 2 Fastest Section Time (Section) Top Speed [km/h] (Section) 64.4 (Overall)

Finished



Ipswich QLD Professional

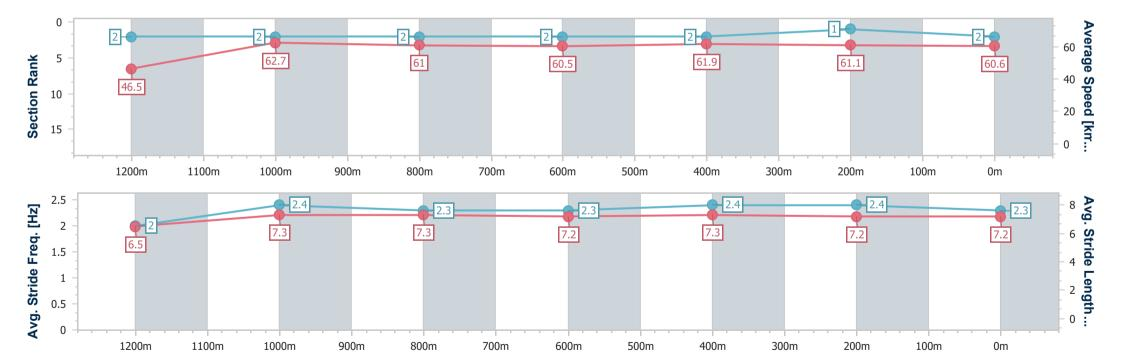
Race 8: TAB BENCHMARK 60 Handicap - 1350m



09 March 2024 - 15:25

Track Rating: Soft 5, Weather: Fine, Rail Position: +10m

Section	Overall	1200m	1000m	800m	600m	400m	200m
Section Times	1:22.18 [2] (0:11.68)	1:10.50 [2] (0:11.50)	0:59.00 [2] (0:11.85)	0:47.15 [2] (0:11.90)	0:35.25 [2] (0:11.61)	0:23.64 [2] (0:11.79)	0:11.85 [1] (0:11.85)
Average Speed [km/h]	46.5	62.7	61.0	60.5	61.9	61.1	60.6
Top Speed [km/h]	64.4	63.9	62.9	61.7	62.9	62.9	62.1
Avg. Dist. to Rail [m]	5.5	0.8	1.1	0.6	0.2	0.2	1.0
Avg. Stride Freq. [Hz]	2.0	2.4	2.3	2.3	2.4	2.4	2.3
Avg. Stride Length [m]	6.5	7.3	7.3	7.2	7.3	7.2	7.2



Report Created: Sat 9 March 2024 15:44 GMT+10

[] Ranking at each section and finish

-:--- No data available at this section

NA No data available



Page 4/12



Horse/Jockey Name Satashi Final Rank 3 Fastest Section Time (Section) Top Speed [km/h] (Section) Race State Finished



Ipswich QLD Professional

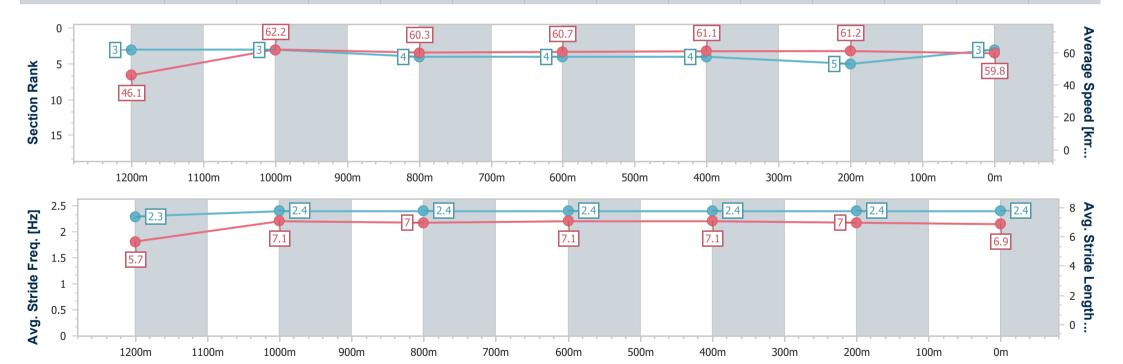
Race 8: TAB BENCHMARK 60 Handicap - 1350m



09 March 2024 - 15:25

Track Rating: Soft 5, Weather: Fine, Rail Position: +10m

Section	Overall	1200m	1000m	800m	600m	400m	200m
Section Times	1:22.66 [3] (0:11.70)	1:10.96 [3] (0:11.56)	0:59.40 [3] (0:11.96)	0:47.44 [4] (0:11.85)	0:35.59 [4] (0:11.75)	0:23.84 [4] (0:11.81)	0:12.03 [5] (0:12.03)
Average Speed [km/h]	46.1	62.2	60.3	60.7	61.1	61.2	59.8
Top Speed [km/h]	61.5	63.7	62.1	61.8	62.4	61.9	60.9
Avg. Dist. to Rail [m]	2.7	0.4	0.5	0.4	0.7	0.2	0.4
Avg. Stride Freq. [Hz]	2.3	2.4	2.4	2.4	2.4	2.4	2.4
Avg. Stride Length [m]	5.7	7.1	7.0	7.1	7.1	7.0	6.9



Report Created: Sat 9 March 2024 15:44 GMT+10

[] Ranking at each section and finish

-:--- No data available at this section





Horse/Jockey Name	Ivanov
Final Rank	4
Fastest Section Time (Section)	0:11.68 (600m)
Top Speed [km/h] (Section)	63.2 (1200m)
Race State	Finished



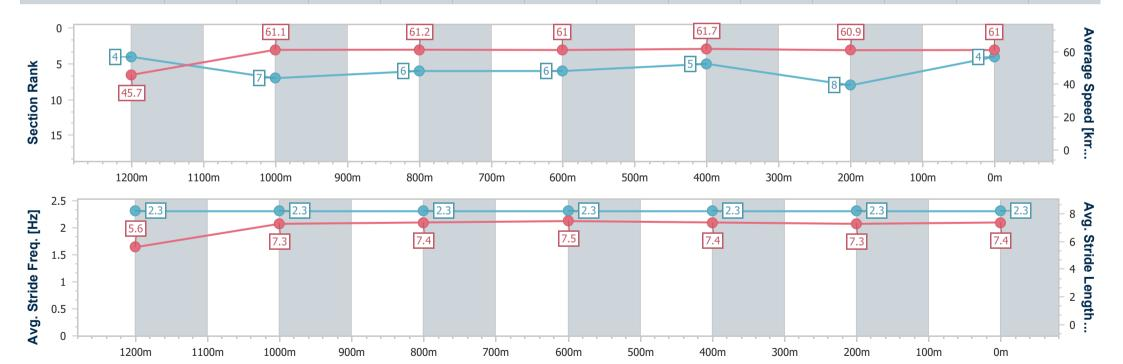
Race 8: TAB BENCHMARK 60 Handicap - 1350m



09 March 2024 - 15:25

Track Rating: Soft 5, Weather: Fine, Rail Position: +10m

Section	Overall	1200m	1000m	800m	600m	400m	200m
Section Times	1:22.68 [4] (0:11.83)	1:10.85 [4] (0:11.78)	0:59.07 [7] (0:11.80)	0:47.27 [6] (0:11.87)	0:35.40 [6] (0:11.68)	0:23.72 [5] (0:11.94)	0:11.78 [8] (0:11.78)
Average Speed [km/h]	45.7	61.1	61.2	61.0	61.7	60.9	61.0
Top Speed [km/h]	61.8	63.2	62.4	61.4	62.9	61.9	62.2
Avg. Dist. to Rail [m]	5.4	1.3	1.3	0.7	0.9	1.9	3.8
Avg. Stride Freq. [Hz]	2.3	2.3	2.3	2.3	2.3	2.3	2.3
Avg. Stride Length [m]	5.6	7.3	7.4	7.5	7.4	7.3	7.4



Report Created: Sat 9 March 2024 15:44 GMT+10

[] Ranking at each section and finish

-:--- No data available at this section

No data available

NA







Horse/Jockey Name Final Rank Fastest Section Time (Section) Top Speed [km/h] (Section) Race State Desert Mist 5 0:11.46 (1200m) 64.0 (1200m) Finished



Ipswich QLD Professional

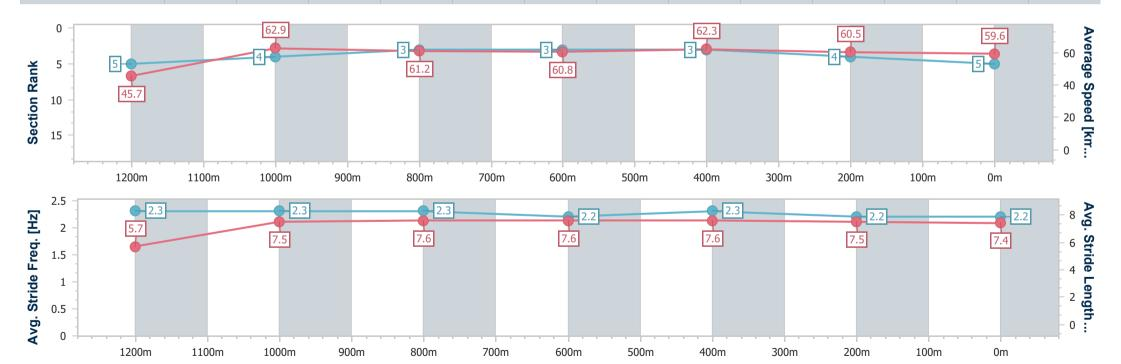
Race 8: TAB BENCHMARK 60 Handicap - 1350m



09 March 2024 - 15:25

Track Rating: Soft 5, Weather: Fine, Rail Position: +10m

Section	Overall	1200m	1000m	800m	600m	400m	200m
Section Times	1:22.71 [5] (0:11.88)	1:10.83 [5] (0:11.46)	0:59.37 [4] (0:11.83)	0:47.54 [3] (0:11.89)	0:35.65 [3] (0:11.63)	0:24.02 [3] (0:11.92)	0:12.10 [4] (0:12.10)
Average Speed [km/h]	45.7	62.9	61.2	60.8	62.3	60.5	59.6
Top Speed [km/h]	63.5	64.0	62.6	61.6	62.7	61.8	60.4
Avg. Dist. to Rail [m]	2.5	1.9	2.3	1.2	1.0	1.3	1.4
Avg. Stride Freq. [Hz]	2.3	2.3	2.3	2.2	2.3	2.2	2.2
Avg. Stride Length [m]	5.7	7.5	7.6	7.6	7.6	7.5	7.4



Report Created: Sat 9 March 2024 15:44 GMT+10

[] Ranking at each section and finish

-:--- No data available at this section





Horse/Jockey Name Sienna's Award Final Rank 6 Fastest Section Time (Section) Top Speed [km/h] (Section) 62.9 (1200m)

Finished



Ipswich QLD Professional

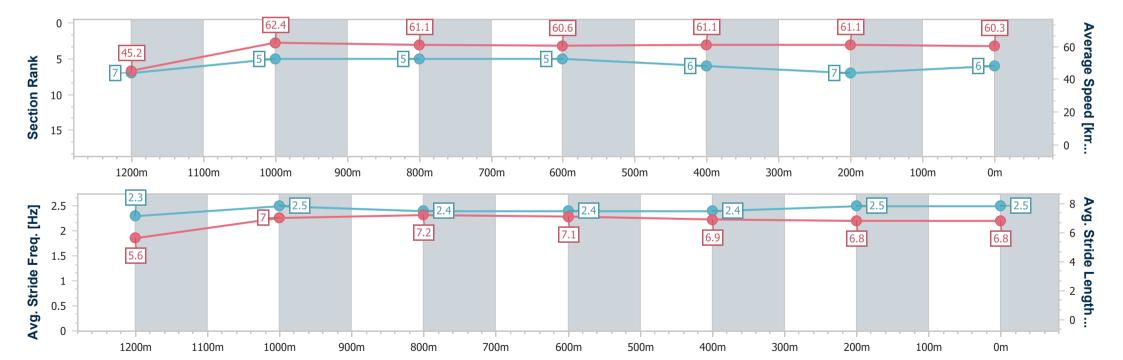
Race 8: TAB BENCHMARK 60 Handicap - 1350m



09 March 2024 - 15:25

Track Rating: Soft 5, Weather: Fine, Rail Position: +10m

Section	Overall	1200m	1000m	800m	600m	400m	200m
Section Times	1:22.75 [6] (0:11.95)	1:10.80 [7] (0:11.56)	0:59.24 [5] (0:11.81)	0:47.43 [5] (0:11.87)	0:35.56 [5] (0:11.79)	0:23.77 [6] (0:11.84)	0:11.93 [7] (0:11.93)
Average Speed [km/h]	45.2	62.4	61.1	60.6	61.1	61.1	60.3
Top Speed [km/h]	61.4	62.9	62.2	61.4	62.0	61.5	61.1
Avg. Dist. to Rail [m]	0.8	0.6	0.9	0.4	0.2	0.7	2.7
Avg. Stride Freq. [Hz]	2.3	2.5	2.4	2.4	2.4	2.5	2.5
Avg. Stride Length [m]	5.6	7.0	7.2	7.1	6.9	6.8	6.8



Report Created: Sat 9 March 2024 15:44 GMT+10

[] Ranking at each section and finish

-:--- No data available at this section





Horse/Jockey Name Hooks Final Rank 7 Fastest Section Time (Section) 0:11.50 (1200m) Top Speed [km/h] (Section) 64.2 (1200m) Race State Finished



Ipswich QLD Professional

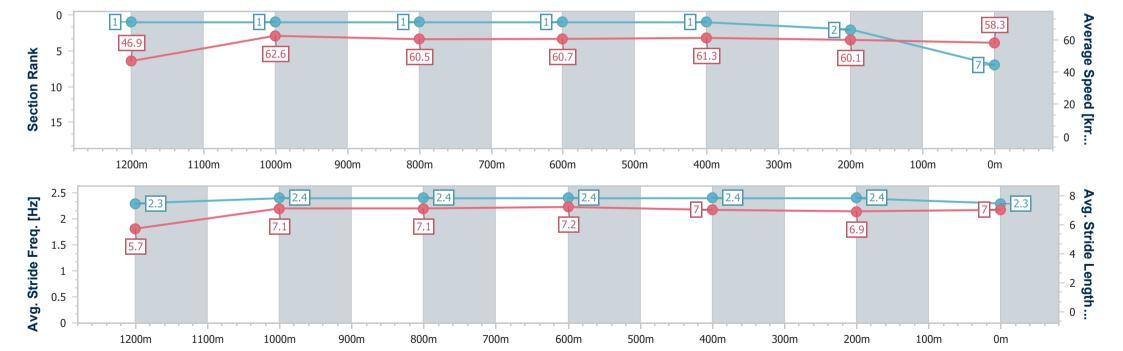
Race 8: TAB BENCHMARK 60 Handicap - 1350m



09 March 2024 - 15:25

Track Rating: Soft 5, Weather: Fine, Rail Position: +10m

Section	Overall	1200m	1000m	800m	600m	400m	200m
Section Times	1:22.81 [7] (0:11.54)	1:11.27 [1] (0:11.50)	0:59.77 [1] (0:11.91)	0:47.86 [1] (0:11.88)	0:35.98 [1] (0:11.69)	0:24.29 [1] (0:11.96)	0:12.33 [2] (0:12.33)
Average Speed [km/h]	46.9	62.6	60.5	60.7	61.3	60.1	58.3
Top Speed [km/h]	63.3	64.2	62.5	61.9	62.4	61.5	60.5
Avg. Dist. to Rail [m]	3.6	1.1	0.5	0.3	1.2	0.6	1.4
Avg. Stride Freq. [Hz]	2.3	2.4	2.4	2.4	2.4	2.4	2.3
Avg. Stride Length [m]	5.7	7.1	7.1	7.2	7.0	6.9	7.0



Report Created: Sat 9 March 2024 15:44 GMT+10

[] Ranking at each section and finish

-:--- No data available at this section

NA No data available



Page 9/12



Horse/Jockey Name Red Star Rubi Final Rank 8 Fastest Section Time (Section) 0:11.57 (1200m) Top Speed [km/h] (Section) 63.2 (1200m) Race State Finished



Ipswich QLD Professional

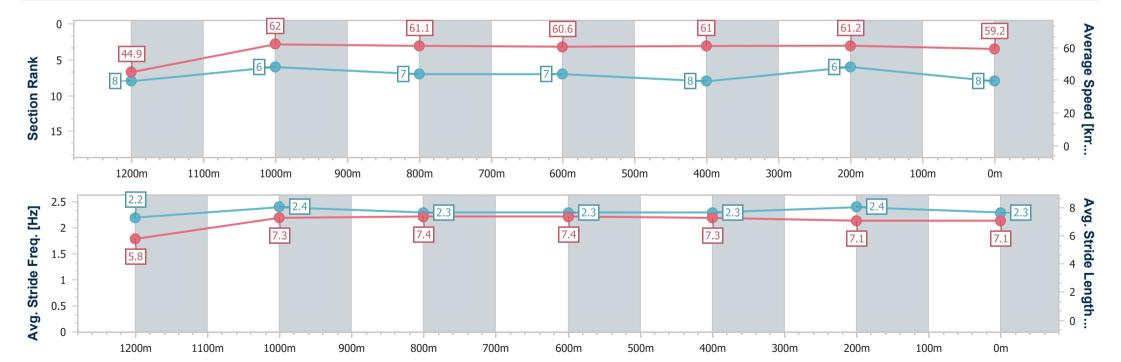
Race 8: TAB BENCHMARK 60 Handicap - 1350m



09 March 2024 - 15:25

Track Rating: Soft 5, Weather: Fine, Rail Position: +10m

Section	Overall	1200m	1000m	800m	600m	400m	200m	
Section Times	1:22.98 [8] (0:12.03)	1:10.95 [8] (0:11.57)	0:59.38 [6] (0:11.82)	0:47.56 [7] (0:11.86)	0:35.70 [7] (0:11.76)	0:23.94 [8] (0:11.72)	0:12.22 [6] (0:12.22)	
Average Speed [km/h]	44.9	62.0	61.1	60.6	61.0	61.2	59.2	
Top Speed [km/h]	62.0	63.2	62.3	61.6	62.1	62.2	61.1	
Avg. Dist. to Rail [m]	1.1	0.6	0.5	0.4	0.7	0.8	0.7	
Avg. Stride Freq. [Hz]	2.2	2.4	2.3	2.3	2.3	2.4	2.3	
Avg. Stride Length [m]	5.8	7.3	7.4	7.4	7.3	7.1	7.1	



Report Created: Sat 9 March 2024 15:44 GMT+10

[] Ranking at each section and finish

-:--- No data available at this section





Horse/Jockey Name Sir Zino Final Rank 9 Fastest Section Time (Section) Top Speed [km/h] (Section) Race State Sir Zino 0:11.74 (1200m) 62.9 (1000m) Finished



Ipswich QLD Professional

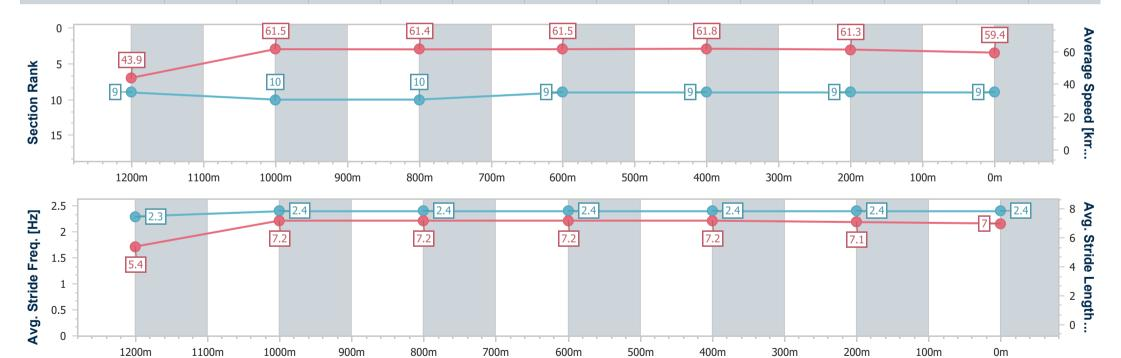
Race 8: TAB BENCHMARK 60 Handicap - 1350m



09 March 2024 - 15:25

Track Rating: Soft 5, Weather: Fine, Rail Position: +10m

Section	Overall	1200m	1000m	800m	600m	400m	200m
Section Times	1:23.32 [9] (0:12.31)	1:11.01 [9] (0:11.74)	0:59.27 [10] (0:11.80)	0:47.47 [10] (0:11.77)	0:35.70 [9] (0:11.74)	0:23.96 [9] (0:11.81)	0:12.15 [9] (0:12.15)
Average Speed [km/h]	43.9	61.5	61.4	61.5	61.8	61.3	59.4
Top Speed [km/h]	61.2	62.2	62.9	62.4	62.3	62.3	60.8
Avg. Dist. to Rail [m]	3.9	1.0	1.9	1.9	1.6	2.2	3.9
Avg. Stride Freq. [Hz]	2.3	2.4	2.4	2.4	2.4	2.4	2.4
Avg. Stride Length [m]	5.4	7.2	7.2	7.2	7.2	7.1	7.0



Report Created: Sat 9 March 2024 15:44 GMT+10

[] Ranking at each section and finish

-:--- No data available at this section





Horse/Jockey Name Smile Upon A Star Final Rank 10 Fastest Section Time (Section) 0:11.56 (1200m) Top Speed [km/h] (Section) 63.1 (1200m)

Finished



Ipswich QLD Professional

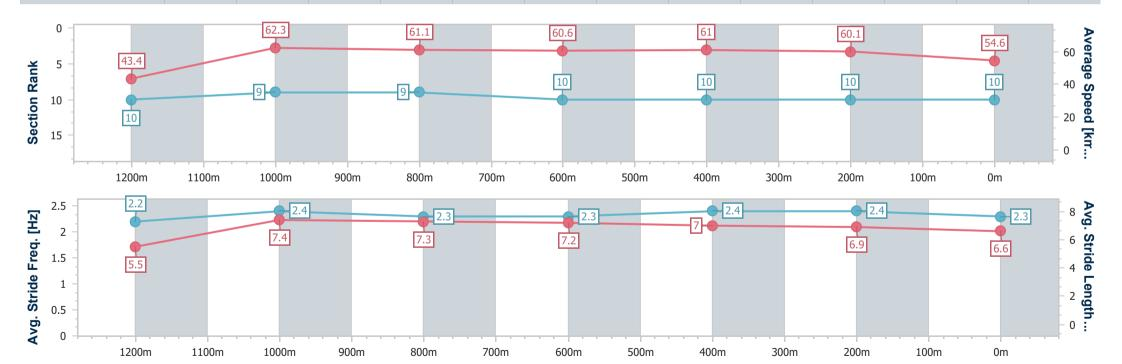
Race 8: TAB BENCHMARK 60 Handicap - 1350m



09 March 2024 - 15:25

Track Rating: Soft 5, Weather: Fine, Rail Position: +10m

Section	Overall	1200m	1000m	800m	600m	400m	200m
Section Times	1:24.67 [10] (0:12.44)	1:12.23 [10] (0:11.56)	1:00.67 [9] (0:11.83)	0:48.84 [9] (0:11.88)	0:36.96 [10] (0:11.79)	0:25.17 [10] (0:12.00)	0:13.17 [10] (0:13.17)
Average Speed [km/h]	43.4	62.3	61.1	60.6	61.0	60.1	54.6
Top Speed [km/h]	61.6	63.1	62.6	61.7	62.1	61.0	59.9
Avg. Dist. to Rail [m]	2.2	0.7	0.8	0.9	0.5	0.8	1.9
Avg. Stride Freq. [Hz]	2.2	2.4	2.3	2.3	2.4	2.4	2.3
Avg. Stride Length [m]	5.5	7.4	7.3	7.2	7.0	6.9	6.6



Report Created: Sat 9 March 2024 15:44 GMT+10

[] Ranking at each section and finish

-:--- No data available at this section





Race 9: BANK OF QLD WINSTON GLADES Class 1 Plate - 1350m



09 March 2024 - 16:06

Track Rating: Soft 5, Weather: Fine, Rail Position: +10m

Sectio Field 1						Overall 1:22.18 (0:11.35)	1200m 1:10.83 (0:11.18)	1000m 0:59.65 (0:11.67)	800m 0:47.98 (0:11.80)	600m 0:36.18 (0:11.91)	400m 0:24.27 (0:12.14)	Last 600m 0:36.18	
Rank	TAB	Horse/Jockey	Barrier	Top Speed [km/h]	Fastest Section								Distance Travelled [m]
1	7	MILLWARD	7	63.8	0:11.46	1:22.18 [1]	1:10.64 [4]	0:59.18 [5]	0:47.49 [5]	0:35.89 [5]	0:24.14 [3]	0:35.89	
		Emily Lang		1200m	1200m	(0:11.54)	(0:11.46)	(0:11.69)	(0:11.60)	(0:11.75)	(0:12.09)		
2	3	DRIALLE	3	65.8	0:11.26	1:22.18 [2]	1:10.76 [3]	0:59.50 [2]	0:47.78 [3]	0:35.97 [3]	0:24.05 [5]	0:35.97	-7
		Noel Callow		1200m	1200m	(0:11.42)	(0:11.26)	(0:11.72)	(0:11.81)	(0:11.92)	(0:12.11)		
3	1	CONNECTICUT	1	67.1	0:11.19	1:22.20 [3]	1:10.56 [5]	0:59.37 [4]	0:47.57 [4]	0:35.91 [4]	0:24.09 [4]	0:35.91	-3
		Micheal Hellyer		1200m	1200m	(0:11.64)	(0:11.19)	(0:11.80)	(0:11.66)	(0:11.82)	(0:12.03)		
4	9	PRADO	9	65.1	0:11.43	1:22.30 [4]	1:10.37 [7]	0:58.94 [7]	0:47.25 [7]	0:35.72 [7]	0:23.97 [6]	0:35.72	-3
		Karl Zechner		Overall	1200m	(0:11.93)	(0:11.43)	(0:11.69)	(0:11.53)	(0:11.75)	(0:11.88)		
5	10	SEVENTIES HIT	10	67.1	0:11.18	1:22.55 [5]	1:11.20 [1]	1:00.02 [1]	0:48.35 [1]	0:36.55 [1]	0:24.61 [2]	0:36.55	-5
		Jag Guthmann-Chester		1200m	1200m	(0:11.35)	(0:11.18)	(0:11.67)	(0:11.80)	(0:11.94)	(0:12.11)		
6	5	HIS HONOUR	5	65.5	0:11.36	1:22.79 [6]	1:11.42 [2]	1:00.06 [3]	0:48.45 [2]	0:36.74 [2]	0:24.88 [1]	0:36.74	-3
		Scott Galloway		1200m	1200m	(0:11.37)	(0:11.36)	(0:11.61)	(0:11.71)	(0:11.86)	(0:12.14)		
7	11	BACK 'EM BLACK	11	64.2	0:11.39	1:22.80 [7]	1:10.67 [8]	0:59.22 [9]	0:47.44 [9]	0:36.05 [8]	0:24.32 [7]	0:36.05	-2
		Andrew Spinks		1200m	800m	(0:12.13)	(0:11.45)	(0:11.78)	(0:11.39)	(0:11.73)	(0:11.94)		
8	4	EVERLAST	4	65.8	0:11.25	1:23.65 [8]	1:11.45 [9]	1:00.20 [8]	0:48.31 [8]	0:36.80 [9]	0:24.93 [9]	0:36.80	+2
		Luke Miller		1200m	1200m	(0:12.20)	(0:11.25)	(0:11.89)	(0:11.51)	(0:11.87)	(0:12.29)		
9	2	CYGNET RIVER	2	64.4	0:11.44	1:23.69 [9]	1:11.88 [6]	1:00.44 [6]	0:48.76 [6]	0:37.12 [6]	0:25.10 [8]	0:37.12	-6
		Jai Williams		1200m	1200m	(0:11.81)	(0:11.44)	(0:11.68)	(0:11.64)	(0:12.02)	(0:12.34)		

Scratched: Satashi (#12), Red Star Rubi (#14), Powerful Eagle (#8), Houston Rocket (#6), Street Smarts (#13), Coodarady (#16), Holy Trojan (#15), Termite (#17)

Report Created: Sat 9 March 2024 16:24 GMT+10 (Note: Timing is based on position data)

[] Ranking at each section and finish .:-..- No data available at this section

No data available

NA

SCN Saddle cloth number
DNF Did not finish
DNT Did not track





Race 9: BANK OF QLD WINSTON GLADES Class 1 Plate - 1350m



09 March 2024 - 16:06

Track Rating: Soft 5, Weather: Fine, Rail Position: +10m

Ciald T	-:					200m			Last 600m	
Field T	imes					0:12.13 (0:12.13)			0:36.18	
Rank	TAB	Horse/Jockey	Barrier	Top Speed [km/h]	Fastest Section		Margin			Distance Travelled [m]
1	7	MILLWARD	7	63.8	0:11.46	0:12.05 [3]	1:22.18		0:35.89	
		Emily Lang		1200m	1200m	(0:12.05)				
2	3	DRIALLE	3	65.8	0:11.26	0:11.94 [6]	0L		0:35.97	-7
		Noel Callow		1200m	1200m	(0:11.94)				
3	1	CONNECTICUT	1	67.1	0:11.19	0:12.06 [4]	0.02L		0:35.91	-3
		Micheal Hellyer		1200m	1200m	(0:12.06)				
4	9	PRADO	9	65.1	0:11.43	0:12.09 [5]	0.1L		0:35.72	-3
		Karl Zechner		Overall	1200m	(0:12.09)				
5	10	SEVENTIES HIT	10	67.1	0:11.18	0:12.50 [2]	0.25L		0:36.55	-5
		Jag Guthmann-Chester		1200m	1200m	(0:12.50)				
6	5	HIS HONOUR	5	65.5	0:11.36	0:12.74 [1]	0.24L		0:36.74	-3
		Scott Galloway		1200m	1200m	(0:12.74)				
7	11	BACK 'EM BLACK	11	64.2	0:11.39	0:12.38 [7]	0.01L		0:36.05	-2
		Andrew Spinks		1200m	800m	(0:12.38)				
8	4	EVERLAST	4	65.8	0:11.25	0:12.64 [9]	0.85L		0:36.80	+2
		Luke Miller		1200m	1200m	(0:12.64)				
9	2	CYGNET RIVER	2	64.4	0:11.44	0:12.76 [8]	0.04L		0:37.12	-6

Scratched: Satashi (#12), Red Star Rubi (#14), Powerful Eagle (#8), Houston Rocket (#6), Street Smarts (#13), Coodarady (#16), Holy Trojan (#15), Termite (#17)

(0:12.76)

1200m

Report Created: Sat 9 March 2024 16:24 GMT+10 (Note: Timing is based on position data)

1200m

[] Ranking at each section and finish .:-.- No data available at this section

No data available

NA

Jai Williams

SCN Saddle cloth number
DNF Did not finish
DNT Did not track





Horse/Jockey Name	Millward
Final Rank	1
Fastest Section Time (Section)	0:11.46 (1200m)
Top Speed [km/h] (Section)	63.8 (1200m)
Race State	Finished



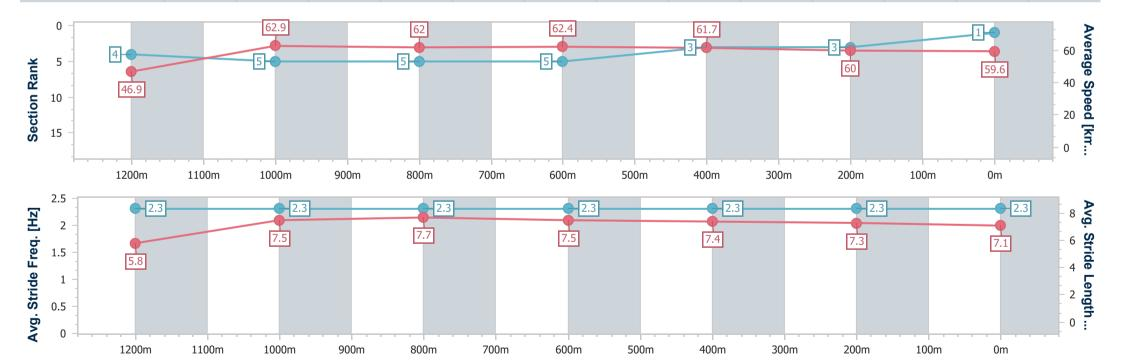
Race 9: BANK OF QLD WINSTON GLADES Class 1 Plate - 1350m



09 March 2024 - 16:06

Track Rating: Soft 5, Weather: Fine, Rail Position: +10m

Section	Overall	1200m	1000m	800m	600m	400m	200m
Section Times	1:22.18 [1] (0:11.54)	1:10.64 [4] (0:11.46)	0:59.18 [5] (0:11.69)	0:47.49 [5] (0:11.60)	0:35.89 [5] (0:11.75)	0:24.14 [3] (0:12.09)	0:12.05 [3] (0:12.05)
Average Speed [km/h]	46.9	62.9	62.0	62.4	61.7	60.0	59.6
Top Speed [km/h]	62.8	63.8	63.6	63.7	62.4	61.0	60.5
Avg. Dist. to Rail [m]	2.3	1.2	1.8	1.3	1.9	2.8	3.4
Avg. Stride Freq. [Hz]	2.3	2.3	2.3	2.3	2.3	2.3	2.3
Avg. Stride Length [m]	5.8	7.5	7.7	7.5	7.4	7.3	7.1



Report Created: Sat 9 March 2024 16:24 GMT+10

[] Ranking at each section and finish

-:--- No data available at this section

NA No data available



Page 3/11



Horse/Jockey Name	Drialle
Final Rank	2
Fastest Section Time (Section)	0:11.26 (1200m)
Top Speed [km/h] (Section)	65.8 (1200m)
Race State	Finished



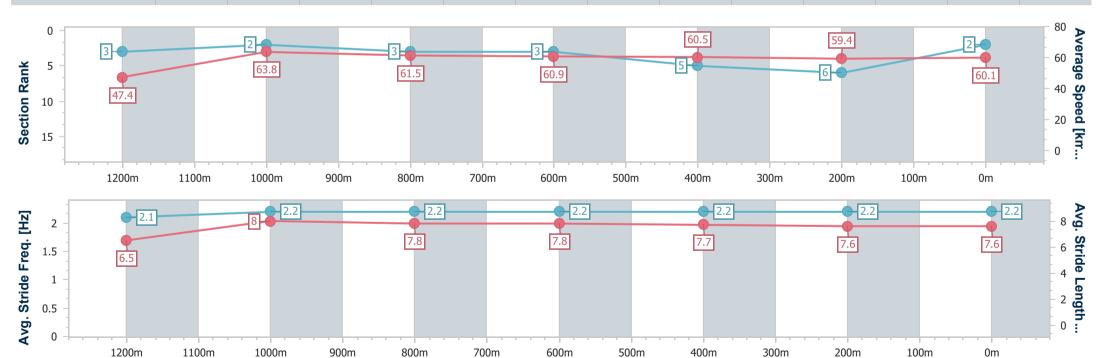
Race 9: BANK OF QLD WINSTON GLADES Class 1 Plate - 1350m



09 March 2024 - 16:06

Track Rating: Soft 5, Weather: Fine, Rail Position: +10m

Section	Overall	1200m	1000m	800m	600m	400m	200m
Section Times	1:22.18 [2] (0:11.42)	1:10.76 [3] (0:11.26)	0:59.50 [2] (0:11.72)	0:47.78 [3] (0:11.81)	0:35.97 [3] (0:11.92)	0:24.05 [5] (0:12.11)	0:11.94 [6] (0:11.94)
Average Speed [km/h]	47.4	63.8	61.5	60.9	60.5	59.4	60.1
Top Speed [km/h]	64.8	65.8	62.2	62.1	61.0	61.4	62.0
Avg. Dist. to Rail [m]	1.6	0.9	0.6	0.5	0.5	0.7	1.1
Avg. Stride Freq. [Hz]	2.1	2.2	2.2	2.2	2.2	2.2	2.2
Avg. Stride Length [m]	6.5	8.0	7.8	7.8	7.7	7.6	7.6



Report Created: Sat 9 March 2024 16:24 GMT+10

[] Ranking at each section and finish

-:--- No data available at this section

NA No data available



Page 4/11



Horse/Jockey Name	Connecticut
Final Rank	3
Fastest Section Time (Section)	0:11.19 (1200m)
Top Speed [km/h] (Section)	67.1 (1200m)
Race State	Finished



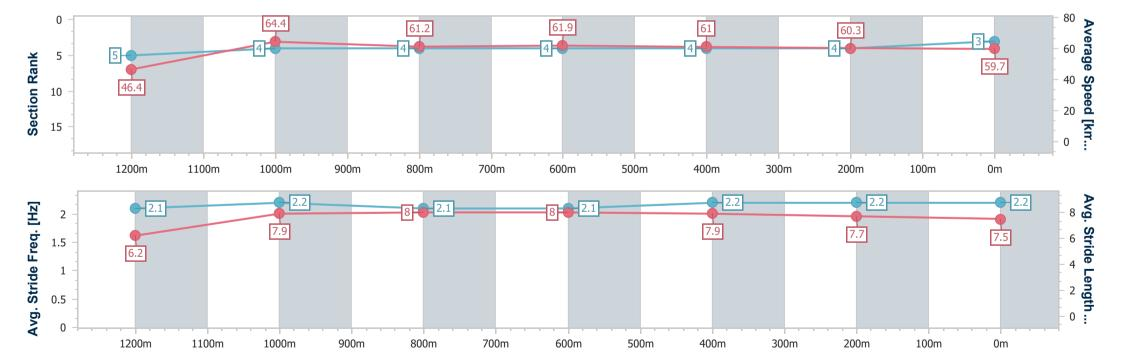
Race 9: BANK OF QLD WINSTON GLADES Class 1 Plate - 1350m



09 March 2024 - 16:06

Track Rating: Soft 5, Weather: Fine, Rail Position: +10m

04	0	4000	4000	200	000	400	000
Section	Overall	1200m	1000m	800m	600m	400m	200m
Section Times	1:22.20 [3] (0:11.64)	1:10.56 [5] (0:11.19)	0:59.37 [4] (0:11.80)	0:47.57 [4] (0:11.66)	0:35.91 [4] (0:11.82)	0:24.09 [4] (0:12.03)	0:12.06 [4] (0:12.06)
Average Speed [km/h]	46.4	64.4	61.2	61.9	61.0	60.3	59.7
Top Speed [km/h]	64.2	67.1	63.0	62.9	61.7	60.6	60.5
Avg. Dist. to Rail [m]	2.0	0.7	0.8	0.6	0.9	1.7	2.0
Avg. Stride Freq. [Hz]	2.1	2.2	2.1	2.1	2.2	2.2	2.2
Avg. Stride Length [m]	6.2	7.9	8.0	8.0	7.9	7.7	7.5



Report Created: Sat 9 March 2024 16:24 GMT+10

[] Ranking at each section and finish

-:--- No data available at this section





Horse/Jockey Name Prado Final Rank 4 Fastest Section Time (Section) 0:11.43 (1200m) Top Speed [km/h] (Section) 65.1 (Overall) Race State Finished



Ipswich QLD Professional

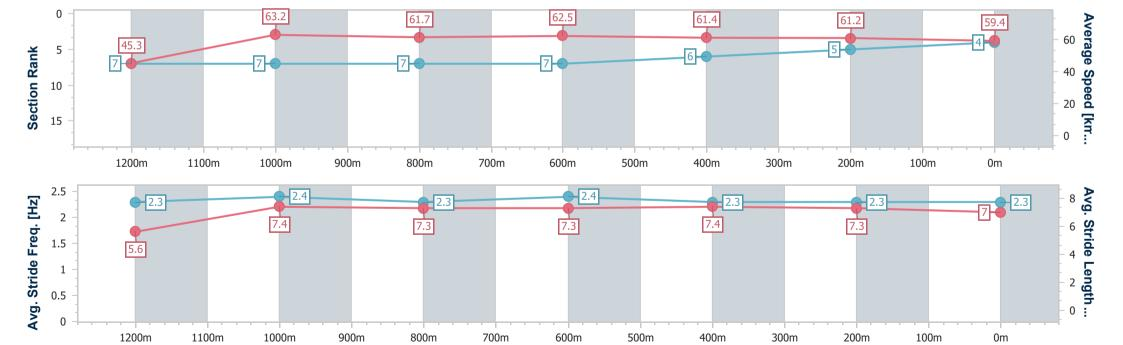
Race 9: BANK OF QLD WINSTON GLADES Class 1 Plate - 1350m



09 March 2024 - 16:06

Track Rating: Soft 5, Weather: Fine, Rail Position: +10m

Section	Overall	1200m	1000m	800m	600m	400m	200m
Section Times	1:22.30 [4] (0:11.93)	1:10.37 [7] (0:11.43)	0:58.94 [7] (0:11.69)	0:47.25 [7] (0:11.53)	0:35.72 [7] (0:11.75)	0:23.97 [6] (0:11.88)	0:12.09 [5] (0:12.09)
Average Speed [km/h]	45.3	63.2	61.7	62.5	61.4	61.2	59.4
Top Speed [km/h]	65.1	65.0	62.6	63.1	62.3	62.3	61.5
Avg. Dist. to Rail [m]	3.5	0.9	1.0	0.6	0.6	2.5	4.7
Avg. Stride Freq. [Hz]	2.3	2.4	2.3	2.4	2.3	2.3	2.3
Avg. Stride Length [m]	5.6	7.4	7.3	7.3	7.4	7.3	7.0



Report Created: Sat 9 March 2024 16:24 GMT+10

[] Ranking at each section and finish

-:--- No data available at this section

NA No data available



Page 6/11



Horse/Jockey Name	Seventies Hit
Final Rank	5
Fastest Section Time (Section)	0:11.18 (1200m)
Top Speed [km/h] (Section)	67.1 (1200m)
Race State	Finished



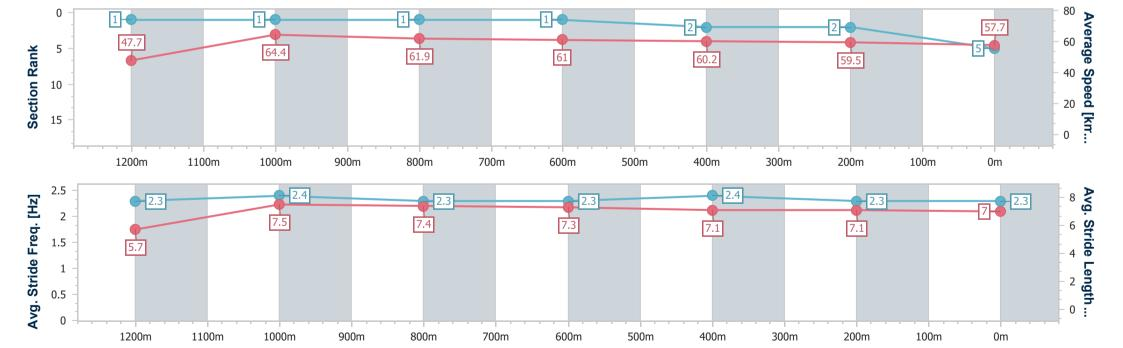
Race 9: BANK OF QLD WINSTON GLADES Class 1 Plate - 1350m



09 March 2024 - 16:06

Track Rating: Soft 5, Weather: Fine, Rail Position: +10m

Continu	Overall	4200m	4000m	900m	600m	400m	200m
Section	Overall	1200m	1000m	800m	600m	400m	200m
Section Times	1:22.55 [5] (0:11.35)	1:11.20 [1] (0:11.18)	1:00.02 [1] (0:11.67)	0:48.35 [1] (0:11.80)	0:36.55 [1] (0:11.94)	0:24.61 [2] (0:12.11)	0:12.50 [2] (0:12.50)
Average Speed [km/h]	47.7	64.4	61.9	61.0	60.2	59.5	57.7
Top Speed [km/h]	64.7	67.1	62.8	61.9	61.3	60.2	59.2
Avg. Dist. to Rail [m]	3.9	1.8	1.0	0.4	0.5	0.5	0.2
Avg. Stride Freq. [Hz]	2.3	2.4	2.3	2.3	2.4	2.3	2.3
Avg. Stride Length [m]	5.7	7.5	7.4	7.3	7.1	7.1	7.0



Report Created: Sat 9 March 2024 16:24 GMT+10

[] Ranking at each section and finish

-:--- No data available at this section





Horse/Jockey Name Final Rank Fastest Section Time (Section) Top Speed [km/h] (Section) Race State His Honour 6 0:11.36 (1200m) Finished



Ipswich QLD Professional

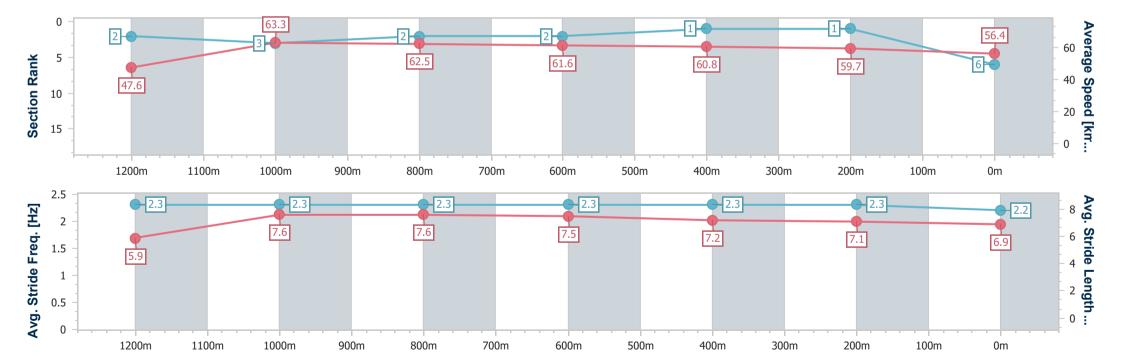
Race 9: BANK OF QLD WINSTON GLADES Class 1 Plate - 1350m



09 March 2024 - 16:06

Track Rating: Soft 5, Weather: Fine, Rail Position: +10m

Section	Overall	1200m	1000m	800m	600m	400m	200m
Section Times	1:22.79 [6] (0:11.37)	1:11.42 [2] (0:11.36)	1:00.06 [3] (0:11.61)	0:48.45 [2] (0:11.71)	0:36.74 [2] (0:11.86)	0:24.88 [1] (0:12.14)	0:12.74 [1] (0:12.74)
Average Speed [km/h]	47.6	63.3	62.5	61.6	60.8	59.7	56.4
Top Speed [km/h]	65.4	65.5	63.3	63.3	61.8	61.0	58.8
Avg. Dist. to Rail [m]	1.6	0.5	0.9	0.6	0.5	1.0	0.8
Avg. Stride Freq. [Hz]	2.3	2.3	2.3	2.3	2.3	2.3	2.2
Avg. Stride Length [m]	5.9	7.6	7.6	7.5	7.2	7.1	6.9



Report Created: Sat 9 March 2024 16:24 GMT+10

[] Ranking at each section and finish

-:--- No data available at this section

NA No data available



Page 8/11



Horse/Jockey Name	Back 'Em Black
Final Rank	7
Fastest Section Time (Section)	0:11.39 (800m)
Top Speed [km/h] (Section)	64.2 (1200m)
Race State	Finished



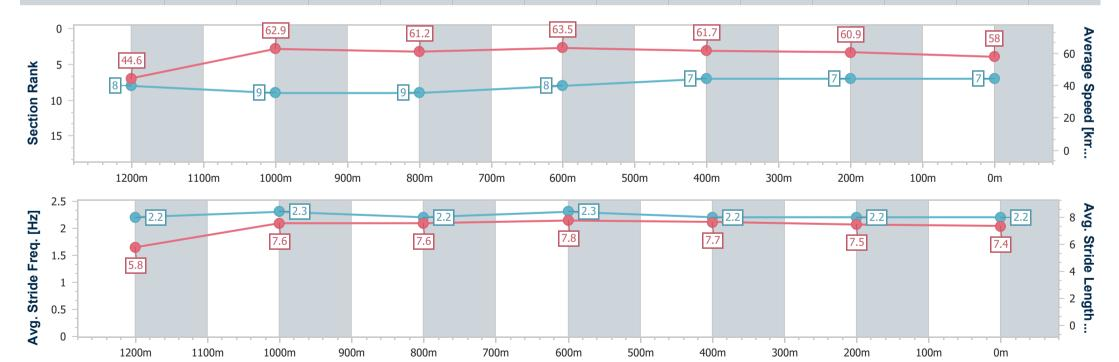
Ipswich QLD Professional Race 9: BANK OF QLD WINSTON GLADES Class 1 Plate 1350m



09 March 2024 - 16:06

Track Rating: Soft 5, Weather: Fine, Rail Position: +10m

Section	Overall	1200m	1000m	800m	600m	400m	200m	
Section Times	1:22.80 [7] (0:12.13)	1:10.67 [8] (0:11.45)	0:59.22 [9] (0:11.78)	0:47.44 [9] (0:11.39)	0:36.05 [8] (0:11.73)	0:24.32 [7] (0:11.94)	0:12.38 [7] (0:12.38)	
Average Speed [km/h]	44.6	62.9	61.2	63.5	61.7	60.9	58.0	
Top Speed [km/h]	61.5	64.2	62.5	64.1	62.5	62.3	60.2	
Avg. Dist. to Rail [m]	1.2	0.5	0.8	0.7	1.5	2.3	2.8	
Avg. Stride Freq. [Hz]	2.2	2.3	2.2	2.3	2.2	2.2	2.2	
Avg. Stride Length [m]	5.8	7.6	7.6	7.8	7.7	7.5	7.4	



Report Created: Sat 9 March 2024 16:24 GMT+10

[] Ranking at each section and finish

-:--- No data available at this section





Horse/Jockey Name Everlast Final Rank 8 Fastest Section Time (Section) 0:11.25 (1200m) Top Speed [km/h] (Section) 65.8 (1200m) Race State Finished



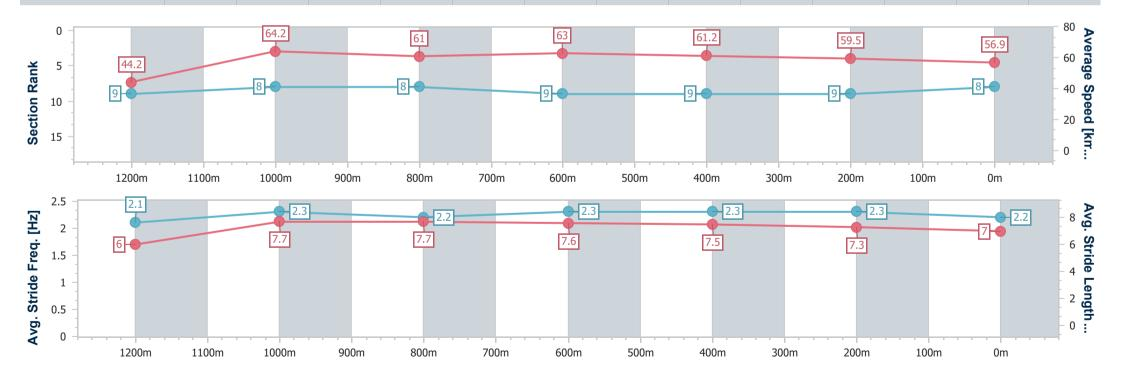
Ipswich QLD Professional Race 9: BANK OF QLD WINSTON GLADES Class 1 Plate -



1350m 09 March 2024 - 16:06

Track Rating: Soft 5, Weather: Fine, Rail Position: +10m

Section	Overall	1200m	1000m	800m	600m	400m	200m
Section Times	1:23.65 [8] (0:12.20)	1:11.45 [9] (0:11.25)	1:00.20 [8] (0:11.89)	0:48.31 [8] (0:11.51)	0:36.80 [9] (0:11.87)	0:24.93 [9] (0:12.29)	0:12.64 [9] (0:12.64)
Average Speed [km/h]	44.2	64.2	61.0	63.0	61.2	59.5	56.9
Top Speed [km/h]	64.1	65.8	62.2	63.6	62.9	60.0	58.9
Avg. Dist. to Rail [m]	6.0	2.3	1.9	1.9	2.8	4.6	8.6
Avg. Stride Freq. [Hz]	2.1	2.3	2.2	2.3	2.3	2.3	2.2
Avg. Stride Length [m]	6.0	7.7	7.7	7.6	7.5	7.3	7.0



Report Created: Sat 9 March 2024 16:24 GMT+10

[] Ranking at each section and finish

-:--- No data available at this section

NA No data available



Page 10/11



Horse/Jockey Name	Cygnet River
Final Rank	9
Fastest Section Time (Section)	0:11.44 (1200m)
Top Speed [km/h] (Section)	64.4 (1200m)
Race State	Finished



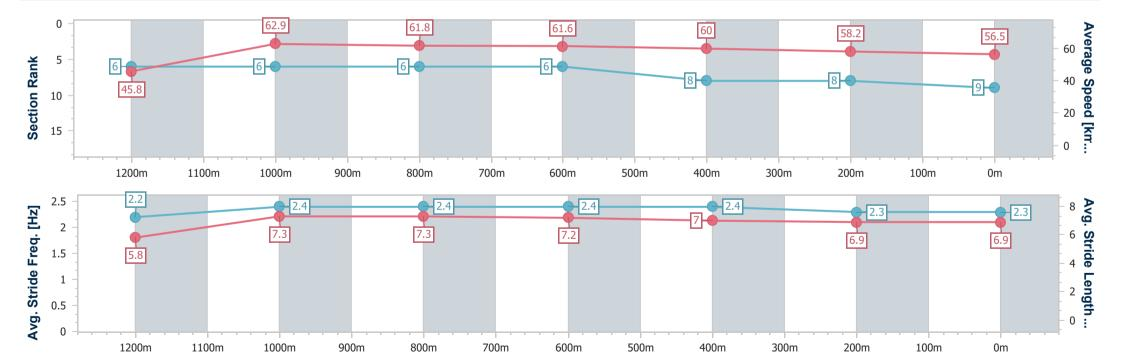
Race 9: BANK OF QLD WINSTON GLADES Class 1 Plate - 1350m



09 March 2024 - 16:06

Track Rating: Soft 5, Weather: Fine, Rail Position: +10m

Section	Overall	1200m	1000m	800m	600m	400m	200m
Section Times	1:23.69 [9] (0:11.81)	1:11.88 [6] (0:11.44)	1:00.44 [6] (0:11.68)	0:48.76 [6] (0:11.64)	0:37.12 [6] (0:12.02)	0:25.10 [8] (0:12.34)	0:12.76 [8] (0:12.76)
Average Speed [km/h]	45.8	62.9	61.8	61.6	60.0	58.2	56.5
Top Speed [km/h]	61.5	64.4	63.6	63.2	62.7	59.3	58.0
Avg. Dist. to Rail [m]	1.8	0.6	0.5	0.4	0.3	0.8	0.5
Avg. Stride Freq. [Hz]	2.2	2.4	2.4	2.4	2.4	2.3	2.3
Avg. Stride Length [m]	5.8	7.3	7.3	7.2	7.0	6.9	6.9



Report Created: Sat 9 March 2024 16:24 GMT+10

[] Ranking at each section and finish

-:--- No data available at this section

NA No data available



Page 11/11



Race 10: LIVING TURF OPEN Handicap - 1100m

09 March 2024 - 16:47



Track Rating: Soft 5, Weather: Fine, Rail Position: +10m

Section Field		5				Overall 1:04.76 (0:08.35)	1000m 0:56.41 (0:10.56)	800m 0:45.85 (0:10.66)	600m 0:35.19 (0:11.49)	400m 0:23.70 (0:11.66)	200m 0:12.04 (0:12.04)		Last 600m 0:35.19	
Rank	TAE	3 Horse/Jockey	Barrier	Top Speed [km/h]	Fastest Section							Margin		Distance Travelled [m]
1	2	KAVAK	2	68.9	0:08.51	1:04.76 [1]	0:56.25 [6]	0:45.49 [6]	0:34.70 [6]	0:23.58 [4]	0:12.04 [1]	1:04.76	0:34.70	
		Jai Williams		1000m	Overall	(0:08.51)	(0:10.76)	(0:10.79)	(0:11.12)	(0:11.54)	(0:12.04)			
2	6	ROLLINWITHTHEFLOW	6	68.9	0:08.68	1:04.77 [2]	0:56.09 [8]	0:45.34 [7]	0:34.65 [7]	0:23.44 [5]	0:11.94 [2]	0.01L	0:34.65	+4
		Dale Smith		1000m	Overall	(0:08.68)	(0:10.75)	(0:10.69)	(0:11.21)	(0:11.50)	(0:11.94)			
3	8	DEEP BLAST	8	70.0	0:08.42	1:05.35 [3]	0:56.93 [4]	0:46.38 [2]	0:35.56 [3]	0:24.18 [3]	0:12.25 [5]	0.58L	0:35.56	-5
		Emily Lang		1000m	Overall	(0:08.42)	(0:10.55)	(0:10.82)	(0:11.38)	(0:11.93)	(0:12.25)			
4	3	MILL ROSSA	3	68.4	0:08.43	1:05.45 [4]	0:57.02 [5]	0:46.25 [5]	0:35.46 [5]	0:23.97 [7]	0:12.11 [6]	0.1L	0:35.46	-3
		Jag Guthmann-Chester		1000m	Overall	(0:08.43)	(0:10.77)	(0:10.79)	(0:11.49)	(0:11.86)	(0:12.11)			
5	7	HARD LANDING	7	69.4	0:08.35	1:05.60 [5]	0:57.25 [1]	0:46.52 [4]	0:35.82 [2]	0:24.53 [2]	0:12.54 [4]	0.15L	0:35.82	+2
		Shania Willis		1000m	Overall	(0:08.35)	(0:10.73)	(0:10.70)	(0:11.29)	(0:11.99)	(0:12.54)			
6	10	DESTINY'S REPUBLIC	10	69.9	0:08.38	1:05.82 [6]	0:57.44 [3]	0:46.91 [1]	0:36.25 [1]	0:24.76 [1]	0:12.79 [3]	0.22L	0:36.25	-2
		Micheal Hellyer		1000m	Overall	(0:08.38)	(0:10.53)	(0:10.66)	(0:11.49)	(0:11.97)	(0:12.79)			
7	1	SUPERARE	1	67.8	0:08.67	1:06.59 [7]	0:57.92 [7]	0:47.10 [8]	0:36.31 [8]	0:25.02 [8]	0:13.04 [8]	0.77L	0:36.31	-1
		Cody Collis		800m	Overall	(0:08.67)	(0:10.82)	(0:10.79)	(0:11.29)	(0:11.98)	(0:13.04)			
8	11	CELESTIAL SOL	11	69.6	0:08.36	1:06.85 [8]	0:58.49 [2]	0:47.87 [3]	0:37.05 [4]	0:25.49 [6]	0:13.34 [7]	0.26L	0:37.05	+0
		Casey Waddell		1000m	Overall	(0:08.36)	(0:10.62)	(0:10.82)	(0:11.56)	(0:12.15)	(0:13.34)			

Scratched: Data Patch (#12), Kooled (#5), Win Burn (#4), Rusheen (#9)

Report Created: Sat 9 March 2024 17:02 GMT+10 (Note: Timing is based on position data)

[] Ranking at each section and finish No data available at this section

No data available

NA

DNF DNT

SCN Saddle cloth number Did not finish Did not track



Page 1/9



Horse/Jockey Name Kavak Final Rank 1 Fastest Section Time (Section) 0:08.51 (Overall) Top Speed [km/h] (Section) 68.9 (1000m) Race State Finished



Ipswich QLD Professional

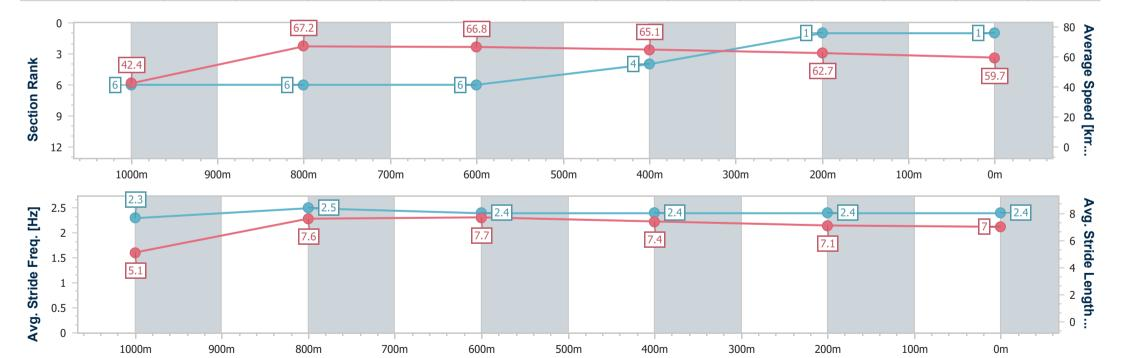
Race 10: LIVING TURF OPEN Handicap - 1100m



09 March 2024 - 16:47

Track Rating: Soft 5, Weather: Fine, Rail Position: +10m

Section	Overall	1000m	800m	600m	400m	200m
Section Times	1:04.76 [1] (0:08.51)	0:56.25 [6] (0:10.76)	0:45.49 [6] (0:10.79)	0:34.70 [6] (0:11.12)	0:23.58 [4] (0:11.54)	0:12.04 [1] (0:12.04)
Average Speed [km/h]	42.4	67.2	66.8	65.1	62.7	59.7
Top Speed [km/h]	63.9	68.9	67.6	67.8	65.5	61.6
Avg. Dist. to Rail [m]	7.8	2.3	0.4	1.4	0.8	0.3
Avg. Stride Freq. [Hz]	2.3	2.5	2.4	2.4	2.4	2.4
Avg. Stride Length [m]	5.1	7.6	7.7	7.4	7.1	7.0



Report Created: Sat 9 March 2024 17:02 GMT+10

[] Ranking at each section and finish

-:--- No data available at this section





Horse/Jockey Name Final Rank 2 Fastest Section Time (Section) Top Speed [km/h] (Section) Race State Rollinwiththeflow 2 68.9 (Overall) 68.9 (1000m) Finished



Ipswich QLD Professional

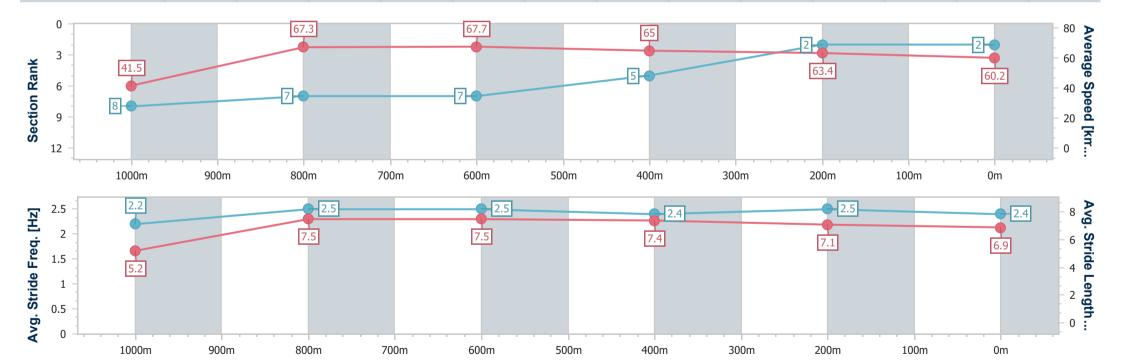
Race 10: LIVING TURF OPEN Handicap - 1100m



09 March 2024 - 16:47

Track Rating: Soft 5, Weather: Fine, Rail Position: +10m

Section	Overall	1000m	800m	600m	400m	200m			
Section Times	1:04.77 [2] (0:08.68)	0:56.09 [8] (0:10.75)	0:45.34 [7] (0:10.69)	0:34.65 [7] (0:11.21)	0:23.44 [5] (0:11.50)	0:11.94 [2] (0:11.94)			
Average Speed [km/h]	41.5	67.3	67.7	65.0	63.4	60.2			
Top Speed [km/h]	64.7	68.9	68.4	67.1	63.8	63.0			
Avg. Dist. to Rail [m]	5.9	2.2	1.2	2.0	3.5	2.9			
Avg. Stride Freq. [Hz]	2.2	2.5	2.5	2.4	2.5	2.4			
Avg. Stride Length [m]	5.2	7.5	7.5	7.4	7.1	6.9			



Report Created: Sat 9 March 2024 17:02 GMT+10

[] Ranking at each section and finish

-:--- No data available at this section





Horse/Jockey Name Deep Blast Final Rank 3 Fastest Section Time (Section) Top Speed [km/h] (Section) Race State Deep Blast 7 0:08.42 (Overall) 70.0 (1000m) Finished



Ipswich QLD Professional

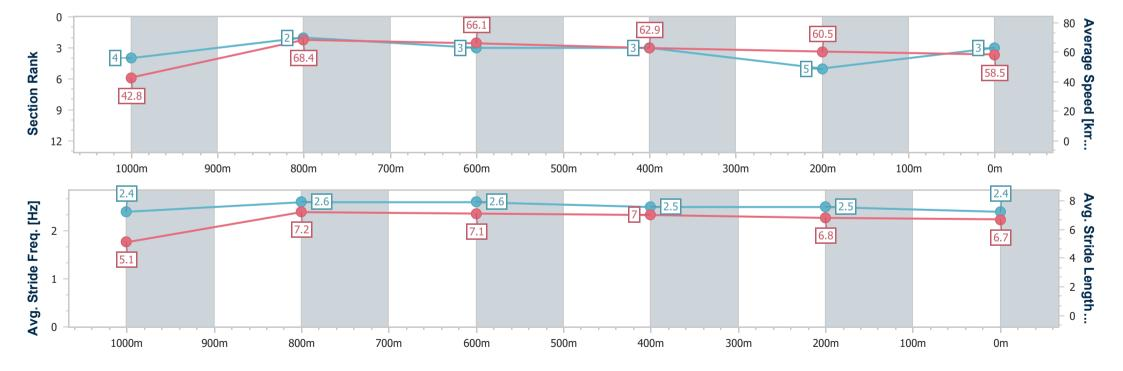
Race 10: LIVING TURF OPEN Handicap - 1100m



09 March 2024 - 16:47

Track Rating: Soft 5, Weather: Fine, Rail Position: +10m

Section	Overall	1000m	800m	600m	400m	200m
Section Times	1:05.35 [3] (0:08.42)	0:56.93 [4] (0:10.55)	0:46.38 [2] (0:10.82)	0:35.56 [3] (0:11.38)	0:24.18 [3] (0:11.93)	0:12.25 [5] (0:12.25)
Average Speed [km/h]	42.8	68.4	66.1	62.9	60.5	58.5
Top Speed [km/h]	67.0	70.0	67.6	65.8	61.8	61.7
Avg. Dist. to Rail [m]	1.9	0.5	1.3	1.1	0.3	0.2
Avg. Stride Freq. [Hz]	2.4	2.6	2.6	2.5	2.5	2.4
Avg. Stride Length [m]	5.1	7.2	7.1	7.0	6.8	6.7



Report Created: Sat 9 March 2024 17:02 GMT+10

[] Ranking at each section and finish

-:--- No data available at this section





Horse/Jockey Name Mill Rossa Final Rank 4 Fastest Section Time (Section) 0:08.43 (Overall) Top Speed [km/h] (Section) 68.4 (1000m) Race State Finished



Ipswich QLD Professional

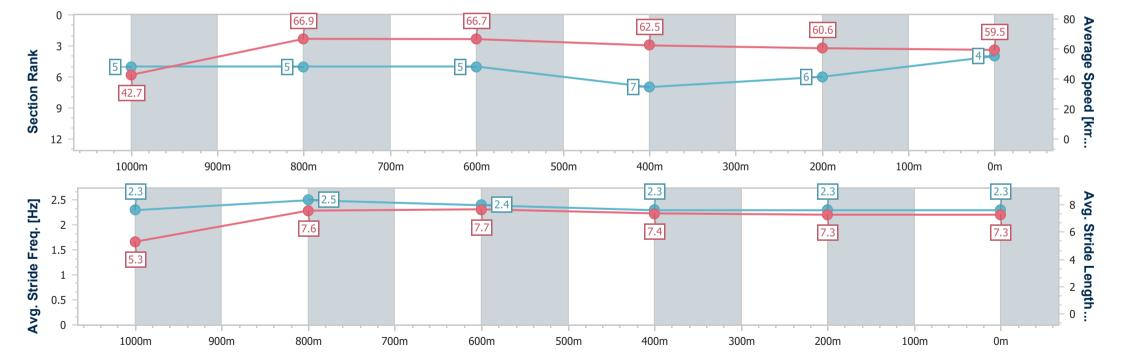
Race 10: LIVING TURF OPEN Handicap - 1100m



09 March 2024 - 16:47

Track Rating: Soft 5, Weather: Fine, Rail Position: +10m

Section	Overall	1000m	800m	600m	400m	200m
Section Times	1:05.45 [4] (0:08.43)	0:57.02 [5] (0:10.77)	0:46.25 [5] (0:10.79)	0:35.46 [5] (0:11.49)	0:23.97 [7] (0:11.86)	0:12.11 [6] (0:12.11)
Average Speed [km/h]	42.7	66.9	66.7	62.5	60.6	59.5
Top Speed [km/h]	64.2	68.4	67.3	66.0	62.0	60.8
Avg. Dist. to Rail [m]	4.3	1.3	0.6	0.6	0.7	2.3
Avg. Stride Freq. [Hz]	2.3	2.5	2.4	2.3	2.3	2.3
Avg. Stride Length [m]	5.3	7.6	7.7	7.4	7.3	7.3



Report Created: Sat 9 March 2024 17:02 GMT+10

[] Ranking at each section and finish

-:--- No data available at this section





Horse/Jockey Name Hard Landing Final Rank 5 Fastest Section Time (Section) 0:08.35 (Overall) Top Speed [km/h] (Section) 69.4 (1000m) Race State Finished



Ipswich QLD Professional

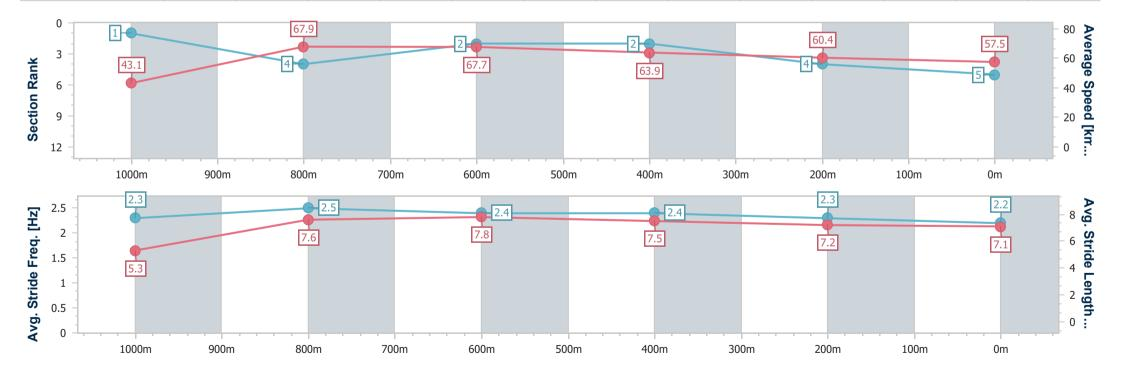
Race 10: LIVING TURF OPEN Handicap - 1100m



09 March 2024 - 16:47

Track Rating: Soft 5, Weather: Fine, Rail Position: +10m

Section	Overall	1000m	800m	600m	400m	200m
Section Times	1:05.60 [5] (0:08.35)	0:57.25 [1] (0:10.73)	0:46.52 [4] (0:10.70)	0:35.82 [2] (0:11.29)	0:24.53 [2] (0:11.99)	0:12.54 [4] (0:12.54)
Average Speed [km/h]	43.1	67.9	67.7	63.9	60.4	57.5
Top Speed [km/h]	65.2	69.4	69.0	66.7	62.2	59.9
Avg. Dist. to Rail [m]	6.0	3.2	1.8	1.1	1.3	1.8
Avg. Stride Freq. [Hz]	2.3	2.5	2.4	2.4	2.3	2.2
Avg. Stride Length [m]	5.3	7.6	7.8	7.5	7.2	7.1



Report Created: Sat 9 March 2024 17:02 GMT+10

[] Ranking at each section and finish

-:--- No data available at this section







Ipswich QLD Professional

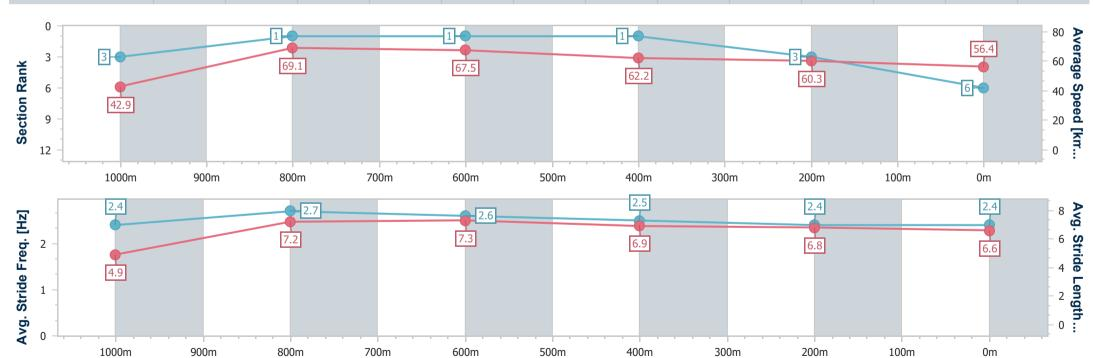
Race 10: LIVING TURF OPEN Handicap - 1100m



09 March 2024 - 16:47

Track Rating: Soft 5, Weather: Fine, Rail Position: +10m

Section	Overall	1000m	800m	600m	400m	200m
Section Times	1:05.82 [6] (0:08.38)	0:57.44 [3] (0:10.53)	0:46.91 [1] (0:10.66)	0:36.25 [1] (0:11.49)	0:24.76 [1] (0:11.97)	0:12.79 [3] (0:12.79)
Average Speed [km/h]	42.9	69.1	67.5	62.2	60.3	56.4
Top Speed [km/h]	67.3	69.9	69.4	65.0	61.6	58.7
Avg. Dist. to Rail [m]	5.3	2.7	1.3	1.2	1.1	1.9
Avg. Stride Freq. [Hz]	2.4	2.7	2.6	2.5	2.4	2.4
Avg. Stride Length [m]	4.9	7.2	7.3	6.9	6.8	6.6



Report Created: Sat 9 March 2024 17:02 GMT+10

[] Ranking at each section and finish

-:--- No data available at this section





Horse/Jockey Name Final Rank 7 Fastest Section Time (Section) Top Speed [km/h] (Section) Race State Superare 7 67.8 (800m) Finished



Ipswich QLD Professional

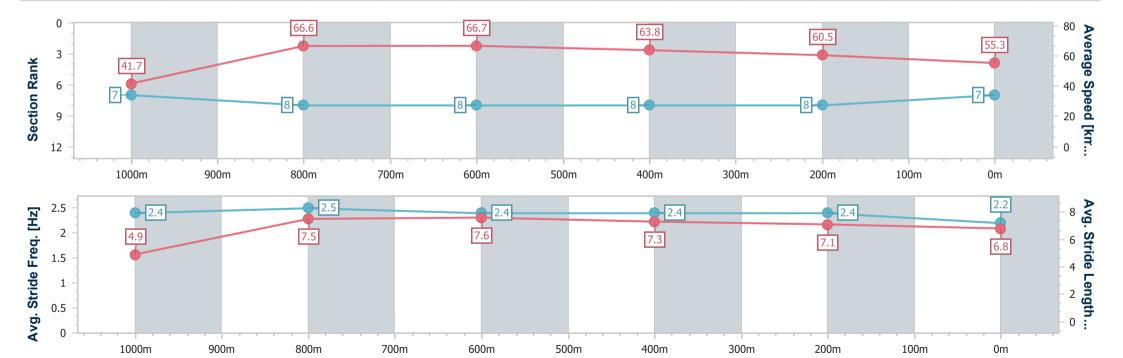
Race 10: LIVING TURF OPEN Handicap - 1100m



09 March 2024 - 16:47

Track Rating: Soft 5, Weather: Fine, Rail Position: +10m

Section	Overall	1000m	800m	600m	400m	200m
Section Times	1:06.59 [7] (0:08.67)	0:57.92 [7] (0:10.82)	0:47.10 [8] (0:10.79)	0:36.31 [8] (0:11.29)	0:25.02 [8] (0:11.98)	0:13.04 [8] (0:13.04)
Average Speed [km/h]	41.7	66.6	66.7	63.8	60.5	55.3
Top Speed [km/h]	63.6	67.5	67.8	66.7	61.7	60.6
Avg. Dist. to Rail [m]	3.8	0.5	0.5	0.4	2.6	2.9
Avg. Stride Freq. [Hz]	2.4	2.5	2.4	2.4	2.4	2.2
Avg. Stride Length [m]	4.9	7.5	7.6	7.3	7.1	6.8



Report Created: Sat 9 March 2024 17:02 GMT+10

[] Ranking at each section and finish

-:--- No data available at this section

NA No data available



Page 8/9



Horse/Jockey Name Celestial Sol Final Rank 8 Fastest Section Time (Section) Top Speed [km/h] (Section) 69.6 (1000m) Race State Finished



Ipswich QLD Professional

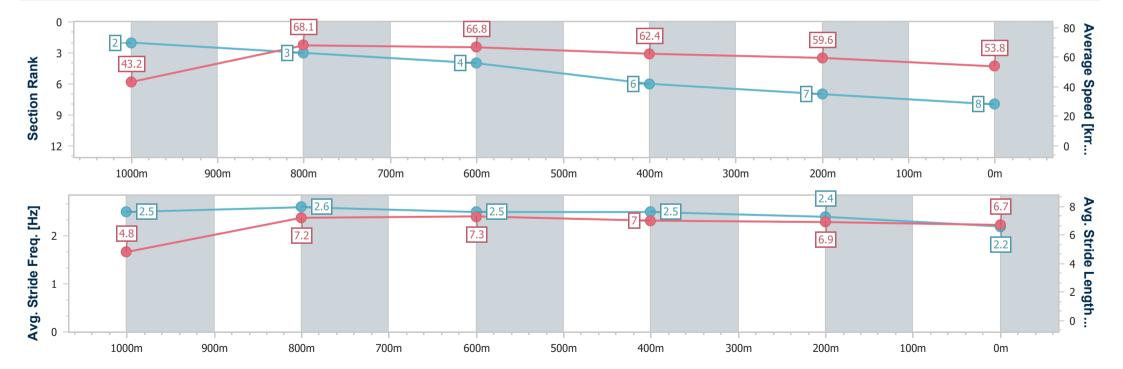
Race 10: LIVING TURF OPEN Handicap - 1100m



09 March 2024 - 16:47

Track Rating: Soft 5, Weather: Fine, Rail Position: +10m

Section	Overall	1000m	800m	600m	400m	200m
Section Times	1:06.85 [8] (0:08.36)	0:58.49 [2] (0:10.62)	0:47.87 [3] (0:10.82)	0:37.05 [4] (0:11.56)	0:25.49 [6] (0:12.15)	0:13.34 [7] (0:13.34)
Average Speed [km/h]	43.2	68.1	66.8	62.4	59.6	53.8
Top Speed [km/h]	66.5	69.6	67.3	66.9	60.2	59.2
Avg. Dist. to Rail [m]	3.1	1.7	0.8	0.5	1.6	1.5
Avg. Stride Freq. [Hz]	2.5	2.6	2.5	2.5	2.4	2.2
Avg. Stride Length [m]	4.8	7.2	7.3	7.0	6.9	6.7



Report Created: Sat 9 March 2024 17:02 GMT+10

[] Ranking at each section and finish

-:--- No data available at this section

