

Race 1: SKY RACING BENCHMARK 65 Handicap - 1800m

11 March 2024 - 11:49



Track Rating: Soft 7, Weather: Overcast, Rail Position: True

Sectio Field		i				Overall 1:52.52 (0:13.36)	1600m 1:39.16 (0:11.56)	1400m 1:27.60 (0:12.80)	1200m 1:14.80 (0:12.62)	1000m 1:02.18 (0:12.27)	800m 0:49.91 (0:12.40)	600m 0:37.51 (0:12.32)	Last 600m 0:37.51	
Rank	TAB	Horse/Jockey	Barrier	Top Speed [km/h]	Fastest Section									Distance Travelled [m]
1	8	FLYING ARION	8	63.1	0:11.90	1:52.52 [1]	1:38.54 [7]	1:26.64 [7]	1:14.13 [7]	1:01.36 [7]	0:48.88 [7]	0:36.64 [7]	0:36.64	
		Warwick Satherley		Overall	1600m	(0:13.98)	(0:11.90)	(0:12.51)	(0:12.77)	(0:12.48)	(0:12.24)	(0:12.13)		
2	5	VANA STAR	5	66.0	0:11.56	1:52.56 [2]	1:39.20 [1]	1:27.64 [1]	1:14.84 [1]	1:02.22 [1]	0:49.95 [1]	0:37.55 [1]	0:37.55	-10
		Georgina Cartwright		1600m	1600m	(0:13.36)	(0:11.56)	(0:12.80)	(0:12.62)	(0:12.27)	(0:12.40)	(0:12.32)		
3	4	LEICA BITA FUN	4	65.3	0:11.73	1:52.60 [3]	1:38.98 [3]	1:27.25 [4]	1:14.50 [5]	1:01.73 [5]	0:49.28 [5]	0:36.87 [5]	0:36.87	-11
		Chris Whiteley		Overall	1600m	(0:13.62)	(0:11.73)	(0:12.75)	(0:12.77)	(0:12.45)	(0:12.41)	(0:12.19)		
3	9	MOHAHNA	9	64.0	0:11.88	1:52.60 [3]	1:38.75 [6]	1:26.87 [6]	1:14.26 [6]	1:01.58 [6]	0:49.26 [6]	0:36.84 [6]	0:36.84	-17
		Adam Sewell		Overall	1600m	(0:13.85)	(0:11.88)	(0:12.61)	(0:12.68)	(0:12.32)	(0:12.42)	(0:12.30)		
5	6	LENNY ROCKET	6	63.6	0:11.82	1:52.75 [5]	1:39.06 [4]	1:27.24 [5]	1:14.68 [4]	1:02.33 [2]	0:49.93 [2]	0:37.47 [2]	0:37.47	-10
		Corey Bayliss		1600m	1600m	(0:13.69)	(0:11.82)	(0:12.56)	(0:12.35)	(0:12.40)	(0:12.46)	(0:12.16)		
6	7	CALDANTE	7	65.5	0:11.61	1:53.07 [6]	1:39.57 [2]	1:27.96 [2]	1:15.23 [2]	1:02.48 [3]	0:50.05 [4]	0:37.60 [4]	0:37.60	-10
		Gabrielle Semmens		Overall	1600m	(0:13.50)	(0:11.61)	(0:12.73)	(0:12.75)	(0:12.43)	(0:12.45)	(0:12.24)		
7	1	MOTAMAYIZ	1	64.9	0:11.53	1:53.59 [7]	1:39.82 [5]	1:28.29 [3]	1:15.60 [3]	1:02.86 [4]	0:50.62 [3]	0:38.28 [3]	0:38.28	-36
		Nikki Olzard		1600m	1600m	(0:13.77)	(0:11.53)	(0:12.69)	(0:12.74)	(0:12.24)	(0:12.34)	(0:12.26)		

Scratched: Devil Kick (#2), Edgeofdreams (#3)

Report Created: Mon 11 March 2024 13:48 GMT+1 (Note: Timing is based on position data)

- [] Ranking at each section and finish
- No data available at this section -0-----

No data available NA

SCN Saddle cloth number DNF Did not finish

DNT

Did not track



Page 1/9



Race 1: SKY RACING BENCHMARK 65 Handicap - 1800m

11 March 2024 - 11:49



Track Rating: Soft 7, Weather: Overcast, Rail Position: True

Section Field		3				400m 0:25.19 (0:12.13)	200m 0:13.06 (0:13.06)			Last 600m 0:37.51	
Rank	TAE	B Horse/Jockey	Barrier	Top Speed [km/h]	Fastest Section			Margin			Distance Travelled [m]
1	8	FLYING ARION	8	63.1	0:11.90	0:24.51 [6]	0:12.38 [6]	1:52.52		0:36.64	
		Warwick Satherley		Overall	1600m	(0:12.13)	(0:12.38)				
2	5	VANA STAR	5	66.0	0:11.56	0:25.23 [1]	0:13.10 [1]	0.21L		0:37.55	-10
		Georgina Cartwright		1600m	1600m	(0:12.13)	(0:13.10)				
3	4	LEICA BITA FUN	4	65.3	0:11.73	0:24.68 [5]	0:12.61 [4]	0.49L		0:36.87	-11
		Chris Whiteley		Overall	1600m	(0:12.07)	(0:12.61)				
3	9	MOHAHNA	9	64.0	0:11.88	0:24.54 [7]	0:12.44 [7]	0.49L		0:36.84	-17
		Adam Sewell		Overall	1600m	(0:12.10)	(0:12.44)				
5	6	LENNY ROCKET	6	63.6	0:11.82	0:25.31 [2]	0:13.07 [2]	1.38L		0:37.47	-10
		Corey Bayliss		1600m	1600m	(0:12.24)	(0:13.07)				
6	7	CALDANTE	7	65.5	0:11.61	0:25.36 [4]	0:13.09 [3]	3.22L		0:37.60	-10
		Gabrielle Semmens		Overall	1600m	(0:12.27)	(0:13.09)				
7	1	MOTAMAYIZ	1	64.9	0:11.53	0:26.02 [3]	0:13.53 [5]	6.26L		0:38.28	-36
		Nikki Olzard		1600m	1600m	(0:12.49)	(0:13.53)				

Scratched: Devil Kick (#2), Edgeofdreams (#3)

Report Created: Mon 11 March 2024 13:48 GMT+1 (Note: Timing is based on position data)

[] Ranking at each section and finish

-:--- No data available at this section

NA No data available

SCN Saddle cloth number DNF Did not finish

DNT Did not track



Page 2/9

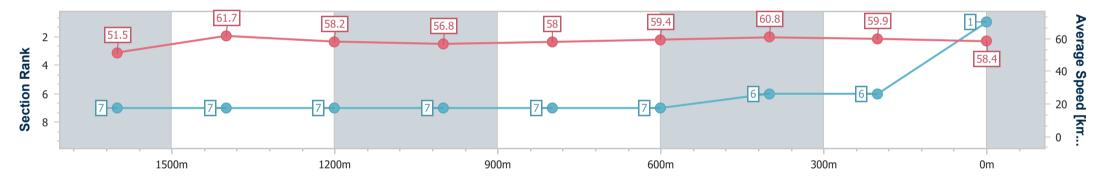
Horse/Jockey Name	Flying Arion
Final Rank	1
Fastest Section Time (Section)	0:11.90 (1600m)
Top Speed [km/h] (Section)	63.1 (Overall)
Race State	Finished

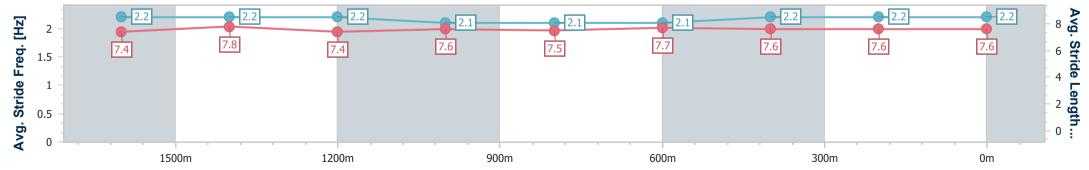
Race 1: SKY RACING BENCHMARK 65 Handicap - 1800m



11 March 2024 - 11:49 Track Rating: Soft 7, Weather: Overcast, Rail Position: True

Section	Overall	1600m	1400m	1200m	1000m	800m	600m	400m	200m		
Section Times	1:52.52 [1] (0:13.98)	1:38.54 [7] (0:11.90)	1:26.64 [7] (0:12.51)	1:14.13 [7] (0:12.77)	1:01.36 [7] (0:12.48)	0:48.88 [7] (0:12.24)	0:36.64 [7] (0:12.13)	0:24.51 [6] (0:12.13)	0:12.38 [6] (0:12.38)		
Average Speed [km/h]	51.5	61.7	58.2	56.8	58.0	59.4	60.8	59.9	58.4		
Top Speed [km/h]	63.1	63.0	61.8	57.6	59.8	59.9	61.5	60.8	60.1		
Avg. Dist. to Rail [m]	6.6	3.1	2.2	2.5	2.3	2.5	3.3	6.4	8.8		
Avg. Stride Freq. [Hz]	2.2	2.2	2.2	2.1	2.1	2.1	2.2	2.2	2.2		
Avg. Stride Length [m]	7.4	7.8	7.4	7.6	7.5	7.7	7.6	7.6	7.6		





Report Created: Mon 11 March 2024 13:48 GMT+10

[] Ranking at each section and finish

-:--- No data available at this section

NA No data available



Page 3/9

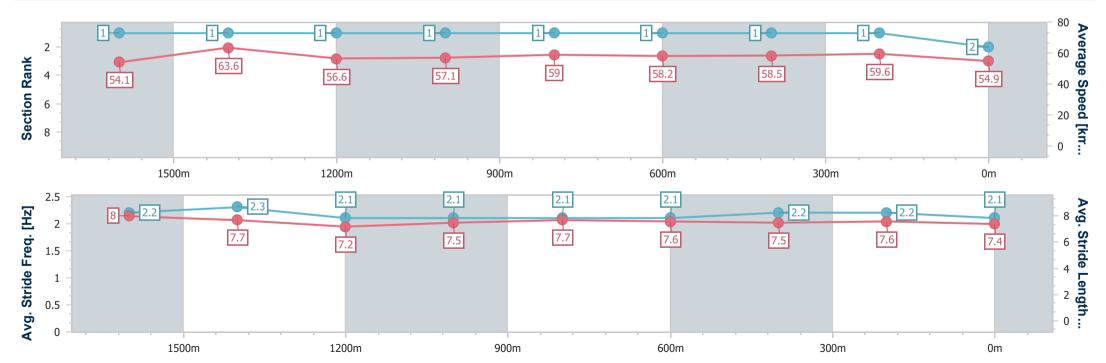
Horse/Jockey Name	Vana Star
Final Rank	2
Fastest Section Time (Section)	0:11.56 (1600m)
Top Speed [km/h] (Section)	66.0 (1600m)
Race State	Finished

Race 1: SKY RACING BENCHMARK 65 Handicap - 1800m



11 March 2024 - 11:49 Track Rating: Soft 7, Weather: Overcast, Rail Position: True

Section	Overall	1600m	1400m	1200m	1000m	800m	600m	400m	200m		
Section Times	1:52.56 [2] (0:13.36)	1:39.20 [1] (0:11.56)	1:27.64 [1] (0:12.80)	1:14.84 [1] (0:12.62)	1:02.22 [1] (0:12.27)	0:49.95 [1] (0:12.40)	0:37.55 [1] (0:12.32)	0:25.23 [1] (0:12.13)	0:13.10 [1] (0:13.10)		
Average Speed [km/h]	54.1	63.6	56.6	57.1	59.0	58.2	58.5	59.6	54.9		
Top Speed [km/h]	65.2	66.0	60.1	59.6	59.6	58.8	59.3	60.7	58.7		
Avg. Dist. to Rail [m]	6.4	3.4	1.1	1.2	0.8	0.9	0.5	1.4	1.7		
Avg. Stride Freq. [Hz]	2.2	2.3	2.1	2.1	2.1	2.1	2.2	2.2	2.1		
Avg. Stride Length [m]	8.0	7.7	7.2	7.5	7.7	7.6	7.5	7.6	7.4		



Report Created: Mon 11 March 2024 13:48 GMT+10

[] Ranking at each section and finish

-:--- No data available at this section

NA No data available



Page 4/9

Horse/Jockey Name	Leica Bita Fun						
Final Rank	3						
Fastest Section Time (Section)	0:11.73 (1600m)						
Top Speed [km/h] (Section)	65.3 (Overall)						
Race State	Finished						

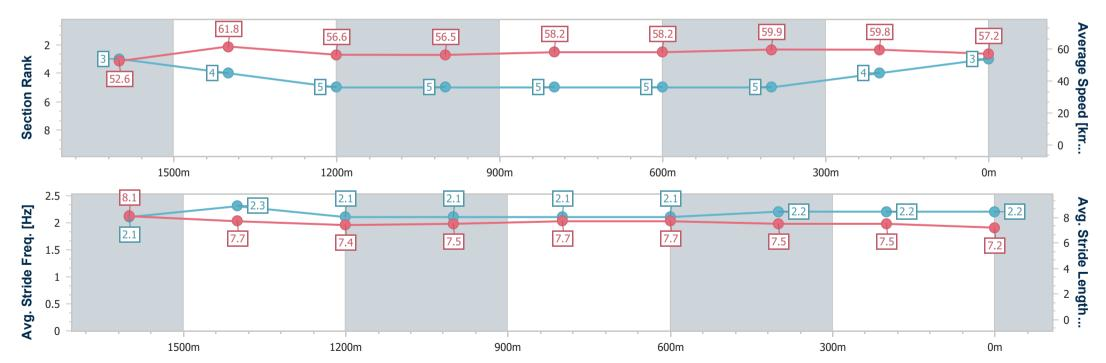
Mackay QLD Professional

Race 1: SKY RACING BENCHMARK 65 Handicap - 1800m



11 March 2024 - 11:49 Track Rating: Soft 7, Weather: Overcast, Rail Position: True

Section	Overall	1600m	1400m	1200m	1000m	800m	600m	400m	200m		
Section Times	1:52.60 [3] (0:13.62)	1:38.98 [3] (0:11.73)	1:27.25 [4] (0:12.75)	1:14.50 [5] (0:12.77)	1:01.73 [5] (0:12.45)	0:49.28 [5] (0:12.41)	0:36.87 [5] (0:12.19)	0:24.68 [5] (0:12.07)	0:12.61 [4] (0:12.61)		
Average Speed [km/h]	52.6	61.8	56.6	56.5	58.2	58.2	59.9	59.8	57.2		
Top Speed [km/h]	65.3	65.1	59.0	57.6	59.4	59.4	60.8	60.3	59.6		
Avg. Dist. to Rail [m]	1.0	0.7	0.8	0.7	1.5	2.1	1.7	4.1	5.9		
Avg. Stride Freq. [Hz]	2.1	2.3	2.1	2.1	2.1	2.1	2.2	2.2	2.2		
Avg. Stride Length [m]	8.1	7.7	7.4	7.5	7.7	7.7	7.5	7.5	7.2		



Report Created: Mon 11 March 2024 13:48 GMT+10

11 Ranking at each section and finish

No data available at this section $\{a_i^*\}_{i=1,\dots,n-1}$

No data available NA



Page 5/9

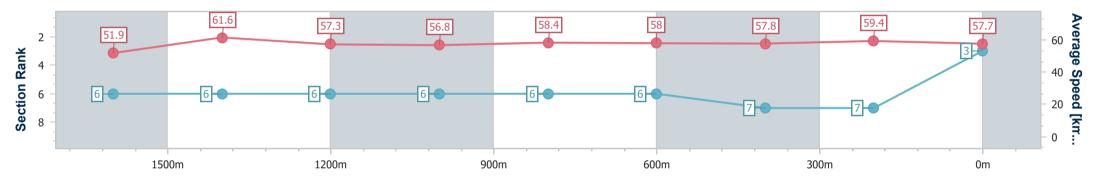
Horse/Jockey Name	Mohahna
Final Rank	3
Fastest Section Time (Section)	0:11.88 (1600m)
Top Speed [km/h] (Section)	64.0 (Overall)
Race State	Finished

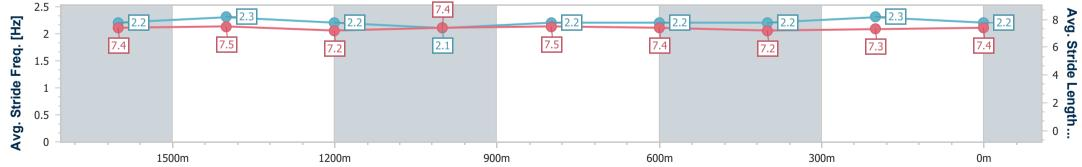
Race 1: SKY RACING BENCHMARK 65 Handicap - 1800m 11 March 2024 - 11:49



Track Rating: Soft 7, Weather: Overcast, Rail Position: True

Section	Overall	1600m	1400m	1200m	1000m	800m	600m	400m	200m		
Section Times	1:52.60 [3] (0:13.85)	1:38.75 [6] (0:11.88)	1:26.87 [6] (0:12.61)	1:14.26 [6] (0:12.68)	1:01.58 [6] (0:12.32)	0:49.26 [6] (0:12.42)	0:36.84 [6] (0:12.30)	0:24.54 [7] (0:12.10)	0:12.44 [7] (0:12.44)		
Average Speed [km/h]	51.9	61.6	57.3	56.8	58.4	58.0	57.8	59.4	57.7		
Top Speed [km/h]	64.0	63.9	60.4	58.4	59.3	58.6	58.5	60.5	60.3		
Avg. Dist. to Rail [m]	5.0	2.3	0.9	0.4	0.3	0.5	1.5	2.3	5.0		
Avg. Stride Freq. [Hz]	2.2	2.3	2.2	2.1	2.2	2.2	2.2	2.3	2.2		
Avg. Stride Length [m]	7.4	7.5	7.2	7.4	7.5	7.4	7.2	7.3	7.4		





Report Created: Mon 11 March 2024 13:48 GMT+10

[] Ranking at each section and finish

-:--- No data available at this section

NA No data available



Page 6/9

Horse/Jockey Name	Lenny Rocket
Final Rank	5
Fastest Section Time (Section)	0:11.82 (1600m)
Top Speed [km/h] (Section)	63.6 (1600m)
Race State	Finished

Mackay QLD Professional

Race 1: SKY RACING BENCHMARK 65 Handicap - 1800m



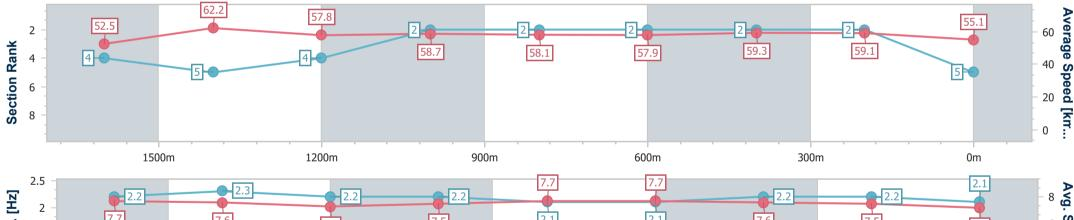
Page 7/9

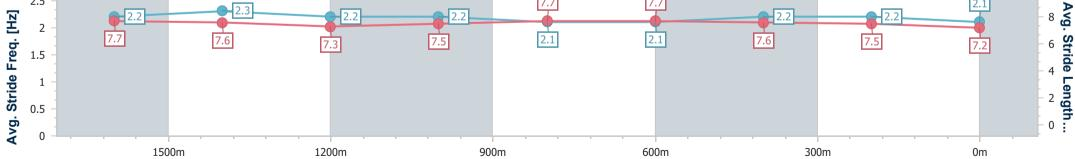
TRIPLESDATA

11 March 2024 - 11:49 Track Rating: Soft 7, Weather: Overcast, Rail Position: True

data processed by

Section	Overall	1600m	1400m	1200m	1000m	800m	600m	400m	200m		
Section Times	1:52.75 [5] (0:13.69)	1:39.06 [4] (0:11.82)	1:27.24 [5] (0:12.56)	1:14.68 [4] (0:12.35)	1:02.33 [2] (0:12.40)	0:49.93 [2] (0:12.46)	0:37.47 [2] (0:12.16)	0:25.31 [2] (0:12.24)	0:13.07 [2] (0:13.07)		
Average Speed [km/h]	52.5	62.2	57.8	58.7	58.1	57.9	59.3	59.1	55.1		
Top Speed [km/h]	63.2	63.6	59.5	60.2	58.7	58.5	60.0	59.6	58.2		
Avg. Dist. to Rail [m]	6.6	3.0	1.8	2.0	0.5	0.5	0.7	2.8	4.1		
Avg. Stride Freq. [Hz]	2.2	2.3	2.2	2.2	2.1	2.1	2.2	2.2	2.1		
Avg. Stride Length [m]	7.7	7.6	7.3	7.5	7.7	7.7	7.6	7.5	7.2		





Report Created: Mon 11 March 2024 13:48 GMT+10

11 Ranking at each section and finish

No data available at this section -0----

No data available NA

Horse/Jockey Name	Caldante
Final Rank	6
Fastest Section Time (Section)	0:11.61 (1600m)
Top Speed [km/h] (Section)	65.5 (Overall)
Race State	Finished

Mackay QLD Professional

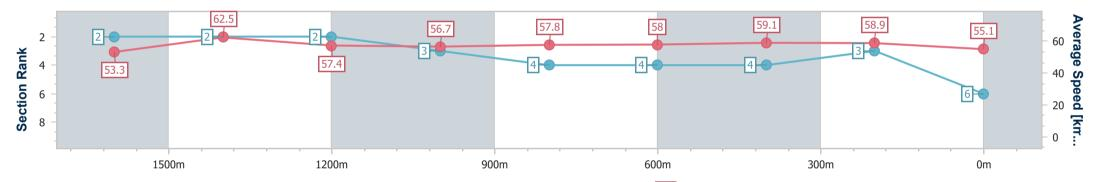
Race 1: SKY RACING BENCHMARK 65 Handicap - 1800m

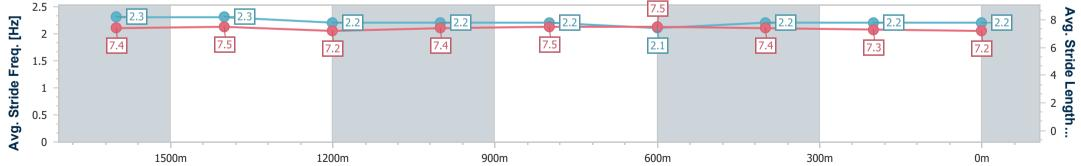


11 March 2024 - 11:49 Track Rating: Soft 7, Weather: Overcast, Rail Position: True

Section	Overall	1600m	1400m	1200m	1000m	800m	600m	400m	200m		
Section Times	1:53.07 [6] (0:13.50)	1:39.57 [2] (0:11.61)	1:27.96 [2] (0:12.73)	1:15.23 [2] (0:12.75)	1:02.48 [3] (0:12.43)	0:50.05 [4] (0:12.45)	0:37.60 [4] (0:12.24)	0:25.36 [4] (0:12.27)	0:13.09 [3] (0:13.09)		
Average Speed [km/h]	53.3	62.5	57.4	56.7	57.8	58.0	59.1	58.9	55.1		
Top Speed [km/h]	65.5	65.4	60.3	57.6	58.9	58.9	60.1	59.7	58.3		
Avg. Dist. to Rail [m]	1.3	1.4	2.3	1.2	0.7	0.6	0.9	3.0	5.4		
Avg. Stride Freq. [Hz]	2.3	2.3	2.2	2.2	2.2	2.1	2.2	2.2	2.2		
Avg. Stride Length [m]	7.4	7.5	7.2	7.4	7.5	7.5	7.4	7.3	7.2		

RACING





Report Created: Mon 11 March 2024 13:48 GMT+10

11 Ranking at each section and finish

No data available at this section $\{a_i^*\}_{i=1,\dots,n-1}$

No data available NA



Page 8/9

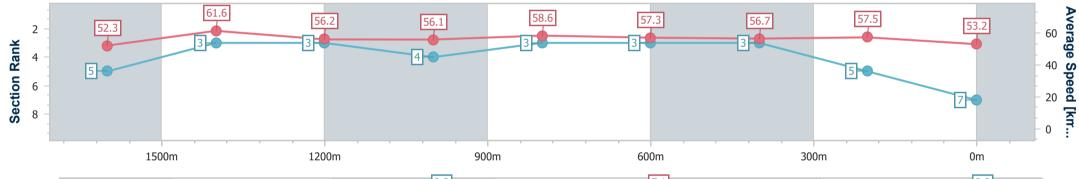
Horse/Jockey Name	Motamayiz
Final Rank	7
Fastest Section Time (Section)	0:11.53 (1600m)
Top Speed [km/h] (Section)	64.9 (1600m)
Race State	Finished

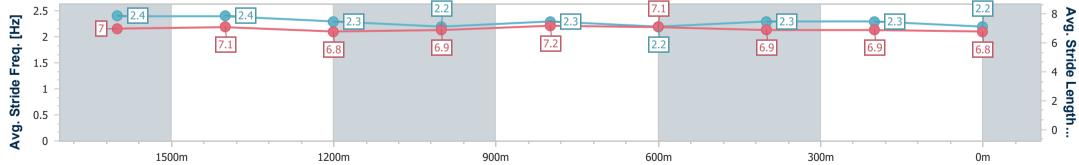
Race 1: SKY RACING BENCHMARK 65 Handicap - 1800m



11 March 2024 - 11:49 Track Rating: Soft 7, Weather: Overcast, Rail Position: True

Section	Overall	1600m	1400m	1200m	1000m	800m	600m	400m	200m		
Section Times	1:53.59 [7] (0:13.77)	1:39.82 [5] (0:11.53)	1:28.29 [3] (0:12.69)	1:15.60 [3] (0:12.74)	1:02.86 [4] (0:12.24)	0:50.62 [3] (0:12.34)	0:38.28 [3] (0:12.26)	0:26.02 [3] (0:12.49)	0:13.53 [5] (0:13.53)		
Average Speed [km/h]	52.3	61.6	56.2	56.1	58.6	57.3	56.7	57.5	53.2		
Top Speed [km/h]	64.5	64.9	59.1	58.6	59.0	58.8	57.3	58.2	57.7		
Avg. Dist. to Rail [m]	1.1	1.6	1.7	1.2	2.3	3.8	4.5	0.9	0.5		
Avg. Stride Freq. [Hz]	2.4	2.4	2.3	2.2	2.3	2.2	2.3	2.3	2.2		
Avg. Stride Length [m]	7.0	7.1	6.8	6.9	7.2	7.1	6.9	6.9	6.8		





Report Created: Mon 11 March 2024 13:48 GMT+10

[] Ranking at each section and finish

-:--- No data available at this section

NA No data available



Page 9/9



Race 2: BECOME A MEMBER MTC Maiden Handicap - 1100m

11 March 2024 - 12:27



Track Rating: Soft 7, Weather: Overcast, Rail Position: True

Section Field		5				Overall 1:05.44 (0:07.49)	1000m 0:57.95 (0:11.03)	800m 0:46.92 (0:11.16)	600m 0:35.76 (0:11.78)	400m 0:23.98 (0:11.77)	200m 0:12.21 (0:12.21)		Last 600m 0:00.00	
Rank	TAE	B Horse/Jockey	Barrier	Top Speed [km/h]	Fastest Section						Margin	Margin		Distance Travelled [m]
1	4	DIVINE SIENNA	4	67.1	0:07.49	1:05.44 [1]	0:57.95 [2]	0:46.90 [2]	0:35.71 [2]	0:23.98 [1]	0:12.21 [1]	1:05.44	0:35.71	
		Chris Whiteley		1000m	Overall	(0:07.49)	(0:11.05)	(0:11.19)	(0:11.73)	(0:11.77)	(0:12.21)			
2	13	ONLY ONE LOOK	13	65.8	0:07.67	1:05.51 [2]	0:57.84 [8]	0:46.66 [5]	0:35.40 [5]	0:23.58 [5]	0:12.02 [3]	0.42L	0:35.40	-2
		Nathan Thomas		1000m	Overall	(0:07.67)	(0:11.18)	(0:11.26)	(0:11.82)	(0:11.56)	(0:12.02)			
3	12	KAISA	12	67.1	0:08.55	1:05.80 [3]	0:57.25 [13]	0:46.00 [12]	0:34.76 [11]	0:23.37 [8]	0:11.94 [5]	2.17L	0:34.76	-4
		Scott Sheargold		1000m	Overall	(0:08.55)	(0:11.25)	(0:11.24)	(0:11.39)	(0:11.43)	(0:11.94)			
4	6	NAHEIGHTKAY	6	65.5	0:07.93	1:05.85 [4]	0:57.92 [11]	0:46.28 [11]	0:34.66 [12]	0:22.89 [12]	0:11.61 [10]	2.44L	0:34.66	+2
		Georgina Cartwright		400m	Overall	(0:07.93)	(0:11.64)	(0:11.62)	(0:11.77)	(0:11.28)	(0:11.61)			
5	15	SNUGGLE BANG YAHOO	15	65.5	0:07.57	1:06.14 [5]	0:58.57 [5]	0:47.13 [6]	0:35.67 [7]	0:23.84 [7]	0:12.15 [7]	4.14L	0:35.67	+0
		Brooke Johnson		1000m	Overall	(0:07.57)	(0:11.44)	(0:11.46)	(0:11.83)	(0:11.69)	(0:12.15)			
6	9	GOGGLEBOX	9	66.2	0:07.91	1:06.15 [6]	0:58.24 [10]	0:47.12 [7]	0:35.84 [6]	0:23.95 [6]	0:12.16 [8]	4.19L	0:35.84	-4
		Tasha Chambers		1000m	Overall	(0:07.91)	(0:11.12)	(0:11.28)	(0:11.89)	(0:11.79)	(0:12.16)			
7	8	EYES ARE LION	8	Data was no	t able to be	-(,	-:	-(,	-(,	-:	-:	4.87L	-:	
		Corey Bayliss		tracked for	this horse									
8	1	BARRY'S GALAH	1	66.2	0:07.51	1:06.37 [8]	0:58.86 [4]	0:47.75 [3]	0:36.51 [3]	0:24.67 [3]	0:12.69 [4]	5.48L	0:36.51	+0
		Chris McIver		1000m	Overall	(0:07.51)	(0:11.11)	(0:11.24)	(0:11.84)	(0:11.98)	(0:12.69)			
9	7	RUBY LAGO	7	66.4	0:07.51	1:06.41 [9]	0:58.90 [3]	0:47.75 [4]	0:36.50 [4]	0:24.52 [4]	0:12.53 [6]	5.71L	0:36.50	-7
		Colin Lennon		1000m	Overall	(0:07.51)	(0:11.15)	(0:11.25)	(0:11.98)	(0:11.99)	(0:12.53)			
10	11	MY LITTLE VIKING	11	65.2	0:07.86	1:06.55 [10]	0:58.69 [9]	0:47.18 [9]	0:35.59 [10]	0:23.62 [11]	0:12.05 [11]	6.54L	0:35.59	-1
		Adrian Layt		1000m	Overall	(0:07.86)	(0:11.51)	(0:11.59)	(0:11.97)	(0:11.57)	(0:12.05)			

Scratched: Fairybower Flyer (#18), Grovers Prediction (#10), Lord Vader (#16), Tour De Field (#3), Tsunami Force (#17)

Report Created: Mon 11 March 2024 13:52 GMT+1 (Note: Timing is based on position data)

- [] Ranking at each section and finish
- -:--.- No data available at this section
- NA No data available

- SCN Saddle cloth number DNF Did not finish
- **DNT** Did not track



Page 1/15



Race 2: BECOME A MEMBER MTC Maiden Handicap - 1100m

11 March 2024 - 12:27



Track Rating: Soft 7, Weather: Overcast, Rail Position: True

Sectio Field		5				Overall 1:05.44 (0:07.49)	1000m 0:57.95 (0:11.03)	800m 0:46.92 (0:11.16)	600m 0:35.76 (0:11.78)	400m 0:23.98 (0:11.77)	200m 0:12.21 (0:12.21)		Last 600m 0:00.00	
Rank	TAB	B Horse/Jockey	Barrier	Top Speed [km/h]	Fastest Section							Margin		Distance Travelled [m]
11	5	SALEM	5	67.3	0:07.58	1:06.61 [11]	0:59.03 [6]	0:48.09 [1]	0:36.93 [1]	0:25.14 [2]	0:13.15 [2]	6.88L	0:36.93	-3
		Warwick Satherley		1000m	Overall	(0:07.58)	(0:10.94)	(0:11.16)	(0:11.79)	(0:11.99)	(0:13.15)			
12	2	SMOKIN' RUBI	2	64.8	0:07.66	1:06.63 [12]	0:58.97 [7]	0:47.47 [8]	0:35.88 [8]	0:24.03 [10]	0:12.02 [12]	7.01L	0:35.88	+0
		Gabrielle Semmens		1000m	Overall	(0:07.66)	(0:11.50)	(0:11.59)	(0:11.85)	(0:12.01)	(0:12.02)			
13	14	FRESH START	14	66.3	0:08.13	1:06.71 [13]	0:58.58 [12]	0:47.18 [10]	0:35.90 [9]	0:24.27 [9]	0:12.54 [9]	7.5L	0:35.90	-7
		Nicole Seymour		1000m	Overall	(0:08.13)	(0:11.40)	(0:11.28)	(0:11.63)	(0:11.73)	(0:12.54)			

Scratched: Fairybower Flyer (#18), Grovers Prediction (#10), Lord Vader (#16), Tour De Field (#3), Tsunami Force (#17)

Report Created: Mon 11 March 2024 13:52 GMT+1 (Note: Timing is based on position data)

[] Ranking at each section and finish

-:--- No data available at this section

NA No data available

SCNSaddle cloth numberDNFDid not finish

DNT Did not track



Page 2/15

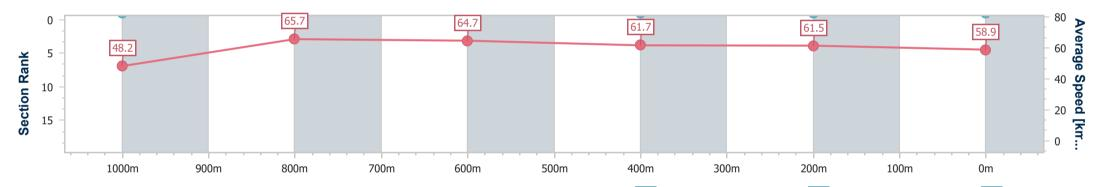
Horse/Jockey Name	Divine Sienna
Final Rank	1
Fastest Section Time (Section)	0:07.49 (Overall)
Top Speed [km/h] (Section)	67.1 (1000m)
Race State	Finished

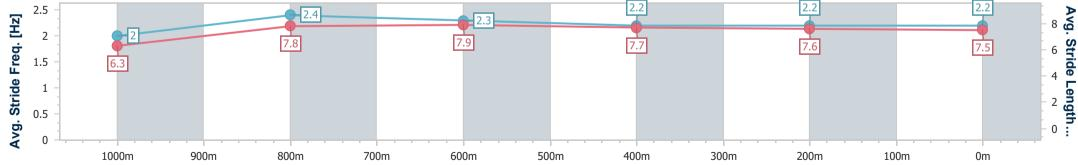




11 March 2024 - 12:27 Track Rating: Soft 7, Weather: Overcast, Rail Position: True

Section	Overall	1000m	800m	600m	400m	200m				
Section Times	1:05.44 [1] (0:07.49)	0:57.95 [2] (0:11.05)	0:46.90 [2] (0:11.19)	0:35.71 [2] (0:11.73)	0:23.98 [1] (0:11.77)	0:12.21 [1] (0:12.21)				
Average Speed [km/h]	48.2	65.7	64.7	61.7	61.5	58.9				
Top Speed [km/h]	62.0	67.1	66.4	63.1	62.1	61.2				
Avg. Dist. to Rail [m]	6.1	2.9	1.7	1.1	1.9	2.7				
Avg. Stride Freq. [Hz]	2.0	2.4	2.3	2.2	2.2	2.2				
Avg. Stride Length [m]	6.3	7.8	7.9	7.7	7.6	7.5				





Report Created: Mon 11 March 2024 13:52 GMT+10

[] Ranking at each section and finish

-:--- No data available at this section

NA No data available



Page 3/15

Horse/Jockey Name	Only One Look	
Final Rank	2	0
Fastest Section Time (Section)	0:07.67 (Overall)	U
Top Speed [km/h] (Section)	65.8 (1000m)	
Race State	Finished	

Race 2: BECOME A MEMBER MTC Maiden Handicap - 1100m



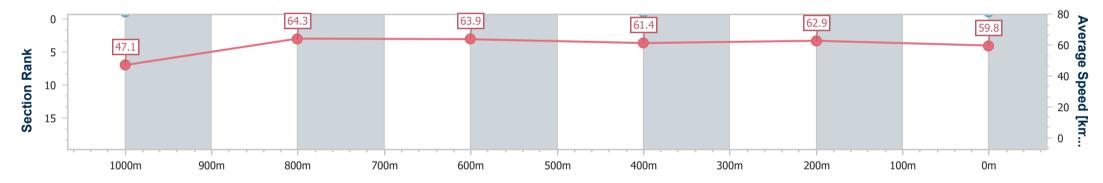
Page 4/15

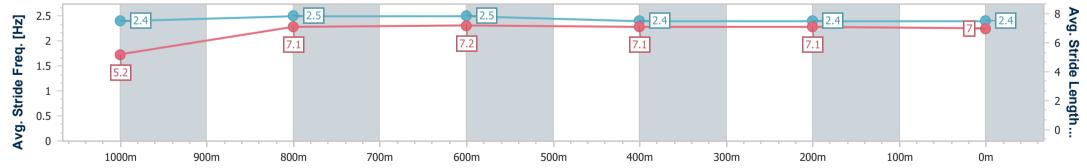
TRIPLESDATA

11 March 2024 - 12:27 Track Rating: Soft 7, Weather: Overcast, Rail Position: True

data processed by

Section	Overall	1000m	800m	600m	400m	200m				
Section Times	1:05.51 [2] (0:07.67)	0:57.84 [8] (0:11.18)	0:46.66 [5] (0:11.26)	0:35.40 [5] (0:11.82)	0:23.58 [5] (0:11.56)	0:12.02 [3] (0:12.02)				
Average Speed [km/h]	47.1	64.3	63.9	61.4	62.9	59.8				
Top Speed [km/h]	61.4	65.8	65.1	64.1	65.6	63.4				
Avg. Dist. to Rail [m]	2.3	0.5	0.5	1.3	3.7	5.4				
Avg. Stride Freq. [Hz]	2.4	2.5	2.5	2.4	2.4	2.4				
Avg. Stride Length [m]	5.2	7.1	7.2	7.1	7.1	7.0				





Report Created: Mon 11 March 2024 13:52 GMT+10

[] Ranking at each section and finish

-:--- No data available at this section

NA No data available

<u> </u>

Horse/Jockey Name	Kaisa
Final Rank	3
Fastest Section Time (Section)	0:08.55 (Overall)
Top Speed [km/h] (Section)	67.1 (1000m)
Race State	Finished

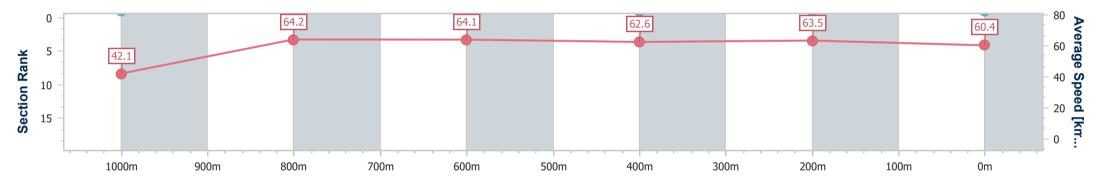
Race 2: BECOME A MEMBER MTC Maiden Handicap - 1100m

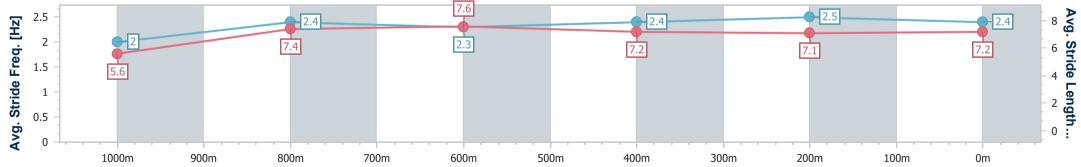


11 March 2024 - 12:27 Track Rating: Soft 7, Weather: Overcast, Rail Position: True

Section	Overall	1000m	800m	600m	400m	200m			
Section Times	1:05.80 [3] (0:08.55)	0:57.25 [13] (0:11.25)	0:46.00 [12] (0:11.24)	0:34.76 [11] (0:11.39)	0:23.37 [8] (0:11.43)	0:11.94 [5] (0:11.94)			
Average Speed [km/h]	42.1	64.2	64.1	62.6	63.5	60.4			
Top Speed [km/h]	59.9	67.1	66.6	63.5	64.3	64.0			
Avg. Dist. to Rail [m]	8.2	1.2	0.3	0.9	4.0	5.1			
Avg. Stride Freq. [Hz]	2.0	2.4	2.3	2.4	2.5	2.4			
Avg. Stride Length [m]	5.6	7.4	7.6	7.2	7.1	7.2			

RACING





Report Created: Mon 11 March 2024 13:52 GMT+10

[] Ranking at each section and finish

-:--- No data available at this section

NA No data available



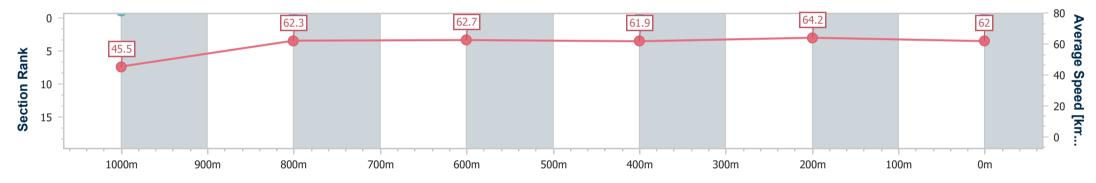
Page 5/15

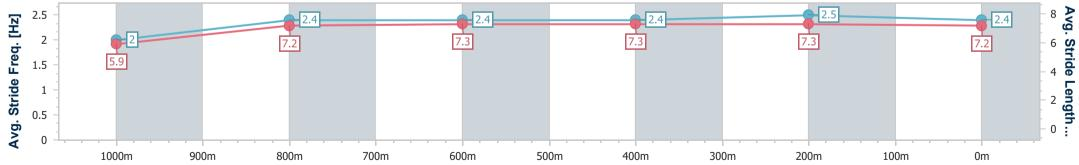
Horse/Jockey Name	Naheightkay	
Final Rank	4	0
Fastest Section Time (Section)	0:07.93 (Overall)	
Top Speed [km/h] (Section)	65.5 (400m)	
Race State	Finished	



11 March 2024 - 12:27 Track Rating: Soft 7, Weather: Overcast, Rail Position: True

Section	Overall	1000m	800m	600m	400m	200m				
Section Times	1:05.85 [4] (0:07.93)	0:57.92 [11] (0:11.64)	0:46.28 [11] (0:11.62)	0:34.66 [12] (0:11.77)	0:22.89 [12] (0:11.28)	0:11.61 [10] (0:11.61)				
Average Speed [km/h]	45.5	62.3	62.7	61.9	64.2	62.0				
Top Speed [km/h]	58.2	64.7	65.0	63.2	65.5	64.6				
Avg. Dist. to Rail [m]	10.5	2.2	2.7	1.8	3.2	7.4				
Avg. Stride Freq. [Hz]	2.0	2.4	2.4	2.4	2.5	2.4				
Avg. Stride Length [m]	5.9	7.2	7.3	7.3	7.3	7.2				





Report Created: Mon 11 March 2024 13:52 GMT+10

[] Ranking at each section and finish

-:--- No data available at this section

NA No data available



Page 6/15

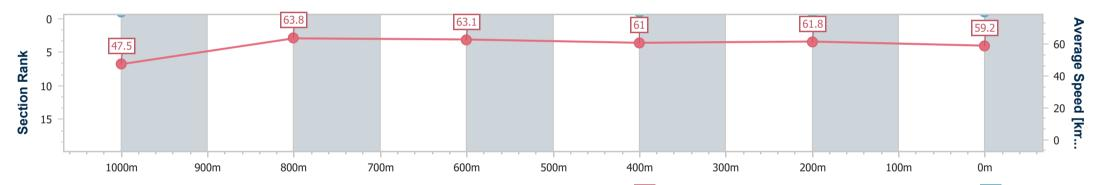
Horse/Jockey Name	Snuggle Bang Yahoo	
Final Rank	5	0
Fastest Section Time (Section)	0:07.57 (Overall)	
Top Speed [km/h] (Section)	65.5 (1000m)	
Race State	Finished	

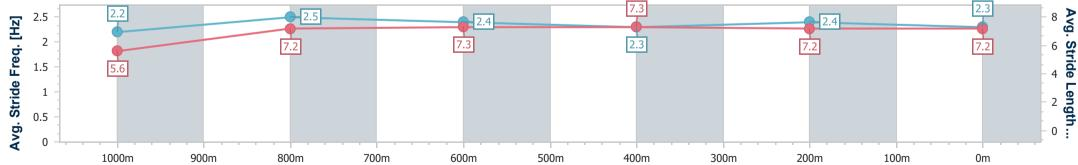




11 March 2024 - 12:27 Track Rating: Soft 7, Weather: Overcast, Rail Position: True

Section	Overall	1000m	800m	600m	400m	200m				
Section Times	1:06.14 [5] (0:07.57)	0:58.57 [5] (0:11.44)	0:47.13 [6] (0:11.46)	0:35.67 [7] (0:11.83)	0:23.84 [7] (0:11.69)	0:12.15 [7] (0:12.15)				
Average Speed [km/h]	47.5	63.8	63.1	61.0	61.8	59.2				
Top Speed [km/h]	60.2	65.5	64.6	63.1	63.2	61.9				
Avg. Dist. to Rail [m]	9.2	4.7	1.1	0.6	2.9	5.8				
Avg. Stride Freq. [Hz]	2.2	2.5	2.4	2.3	2.4	2.3				
Avg. Stride Length [m]	5.6	7.2	7.3	7.3	7.2	7.2				





Report Created: Mon 11 March 2024 13:52 GMT+10

[] Ranking at each section and finish

-:--- No data available at this section

NA No data available



Page 7/15

Horse/Jockey Name	Gogglebox
Final Rank	6
Fastest Section Time (Section)	0:07.91 (Overall)
Top Speed [km/h] (Section)	66.2 (1000m)
Race State	Finished

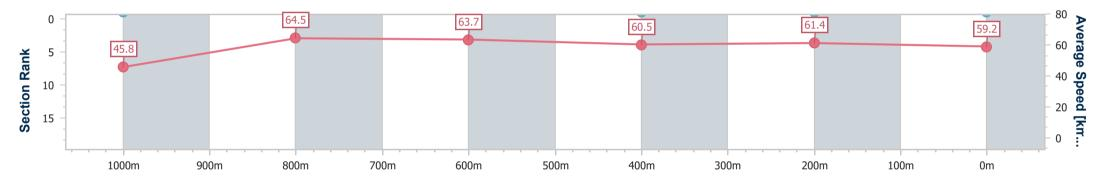


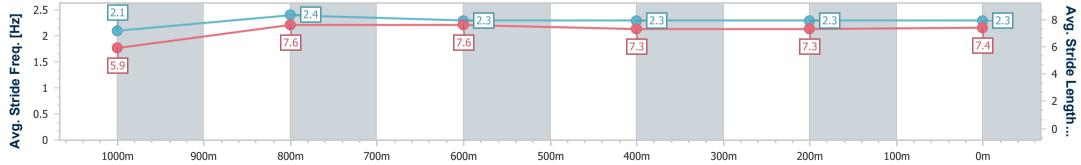


11 March 2024 - 12:27 Track Rating: Soft 7, Weather: Overcast, Rail Position: True

Section	Overall	1000m	800m	600m	400m	200m				
Section Times	1:06.15 [6] (0:07.91)	0:58.24 [10] (0:11.12)	0:47.12 [7] (0:11.28)	0:35.84 [6] (0:11.89)	0:23.95 [6] (0:11.79)	0:12.16 [8] (0:12.16)				
Average Speed [km/h]	45.8	64.5	63.7	60.5	61.4	59.2				
Top Speed [km/h]	61.8	66.2	65.6	62.4	62.7	62.0				
Avg. Dist. to Rail [m]	4.4	0.4	0.4	0.8	3.1	4.0				
Avg. Stride Freq. [Hz]	2.1	2.4	2.3	2.3	2.3	2.3				
Avg. Stride Length [m]	5.9	7.6	7.6	7.3	7.3	7.4				

RACING





Report Created: Mon 11 March 2024 13:52 GMT+10

[] Ranking at each section and finish

-:--- No data available at this section

NA No data available



Page 8/15

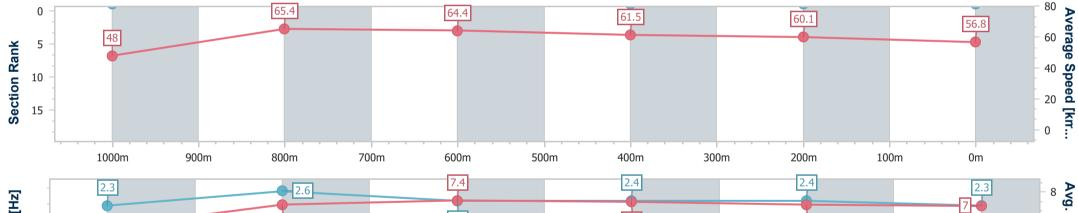
	Horse/Jockey Name	Barry's Galah						
	Final Rank	8						
	Fastest Section Time (Section)	0:07.51 (Overall)						
	Top Speed [km/h] (Section)	66.2 (1000m)						
	Race State	Finished						

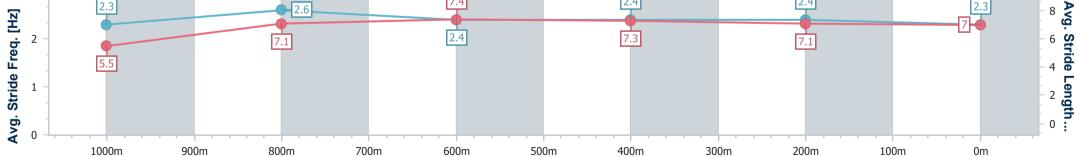
Race 2: BECOME A MEMBER MTC Maiden Handicap - 1100m



11 March 2024 - 12:27 Track Rating: Soft 7, Weather: Overcast, Rail Position: True

Section	Overall	1000m	800m	600m	400m	200m			
Section Times	1:06.37 [8] (0:07.51)	0:58.86 [4] (0:11.11)	0:47.75 [3] (0:11.24)	0:36.51 [3] (0:11.84)	0:24.67 [3] (0:11.98)	0:12.69 [4] (0:12.69)			
Average Speed [km/h]	48.0	65.4	64.4	61.5	60.1	56.8			
Top Speed [km/h]	62.9	66.2	65.7	62.0	60.9	59.5			
Avg. Dist. to Rail [m]	7.5	2.8	1.5	1.3	1.6	3.4			
Avg. Stride Freq. [Hz]	2.3	2.6	2.4	2.4	2.4	2.3			
Avg. Stride Length [m]	5.5	7.1	7.4	7.3	7.1	7.0			





Report Created: Mon 11 March 2024 13:52 GMT+10

[] Ranking at each section and finish

-:--- No data available at this section

NA No data available



Page 9/15

	Horse/Jockey Name
	Final Rank
	Fastest Section Time (
	Top Speed [km/h] (Sec
	Race State

orse/Jockey Name	Ruby Lago
nal Rank	9
stest Section Time (Section)	0:07.51 (Overall)
p Speed [km/h] (Section)	66.4 (1000m)
ice State	Finished

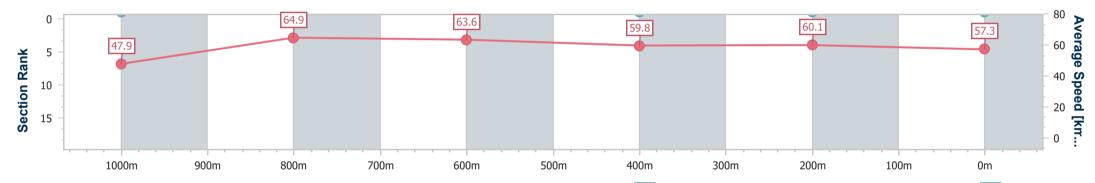
Race 2: BECOME A MEMBER MTC Maiden Handicap - 1100m

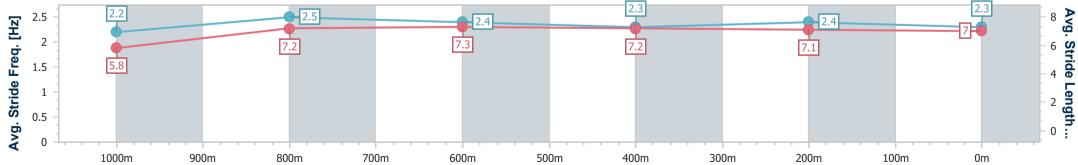


11 March 2024 - 12:27 Track Rating: Soft 7, Weather: Overcast, Rail Position: True

Section	Overall	1000m	800m	600m	400m	200m			
Section Times	1:06.41 [9] (0:07.51)	0:58.90 [3] (0:11.15)	0:47.75 [4] (0:11.25)	0:36.50 [4] (0:11.98)	0:24.52 [4] (0:11.99)	0:12.53 [6] (0:12.53)			
Average Speed [km/h]	47.9	64.9	63.6	59.8	60.1	57.3			
Top Speed [km/h]	61.2	66.4	65.3	60.9	61.4	60.5			
Avg. Dist. to Rail [m]	1.6	1.0	0.8	0.7	0.9	1.4			
Avg. Stride Freq. [Hz]	2.2	2.5	2.4	2.3	2.4	2.3			
Avg. Stride Length [m]	5.8	7.2	7.3	7.2	7.1	7.0			

RACING





Report Created: Mon 11 March 2024 13:52 GMT+10

[] Ranking at each section and finish

-:--- No data available at this section

NA No data available



Page 10/15

Horse/Jockey Name	My Little Viking		
Final Rank	10		Ν
Fastest Section Time (Section)	0:07.86 (Overall)	Race 2: BECC)ME
Top Speed [km/h] (Section)	65.2 (1000m)	RACING GUEENSLAND	
Race State	Finished	Track Rating	g: S

Race 2: BECOME A MEMBER MTC Maiden Handicap - 1100m 11 March 2024 - 12:27



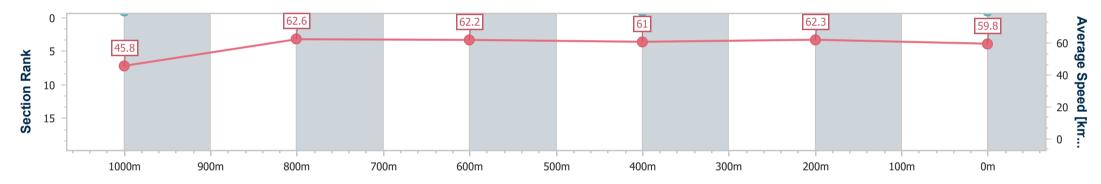
Page 11/15

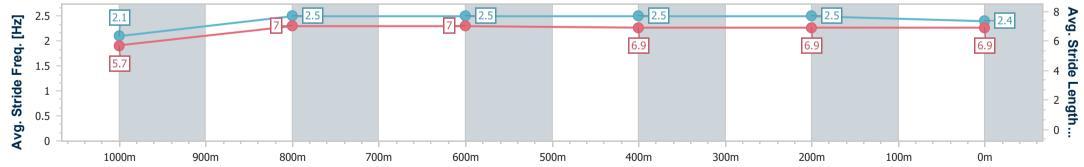
TRIPLESDATA

Track Rating: Soft 7, Weather: Overcast, Rail Position: True

data processed by

Section	Overall	1000m	800m	600m	400m	200m				
Section Times	1:06.55 [10] (0:07.86)	0:58.69 [9] (0:11.51)	0:47.18 [9] (0:11.59)	0:35.59 [10] (0:11.97)	0:23.62 [11] (0:11.57)	0:12.05 [11] (0:12.05)				
Average Speed [km/h]	45.8	62.6	62.2	61.0	62.3	59.8				
Top Speed [km/h]	58.6	65.2	64.6	61.7	63.2	62.2				
Avg. Dist. to Rail [m]	6.3	1.0	0.5	1.6	2.6	5.3				
Avg. Stride Freq. [Hz]	2.1	2.5	2.5	2.5	2.5	2.4				
Avg. Stride Length [m]	5.7	7.0	7.0	6.9	6.9	6.9				





Report Created: Mon 11 March 2024 13:52 GMT+10

[] Ranking at each section and finish

-:--- No data available at this section

NA No data available

Horse/Jockey Name	Salem
Final Rank	11
Fastest Section Time (Section)	0:07.58 (Overall)
Top Speed [km/h] (Section)	67.3 (1000m)
Race State	Finished



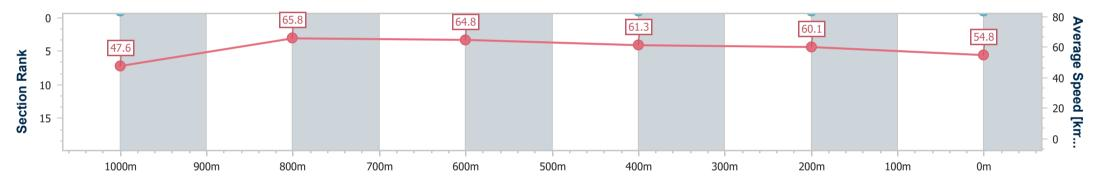
Race 2: BECOME A MEMBER MTC Maiden Handicap - 1100m

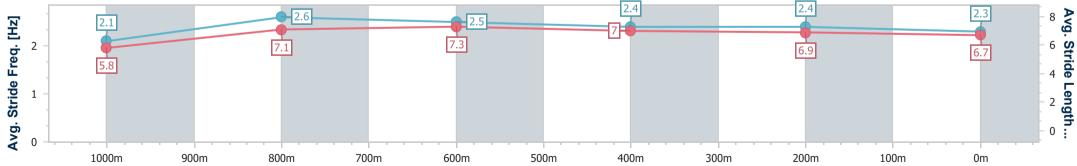


11 March 2024 - 12:27 Track Rating: Soft 7, Weather: Overcast, Rail Position: True

Section	Overall	1000m	800m	600m	400m	200m				
Section Times	1:06.61 [11] (0:07.58)	0:59.03 [6] (0:10.94)	0:48.09 [1] (0:11.16)	0:36.93 [1] (0:11.79)	0:25.14 [2] (0:11.99)	0:13.15 [2] (0:13.15)				
Average Speed [km/h]	47.6	65.8	64.8	61.3	60.1	54.8				
Top Speed [km/h]	62.6	67.3	66.0	63.3	62.3	58.3				
Avg. Dist. to Rail [m]	1.1	1.0	0.5	0.9	1.3	2.0				
Avg. Stride Freq. [Hz]	2.1	2.6	2.5	2.4	2.4	2.3				
Avg. Stride Length [m]	5.8	7.1	7.3	7.0	6.9	6.7				

RACING





Report Created: Mon 11 March 2024 13:52 GMT+10

[] Ranking at each section and finish

No data available at this section -0----

No data available NA



Page 12/15

		Horse/Jockey Name	Smokin' Rubi
	Final Rank	12	
		Fastest Section Time (Section)	0:07.66 (Overall)
- 1		Top Speed [km/h] (Section)	64.8 (1000m)
		Race State	Finished

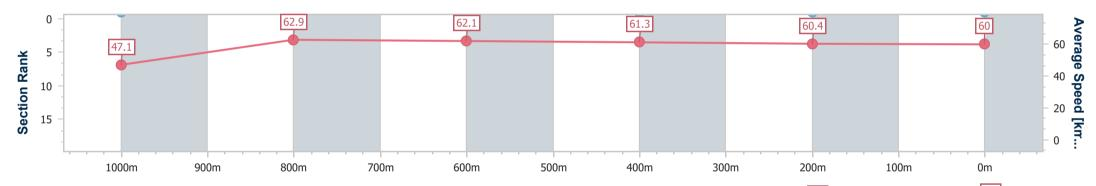


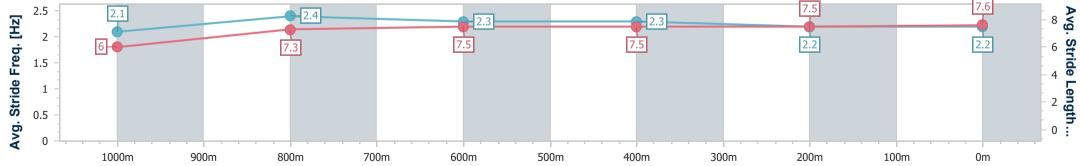


11 March 2024 - 12:27 Track Rating: Soft 7, Weather: Overcast, Rail Position: True

Section	Overall	1000m	800m	600m	400m	200m				
Section Times	1:06.63 [12] (0:07.66)	0:58.97 [7] (0:11.50)	0:47.47 [8] (0:11.59)	0:35.88 [8] (0:11.85)	0:24.03 [10] (0:12.01)	0:12.02 [12] (0:12.02)				
Average Speed [km/h]	47.1	62.9	62.1	61.3	60.4	60.0				
Top Speed [km/h]	60.0	64.8	63.6	61.5	61.6	61.3				
Avg. Dist. to Rail [m]	4.3	2.2	0.6	1.0	5.4	8.8				
Avg. Stride Freq. [Hz]	2.1	2.4	2.3	2.3	2.2	2.2				
Avg. Stride Length [m]	6.0	7.3	7.5	7.5	7.5	7.6				

RACING





Report Created: Mon 11 March 2024 13:52 GMT+10

[] Ranking at each section and finish

-:--- No data available at this section

NA No data available



Page 13/15

Но
Fin
Fas
То
Ra

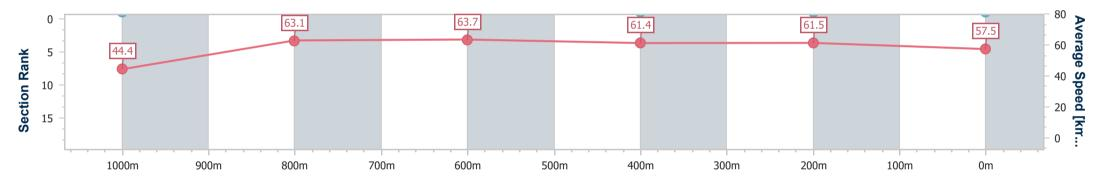
Horse/Jockey Name	Fresh Start
Final Rank	13
Fastest Section Time (Section)	0:08.13 (Overall)
Top Speed [km/h] (Section)	66.3 (1000m)
Race State	Finished

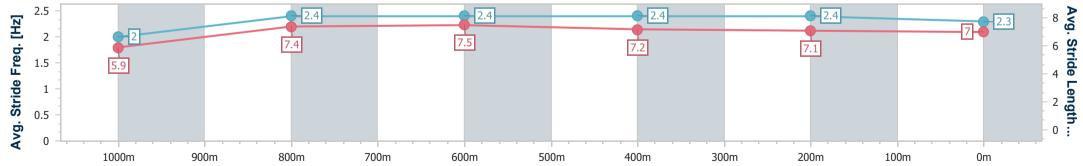




11 March 2024 - 12:27 Track Rating: Soft 7, Weather: Overcast, Rail Position: True

Section	Overall	1000m	800m	600m	400m	200m				
Section Times	1:06.71 [13] (0:08.13)	0:58.58 [12] (0:11.40)	0:47.18 [10] (0:11.28)	0:35.90 [9] (0:11.63)	0:24.27 [9] (0:11.73)	0:12.54 [9] (0:12.54)				
Average Speed [km/h]	44.4	63.1	63.7	61.4	61.5	57.5				
Top Speed [km/h]	58.5	66.3	66.0	63.3	62.4	61.1				
Avg. Dist. to Rail [m]	1.1	0.3	0.3	0.7	1.3	2.5				
Avg. Stride Freq. [Hz]	2.0	2.4	2.4	2.4	2.4	2.3				
Avg. Stride Length [m]	5.9	7.4	7.5	7.2	7.1	7.0				





Report Created: Mon 11 March 2024 13:52 GMT+10

[] Ranking at each section and finish

-:--- No data available at this section

NA No data available



Page 14/15

	Horse/Jockey Name Final Rank Fastest Section Time (Section) Top Speed [km/h] (Section) Race State		Eyes Are L 7 -:, DidNotTrac				RACING	ECOME A MEN 11 N	larch 2024 - 12:	iden Handicap	MACKAY TURF CLUB Ooralea Racecourse	3	
Section		Overall	1000m	800m	600m	400m	200m						

-0----

--,-

--.-

 $\sigma_{\rm e} \sigma_{\rm e}$

--.-

--,-

[] Ranking at each section and finish

-:--- No data available at this section

NA No data available

Section Times

Average Speed [km/h]

Top Speed [km/h]

Avg. Dist. to Rail [m]

Avg. Stride Freq. [Hz]

Avg. Stride Length [m]

--.-

--.-

 $\sigma_{\rm eff}$

--.-

--.-

-0----

--.-

--.-

 $\sigma_{\rm eff}$

--.-

--.-

--.-

--.-

 $\sigma_{\rm eff}$

--.-

--,-

--.-

--.-

-,-

--.-

--.-

--.-

--.-

-.-

--.-

 $\{ m_{i}, m_{i} \}$



Page 15/15



Race 3: LADBROKE IT! Class 6 Plate - 1560m

11 March 2024 - 13:04



Track Rating: Soft 6, Weather: Overcast, Rail Position: True

Section Field		3				Overall 1:35.04 (0:11.07)	1400m 1:23.97 (0:11.68)	1200m 1:12.29 (0:12.36)	1000m 0:59.93 (0:12.25)	800m 0:47.68 (0:11.85)	600m 0:35.83 (0:11.90)	400m 0:23.93 (0:11.66)	Last 600m 0:35.83	
Rank	TAE	B Horse/Jockey	Barrier	Top Speed [km/h]	Fastest Section									Distance Travelled [m]
1	1	BOLD PEDRO	1	64.1	0:11.32	1:35.04 [1]	1:23.72 [2]	1:11.91 [3]	0:59.49 [3]	0:47.27 [3]	0:35.51 [3]	0:23.65 [3]	0:35.51	
		Ryan Wiggins		Overall	Overall	(0:11.32)	(0:11.81)	(0:12.42)	(0:12.22)	(0:11.76)	(0:11.86)	(0:11.63)		
2	7	POET'S DAY	7	63.5	0:11.07	1:35.13 [2]	1:24.06 [1]	1:12.38 [1]	1:00.02 [1]	0:47.77 [1]	0:35.92 [1]	0:24.02 [1]	0:35.92	+0
		Chris Whiteley		1400m	Overall	(0:11.07)	(0:11.68)	(0:12.36)	(0:12.25)	(0:11.85)	(0:11.90)	(0:11.66)		
3	4	FRESH PRINCE	4	63.8	0:11.37	1:35.76 [3]	1:24.39 [3]	1:12.81 [2]	1:00.50 [2]	0:48.31 [2]	0:36.52 [2]	0:24.59 [2]	0:36.52	+0
		Scott Sheargold		1400m	Overall	(0:11.37)	(0:11.58)	(0:12.31)	(0:12.19)	(0:11.79)	(0:11.93)	(0:11.99)		
4	3	DIASONIC	3	63.4	0:11.67	1:35.91 [4]	1:24.19 [6]	1:12.19 [7]	0:59.59 [7]	0:47.56 [7]	0:35.89 [6]	0:24.20 [5]	0:35.89	+1
		Adam Sewell		600m	800m	(0:11.72)	(0:12.00)	(0:12.60)	(0:12.03)	(0:11.67)	(0:11.69)	(0:11.75)		
5	9	SOFTEN IT UP	9	63.2	0:11.55	1:36.12 [5]	1:24.57 [5]	1:12.79 [5]	1:00.25 [5]	0:48.08 [5]	0:36.37 [5]	0:24.52 [4]	0:36.37	+3
		Adrian Layt		600m	Overall	(0:11.55)	(0:11.78)	(0:12.54)	(0:12.17)	(0:11.71)	(0:11.85)	(0:11.91)		
6	5	NIGHT GUY	5	63.6	0:11.74	1:36.22 [6]	1:24.47 [7]	1:12.70 [6]	1:00.29 [6]	0:48.05 [6]	0:36.16 [7]	0:24.08 [7]	0:36.16	+0
		Gabrielle Semmens		1400m	400m	(0:11.75)	(0:11.77)	(0:12.41)	(0:12.24)	(0:11.89)	(0:12.08)	(0:11.74)		
7	2	DEEL WITH ME	2	63.5	0:11.51	1:36.37 [7]	1:24.86 [4]	1:13.09 [4]	1:00.69 [4]	0:48.43 [4]	0:36.65 [4]	0:24.60 [6]	0:36.65	-4
		Georgina Cartwright		1400m	Overall	(0:11.51)	(0:11.77)	(0:12.40)	(0:12.26)	(0:11.78)	(0:12.05)	(0:11.92)		
8	8	SHADOW PROJECT	8	63.6	0:11.65	1:36.49 [8]	1:24.73 [8]	1:12.57 [8]	0:59.97 [8]	0:47.78 [8]	0:35.89 [8]	0:24.05 [8]	0:35.89	-1
		Warwick Satherley		400m	400m	(0:11.76)	(0:12.16)	(0:12.60)	(0:12.19)	(0:11.89)	(0:11.84)	(0:11.65)		

Scratched: Lenny Rocket (#6)

Report Created: Mon 11 March 2024 13:58 GMT+1 (Note: Timing is based on position data)

- [] Ranking at each section and finish
- -:--- No data available at this section

NA No data available

SCN Saddle cloth number DNF Did not finish

NT Did not finis

DNT Did not track



Page 1/10



Race 3: LADBROKE IT! Class 6 Plate - 1560m

11 March 2024 - 13:04



Track Rating: Soft 6, Weather: Overcast, Rail Position: True

Section Field		5				200m 0:12.27 (0:12.27)			Last 600m 0:35.83	
Rank	TAE	B Horse/Jockey	Barrier	Top Speed [km/h]	Fastest Section		Margin			Distance Travelled [m]
1	1	BOLD PEDRO	1	64.1	0:11.32	0:12.02 [2]	1:35.04		0:35.51	
		Ryan Wiggins		Overall	Overall	(0:12.02)				
2	7	POET'S DAY	7	63.5	0:11.07	0:12.36 [1]	0.52L		0:35.92	+0
		Chris Whiteley		1400m	Overall	(0:12.36)				
3	4	FRESH PRINCE	4	63.8	0:11.37	0:12.60 [3]	4.22L		0:36.52	+0
		Scott Sheargold		1400m	Overall	(0:12.60)				
4	3	DIASONIC	3	63.4	0:11.67	0:12.45 [4]	5.13L		0:35.89	+1
		Adam Sewell		600m	800m	(0:12.45)				
5	9	SOFTEN IT UP	9	63.2	0:11.55	0:12.61 [5]	6.32L		0:36.37	+3
		Adrian Layt		600m	Overall	(0:12.61)				
6	5	NIGHT GUY	5	63.6	0:11.74	0:12.34 [7]	6.91L		0:36.16	+0
		Gabrielle Semmens		1400m	400m	(0:12.34)				
7	2	DEEL WITH ME	2	63.5	0:11.51	0:12.68 [6]	7.81L		0:36.65	-4
		Georgina Cartwright		1400m	Overall	(0:12.68)				
8	8	SHADOW PROJECT	8	63.6	0:11.65	0:12.40 [8]	8.51L		0:35.89	-1
		Warwick Satherley		400m	400m	(0:12.40)				

Scratched: Lenny Rocket (#6)

Report Created: Mon 11 March 2024 13:58 GMT+1 (Note: Timing is based on position data)

- [] Ranking at each section and finish
- No data available at this section -0-----

No data available NA

SCN Saddle cloth number DNF

Did not finish

DNT Did not track



Page 2/10

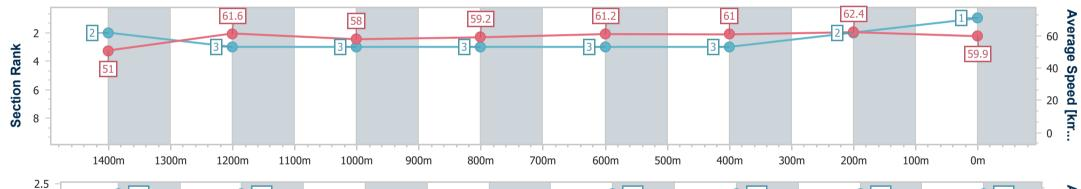
Horse/Jockey Name	Bold Pedro
Final Rank	1
Fastest Section Time (Section)	0:11.32 (Overall)
Top Speed [km/h] (Section)	64.1 (Overall)
Race State	Finished

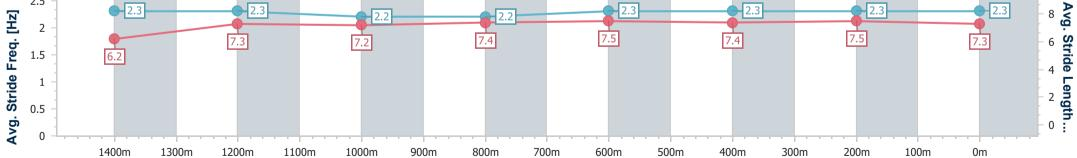
Race 3: LADBROKE IT! Class 6 Plate - 1560m



11 March 2024 - 13:04 Track Rating: Soft 6, Weather: Overcast, Rail Position: True

Section	Overall	1400m	1200m	1000m	800m	600m	400m	200m	
Section Times	1:35.04 [1] (0:11.32)	1:23.72 [2] (0:11.81)	1:11.91 [3] (0:12.42)	0:59.49 [3] (0:12.22)	0:47.27 [3] (0:11.76)	0:35.51 [3] (0:11.86)	0:23.65 [3] (0:11.63)	0:12.02 [2] (0:12.02)	
Average Speed [km/h]	51.0	61.6	58.0	59.2	61.2	61.0	62.4	59.9	
Top Speed [km/h]	64.1	63.9	59.0	60.2	62.7	61.7	63.4	63.5	
Avg. Dist. to Rail [m]	9.6	2.2	1.5	1.0	0.7	0.8	3.9	3.5	
Avg. Stride Freq. [Hz]	2.3	2.3	2.2	2.2	2.3	2.3	2.3	2.3	
Avg. Stride Length [m]	6.2	7.3	7.2	7.4	7.5	7.4	7.5	7.3	





Report Created: Mon 11 March 2024 13:58 GMT+10

[] Ranking at each section and finish

-:--- No data available at this section

NA No data available



Page 3/10

Y	

Horse/Jockey Name	Poet's Day
Final Rank	2
Fastest Section Time (Section)	0:11.07 (Overall)
Top Speed [km/h] (Section)	63.5 (1400m)
Race State	Finished

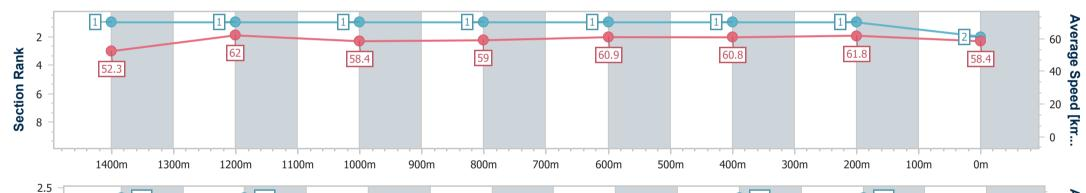
Mackay QLD Professional

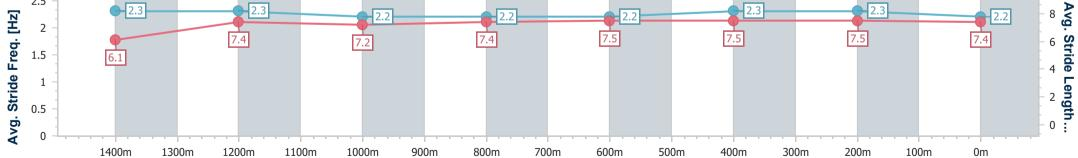
Race 3: LADBROKE IT! Class 6 Plate - 1560m



11 March 2024 - 13:04 Track Rating: Soft 6, Weather: Overcast, Rail Position: True

Section	Overall	1400m	1200m	1000m	800m	600m	400m	200m	
Section Times	1:35.13 [2] (0:11.07)	1:24.06 [1] (0:11.68)	1:12.38 [1] (0:12.36)	1:00.02 [1] (0:12.25)	0:47.77 [1] (0:11.85)	0:35.92 [1] (0:11.90)	0:24.02 [1] (0:11.66)	0:12.36 [1] (0:12.36)	
Average Speed [km/h]	52.3	62.0	58.4	59.0	60.9	60.8	61.8	58.4	
Top Speed [km/h]	62.8	63.5	59.7	60.3	61.8	61.4	63.2	61.3	
Avg. Dist. to Rail [m]	5.1	1.6	1.6	1.2	0.9	0.7	1.8	1.7	
Avg. Stride Freq. [Hz]	2.3	2.3	2.2	2.2	2.2	2.3	2.3	2.2	
Avg. Stride Length [m]	6.1	7.4	7.2	7.4	7.5	7.5	7.5	7.4	





Report Created: Mon 11 March 2024 13:58 GMT+10

[] Ranking at each section and finish

No data available at this section $\{a_i^*\}_{i=1,\dots,n-1}$

No data available NA



Page 4/10

1	

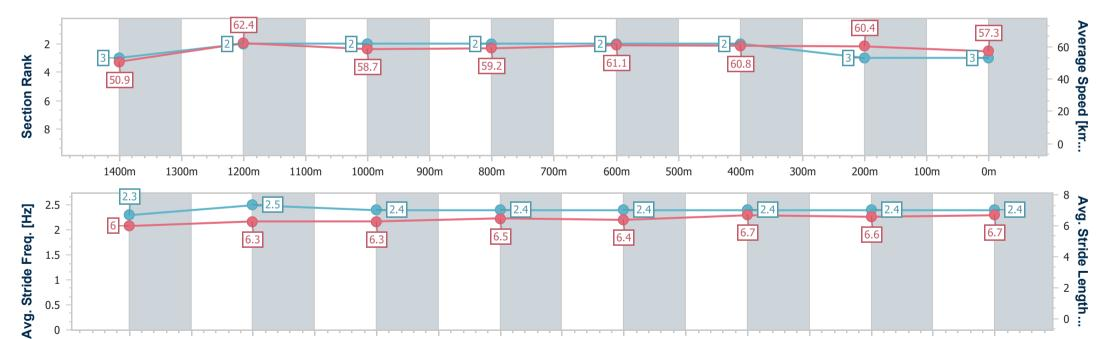
Horse/Jockey Name	Fresh Prince
Final Rank	3
Fastest Section Time (Section)	0:11.37 (Overall)
Top Speed [km/h] (Section)	63.8 (1400m)
Race State	Finished

Race 3: LADBROKE IT! Class 6 Plate - 1560m



11 March 2024 - 13:04 Track Rating: Soft 6, Weather: Overcast, Rail Position: True

Section	Overall	1400m	1200m	1000m	800m	600m	400m	200m	
Section Times	1:35.76 [3] (0:11.37)	1:24.39 [3] (0:11.58)	1:12.81 [2] (0:12.31)	1:00.50 [2] (0:12.19)	0:48.31 [2] (0:11.79)	0:36.52 [2] (0:11.93)	0:24.59 [2] (0:11.99)	0:12.60 [3] (0:12.60)	
Average Speed [km/h]	50.9	62.4	58.7	59.2	61.1	60.8	60.4	57.3	
Top Speed [km/h]	63.7	63.8	60.3	60.2	62.1	62.1	60.8	60.2	
Avg. Dist. to Rail [m]	5.1	1.5	0.9	0.5	0.3	1.4	2.7	2.3	
Avg. Stride Freq. [Hz]	2.3	2.5	2.4	2.4	2.4	2.4	2.4	2.4	
Avg. Stride Length [m]	6.0	6.3	6.3	6.5	6.4	6.7	6.6	6.7	



700m

600m

500m

400m

300m

200m

Report Created: Mon 11 March 2024 13:58 GMT+10

1300m

1200m

1100m

1000m

900m

800m

[] Ranking at each section and finish

No data available at this section $\{a_i^*\}_{i=1,\dots,n-1}$

1400m

No data available NA

0



100m

0m

Page 5/10

Horse/Jockey Name	Diasonic
Final Rank	4
Fastest Section Time (Section)	0:11.67 (800m)
Top Speed [km/h] (Section)	63.4 (600m)
Race State	Finished

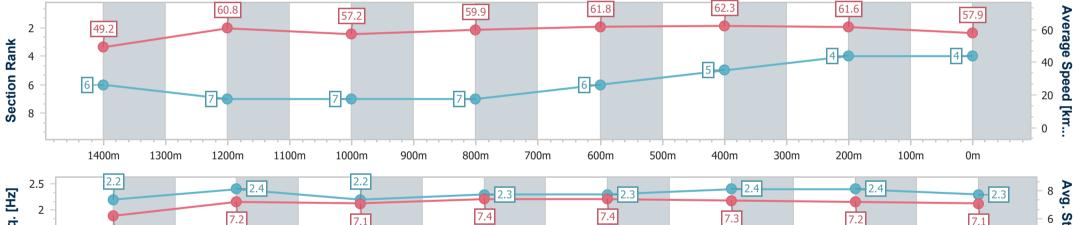
Race 3: LADBROKE IT! Class 6 Plate - 1560m

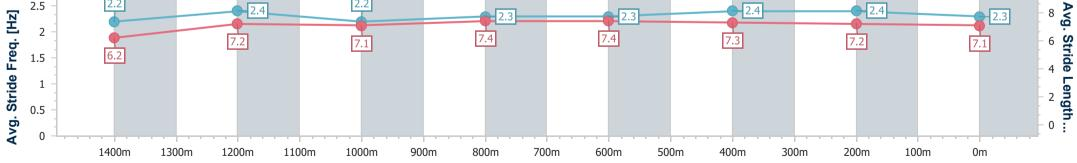


11 March 2024 - 13:04 Track Rating: Soft 6, Weather: Overcast, Rail Position: True

Section	Overall	1400m	1200m	1000m	800m	600m	400m	200m			
Section Times	1:35.91 [4] (0:11.72)	1:24.19 [6] (0:12.00)	1:12.19 [7] (0:12.60)	0:59.59 [7] (0:12.03)	0:47.56 [7] (0:11.67)	0:35.89 [6] (0:11.69)	0:24.20 [5] (0:11.75)	0:12.45 [4] (0:12.45)			
Average Speed [km/h]	49.2	60.8	57.2	59.9	61.8	62.3	61.6	57.9			
Top Speed [km/h]	61.9	62.0	58.8	61.5	62.9	63.4	62.9	60.8			
Avg. Dist. to Rail [m]	6.0	2.3	1.0	0.3	0.3	1.7	3.0	4.0			
Avg. Stride Freq. [Hz]	2.2	2.4	2.2	2.3	2.3	2.4	2.4	2.3			
Avg. Stride Length [m]	6.2	7.2	7.1	7.4	7.4	7.3	7.2	7.1			

RACING





Report Created: Mon 11 March 2024 13:58 GMT+10

[] Ranking at each section and finish

-:--- No data available at this section

NA No data available



Page 6/10

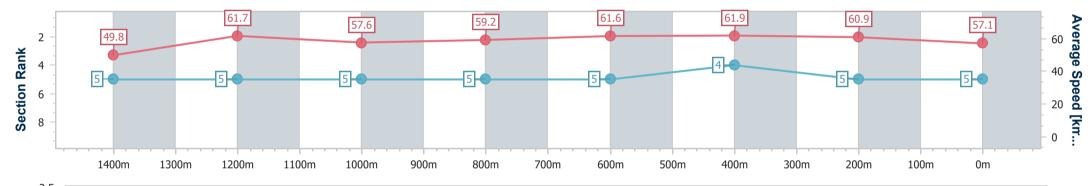
Horse/Jockey Name	Soften It Up
Final Rank	5
Fastest Section Time (Section)	0:11.55 (Overall)
Top Speed [km/h] (Section)	63.2 (600m)
Race State	Finished

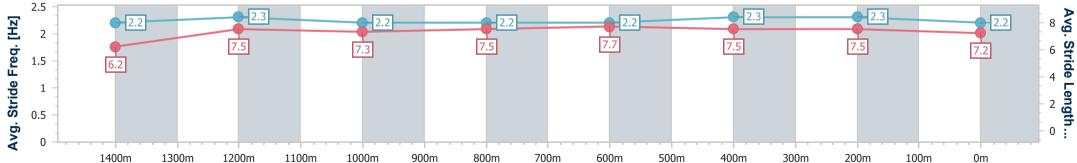
Race 3: LADBROKE IT! Class 6 Plate - 1560m



11 March 2024 - 13:04 Track Rating: Soft 6, Weather: Overcast, Rail Position: True

Section	Overall	1400m	1200m	1000m	800m	600m	400m	200m			
Section Times	1:36.12 [5] (0:11.55)	1:24.57 [5] (0:11.78)	1:12.79 [5] (0:12.54)	1:00.25 [5] (0:12.17)	0:48.08 [5] (0:11.71)	0:36.37 [5] (0:11.85)	0:24.52 [4] (0:11.91)	0:12.61 [5] (0:12.61)			
Average Speed [km/h]	49.8	61.7	57.6	59.2	61.6	61.9	60.9	57.1			
Top Speed [km/h]	62.4	62.7	59.3	60.4	63.0	63.2	61.8	60.6			
Avg. Dist. to Rail [m]	8.7	1.7	1.1	1.0	1.2	2.5	3.9	4.1			
Avg. Stride Freq. [Hz]	2.2	2.3	2.2	2.2	2.2	2.3	2.3	2.2			
Avg. Stride Length [m]	6.2	7.5	7.3	7.5	7.7	7.5	7.5	7.2			





Report Created: Mon 11 March 2024 13:58 GMT+10

[] Ranking at each section and finish

-:--- No data available at this section

NA No data available



Page 7/10

1	
1	

Horse/Jockey Name	Night Guy
Final Rank	6
Fastest Section Time (Section)	0:11.74 (400m)
Top Speed [km/h] (Section)	63.6 (1400m)
Race State	Finished

Mackay QLD Professional

Race 3: LADBROKE IT! Class 6 Plate - 1560m

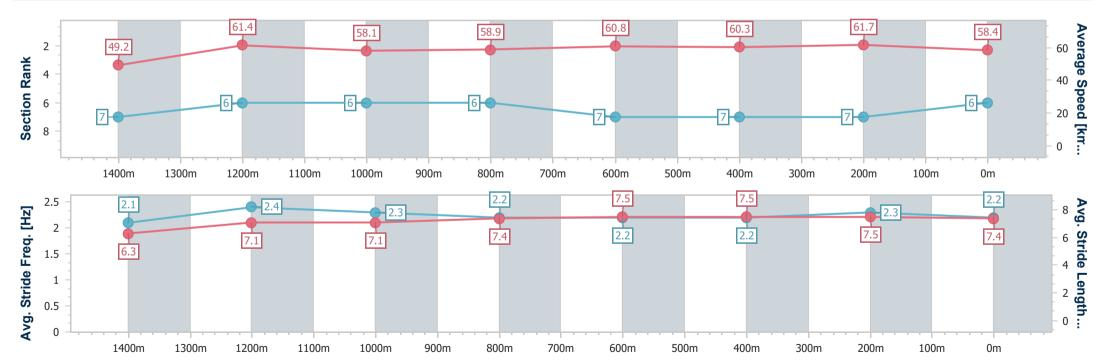


Page 8/10

data processed by

11 March 2024 - 13:04 Track Rating: Soft 6, Weather: Overcast, Rail Position: True

Section	Overall	1400m	1200m	1000m	800m	600m	400m	200m			
Section Times	1:36.22 [6] (0:11.75)	1:24.47 [7] (0:11.77)	1:12.70 [6] (0:12.41)	1:00.29 [6] (0:12.24)	0:48.05 [6] (0:11.89)	0:36.16 [7] (0:12.08)	0:24.08 [7] (0:11.74)	0:12.34 [7] (0:12.34)			
Average Speed [km/h]	49.2	61.4	58.1	58.9	60.8	60.3	61.7	58.4			
Top Speed [km/h]	63.5	63.6	60.0	60.2	61.6	61.5	62.9	61.6			
Avg. Dist. to Rail [m]	4.3	1.3	1.0	0.8	0.8	1.3	4.3	6.3			
Avg. Stride Freq. [Hz]	2.1	2.4	2.3	2.2	2.2	2.2	2.3	2.2			
Avg. Stride Length [m]	6.3	7.1	7.1	7.4	7.5	7.5	7.5	7.4			



Report Created: Mon 11 March 2024 13:58 GMT+10

[] Ranking at each section and finish

No data available at this section $\{a_i^*\}_{i=1,\dots,n-1}$

No data available NA

	Horse/Jockey Name	Deel With Me
	Final Rank	7
	Fastest Section Time (Section)	0:11.51 (Overall)
	Top Speed [km/h] (Section)	63.5 (1400m)
	Race State	Finished

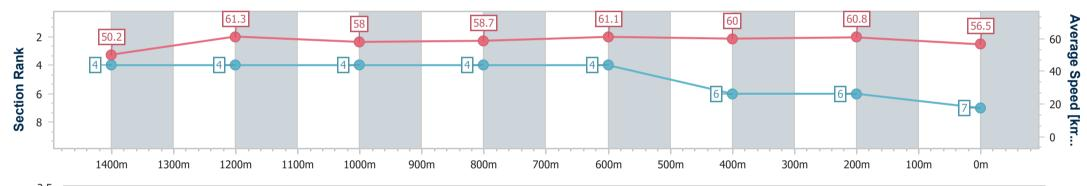
Race 3: LADBROKE IT! Class 6 Plate - 1560m 11 March 2024 - 13:04

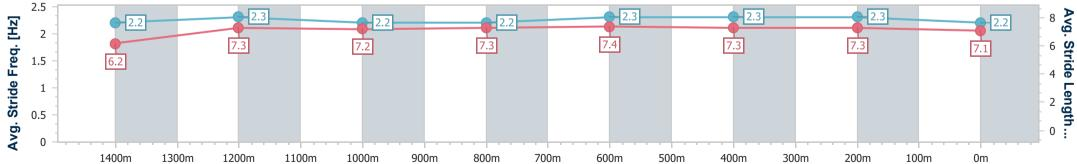


Track Rating: Soft 6, Weather: Overcast, Rail Position: True

Section	Overall	1400m	1200m	1000m	800m	600m	400m	200m			
Section Times	1:36.37 [7] (0:11.51)	1:24.86 [4] (0:11.77)	1:13.09 [4] (0:12.40)	1:00.69 [4] (0:12.26)	0:48.43 [4] (0:11.78)	0:36.65 [4] (0:12.05)	0:24.60 [6] (0:11.92)	0:12.68 [6] (0:12.68)			
Average Speed [km/h]	50.2	61.3	58.0	58.7	61.1	60.0	60.8	56.5			
Top Speed [km/h]	62.5	63.5	59.2	59.7	62.1	61.3	61.7	60.4			
Avg. Dist. to Rail [m]	2.7	0.4	0.3	0.4	0.3	0.9	1.3	0.9			
Avg. Stride Freq. [Hz]	2.2	2.3	2.2	2.2	2.3	2.3	2.3	2.2			
Avg. Stride Length [m]	6.2	7.3	7.2	7.3	7.4	7.3	7.3	7.1			

RACING





Report Created: Mon 11 March 2024 13:58 GMT+10

[] Ranking at each section and finish

-:--- No data available at this section

NA No data available



Page 9/10

	Horse/Jockey Name	Shadow Project				
	Final Rank	8				
	Fastest Section Time (Section)	0:11.65 (400m)				
	Top Speed [km/h] (Section)	63.6 (400m)				
	Race State	Finished				

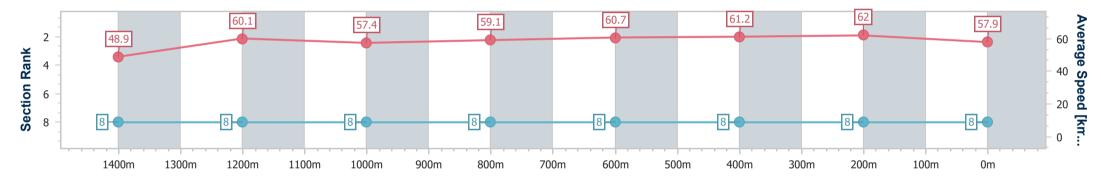
Race 3: LADBROKE IT! Class 6 Plate - 1560m 11 March 2024 - 13:04

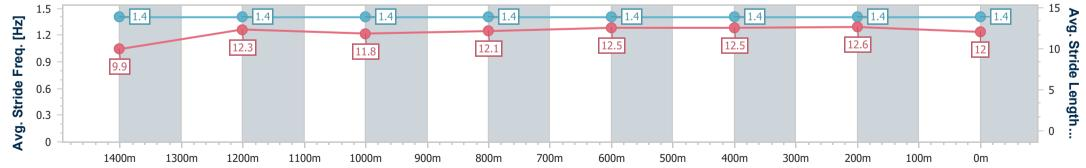


Track Rating: Soft 6, Weather: Overcast, Rail Position: True

Section	Overall	1400m	1200m	1000m	800m	600m	400m	200m			
Section Times	1:36.49 [8] (0:11.76)	1:24.73 [8] (0:12.16)	1:12.57 [8] (0:12.60)	0:59.97 [8] (0:12.19)	0:47.78 [8] (0:11.89)	0:35.89 [8] (0:11.84)	0:24.05 [8] (0:11.65)	0:12.40 [8] (0:12.40)			
Average Speed [km/h]	48.9	60.1	57.4	59.1	60.7	61.2	62.0	57.9			
Top Speed [km/h]	60.4	62.4	58.9	60.3	61.2	62.1	63.6	61.9			
Avg. Dist. to Rail [m]	7.2	3.0	1.3	1.1	0.8	0.7	2.0	4.5			
Avg. Stride Freq. [Hz]	1.4	1.4	1.4	1.4	1.4	1.4	1.4	1.4			
Avg. Stride Length [m]	9.9	12.3	11.8	12.1	12.5	12.5	12.6	12.0			

RACING





Report Created: Mon 11 March 2024 13:58 GMT+10

[] Ranking at each section and finish

-:--- No data available at this section

NA No data available



Page 10/10



Race 4: BOOK EVENT CENTRE FOR FUNCTIONS Class 1 Plate - 1560m

11 March 2024 - 13:39



Track Rating: Soft 6, Weather: Overcast, Rail Position: True

Section Field		S				Overall 1:35.22 (0:10.78)	1400m 1:24.44 (0:11.33)	1200m 1:13.11 (0:11.41)	1000m 1:01.70 (0:11.61)	800m 0:50.09 (0:11.92)	600m 0:38.17 (0:12.27)	400m 0:25.90 (0:12.71)	Last 600m 0:38.17	
Rank	TAI	3 Horse/Jockey	Barrier	Top Speed [km/h]	Fastest Section									Distance Travelled [m]
1	6	I SAY BOOM	6	63.6	0:11.31	1:35.22 [1]	1:23.91 [6]	1:12.40 [8]	1:00.93 [8]	0:49.37 [6]	0:37.41 [6]	0:25.12 [5]	0:37.41	
		Nikki Olzard		1400m	Overall	(0:11.31)	(0:11.51)	(0:11.47)	(0:11.56)	(0:11.96)	(0:12.29)	(0:12.31)		
2	1	BATTLE SOUND	1	66.4	0:10.87	1:35.33 [2]	1:24.46 [2]	1:13.02 [3]	1:01.81 [1]	0:50.20 [1]	0:38.28 [1]	0:26.01 [1]	0:38.28	+3
		Ashley Butler		1200m	Overall	(0:10.87)	(0:11.44)	(0:11.21)	(0:11.61)	(0:11.92)	(0:12.27)	(0:12.71)		
3	9	HARCH ROAD	9	64.8	0:10.97	1:35.36 [3]	1:24.39 [4]	1:13.03 [4]	1:01.50 [4]	0:49.77 [4]	0:37.82 [3]	0:25.51 [3]	0:37.82	+10
		Justin Stanley		1400m	Overall	(0:10.97)	(0:11.36)	(0:11.53)	(0:11.73)	(0:11.95)	(0:12.31)	(0:12.58)		
4	8	SHADOW ECLIPSE	8	64.8	0:11.29	1:35.94 [4]	1:24.15 [10]	1:12.74 [10]	1:01.45 [9]	0:49.76 [10]	0:37.73 [10]	0:25.15 [11]	0:37.73	+10
		Adrian Layt		1400m	1200m	(0:11.79)	(0:11.41)	(0:11.29)	(0:11.69)	(0:12.03)	(0:12.58)	(0:12.41)		
5	11	ALONTRO	11	66.1	0:11.06	1:35.97 [5]	1:24.91 [5]	1:13.60 [5]	1:02.09 [5]	0:50.37 [5]	0:38.35 [4]	0:25.90 [4]	0:38.35	+2
		Gabrielle Semmens		1400m	Overall	(0:11.06)	(0:11.31)	(0:11.51)	(0:11.72)	(0:12.02)	(0:12.45)	(0:12.66)		
6	10	MARSHY	10	65.0	0:11.26	1:36.34 [6]	1:24.40 [11]	1:12.81 [11]	1:01.55 [11]	0:49.82 [11]	0:37.87 [11]	0:25.56 [10]	0:37.87	+2
		Brooke Johnson		1200m	1200m	(0:11.94)	(0:11.59)	(0:11.26)	(0:11.73)	(0:11.95)	(0:12.31)	(0:12.51)		
7	3	DENSITY	3	64.1	0:11.36	1:36.94 [7]	1:25.23 [9]	1:13.81 [9]	1:02.45 [10]	0:50.81 [9]	0:38.83 [9]	0:26.32 [7]	0:38.83	+6
		Adam Sewell		1400m	1200m	(0:11.71)	(0:11.42)	(0:11.36)	(0:11.64)	(0:11.98)	(0:12.51)	(0:12.63)		
8	7	SEISME	7	66.6	0:10.92	1:36.97 [8]	1:26.05 [3]	1:14.78 [2]	1:03.33 [2]	0:51.61 [2]	0:39.73 [2]	0:27.38 [2]	0:39.73	+4
		Ryan Wiggins		1400m	Overall	(0:10.92)	(0:11.27)	(0:11.45)	(0:11.72)	(0:11.88)	(0:12.35)	(0:13.09)		
9	4	EDGEOFDREAMS	4	65.4	0:11.32	1:37.80 [9]	1:26.48 [7]	1:15.08 [7]	1:03.63 [7]	0:51.87 [8]	0:39.83 [8]	0:27.04 [9]	0:39.83	+9
		Georgina Cartwright		1400m	Overall	(0:11.32)	(0:11.40)	(0:11.45)	(0:11.76)	(0:12.04)	(0:12.79)	(0:13.13)		
10	12	LET'S ROLL	12	65.8	0:10.78	1:37.84 [10]	1:27.06 [1]	1:15.73 [1]	1:04.19 [3]	0:52.31 [3]	0:40.16 [5]	0:27.34 [6]	0:40.16	+9
		Chris McIver		1400m	Overall	(0:10.78)	(0:11.33)	(0:11.54)	(0:11.88)	(0:12.15)	(0:12.82)	(0:13.03)		

Scratched: Fanciful Mr Fox (#5)

Report Created: Mon 11 March 2024 14:02 GMT+1 (Note: Timing is based on position data)

- [] Ranking at each section and finish
- No data available at this section -0-----

No data available NA

SCN Saddle cloth number DNF Did not finish

DNT

Did not track



Page 1/15



Race 4: BOOK EVENT CENTRE FOR FUNCTIONS Class 1 Plate - 1560m

11 March 2024 - 13:39



Track Rating: Soft 6, Weather: Overcast, Rail Position: True

Secti Field	on Times	5				Overall 1:35.22 (0:10.78)	1400m 1:24.44 (0:11.33)	1200m 1:13.11 (0:11.41)	1000m 1:01.70 (0:11.61)	800m 0:50.09 (0:11.92)	600m 0:38.17 (0:12.27)	400m 0:25.90 (0:12.71)	Last 600m 0:38.17	
Rank	TAB	Horse/Jockey	Barrier	Top Speed [km/h]	Fastest Section									Distance Travelled [m]
11	2	BULLOCK ISLAND	2	65.3	0:11.28	1:38.24 [11]	1:26.88 [8]	1:15.60 [6]	1:04.15 [6]	0:52.38 [7]	0:40.28 [7]	0:27.49 [8]	0:40.28	+8
		Corey Bayliss		1400m	1400m	(0:11.36)	(0:11.28)	(0:11.45)	(0:11.77)	(0:12.10)	(0:12.79)	(0:13.18)		

Scratched: Fanciful Mr Fox (#5)

Report Created: Mon 11 March 2024 14:02 GMT+1 (Note: Timing is based on position data)

- [] Ranking at each section and finish
- -:--- No data available at this section

NA No data available

SCN Saddle cloth number DNF Did not finish

DNT Did not track



Page 2/15



Race 4: BOOK EVENT CENTRE FOR FUNCTIONS Class 1 Plate - 1560m

11 March 2024 - 13:39



Track Rating: Soft 6, Weather: Overcast, Rail Position: True

Section Field		28				200m 0:13.19 (0:13.19)			Last 600m 0:38.17	
Rank	ТА	B Horse/Jockey	Barrier	Top Speed [km/h]	Fastest Section		Margin			Distance Travelled [m]
1	6	I SAY BOOM	6	63.6	0:11.31	0:12.81 [2]	1:35.22		0:37.41	
		Nikki Olzard		1400m	Overall	(0:12.81)				
2	1	BATTLE SOUND	1	66.4	0:10.87	0:13.30 [1]	0.66L		0:38.28	+3
		Ashley Butler		1200m	Overall	(0:13.30)				
3	9	HARCH ROAD	9	64.8	0:10.97	0:12.93 [3]	0.85L		0:37.82	+10
		Justin Stanley		1400m	Overall	(0:12.93)				
4	8	SHADOW ECLIPSE	8	64.8	0:11.29	0:12.74 [6]	4.23L		0:37.73	+10
		Adrian Layt		1400m	1200m	(0:12.74)				
5	11	1 ALONTRO	11	66.1	0:11.06	0:13.24 [5]	4.43L		0:38.35	+2
		Gabrielle Semmens		1400m	Overall	(0:13.24)				
6	10	MARSHY	10	65.0	0:11.26	0:13.05 [8]	6.6L		0:37.87	+2
		Brooke Johnson		1200m	1200m	(0:13.05)				
7	3	DENSITY	3	64.1	0:11.36	0:13.69 [7]	10.13L		0:38.83	+6
		Adam Sewell		1400m	1200m	(0:13.69)				
8	7	SEISME	7	66.6	0:10.92	0:14.29 [4]	10.33L		0:39.73	+4
		Ryan Wiggins		1400m	Overall	(0:14.29)				
9	4	EDGEOFDREAMS	4	65.4	0:11.32	0:13.91 [10]	15.2L		0:39.83	+9
		Georgina Cartwright		1400m	Overall	(0:13.91)				
10	1:	2 LET'S ROLL	12	65.8	0:10.78	0:14.31 [9]	15.44L		0:40.16	+9
		Chris McIver		1400m	Overall	(0:14.31)				

Scratched: Fanciful Mr Fox (#5)

Report Created: Mon 11 March 2024 14:02 GMT+1 (Note: Timing is based on position data)

- [] Ranking at each section and finish
- -:--- No data available at this section

NA No data available

SCNSaddle cloth numberDNFDid not finish

DNT Did not track



Page 3/15



Race 4: BOOK EVENT CENTRE FOR FUNCTIONS Class 1 Plate - 1560m

11 March 2024 - 13:39



Track Rating: Soft 6, Weather: Overcast, Rail Position: True

Sect Field	ion Time	s				200m 0:13.19 (0:13.19)		Last 600m 0:38.17	
Ran	k TA	B Horse/Jockey	Barrier	Top Speed [km/h]	Fastest Section		Margin		Distance Travelled [m]
11	2	BULLOCK ISLAND	2	65.3	0:11.28	0:14.31 [11]	17.79L	0:40.28	+8
		Corey Bayliss		1400m	1400m	(0:14.31)			

Scratched: Fanciful Mr Fox (#5)

Report Created: Mon 11 March 2024 14:02 GMT+1 (Note: Timing is based on position data)

- [] Ranking at each section and finish
- -:--- No data available at this section

NA No data available

SCN Saddle cloth number DNF Did not finish

T Did not treak

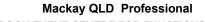
DNT Did not track



Page 4/15

1	

Horse/Jockey Name	I Say Boom
Final Rank	1
Fastest Section Time (Section)	0:11.31 (Overall)
Top Speed [km/h] (Section)	63.6 (1400m)
Race State	Finished



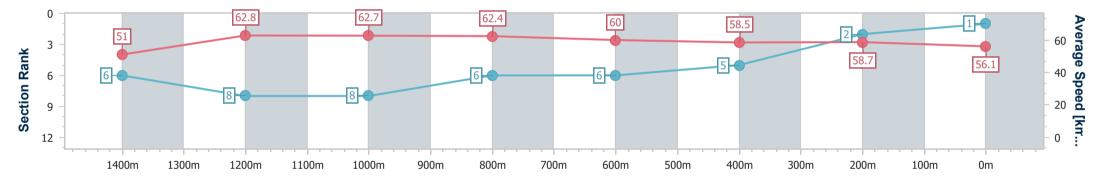
- 1560m

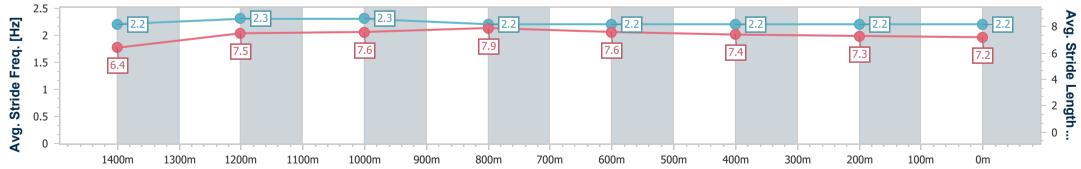


11 March 2024 - 13:39 Track Rating: Soft 6, Weather: Overcast, Rail Position: True

Section	Overall	1400m	1200m	1000m	800m	600m	400m	200m			
Section Times	1:35.22 [1] (0:11.31)	1:23.91 [6] (0:11.51)	1:12.40 [8] (0:11.47)	1:00.93 [8] (0:11.56)	0:49.37 [6] (0:11.96)	0:37.41 [6] (0:12.29)	0:25.12 [5] (0:12.31)	0:12.81 [2] (0:12.81)			
Average Speed [km/h]	51.0	62.8	62.7	62.4	60.0	58.5	58.7	56.1			
Top Speed [km/h]	62.8	63.6	63.5	63.1	60.7	59.4	59.5	59.0			
Avg. Dist. to Rail [m]	4.7	0.9	0.4	0.5	0.9	0.7	4.0	5.9			
Avg. Stride Freq. [Hz]	2.2	2.3	2.3	2.2	2.2	2.2	2.2	2.2			
Avg. Stride Length [m]	6.4	7.5	7.6	7.9	7.6	7.4	7.3	7.2			

RACING





Report Created: Mon 11 March 2024 14:02 GMT+10

[] Ranking at each section and finish

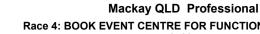
-:--- No data available at this section

NA No data available



Page 5/15

Horse/Jockey Name	Battle Sound
Final Rank	2
Fastest Section Time (Section)	0:10.87 (Overall)
Top Speed [km/h] (Section)	66.4 (1200m)
Race State	Finished



RACING

Race 4: BOOK EVENT CENTRE FOR FUNCTIONS Class 1 Plate - 1560m

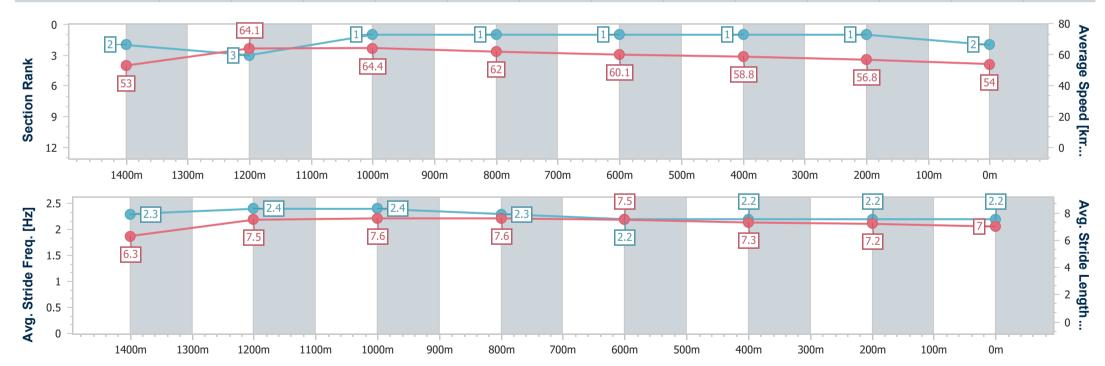


Page 6/15

data processed by

11 March 2024 - 13:39 Track Rating: Soft 6, Weather: Overcast, Rail Position: True

Section	Overall	1400m	1200m	1000m	800m	600m	400m	200m			
Section Times	1:35.33 [2] (0:10.87)	1:24.46 [2] (0:11.44)	1:13.02 [3] (0:11.21)	1:01.81 [1] (0:11.61)	0:50.20 [1] (0:11.92)	0:38.28 [1] (0:12.27)	0:26.01 [1] (0:12.71)	0:13.30 [1] (0:13.30)			
Average Speed [km/h]	53.0	64.1	64.4	62.0	60.1	58.8	56.8	54.0			
Top Speed [km/h]	66.2	66.1	66.4	64.9	61.1	59.7	57.6	56.2			
Avg. Dist. to Rail [m]	11.5	3.8	1.8	0.5	0.6	0.6	1.1	1.7			
Avg. Stride Freq. [Hz]	2.3	2.4	2.4	2.3	2.2	2.2	2.2	2.2			
Avg. Stride Length [m]	6.3	7.5	7.6	7.6	7.5	7.3	7.2	7.0			



Report Created: Mon 11 March 2024 14:02 GMT+10

[] Ranking at each section and finish

No data available at this section $\{a_i^*\}_{i=1,\dots,n-1}$

NA No data available

Horse/Jockey Name	Harch Road
Final Rank	3
Fastest Section Time (Section)	0:10.97 (Overall)
Top Speed [km/h] (Section)	64.8 (1400m)
Race State	Finished

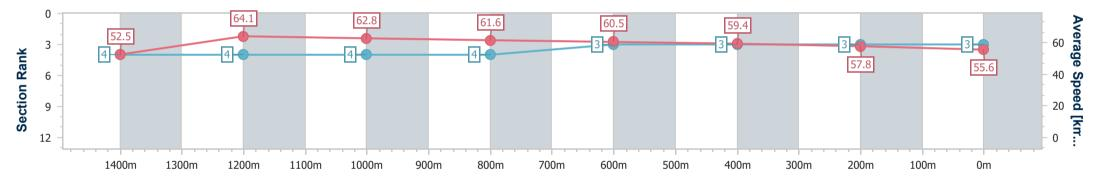


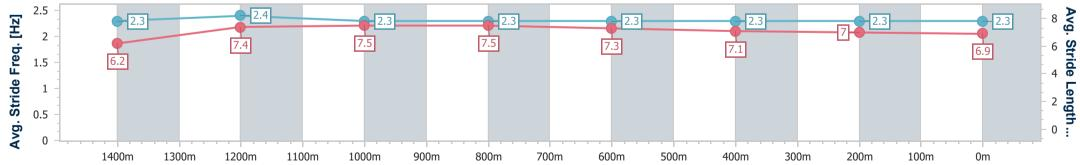


11 March 2024 - 13:39 Track Rating: Soft 6, Weather: Overcast, Rail Position: True

Section	Overall	1400m	1200m	1000m	800m	600m	400m	200m	
Section Times	1:35.36 [3] (0:10.97)	1:24.39 [4] (0:11.36)	1:13.03 [4] (0:11.53)	1:01.50 [4] (0:11.73)	0:49.77 [4] (0:11.95)	0:37.82 [3] (0:12.31)	0:25.51 [3] (0:12.58)	0:12.93 [3] (0:12.93)	
Average Speed [km/h]	52.5	64.1	62.8	61.6	60.5	59.4	57.8	55.6	
Top Speed [km/h]	64.5	64.8	63.7	62.4	61.3	60.3	58.5	57.6	
Avg. Dist. to Rail [m]	5.2	2.6	2.2	1.6	1.4	2.3	4.5	6.1	
Avg. Stride Freq. [Hz]	2.3	2.4	2.3	2.3	2.3	2.3	2.3	2.3	
Avg. Stride Length [m]	6.2	7.4	7.5	7.5	7.3	7.1	7.0	6.9	

RACING





Report Created: Mon 11 March 2024 14:02 GMT+10

[] Ranking at each section and finish

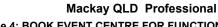
-:--- No data available at this section

NA No data available



Page 7/15

Horse/Jockey Name	Shadow Eclipse
Final Rank	4
Fastest Section Time (Section)	0:11.29 (1200m)
Top Speed [km/h] (Section)	64.8 (1400m)
Race State	Finished

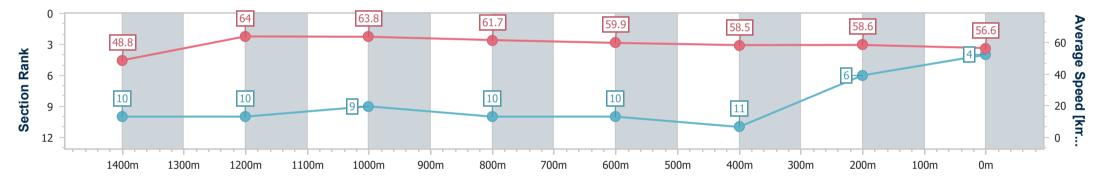


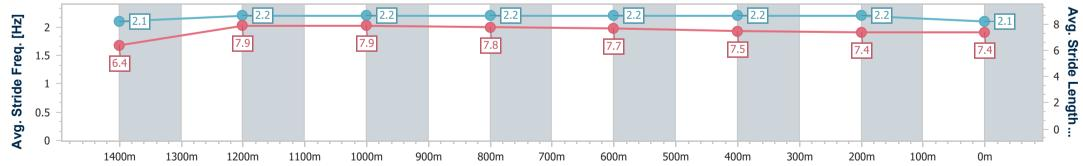


11 March 2024 - 13:39 Track Rating: Soft 6, Weather: Overcast, Rail Position: True

Section	Overall	1400m	1200m	1000m	800m	600m	400m	200m			
Section Times	1:35.94 [4] (0:11.79)	1:24.15 [10] (0:11.41)	1:12.74 [10] (0:11.29)	1:01.45 [9] (0:11.69)	0:49.76 [10] (0:12.03)	0:37.73 [10] (0:12.58)	0:25.15 [11] (0:12.41)	0:12.74 [6] (0:12.74)			
Average Speed [km/h]	48.8	64.0	63.8	61.7	59.9	58.5	58.6	56.6			
Top Speed [km/h]	63.2	64.8	64.8	62.3	61.7	59.3	59.9	59.6			
Avg. Dist. to Rail [m]	8.1	2.2	1.6	0.4	0.5	2.8	5.6	6.1			
Avg. Stride Freq. [Hz]	2.1	2.2	2.2	2.2	2.2	2.2	2.2	2.1			
Avg. Stride Length [m]	6.4	7.9	7.9	7.8	7.7	7.5	7.4	7.4			

RACING





Report Created: Mon 11 March 2024 14:02 GMT+10

[] Ranking at each section and finish

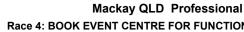
-:--- No data available at this section

NA No data available



Page 8/15

Horse/Jockey Name	Alontro
Final Rank	5
Fastest Section Time (Section)	0:11.06 (Overall)
Top Speed [km/h] (Section)	66.1 (1400m)
Race State	Finished





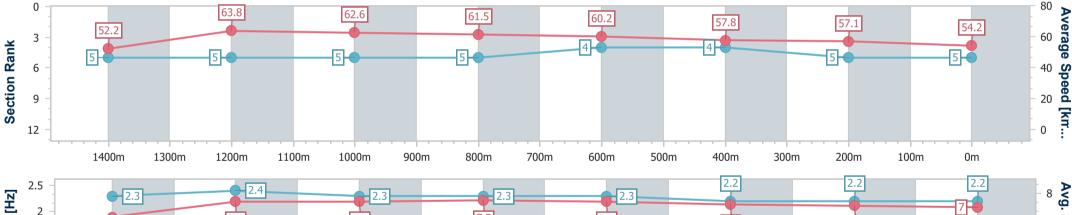
Page 9/15

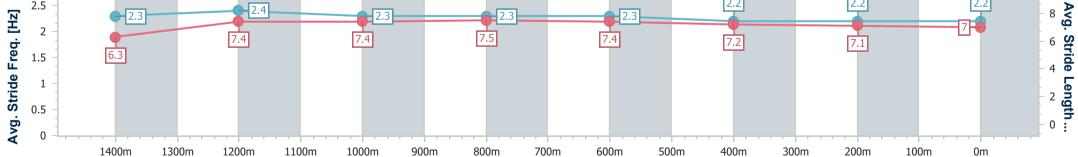
data processed by

11 March 2024 - 13:39 Track Rating: Soft 6, Weather: Overcast, Rail Position: True

Section	Overall	1400m	1200m	1000m	800m	600m	400m	200m			
Section Times	1:35.97 [5] (0:11.06)	1:24.91 [5] (0:11.31)	1:13.60 [5] (0:11.51)	1:02.09 [5] (0:11.72)	0:50.37 [5] (0:12.02)	0:38.35 [4] (0:12.45)	0:25.90 [4] (0:12.66)	0:13.24 [5] (0:13.24)			
Average Speed [km/h]	52.2	63.8	62.6	61.5	60.2	57.8	57.1	54.2			
Top Speed [km/h]	65.4	66.1	63.8	62.4	60.7	59.5	57.5	56.2			
Avg. Dist. to Rail [m]	2.6	0.8	0.7	0.6	0.3	0.7	1.7	3.6			
Avg. Stride Freq. [Hz]	2.3	2.4	2.3	2.3	2.3	2.2	2.2	2.2			
Avg. Stride Length [m]	6.3	7.4	7.4	7.5	7.4	7.2	7.1	7.0			

RACING





Report Created: Mon 11 March 2024 14:02 GMT+10

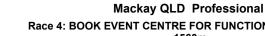
[] Ranking at each section and finish

-:--- No data available at this section

NA No data available

1	

Horse/Jockey Name	Marshy
Final Rank	6
Fastest Section Time (Section)	0:11.26 (1200m)
Top Speed [km/h] (Section)	65.0 (1200m)
Race State	Finished



RACING

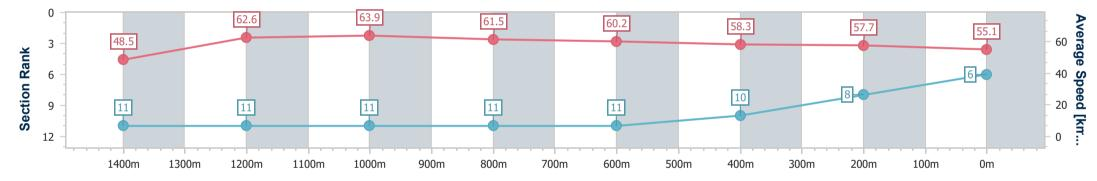
Race 4: BOOK EVENT CENTRE FOR FUNCTIONS Class 1 Plate

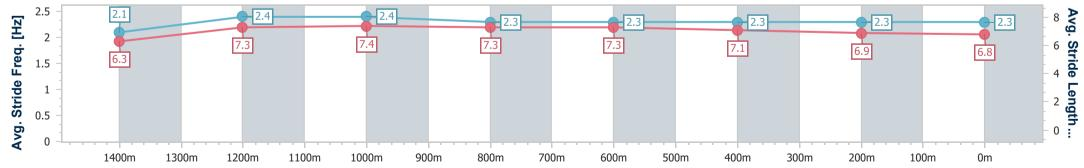
- 1560m



11 March 2024 - 13:39 Track Rating: Soft 6, Weather: Overcast, Rail Position: True

Section	Overall	1400m	1200m	1000m	800m	600m	400m	200m			
Section Times	1:36.34 [6] (0:11.94)	1:24.40 [11] (0:11.59)	1:12.81 [11] (0:11.26)	1:01.55 [11] (0:11.73)	0:49.82 [11] (0:11.95)	0:37.87 [11] (0:12.31)	0:25.56 [10] (0:12.51)	0:13.05 [8] (0:13.05)			
Average Speed [km/h]	48.5	62.6	63.9	61.5	60.2	58.3	57.7	55.1			
Top Speed [km/h]	60.6	63.4	65.0	63.8	62.2	59.6	58.2	57.9			
Avg. Dist. to Rail [m]	6.7	1.5	0.7	0.4	0.3	0.3	0.4	0.9			
Avg. Stride Freq. [Hz]	2.1	2.4	2.4	2.3	2.3	2.3	2.3	2.3			
Avg. Stride Length [m]	6.3	7.3	7.4	7.3	7.3	7.1	6.9	6.8			l





Report Created: Mon 11 March 2024 14:02 GMT+10

[] Ranking at each section and finish

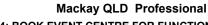
No data available at this section $\{a_i^*\}_{i=1,\dots,n-1}$

NA No data available



Page 10/15

Horse/Jockey Name	Density
Final Rank	7
Fastest Section Time (Section)	0:11.36 (1200m)
Top Speed [km/h] (Section)	64.1 (1400m)
Race State	Finished

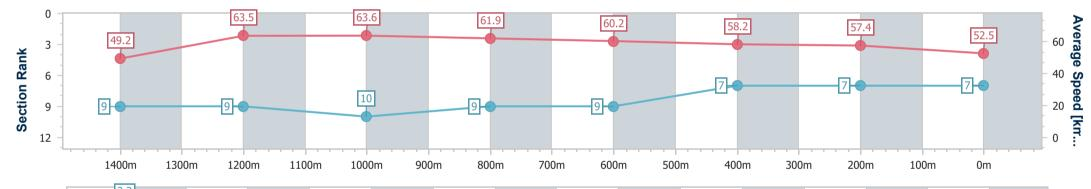


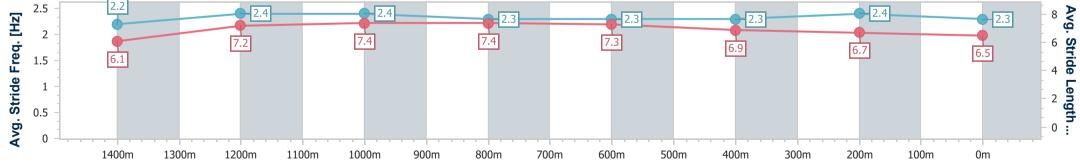


11 March 2024 - 13:39 Track Rating: Soft 6, Weather: Overcast, Rail Position: True

	Section	Overall	1400m	1200m	1000m	800m	600m	400m	200m		
	Section Times	1:36.94 [7] (0:11.71)	1:25.23 [9] (0:11.42)	1:13.81 [9] (0:11.36)	1:02.45 [10] (0:11.64)	0:50.81 [9] (0:11.98)	0:38.83 [9] (0:12.51)	0:26.32 [7] (0:12.63)	0:13.69 [7] (0:13.69)		
	verage Speed [km/h]	49.2	63.5	63.6	61.9	60.2	58.2	57.4	52.5		
	Top Speed [km/h]	63.5	64.1	64.1	62.8	61.3	59.4	58.9	56.7		
	Avg. Dist. to Rail [m]	4.2	1.6	1.2	0.5	0.6	1.8	3.2	6.4		
	Avg. Stride Freq. [Hz]	2.2	2.4	2.4	2.3	2.3	2.3	2.4	2.3		
-	vg. Stride Length [m]	6.1	7.2	7.4	7.4	7.3	6.9	6.7	6.5		

RACING





Report Created: Mon 11 March 2024 14:02 GMT+10

[] Ranking at each section and finish

-:--- No data available at this section

NA No data available



Page 11/15

Horse/Jockey Name	Seisme
Final Rank	8
Fastest Section Time (Section)	0:10.92 (Overall)
Top Speed [km/h] (Section)	66.6 (1400m)
Race State	Finished



Mackay QLD Professional

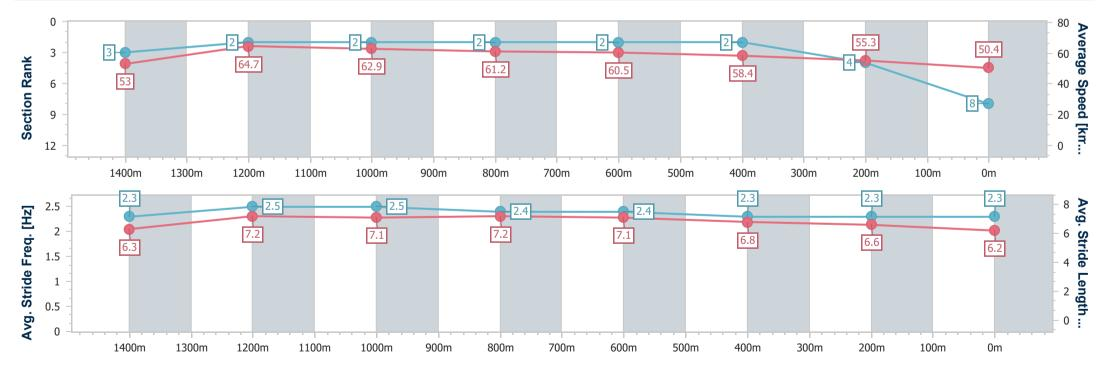
Race 4: BOOK EVENT CENTRE FOR FUNCTIONS Class 1 Plate - 1560m



Ooralea Racecourse

11 March 2024 - 13:39 Track Rating: Soft 6, Weather: Overcast, Rail Position: True

Section	Overall	1400m	1200m	1000m	800m	600m	400m	200m			
Section Times	1:36.97 [8] (0:10.92)	1:26.05 [3] (0:11.27)	1:14.78 [2] (0:11.45)	1:03.33 [2] (0:11.72)	0:51.61 [2] (0:11.88)	0:39.73 [2] (0:12.35)	0:27.38 [2] (0:13.09)	0:14.29 [4] (0:14.29)			
Average Speed [km/h]	53.0	64.7	62.9	61.2	60.5	58.4	55.3	50.4			
Top Speed [km/h]	65.4	66.6	63.9	63.3	60.9	59.9	55.9	54.5			
Avg. Dist. to Rail [m]	8.6	2.9	0.5	0.8	0.7	1.0	3.6	4.9			
Avg. Stride Freq. [Hz]	2.3	2.5	2.5	2.4	2.4	2.3	2.3	2.3			
Avg. Stride Length [m]	6.3	7.2	7.1	7.2	7.1	6.8	6.6	6.2			



Report Created: Mon 11 March 2024 14:02 GMT+10

[] Ranking at each section and finish

No data available at this section $\{a_i^*\}_{i=1,\dots,n-1}$

NA No data available



Page 12/15

1	

Horse/Jockey Name	Edgeofdreams							
Final Rank	9							
Fastest Section Time (Section)	0:11.32 (Overall)							
Top Speed [km/h] (Section)	65.4 (1400m)							
Race State	Finished							

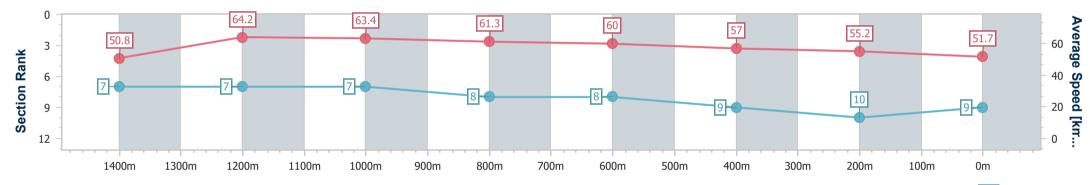


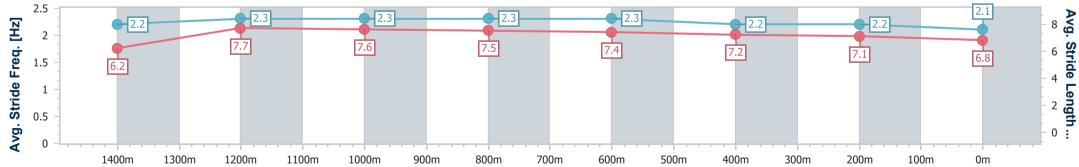
Race 4: BOOK EVENT CENTRE FOR FUNCTIONS Class 1 Plate - 1560m



11 March 2024 - 13:39 Track Rating: Soft 6, Weather: Overcast, Rail Position: True

Section	Overall	1400m	1200m	1000m	800m	600m	400m	200m	
Section Times	1:37.80 [9] (0:11.32)	1:26.48 [7] (0:11.40)	1:15.08 [7] (0:11.45)	1:03.63 [7] (0:11.76)	0:51.87 [8] (0:12.04)	0:39.83 [8] (0:12.79)	0:27.04 [9] (0:13.13)	0:13.91 [10] (0:13.91)	
Average Speed [km/h]	50.8	64.2	63.4	61.3	60.0	57.0	55.2	51.7	
Top Speed [km/h]	64.0	65.4	64.5	62.0	61.3	58.6	56.1	54.9	
Avg. Dist. to Rail [m]	7.2	3.4	1.9	1.2	1.6	1.5	3.4	3.0	
Avg. Stride Freq. [Hz]	2.2	2.3	2.3	2.3	2.3	2.2	2.2	2.1	
Avg. Stride Length [m]	6.2	7.7	7.6	7.5	7.4	7.2	7.1	6.8	





Report Created: Mon 11 March 2024 14:02 GMT+10

[] Ranking at each section and finish

-:--- No data available at this section

NA No data available



Page 13/15

Horse/Jockey Name	Let's Roll
Final Rank	10
Fastest Section Time (Section)	0:10.78 (Overall)
Top Speed [km/h] (Section)	65.8 (1400m)
Race State	Finished



Race 4: BOOK EVENT CENTRE FOR FUNCTIONS Class 1 Plate - 1560m

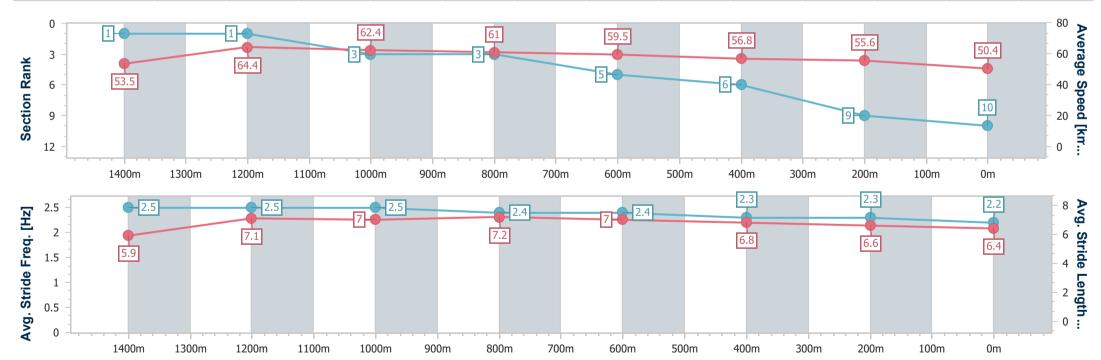


Page 14/15

data processed by

11 March 2024 - 13:39 Track Rating: Soft 6, Weather: Overcast, Rail Position: True

Section	Overall	1400m	1200m	1000m	800m	600m	400m	200m			
Section Times	1:37.84 [10] (0:10.78)	1:27.06 [1] (0:11.33)	1:15.73 [1] (0:11.54)	1:04.19 [3] (0:11.88)	0:52.31 [3] (0:12.15)	0:40.16 [5] (0:12.82)	0:27.34 [6] (0:13.03)	0:14.31 [9] (0:14.31)			
Average Speed [km/h]	53.5	64.4	62.4	61.0	59.5	56.8	55.6	50.4			
Top Speed [km/h]	65.8	65.8	64.5	62.7	60.1	58.2	56.2	54.3			
Avg. Dist. to Rail [m]	10.0	2.4	1.9	1.7	1.7	1.8	3.0	4.6			
Avg. Stride Freq. [Hz]	2.5	2.5	2.5	2.4	2.4	2.3	2.3	2.2			
Avg. Stride Length [m]	5.9	7.1	7.0	7.2	7.0	6.8	6.6	6.4			



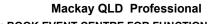
Report Created: Mon 11 March 2024 14:02 GMT+10

[] Ranking at each section and finish

-:--- No data available at this section

NA No data available

Horse/Jockey Name	Bullock Island							
Final Rank	11							
Fastest Section Time (Section)	0:11.28 (1400m)							
Top Speed [km/h] (Section)	65.3 (1400m)							
Race State	Finished							



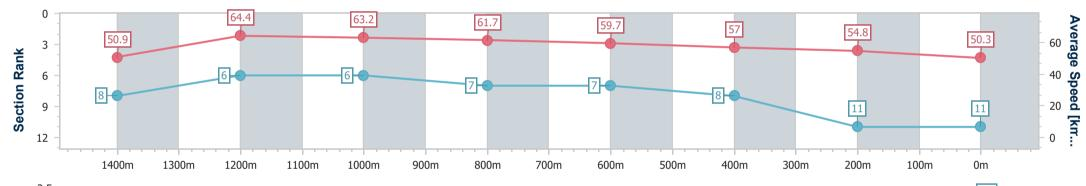
- 1560m

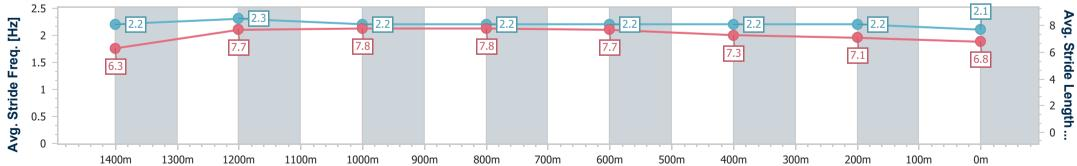


11 March 2024 - 13:39 Track Rating: Soft 6, Weather: Overcast, Rail Position: True

Section	Overall	1400m	1200m	1000m	800m	600m	400m	200m	
Section Times	1:38.24 [11] (0:11.36)	1:26.88 [8] (0:11.28)	1:15.60 [6] (0:11.45)	1:04.15 [6] (0:11.77)	0:52.38 [7] (0:12.10)	0:40.28 [7] (0:12.79)	0:27.49 [8] (0:13.18)	0:14.31 [11] (0:14.31)	
Average Speed [km/h]	50.9	64.4	63.2	61.7	59.7	57.0	54.8	50.3	
Top Speed [km/h]	64.2	65.3	64.5	61.8	61.0	58.7	56.0	53.5	
Avg. Dist. to Rail [m]	6.7	2.5	2.1	1.7	1.4	1.5	2.6	1.9	
Avg. Stride Freq. [Hz]	2.2	2.3	2.2	2.2	2.2	2.2	2.2	2.1	
Avg. Stride Length [m]	6.3	7.7	7.8	7.8	7.7	7.3	7.1	6.8	

RACING





Report Created: Mon 11 March 2024 14:02 GMT+10

[] Ranking at each section and finish

-:--- No data available at this section

NA No data available



Page 15/15



Race 5: LADBROKES RACING CLUB OPEN Handicap - 1300m

11 March 2024 - 14:12



Track Rating: Soft 6, Weather: Overcast, Rail Position: True

Sectio Field		5				Overall 1:17.04 (0:07.71)	1200m 1:09.33 (0:11.43)	1000m 0:57.90 (0:11.21)	800m 0:46.69 (0:11.32)	600m 0:35.37 (0:11.49)	400m 0:23.88 (0:11.58)	Last 600m 0:35.37	
Rank	TAE	B Horse/Jockey	Barrier	Top Speed [km/h]	Fastest Section								Distance Travelled [m]
1	1	NAMAZU	1	65.7	0:07.97	1:17.04 [1]	1:09.07 [2]	0:57.90 [1]	0:46.69 [1]	0:35.37 [1]	0:23.88 [1]	0:35.37	
		Ashley Butler		1200m	Overall	(0:07.97)	(0:11.17)	(0:11.21)	(0:11.32)	(0:11.49)	(0:11.58)		
2	5	BOLD AND LUCY	5	65.6	0:08.07	1:17.35 [2]	1:09.28 [5]	0:57.63 [6]	0:46.19 [6]	0:34.84 [6]	0:23.31 [6]	0:34.84	+3
		Adrian Layt		600m	Overall	(0:08.07)	(0:11.65)	(0:11.44)	(0:11.35)	(0:11.53)	(0:11.28)		
3	7	READY FOR MAGIC	7	65.0	0:07.99	1:17.76 [3]	1:09.77 [3]	0:58.24 [5]	0:46.90 [4]	0:35.44 [5]	0:23.74 [5]	0:35.44	+6
		Brooke Johnson		1000m	Overall	(0:07.99)	(0:11.53)	(0:11.34)	(0:11.46)	(0:11.70)	(0:11.60)		
4	9	CLASS OF ROYALTY	9	64.5	0:08.21	1:17.77 [4]	1:09.56 [7]	0:57.78 [8]	0:46.44 [8]	0:35.05 [8]	0:23.45 [8]	0:35.05	+4
		Chris Whiteley		1000m	Overall	(0:08.21)	(0:11.78)	(0:11.34)	(0:11.39)	(0:11.60)	(0:11.50)		
5	2	BRAD	2	64.7	0:08.02	1:17.86 [5]	1:09.84 [4]	0:58.34 [4]	0:46.94 [5]	0:35.59 [4]	0:23.95 [4]	0:35.59	-4
		Nikki Olzard		1000m	Overall	(0:08.02)	(0:11.50)	(0:11.40)	(0:11.35)	(0:11.64)	(0:11.66)		
6	3	KOBE ROCKS	3	64.9	0:07.71	1:17.94 [6]	1:10.23 [1]	0:58.79 [2]	0:47.23 [3]	0:35.79 [3]	0:24.15 [3]	0:35.79	-2
		Gabrielle Semmens		1200m	Overall	(0:07.71)	(0:11.44)	(0:11.56)	(0:11.44)	(0:11.64)	(0:11.64)		
7	4	CABALO ESCURO	4	66.2	0:08.20	1:17.94 [7]	1:09.74 [6]	0:58.53 [3]	0:47.37 [2]	0:36.21 [2]	0:24.64 [2]	0:36.21	+5
		Nicole Seymour		1000m	Overall	(0:08.20)	(0:11.21)	(0:11.16)	(0:11.16)	(0:11.57)	(0:11.94)		
8	8	FANAAR	8	63.8	0:08.26	1:18.06 [8]	1:09.80 [8]	0:58.20 [7]	0:46.86 [7]	0:35.39 [7]	0:23.86 [7]	0:35.39	-5
		Corey Bayliss		1000m	Overall	(0:08.26)	(0:11.60)	(0:11.34)	(0:11.47)	(0:11.53)	(0:11.59)		

Scratched: Fighting Commando (#6)

Report Created: Mon 11 March 2024 15:36 GMT+1 (Note: Timing is based on position data)

- [] Ranking at each section and finish
- -:--- No data available at this section

NA No data available

SCN Saddle cloth number DNF Did not finish

NT Did not tree

DNT Did not track



Page 1/10



Race 5: LADBROKES RACING CLUB OPEN Handicap - 1300m

11 March 2024 - 14:12



Track Rating: Soft 6, Weather: Overcast, Rail Position: True

Sectio Field		3				200m 0:12.30 (0:12.30)			Last 600m 0:35.37	
Rank	TAE	Horse/Jockey	Barrier	Top Speed [km/h]	Fastest Section		Margin			Distance Travelled [m]
1	1	NAMAZU	1	65.7	0:07.97	0:12.30 [1]	1:17.04		0:35.37	
		Ashley Butler		1200m	Overall	(0:12.30)				
2	5	BOLD AND LUCY	5	65.6	0:08.07	0:12.03 [3]	1.87L		0:34.84	+3
		Adrian Layt		600m	Overall	(0:12.03)				
3	7	READY FOR MAGIC	7	65.0	0:07.99	0:12.14 [6]	4.25L		0:35.44	+6
		Brooke Johnson		1000m	Overall	(0:12.14)				
4	9	CLASS OF ROYALTY	9	64.5	0:08.21	0:11.95 [8]	4.29L		0:35.05	+4
		Chris Whiteley		1000m	Overall	(0:11.95)				
5	2	BRAD	2	64.7	0:08.02	0:12.29 [5]	4.83L		0:35.59	-4
		Nikki Olzard		1000m	Overall	(0:12.29)				
6	3	KOBE ROCKS	3	64.9	0:07.71	0:12.51 [4]	5.34L		0:35.79	-2
		Gabrielle Semmens		1200m	Overall	(0:12.51)				
7	4	CABALO ESCURO	4	66.2	0:08.20	0:12.70 [2]	5.35L		0:36.21	+5
		Nicole Seymour		1000m	Overall	(0:12.70)				
8	8	FANAAR	8	63.8	0:08.26	0:12.27 [7]	6.03L		0:35.39	-5
		Corey Bayliss		1000m	Overall	(0:12.27)				

Scratched: Fighting Commando (#6)

Report Created: Mon 11 March 2024 15:36 GMT+1 (Note: Timing is based on position data)

- [] Ranking at each section and finish
- -:--- No data available at this section

NA No data available

SCN Saddle cloth number DNF Did not finish

DNT Did not track



Page 2/10

Horse/Jockey Name	Namazu
Final Rank	1
Fastest Section Time (Section)	0:07.97 (Overall)
Top Speed [km/h] (Section)	65.7 (1200m)
Race State	Finished

Mackay QLD Professional

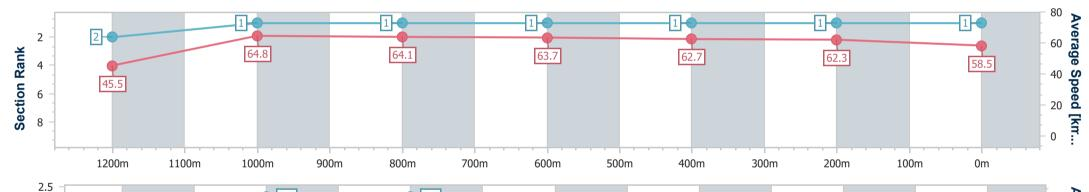
Race 5: LADBROKES RACING CLUB OPEN Handicap - 1300m

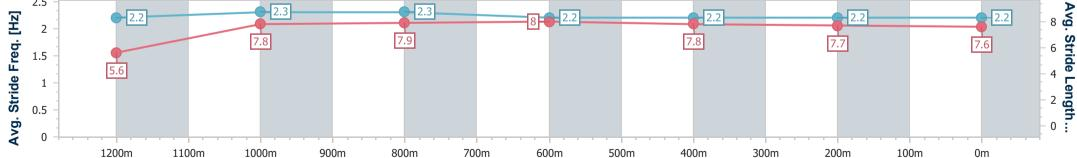


11 March 2024 - 14:12 Track Rating: Soft 6, Weather: Overcast, Rail Position: True

Section	Overall	1200m	1000m	800m	600m	400m	200m
Section Times	1:17.04 [1] (0:07.97)	1:09.07 [2] (0:11.17)	0:57.90 [1] (0:11.21)	0:46.69 [1] (0:11.32)	0:35.37 [1] (0:11.49)	0:23.88 [1] (0:11.58)	0:12.30 [1] (0:12.30)
Average Speed [km/h]	45.5	64.8	64.1	63.7	62.7	62.3	58.5
Top Speed [km/h]	62.7	65.7	65.2	64.4	63.1	63.1	61.8
Avg. Dist. to Rail [m]	12.6	4.4	0.3	0.5	0.6	2.1	2.1
Avg. Stride Freq. [Hz]	2.2	2.3	2.3	2.2	2.2	2.2	2.2
Avg. Stride Length [m]	5.6	7.8	7.9	8.0	7.8	7.7	7.6

RACING





Report Created: Mon 11 March 2024 15:36 GMT+10

[] Ranking at each section and finish

No data available at this section -0----

No data available NA



Page 3/10

<u> </u>	

Horse/Jockey Name	Bold And Lucy
Final Rank	2
Fastest Section Time (Section)	0:08.07 (Overall)
Top Speed [km/h] (Section)	65.6 (600m)
Race State	Finished

Mackay QLD Professional

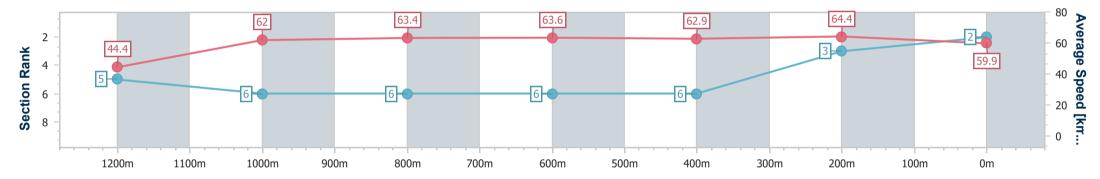
Race 5: LADBROKES RACING CLUB OPEN Handicap - 1300m

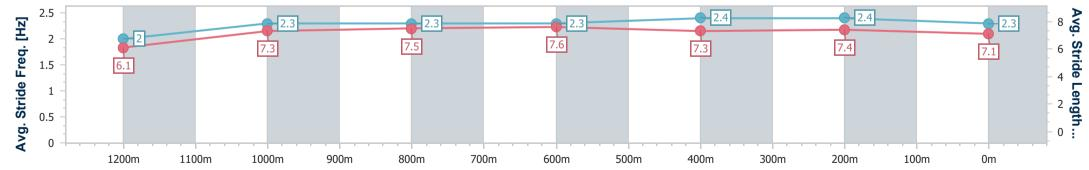


11 March 2024 - 14:12 Track Rating: Soft 6, Weather: Overcast, Rail Position: True

Section	Overall	1200m	1000m	800m	600m	400m	200m	
Section Times	1:17.35 [2] (0:08.07)	1:09.28 [5] (0:11.65)	0:57.63 [6] (0:11.44)	0:46.19 [6] (0:11.35)	0:34.84 [6] (0:11.53)	0:23.31 [6] (0:11.28)	0:12.03 [3] (0:12.03)	
Average Speed [km/	h] 44.4	62.0	63.4	63.6	62.9	64.4	59.9	
Top Speed [km/h]	61.0	63.3	64.3	64.9	65.6	65.6	62.9	
Avg. Dist. to Rail [m	n] 8.3	1.9	1.1	1.4	1.3	3.9	4.3	
Avg. Stride Freq. [H	z] 2.0	2.3	2.3	2.3	2.4	2.4	2.3	
Avg. Stride Length [m] 6.1	7.3	7.5	7.6	7.3	7.4	7.1	

RACING





Report Created: Mon 11 March 2024 15:36 GMT+10

[] Ranking at each section and finish

No data available at this section -0----

No data available NA



Page 4/10

Horse/Jockey Name	Ready For Magic
Final Rank	3
Fastest Section Time (Section)	0:07.99 (Overall)
Top Speed [km/h] (Section)	65.0 (1000m)
Race State	Finished

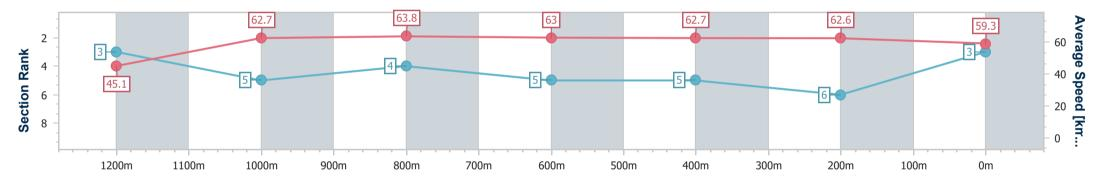
Race 5: LADBROKES RACING CLUB OPEN Handicap - 1300m

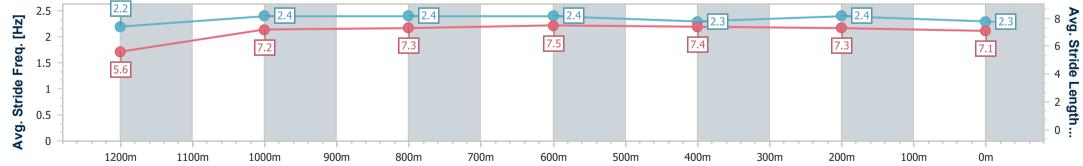


11 March 2024 - 14:12 Track Rating: Soft 6, Weather: Overcast, Rail Position: True

Section	Overall	1200m	1000m	800m	600m	400m	200m
Section Times	1:17.76 [3] (0:07.99)	1:09.77 [3] (0:11.53)	0:58.24 [5] (0:11.34)	0:46.90 [4] (0:11.46)	0:35.44 [5] (0:11.70)	0:23.74 [5] (0:11.60)	0:12.14 [6] (0:12.14)
Average Speed [km/h]	45.1	62.7	63.8	63.0	62.7	62.6	59.3
Top Speed [km/h]	59.6	64.5	65.0	64.5	63.5	63.5	62.8
Avg. Dist. to Rail [m]	9.2	2.1	0.9	2.0	2.4	4.9	5.5
Avg. Stride Freq. [Hz]	2.2	2.4	2.4	2.4	2.3	2.4	2.3
Avg. Stride Length [m]	5.6	7.2	7.3	7.5	7.4	7.3	7.1

RACING





Report Created: Mon 11 March 2024 15:36 GMT+10

[] Ranking at each section and finish

-:--- No data available at this section

NA No data available



Page 5/10

	Horse/Jockey Name	Class Of Royalty	
	Final Rank	4	
	Fastest Section Time (Section)	0:08.21 (Overall)	
	Top Speed [km/h] (Section)	64.5 (1000m)	
	Race State	Finished	

Race 5: LADBROKES RACING CLUB OPEN Handicap - 1300m



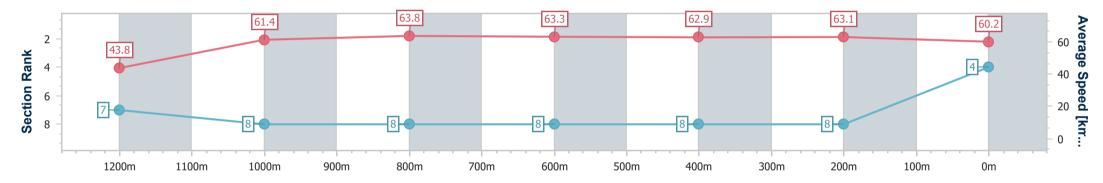
Page 6/10

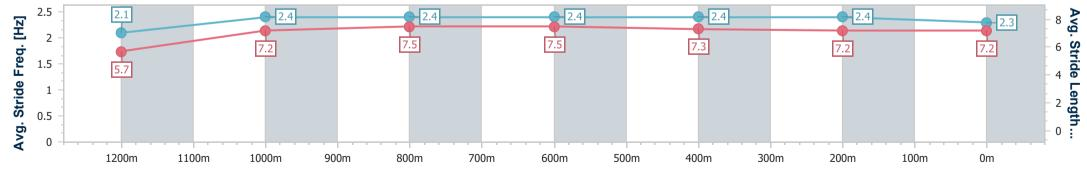
TRIPLESDATA

11 March 2024 - 14:12 Track Rating: Soft 6, Weather: Overcast, Rail Position: True

data processed by

Section	Overall	1200m	1000m	800m	600m	400m	200m
Section Times	1:17.77 [4] (0:08.21)	1:09.56 [7] (0:11.78)	0:57.78 [8] (0:11.34)	0:46.44 [8] (0:11.39)	0:35.05 [8] (0:11.60)	0:23.45 [8] (0:11.50)	0:11.95 [8] (0:11.95)
Average Speed [km/h]	43.8	61.4	63.8	63.3	62.9	63.1	60.2
Top Speed [km/h]	58.6	63.1	64.5	64.1	64.1	64.2	62.4
Avg. Dist. to Rail [m]	10.8	2.2	1.2	1.9	1.7	4.9	6.4
Avg. Stride Freq. [Hz]	2.1	2.4	2.4	2.4	2.4	2.4	2.3
Avg. Stride Length [m]	5.7	7.2	7.5	7.5	7.3	7.2	7.2





Report Created: Mon 11 March 2024 15:36 GMT+10

[] Ranking at each section and finish

-:--- No data available at this section

NA No data available

Horse/Jockey Name	Brad
Final Rank	5
Fastest Section Time (Section)	0:08.02 (Overall)
Top Speed [km/h] (Section)	64.7 (1000m)
Race State	Finished

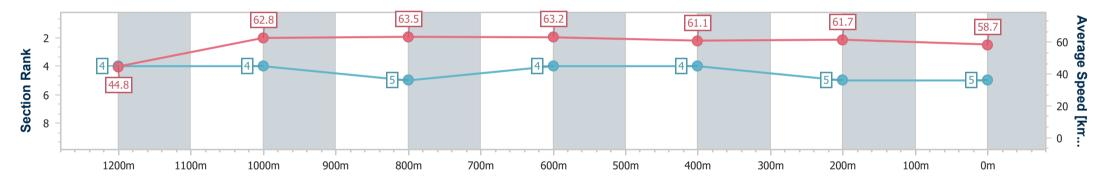
Race 5: LADBROKES RACING CLUB OPEN Handicap - 1300m

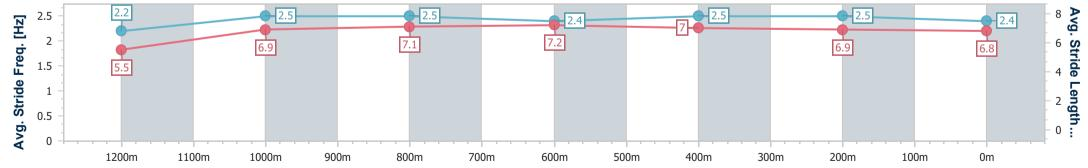


11 March 2024 - 14:12 Track Rating: Soft 6, Weather: Overcast, Rail Position: True

Section	Overall	1200m	1000m	800m	600m	400m	200m			
Section Times	1:17.86 [5] (0:08.02)	1:09.84 [4] (0:11.50)	0:58.34 [4] (0:11.40)	0:46.94 [5] (0:11.35)	0:35.59 [4] (0:11.64)	0:23.95 [4] (0:11.66)	0:12.29 [5] (0:12.29)			
Average Speed [km/h]	44.8	62.8	63.5	63.2	61.1	61.7	58.7			
Top Speed [km/h]	60.7	64.1	64.7	63.7	62.4	63.1	62.9			
Avg. Dist. to Rail [m]	5.8	1.3	1.3	0.6	1.3	1.7	3.0			
Avg. Stride Freq. [Hz]	2.2	2.5	2.5	2.4	2.5	2.5	2.4			
Avg. Stride Length [m]	5.5	6.9	7.1	7.2	7.0	6.9	6.8			

RACING





Report Created: Mon 11 March 2024 15:36 GMT+10

[] Ranking at each section and finish

-:--- No data available at this section

NA No data available



Page 7/10

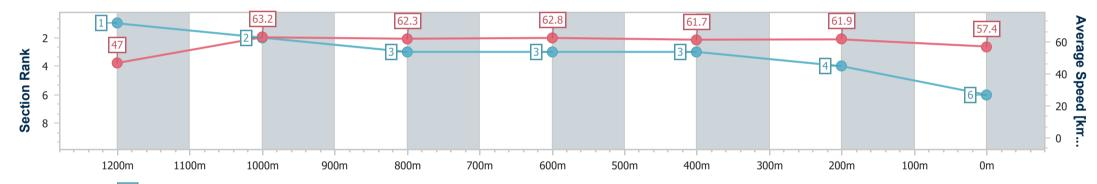
	Horse/Jockey Name	Kobe Rocks				
	Final Rank	6				
	Fastest Section Time (Section)	0:07.71 (Overall)				
	Top Speed [km/h] (Section)	64.9 (1200m)				
	Race State	Finished				

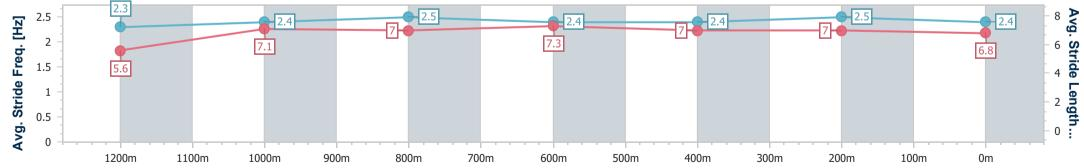
Race 5: LADBROKES RACING CLUB OPEN Handicap - 1300m



11 March 2024 - 14:12 Track Rating: Soft 6, Weather: Overcast, Rail Position: True

Section	Overall	1200m	1000m	800m	600m	400m	200m
Section Times	1:17.94 [6] (0:07.71)	1:10.23 [1] (0:11.44)	0:58.79 [2] (0:11.56)	0:47.23 [3] (0:11.44)	0:35.79 [3] (0:11.64)	0:24.15 [3] (0:11.64)	0:12.51 [4] (0:12.51)
Average Speed [km/h]	47.0	63.2	62.3	62.8	61.7	61.9	57.4
Top Speed [km/h]	60.8	64.9	64.6	63.5	63.2	63.0	61.4
Avg. Dist. to Rail [m]	8.0	1.6	0.6	0.6	0.7	1.1	1.3
Avg. Stride Freq. [Hz]	2.3	2.4	2.5	2.4	2.4	2.5	2.4
Avg. Stride Length [m]	5.6	7.1	7.0	7.3	7.0	7.0	6.8





Report Created: Mon 11 March 2024 15:36 GMT+10

[] Ranking at each section and finish

-:--- No data available at this section

NA No data available



Page 8/10

	Horse/Jockey Name	Cabalo Escuro					
	Final Rank	7					
	Fastest Section Time (Section)	0:08.20 (Overall)					
	Top Speed [km/h] (Section)	66.2 (1000m)					
	Race State	Finished					

Race 5: LADBROKES RACING CLUB OPEN Handicap - 1300m



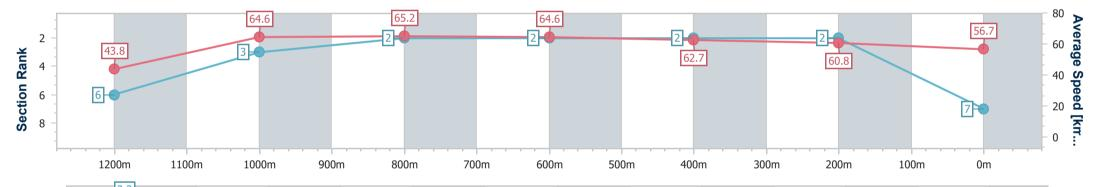
Page 9/10

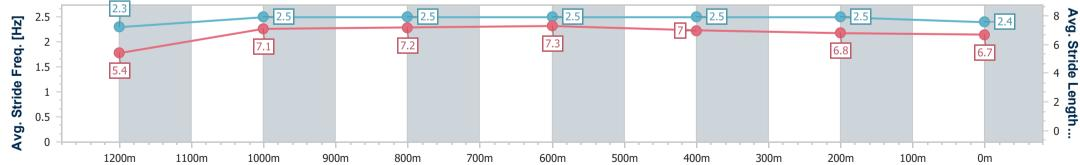
11 March 2024 - 14:12 Track Rating: Soft 6, Weather: Overcast, Rail Position: True

data processed by

Section	Overall	1200m	1000m	800m	600m	400m	200m
Section Times	1:17.94 [7] (0:08.20)	1:09.74 [6] (0:11.21)	0:58.53 [3] (0:11.16)	0:47.37 [2] (0:11.16)	0:36.21 [2] (0:11.57)	0:24.64 [2] (0:11.94)	0:12.70 [2] (0:12.70)
Average Speed [km/h]	43.8	64.6	65.2	64.6	62.7	60.8	56.7
Top Speed [km/h]	63.4	66.2	66.2	65.2	63.7	62.0	60.5
Avg. Dist. to Rail [m]	11.9	4.6	2.7	1.2	1.3	3.8	3.3
Avg. Stride Freq. [Hz]	2.3	2.5	2.5	2.5	2.5	2.5	2.4
Avg. Stride Length [m]	5.4	7.1	7.2	7.3	7.0	6.8	6.7

RACING





Report Created: Mon 11 March 2024 15:36 GMT+10

[] Ranking at each section and finish

-:--- No data available at this section

NA No data available

Horse/Jockey Name	Fanaar
Final Rank	8
Fastest Section Time (Section)	0:08.26 (Overall)
Top Speed [km/h] (Section)	63.8 (1000m)
Race State	Finished

Mackay QLD Professional

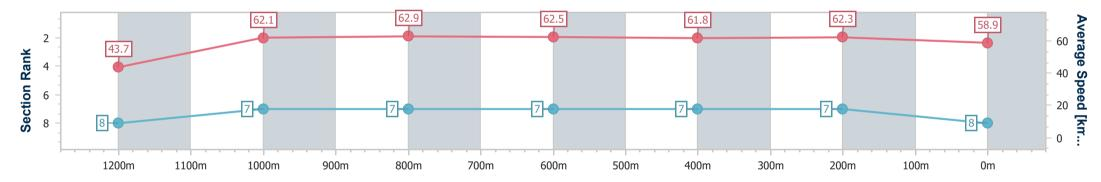
Race 5: LADBROKES RACING CLUB OPEN Handicap - 1300m

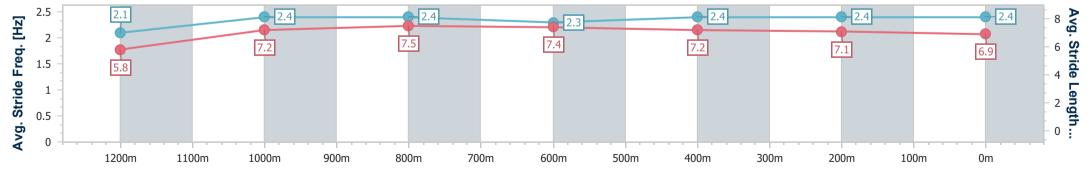


11 March 2024 - 14:12 Track Rating: Soft 6, Weather: Overcast, Rail Position: True

Section	Overall	1200m	1000m	800m	600m	400m	200m
Section Times	1:18.06 [8] (0:08.26)	1:09.80 [8] (0:11.60)	0:58.20 [7] (0:11.34)	0:46.86 [7] (0:11.47)	0:35.39 [7] (0:11.53)	0:23.86 [7] (0:11.59)	0:12.27 [7] (0:12.27)
Average Speed [km/h]	43.7	62.1	62.9	62.5	61.8	62.3	58.9
Top Speed [km/h]	59.0	63.3	63.8	62.8	62.6	63.0	61.3
Avg. Dist. to Rail [m]	6.8	0.7	1.3	1.9	1.2	3.3	4.9
Avg. Stride Freq. [Hz]	2.1	2.4	2.4	2.3	2.4	2.4	2.4
Avg. Stride Length [m]	5.8	7.2	7.5	7.4	7.2	7.1	6.9

RACING





Report Created: Mon 11 March 2024 15:36 GMT+10

[] Ranking at each section and finish

No data available at this section -0----

No data available NA



Page 10/10





Track Rating: Soft 6, Weather: Overcast, Rail Position: True

Secti Field		es				Overall 1:17.88 (0:07.71)	1200m 1:10.17 (0:11.31)	1000m 0:58.86 (0:11.41)	800m 0:47.45 (0:11.69)	600m 0:35.76 (0:12.02)	400m 0:23.74 (0:11.82)	Last 600m 0:35.76	
Ranl	κ Τ/	AB Horse/Jockey	Barrier	Top Speed [km/h]	Fastest Section								Distance Travelled [m]
1	9	EL OF A SENORITA	9	64.7	0:07.71	1:17.88 [1]	1:10.17 [1]	0:58.69 [2]	0:47.18 [4]	0:35.57 [3]	0:23.59 [3]	0:35.57	
		Brooke Johnson		400m	Overall	(0:07.71)	(0:11.48)	(0:11.51)	(0:11.61)	(0:11.98)	(0:11.67)		
2	;	KNOWITALL JACK	3	64.4	0:07.93	1:18.32 [2]	1:10.39 [6]	0:58.89 [7]	0:47.46 [5]	0:35.81 [5]	0:23.89 [4]	0:35.81	+0
		Ryan Wiggins		1000m	Overall	(0:07.93)	(0:11.50)	(0:11.43)	(0:11.65)	(0:11.92)	(0:11.78)		
3	8	B HE'S THE ONE	8	64.8	0:08.05	1:18.65 [3]	1:10.60 [10]	0:58.76 [11]	0:47.26 [10]	0:35.51 [10]	0:23.69 [9]	0:35.51	+2
		Adrian Layt		1000m	Overall	(0:08.05)	(0:11.84)	(0:11.50)	(0:11.75)	(0:11.82)	(0:11.56)		
4	1	5 FOGGY DEW	15	64.4	0:08.01	1:18.67 [4]	1:10.66 [9]	0:58.98 [9]	0:47.55 [9]	0:35.83 [7]	0:24.01 [7]	0:35.83	+2
		Warwick Satherley		1000m	Overall	(0:08.01)	(0:11.68)	(0:11.43)	(0:11.72)	(0:11.82)	(0:11.78)		
5		MARTINI MOMENT	7	66.1	0:07.78	1:18.78 [5]	1:11.00 [2]	0:59.76 [1]	0:48.35 [1]	0:36.66 [1]	0:24.64 [1]	0:36.66	-4
		Nikki Olzard		1200m	Overall	(0:07.78)	(0:11.24)	(0:11.41)	(0:11.69)	(0:12.02)	(0:11.94)		
6	1	1 ORCA	11	64.1	0:07.82	1:18.92 [6]	1:11.10 [3]	0:59.55 [5]	0:48.06 [6]	0:36.40 [6]	0:24.37 [6]	0:36.40	+4
		Chris Whiteley		1200m	Overall	(0:07.82)	(0:11.55)	(0:11.49)	(0:11.66)	(0:12.03)	(0:11.93)		
7	1	4 DIVINE HUNTER	14	64.2	0:07.85	1:18.92 [7]	1:11.07 [4]	0:59.67 [4]	0:48.22 [3]	0:36.46 [4]	0:24.41 [5]	0:36.46	-2
		Georgina Cartwright		1200m	Overall	(0:07.85)	(0:11.40)	(0:11.45)	(0:11.76)	(0:12.05)	(0:11.86)		
8		COLD POWER	1	66.9	0:07.85	1:18.95 [8]	1:11.10 [5]	0:59.70 [3]	0:48.42 [2]	0:36.74 [2]	0:24.81 [2]	0:36.74	+2
		Gabrielle Semmens		1200m	Overall	(0:07.85)	(0:11.40)	(0:11.28)	(0:11.68)	(0:11.93)	(0:11.93)		
9	(OSCAR BRAVO	6	63.7	0:07.99	1:19.15 [9]	1:11.16 [8]	0:59.56 [8]	0:48.07 [7]	0:36.30 [8]	0:24.39 [8]	0:36.30	-4
		Corey Bayliss		1000m	Overall	(0:07.99)	(0:11.60)	(0:11.49)	(0:11.77)	(0:11.91)	(0:11.91)		
10	1	³ ADMIRAL'S DAUGHTER	13	64.0	0:08.25	1:19.40 [10]	1:11.15 [13]	0:59.36 [13]	0:47.75 [13]	0:35.92 [13]	0:24.12 [11]	0:35.92	-1
		Adam Sewell		1000m	Overall	(0:08.25)	(0:11.79)	(0:11.61)	(0:11.83)	(0:11.80)	(0:11.77)		

Scratched: Gracious Garcon (#10), Sheezalittletorque (#12)

Report Created: Mon 11 March 2024 15:42 GMT+1 (Note: Timing is based on position data)

- [] Ranking at each section and finish
- -:--- No data available at this section

NA No data available

SCN Saddle cloth number

DNF Did not finish

DNT Did not track



Page 1/17





Track Rating: Soft 6, Weather: Overcast, Rail Position: True

Secti Field	ion I Time	s				Overall 1:17.88 (0:07.71)	1200m 1:10.17 (0:11.31)	1000m 0:58.86 (0:11.41)	800m 0:47.45 (0:11.69)	600m 0:35.76 (0:12.02)	400m 0:23.74 (0:11.82)	Last 600m 0:35.76	
Ranl	k TA	B Horse/Jockey	Barrier	Top Speed [km/h]	Fastest Section								Distance Travelled [m]
11	2	LIFETIME QUEST	2	65.7	0:07.96	1:20.13 [11]	1:12.17 [7]	1:00.70 [6]	0:49.03 [8]	0:37.13 [9]	0:25.03 [10]	0:37.13	+3
		Ashley Butler		1200m	Overall	(0:07.96)	(0:11.47)	(0:11.67)	(0:11.90)	(0:12.10)	(0:12.04)		
12	5	CAPITAL GIRL	5	64.4	0:08.16	1:20.78 [12]	1:12.62 [12]	1:00.82 [12]	0:49.17 [12]	0:37.30 [12]	0:25.15 [13]	0:37.30	+4
		Nathan Thomas		1000m	Overall	(0:08.16)	(0:11.80)	(0:11.65)	(0:11.87)	(0:12.15)	(0:12.22)		
13	4	MICROWAVE JENNY	4	63.2	0:08.12	1:24.75 [13]	1:16.63 [11]	1:04.88 [10]	0:53.30 [11]	0:41.51 [11]	0:29.28 [12]	0:41.51	-5
		Justin Stanley		1000m	Overall	(0:08.12)	(0:11.75)	(0:11.58)	(0:11.79)	(0:12.23)	(0:13.09)		

Scratched: Gracious Garcon (#10), Sheezalittletorque (#12)

Report Created: Mon 11 March 2024 15:42 GMT+1 (Note: Timing is based on position data)

[] Ranking at each section and finish

-:--.- No data available at this section

NA No data available

SCN Saddle cloth number DNF Did not finish

DNT Did not track



Page 2/17





Track Rating: Soft 6, Weather: Overcast, Rail Position: True

Sectio Field		3				200m 0:11.92 (0:11.92)			Last 600m 0:35.76	
Rank	TAE	B Horse/Jockey	Barrier	Top Speed [km/h]	Fastest Section		Margin			Distance Travelled [m]
1	9	EL OF A SENORITA	9	64.7	0:07.71	0:11.92 [1]	1:17.88		0:35.57	
		Brooke Johnson		400m	Overall	(0:11.92)				
2	3	KNOWITALL JACK	3	64.4	0:07.93	0:12.11 [4]	2.6L		0:35.81	+0
		Ryan Wiggins		1000m	Overall	(0:12.11)				
3	8	HE'S THE ONE	8	64.8	0:08.05	0:12.13 [8]	4.54L		0:35.51	+2
		Adrian Layt		1000m	Overall	(0:12.13)				
4	15	FOGGY DEW	15	64.4	0:08.01	0:12.23 [6]	4.64L		0:35.83	+2
		Warwick Satherley		1000m	Overall	(0:12.23)				
5	7	MARTINI MOMENT	7	66.1	0:07.78	0:12.70 [3]	5.29L		0:36.66	-4
		Nikki Olzard		1200m	Overall	(0:12.70)				
6	11	ORCA	11	64.1	0:07.82	0:12.44 [7]	6.1L		0:36.40	+4
		Chris Whiteley		1200m	Overall	(0:12.44)				
7	14	DIVINE HUNTER	14	64.2	0:07.85	0:12.55 [5]	6.13L		0:36.46	-2
		Georgina Cartwright		1200m	Overall	(0:12.55)				
8	1	COLD POWER	1	66.9	0:07.85	0:12.88 [2]	6.28L		0:36.74	+2
		Gabrielle Semmens		1200m	Overall	(0:12.88)				
9	6	OSCAR BRAVO	6	63.7	0:07.99	0:12.48 [9]	7.49L		0:36.30	-4
		Corey Bayliss		1000m	Overall	(0:12.48)				
10	13	ADMIRAL'S DAUGHTER	13	64.0	0:08.25	0:12.35 [10]	8.92L		0:35.92	-1
		Adam Sewell		1000m	Overall	(0:12.35)				

Scratched: Gracious Garcon (#10), Sheezalittletorque (#12)

Report Created: Mon 11 March 2024 15:42 GMT+1 (Note: Timing is based on position data)

- [] Ranking at each section and finish
- -:--- No data available at this section

NA No data available

SCN Saddle cloth number DNF Did not finish

DNT Did not track



Page 3/17





Track Rating: Soft 6, Weather: Overcast, Rail Position: True

Section Field		5				200m 0:11.92 (0:11.92)			Last 600m 0:35.76	
Rank	TAE	3 Horse/Jockey	Barrier	Top Speed [km/h]	Fastest Section		Margin			Distance Travelled [m]
11	2	LIFETIME QUEST	2	65.7	0:07.96	0:12.99 [11]	13.24L		0:37.13	+3
		Ashley Butler		1200m	Overall	(0:12.99)				
12	5	CAPITAL GIRL	5	64.4	0:08.16	0:12.93 [12]	17.07L		0:37.30	+4
		Nathan Thomas		1000m	Overall	(0:12.93)				
13	4	MICROWAVE JENNY	4	63.2	0:08.12	0:16.19 [13]	40.42L		0:41.51	-5
		Justin Stanley		1000m	Overall	(0:16.19)				

Scratched: Gracious Garcon (#10), Sheezalittletorque (#12)

Report Created: Mon 11 March 2024 15:42 GMT+1 (Note: Timing is based on position data)

[] Ranking at each section and finish

No data available at this section -0-----

No data available NA

SCN Saddle cloth number DNF Did not finish

DNT

Did not track



Page 4/17

Horse/Jockey Name	El Of A Senorita	
Final Rank	1	Mackay QLD Professional
Fastest Section Time (Section)	0:07.71 (Overall)	Race 6: BOOK FOR AMATEURS SATURDAY 11 MAY BENCHMARK 55 Handicap - 1300m
Top Speed [km/h] (Section)	64.7 (400m)	11 March 2024 - 14:51
Race State	Finished	Track Rating: Soft 6, Weather: Overcast, Rail Position: True

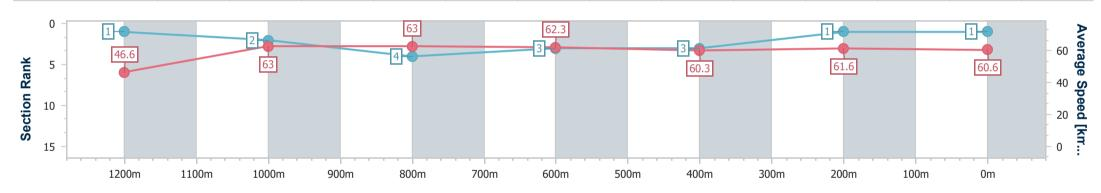
2.3

7.3

speea [km/n] (S	section)	64.7 (400m)					11 M	/larch 2024 - 14	:51		Ooralea Racecourse
State		Finished				Track Rating: Soft 6, Weather: Overcast, Rail Position: True						
Overall	1200m	1000m	800m	600m	400m	200m						
1:17.88 [1] (0:07.71)	1:10.17 [1] (0:11.48)	0:58.69 [2] (0:11.51)	0:47.18 [4] (0:11.61)	0:35.57 [3] (0:11.98)	0:23.59 [3] (0:11.67)	0:11.92 [1] (0:11.92)						
46.6	63.0	63.0	62.3	60.3	61.6	60.6						
61.7	64.6	64.3	63.3	61.2	64.7	63.3						
6.5	2.3	2.5	1.9	0.3	1.5	2.0						

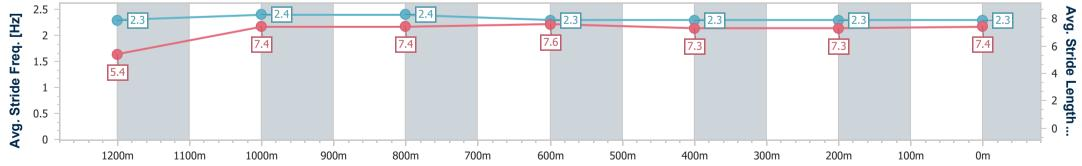
2.3

7.4



2.3

7.3



Report Created: Mon 11 March 2024 15:42 GMT+10

2.3

5.4

2.4

7.4

2.4

7.4

2.3

7.6

Section Section Times

Average Speed [km/h]

Top Speed [km/h]

Avg. Dist. to Rail [m]

Avg. Stride Freq. [Hz]

Avg. Stride Length [m]

[] Ranking at each section and finish

No data available at this section -0----

No data available NA

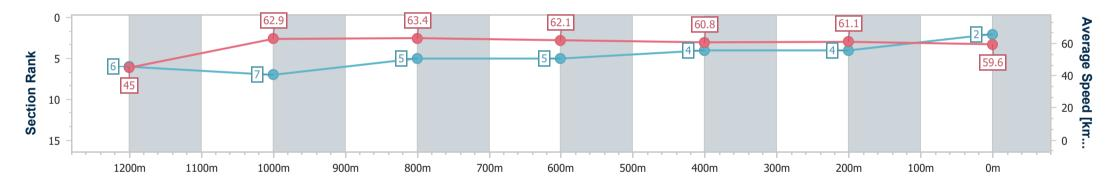


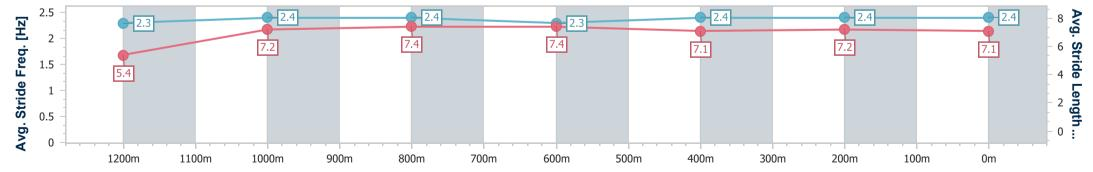
Page 5/17

MACKAY TURF CLUB

Horse/Jockey Name	Knowitall Jack		
Final Rank	2	Mackay QLD Professional	
Fastest Section Time (Section)	0:07.93 (Overall)	Race 6: BOOK FOR AMATEURS SATURDAY 11 MAY BENCHMARK 55 Handicap - 1300m	C.
Top Speed [km/h] (Section)	64.4 (1000m)	11 March 2024 - 14:51	I
Race State	Finished	Track Rating: Soft 6, Weather: Overcast, Rail Position: True	

Section	Overall	1200m	1000m	800m	600m	400m	200m
Section Times	1:18.32 [2] (0:07.93)	1:10.39 [6] (0:11.50)	0:58.89 [7] (0:11.43)	0:47.46 [5] (0:11.65)	0:35.81 [5] (0:11.92)	0:23.89 [4] (0:11.78)	0:12.11 [4] (0:12.11)
Average Speed [km/h]	45.0	62.9	63.4	62.1	60.8	61.1	59.6
Top Speed [km/h]	61.8	64.3	64.4	62.9	62.1	62.9	61.3
Avg. Dist. to Rail [m]	7.4	1.8	1.3	1.2	1.0	2.8	5.0
Avg. Stride Freq. [Hz]	2.3	2.4	2.4	2.3	2.4	2.4	2.4
Avg. Stride Length [m]	5.4	7.2	7.4	7.4	7.1	7.2	7.1





Report Created: Mon 11 March 2024 15:42 GMT+10

[] Ranking at each section and finish

-:--- No data available at this section

NA No data available



Page 6/17

MACKAY TURF CLUB Ooralea Racecourse

Horse/Jockey Name	He's The One		
Final Rank	3	0	Мас
Fastest Section Time (Section)	0:08.05 (Overall)	U	Race 6: BOOK F BENCH
Top Speed [km/h] (Section)	64.8 (1000m)		DENON
Race State	Finished		Track Rating: Soft

Mackay QLD Professional 6: BOOK FOR AMATEURS SATURDAY 11 MAY



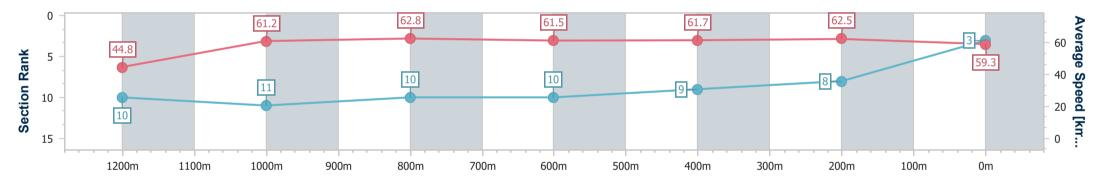


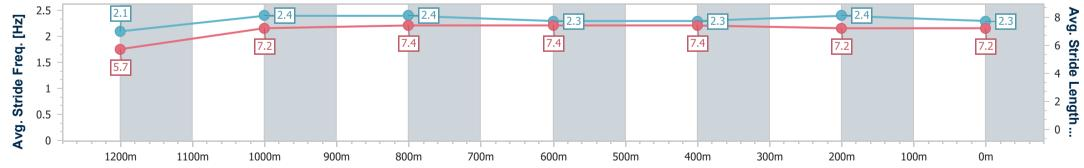
Page 7/17

Track Rating: Soft 6, Weather: Overcast, Rail Position: True

data processed by

Section	Overall	1200m	1000m	800m	600m	400m	200m			
Section Times	1:18.65 [3] (0:08.05)	1:10.60 [10] (0:11.84)	0:58.76 [11] (0:11.50)	0:47.26 [10] (0:11.75)	0:35.51 [10] (0:11.82)	0:23.69 [9] (0:11.56)	0:12.13 [8] (0:12.13)			
Average Speed [km/h]	44.8	61.2	62.8	61.5	61.7	62.5	59.3			
Top Speed [km/h]	58.2	62.4	64.8	62.7	62.3	64.7	62.8			
Avg. Dist. to Rail [m]	10.3	3.4	1.6	1.5	1.2	4.5	6.7			
Avg. Stride Freq. [Hz]	2.1	2.4	2.4	2.3	2.3	2.4	2.3			
Avg. Stride Length [m]	5.7	7.2	7.4	7.4	7.4	7.2	7.2			





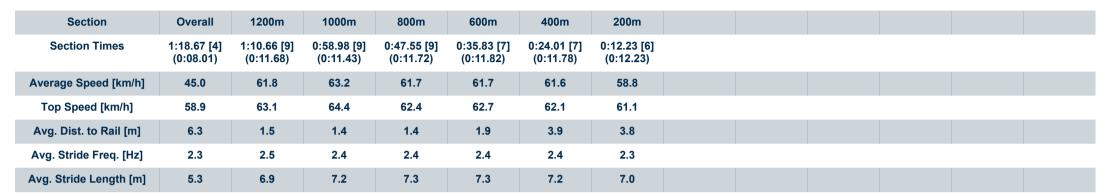
Report Created: Mon 11 March 2024 15:42 GMT+10

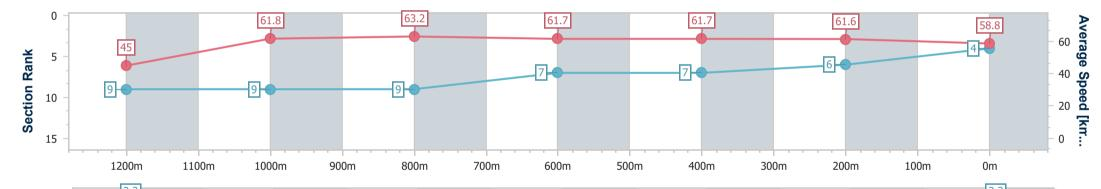
[] Ranking at each section and finish

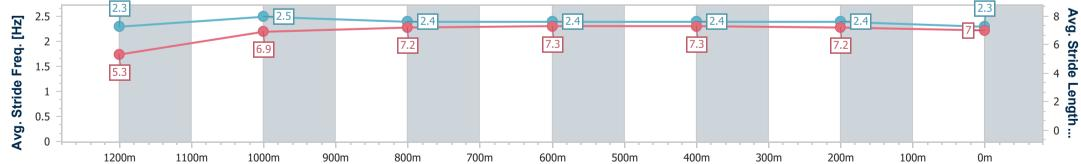
-:--- No data available at this section

NA No data available

Horse/Jockey Name	Foggy Dew		
Final Rank	4		Mackay QLD Professional
Fastest Section Time (Section)	0:08.01 (Overall)	U	Race 6: BOOK FOR AMATEURS SATURDAY 11 MAY BENCHMARK 55 Handicap - 1300m
Top Speed [km/h] (Section)	64.4 (1000m)		11 March 2024 - 14:51
Race State	Finished		Track Rating: Soft 6, Weather: Overcast, Rail Position: True







Report Created: Mon 11 March 2024 15:42 GMT+10

[] Ranking at each section and finish

-:--- No data available at this section

NA No data available

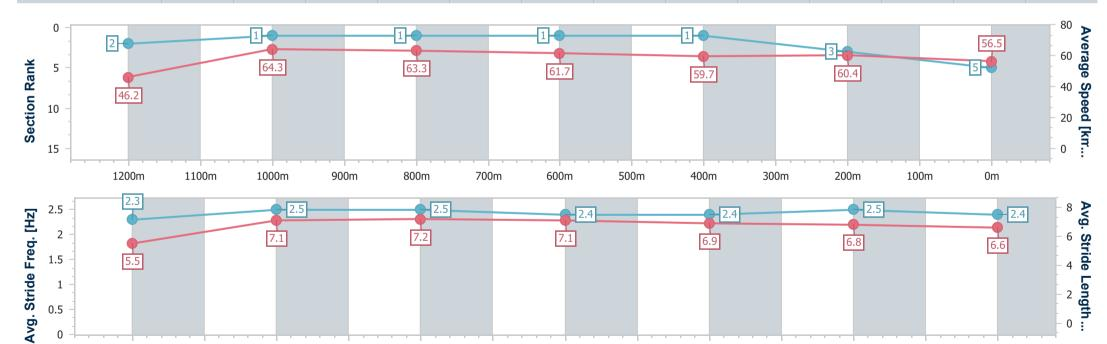


Page 8/17

MACKAY TURF CLUB Ooralea Racecourse

Horse/Jockey Name	Martini Moment			-
Final Rank	5		Mackay QLD Professional	
Fastest Section Time (Section)	0:07.78 (Overall)	DACING	Race 6: BOOK FOR AMATEURS SATURDAY 11 MAY BENCHMARK 55 Handicap - 1300m	5
Top Speed [km/h] (Section)	66.1 (1200m)		11 March 2024 - 14:51	MACKAY TURF CLUB Ooralea Racecourse
Race State	Finished		Track Rating: Soft 6, Weather: Overcast, Rail Position: True	

Section	Overall	1200m	1000m	800m	600m	400m	200m			
Section Times	1:18.78 [5] (0:07.78)	1:11.00 [2] (0:11.24)	0:59.76 [1] (0:11.41)	0:48.35 [1] (0:11.69)	0:36.66 [1] (0:12.02)	0:24.64 [1] (0:11.94)	0:12.70 [3] (0:12.70)			
Average Speed [km/h]	46.2	64.3	63.3	61.7	59.7	60.4	56.5			
Top Speed [km/h]	62.7	66.1	64.7	62.8	61.3	61.0	59.5			
Avg. Dist. to Rail [m]	10.1	2.9	0.7	0.6	0.6	1.3	1.1			
Avg. Stride Freq. [Hz]	2.3	2.5	2.5	2.4	2.4	2.5	2.4			
Avg. Stride Length [m]	5.5	7.1	7.2	7.1	6.9	6.8	6.6			



600m

500m

400m

300m

200m

100m

data processed by

0m

Page 9/17

Report Created: Mon 11 March 2024 15:42 GMT+10

1100m

1000m

900m

800m

700m

[] Ranking at each section and finish

1200m

-:--- No data available at this section

NA No data available

<u> </u>	

Horse/Jockey Name	Orca
Final Rank	6
Fastest Section Time (Section)	0:07.82 (Overall)
Top Speed [km/h] (Section)	64.1 (1200m)
Race State	Finished

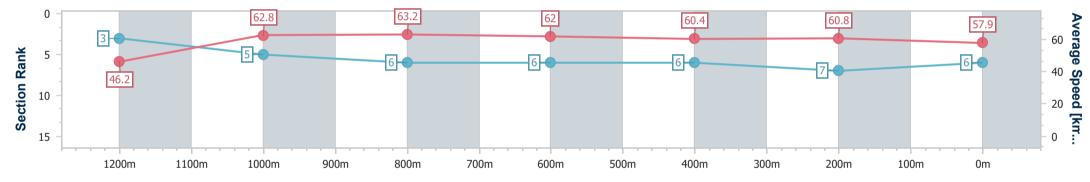


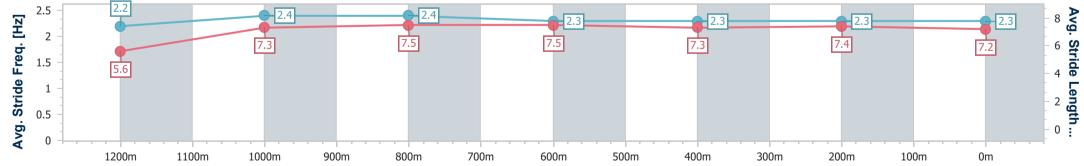


11 March 2024 - 14:51 Track Rating: Soft 6, Weather: Overcast, Rail Position: True

Section	Overall	1200m	1000m	800m	600m	400m	200m			
Section Times	1:18.92 [6] (0:07.82)	1:11.10 [3] (0:11.55)	0:59.55 [5] (0:11.49)	0:48.06 [6] (0:11.66)	0:36.40 [6] (0:12.03)	0:24.37 [6] (0:11.93)	0:12.44 [7] (0:12.44)			
Average Speed [km/h]	46.2	62.8	63.2	62.0	60.4	60.8	57.9			
Top Speed [km/h]	61.7	64.1	63.8	63.0	61.4	61.4	60.5			
Avg. Dist. to Rail [m]	11.8	4.0	2.1	1.7	1.4	4.0	5.5			
Avg. Stride Freq. [Hz]	2.2	2.4	2.4	2.3	2.3	2.3	2.3			
Avg. Stride Length [m]	5.6	7.3	7.5	7.5	7.3	7.4	7.2			

RACING





Report Created: Mon 11 March 2024 15:42 GMT+10

[] Ranking at each section and finish

-:--- No data available at this section

NA No data available



Page 10/17

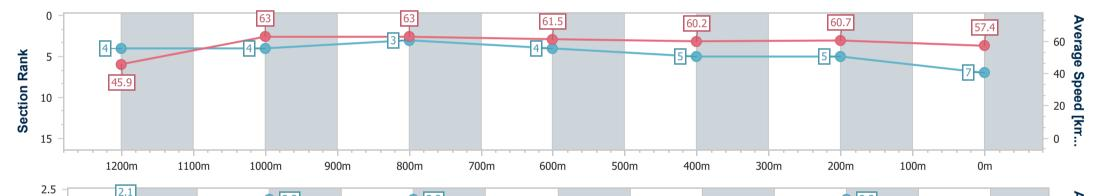
Horse/Jockey Name	Divine Hunter	
Final Rank	7	Mackay QLD Professional
Fastest Section Time (Section)	0:07.85 (Overall)	Race 6: BOOK FOR AMATEURS SATURDAY 11 MAY BENCHMARK 55 Handicap - 1300m
Top Speed [km/h] (Section)	64.2 (1200m)	11 March 2024 - 14:51
Race State	Finished	Track Rating: Soft 6, Weather: Overcast, Rail Position: True

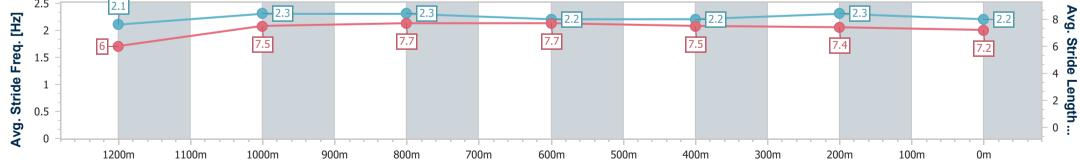


Page 11/17

data processed by

Section	Overall	1200m	1000m	800m	600m	400m	200m		
Section Times	1:18.92 [7] (0:07.85)	1:11.07 [4] (0:11.40)	0:59.67 [4] (0:11.45)	0:48.22 [3] (0:11.76)	0:36.46 [4] (0:12.05)	0:24.41 [5] (0:11.86)	0:12.55 [5] (0:12.55)		
Average Speed [km/h]	45.9	63.0	63.0	61.5	60.2	60.7	57.4		
Top Speed [km/h]	60.5	64.2	64.0	62.5	60.6	61.3	60.3		
Avg. Dist. to Rail [m]	4.8	0.6	0.4	1.5	0.6	1.6	2.4		
Avg. Stride Freq. [Hz]	2.1	2.3	2.3	2.2	2.2	2.3	2.2		
Avg. Stride Length [m	6.0	7.5	7.7	7.7	7.5	7.4	7.2		





Report Created: Mon 11 March 2024 15:42 GMT+10

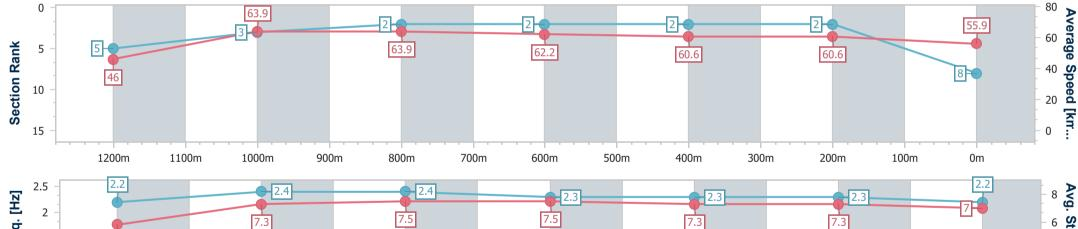
Ranking at each section and finish 11

No data available at this section -0----

NA No data available

Horse/Jockey Name	Cold Power			
Final Rank	8	0	Mackay QLD Professional	Jan Barris
Fastest Section Time (Section)	0:07.85 (Overall)	DACING	Race 6: BOOK FOR AMATEURS SATURDAY 11 MAY BENCHMARK 55 Handicap - 1300m	5
Top Speed [km/h] (Section)	66.9 (1200m)		11 March 2024 - 14:51	MACKAY TURF CLUB Ooralea Racecourse
Race State	Finished		Track Rating: Soft 6, Weather: Overcast, Rail Position: True	

Section	Overall	1200m	1000m	800m	600m	400m	200m			
Section Times	1:18.95 [8] (0:07.85)	1:11.10 [5] (0:11.40)	0:59.70 [3] (0:11.28)	0:48.42 [2] (0:11.68)	0:36.74 [2] (0:11.93)	0:24.81 [2] (0:11.93)	0:12.88 [2] (0:12.88)			
Average Speed [km/h]	46.0	63.9	63.9	62.2	60.6	60.6	55.9			
Top Speed [km/h]	60.4	66.9	65.9	63.3	61.6	61.1	59.3			
Avg. Dist. to Rail [m]	14.0	6.5	1.6	1.7	0.9	3.2	5.4			
Avg. Stride Freq. [Hz]	2.2	2.4	2.4	2.3	2.3	2.3	2.2			
Avg. Stride Length [m]	5.8	7.3	7.5	7.5	7.3	7.3	7.0			



Avg. Stride Length ... Avg. Stride Freq. [Hz] 1.5 5.8 1 0.5 0 1200m 1100m 1000m 900m 800m 700m 600m 500m 400m 300m 200m 100m 0m

Report Created: Mon 11 March 2024 15:42 GMT+10

[] Ranking at each section and finish

-:--- No data available at this section

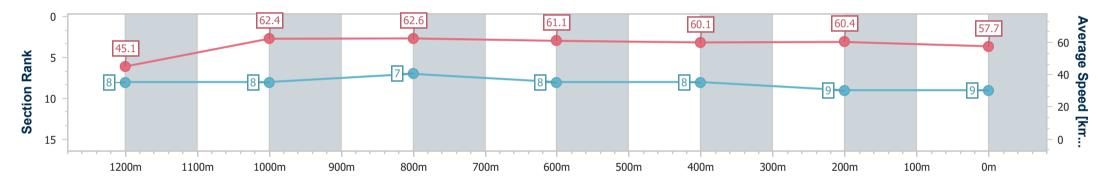
NA No data available

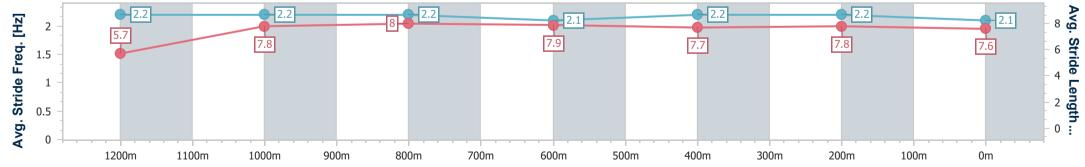


Page 12/17

Horse/Jockey Name	Oscar Bravo		
Final Rank	9	Mackay QLD Professional	
Fastest Section Time (Section)	0:07.99 (Overall)	Race 6: BOOK FOR AMATEURS SATURDAY 11 M BENCHMARK 55 Handicap - 1300m	<i>I</i> AY
Top Speed [km/h] (Section)	63.7 (1000m)	RACING OUDERSLAND DENCHMARK 55 Handlicap - 1500m 11 March 2024 - 14:51	
Race State	Finished	Track Rating: Soft 6, Weather: Overcast, Rail Position	1: True

Section	Overall	1200m	1000m	800m	600m	400m	200m			
Section Times	1:19.15 [9] (0:07.99)	1:11.16 [8] (0:11.60)	0:59.56 [8] (0:11.49)	0:48.07 [7] (0:11.77)	0:36.30 [8] (0:11.91)	0:24.39 [8] (0:11.91)	0:12.48 [9] (0:12.48)			
Average Speed [km/h]	45.1	62.4	62.6	61.1	60.1	60.4	57.7			
Top Speed [km/h]	60.4	63.4	63.7	62.2	60.7	60.9	60.7			
Avg. Dist. to Rail [m]	8.2	2.1	0.3	0.3	0.9	1.5	3.5			
Avg. Stride Freq. [Hz]	2.2	2.2	2.2	2.1	2.2	2.2	2.1			
Avg. Stride Length [m]	5.7	7.8	8.0	7.9	7.7	7.8	7.6			





Report Created: Mon 11 March 2024 15:42 GMT+10

[] Ranking at each section and finish

-:--- No data available at this section

NA No data available



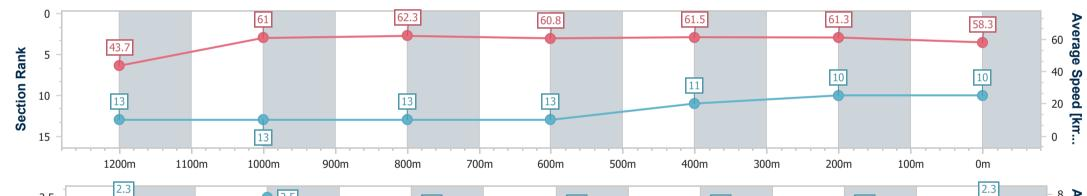
Page 13/17

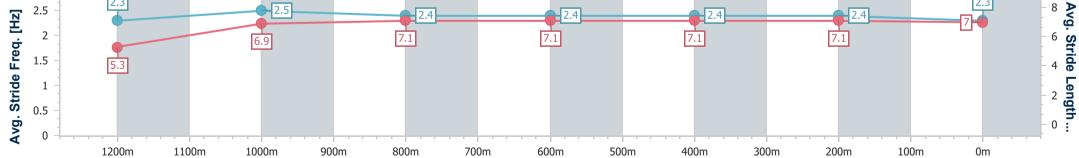
MACKAY TURF CLUB Ooralea Racecourse

Horse/Jockey Name	Admiral's Daughter		
Final Rank	10	0	Mackay QLD Professional
Fastest Section Time (Section)	0:08.25 (Overall)		Race 6: BOOK FOR AMATEURS SATURDAY 11 MAY BENCHMARK 55 Handicap - 1300m
Top Speed [km/h] (Section)	64.0 (1000m)		11 March 2024 - 14:51
Race State	Finished		Track Rating: Soft 6, Weather: Overcast, Rail Position: True



Section	Overall	1200m	1000m	800m	600m	400m	200m			
Section Times	1:19.40 [10] (0:08.25)	1:11.15 [13] (0:11.79)	0:59.36 [13] (0:11.61)	0:47.75 [13] (0:11.83)	0:35.92 [13] (0:11.80)	0:24.12 [11] (0:11.77)	0:12.35 [10] (0:12.35)			
Average Speed [km/h]	43.7	61.0	62.3	60.8	61.5	61.3	58.3			
Top Speed [km/h]	58.4	62.8	64.0	63.8	62.1	62.6	61.1			
Avg. Dist. to Rail [m]	5.6	1.4	0.2	0.4	1.1	3.3	5.0			
Avg. Stride Freq. [Hz]	2.3	2.5	2.4	2.4	2.4	2.4	2.3			
Avg. Stride Length [m]	5.3	6.9	7.1	7.1	7.1	7.1	7.0			





Report Created: Mon 11 March 2024 15:42 GMT+10

Ranking at each section and finish 11

No data available at this section -0----

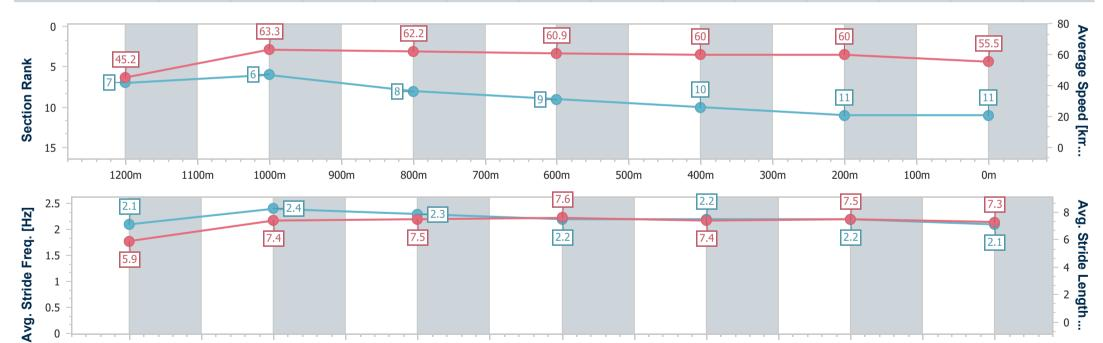
NA No data available



Page 14/17

Horse/Jockey Name	Lifetime Quest			_
Final Rank	11	0	Mackay QLD Professional	
Fastest Section Time (Section)	0:07.96 (Overall)	DACING	Race 6: BOOK FOR AMATEURS SATURDAY 11 MAY BENCHMARK 55 Handicap - 1300m	5
Top Speed [km/h] (Section)	65.7 (1200m)		11 March 2024 - 14:51	MACKAY TURF CLUB Ooralea Racecourse
Race State	Finished		Track Rating: Soft 6, Weather: Overcast, Rail Position: True	

Section	Overall	1200m	1000m	800m	600m	400m	200m			
Section Times	1:20.13 [11] (0:07.96)	1:12.17 [7] (0:11.47)	1:00.70 [6] (0:11.67)	0:49.03 [8] (0:11.90)	0:37.13 [9] (0:12.10)	0:25.03 [10] (0:12.04)	0:12.99 [11] (0:12.99)			
Average Speed [km/h]	45.2	63.3	62.2	60.9	60.0	60.0	55.5			
Top Speed [km/h]	60.3	65.7	64.0	61.5	60.9	60.8	59.5			
Avg. Dist. to Rail [m]	12.4	5.0	2.6	1.9	1.2	3.5	5.8			
Avg. Stride Freq. [Hz]	2.1	2.4	2.3	2.2	2.2	2.2	2.1			
Avg. Stride Length [m]	5.9	7.4	7.5	7.6	7.4	7.5	7.3			



600m

500m

400m

300m

200m

100m

data processed by

0m

Page 15/17

Report Created: Mon 11 March 2024 15:42 GMT+10

1100m

1000m

900m

800m

700m

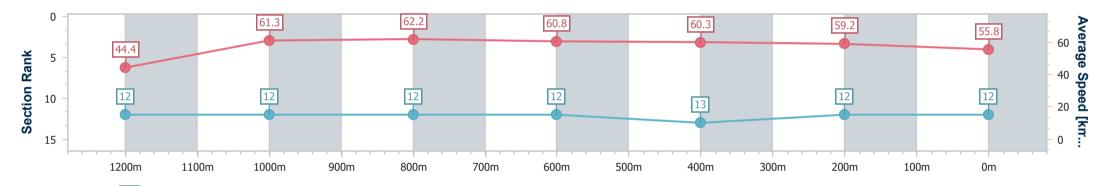
Ranking at each section and finish 11

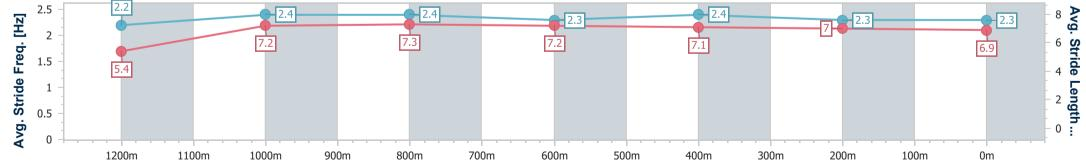
1200m

No data available at this section ------

Mackay QLD Professional Race 6: BOOK FOR AMATEURS SATURDAY 11 MAY BENCHMARK 55 Handicap - 1300m 11 March 2024 - 14:51 Track Rating: Soft 6, Weather: Overcast, Rail Position: True	M
	Race 6: BOOK FOR AMATEURS SATURDAY 11 MAY BENCHMARK 55 Handicap - 1300m 11 March 2024 - 14:51

Section	Overall	1200m	1000m	800m	600m	400m	200m		
Section Times	1:20.78 [12] (0:08.16)	1:12.62 [12] (0:11.80)	1:00.82 [12] (0:11.65)	0:49.17 [12] (0:11.87)	0:37.30 [12] (0:12.15)	0:25.15 [13] (0:12.22)	0:12.93 [12] (0:12.93)		
Average Speed [km/h]	44.4	61.3	62.2	60.8	60.3	59.2	55.8		
Top Speed [km/h]	58.7	62.8	64.4	62.2	62.5	60.3	58.5		
Avg. Dist. to Rail [m]	13.8	3.9	1.7	1.0	2.1	3.2	3.3		
Avg. Stride Freq. [Hz]	2.2	2.4	2.4	2.3	2.4	2.3	2.3		
Avg. Stride Length [m]	5.4	7.2	7.3	7.2	7.1	7.0	6.9		





Report Created: Mon 11 March 2024 15:42 GMT+10

[] Ranking at each section and finish

-:--- No data available at this section

NA No data available

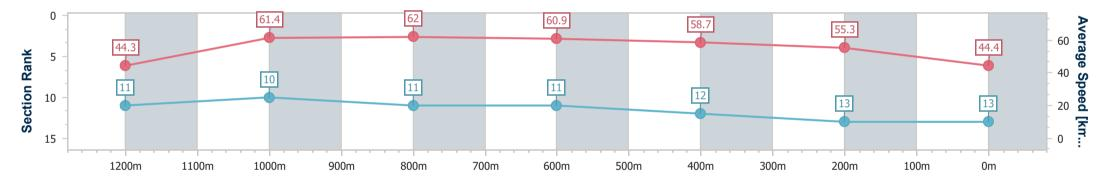


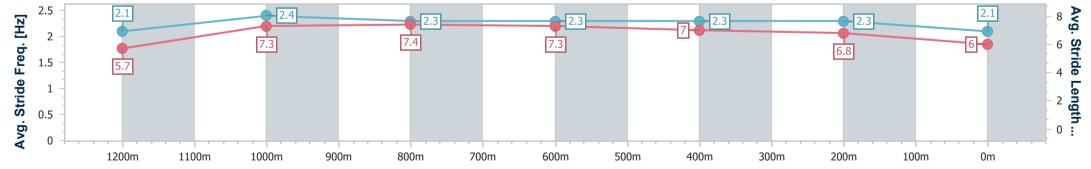
Page 16/17

MACKAY TURF CLUB Ooralea Racecourse

	Horse/Jockey Name	Microwave Jenny			-
	Final Rank	13	0	Mackay QLD Professional	J- Contraction
	Fastest Section Time (Section)	0:08.12 (Overall)	DACING	Race 6: BOOK FOR AMATEURS SATURDAY 11 MAY BENCHMARK 55 Handicap - 1300m	5
Fa	Top Speed [km/h] (Section)	63.2 (1000m)		11 March 2024 - 14:51	MACKAY TURF CLUB Ooralea Racecourse
	Race State	Finished		Track Rating: Soft 6, Weather: Overcast, Rail Position: True	

Section	Overall	1200m	1000m	800m	600m	400m	200m			
Section Times	1:24.75 [13] (0:08.12)	1:16.63 [11] (0:11.75)	1:04.88 [10] (0:11.58)	0:53.30 [11] (0:11.79)	0:41.51 [11] (0:12.23)	0:29.28 [12] (0:13.09)	0:16.19 [13] (0:16.19)			
Average Speed [km/h]	44.3	61.4	62.0	60.9	58.7	55.3	44.4			
Top Speed [km/h]	57.9	62.9	63.2	62.8	60.3	57.9	51.0			
Avg. Dist. to Rail [m]	3.9	0.5	0.5	1.1	0.9	1.7	1.6			
Avg. Stride Freq. [Hz]	2.1	2.4	2.3	2.3	2.3	2.3	2.1			
Avg. Stride Length [m]	5.7	7.3	7.4	7.3	7.0	6.8	6.0			





Report Created: Mon 11 March 2024 15:42 GMT+10

[] Ranking at each section and finish

-:--- No data available at this section

NA No data available



Page 17/17



Mackay QLD Professional Race 7: LADBROKES YARD COMMENTS RATINGS BAND 0 - 55 Handicap - 1050m 11 March 2024 - 15:31



Track Rating: Soft 6, Weather: Overcast, Rail Position: True

Section Field		s				Overall 1:01.58 (0:04.50)	1000m 0:57.08 (0:11.38)	800m 0:45.70 (0:10.98)	600m 0:34.72 (0:11.61)	400m 0:23.11 (0:11.32)	200m 0:11.79 (0:11.79)		Last 600m 0:34.72	
Rank	ΤΑΙ	B Horse/Jockey	Barrier	Top Speed [km/h]	Fastest Section							Margin		Distance Travelled [m]
1	10	LOVE MY LOUIS	10	66.7	0:04.64	1:01.58 [1]	0:56.94 [5]	0:45.52 [4]	0:34.51 [4]	0:22.88 [4]	0:11.68 [3]	1:01.58	0:34.51	
		Chris Whiteley		800m	Overall	(0:04.64)	(0:11.42)	(0:11.01)	(0:11.63)	(0:11.20)	(0:11.68)			
2	1	AIRIT	1	66.2	0:04.50	1:01.66 [2]	0:57.16 [1]	0:45.78 [1]	0:34.76 [2]	0:23.19 [1]	0:11.87 [1]	0.45L	0:34.76	-2
		Justin Stanley		800m	Overall	(0:04.50)	(0:11.38)	(0:11.02)	(0:11.57)	(0:11.32)	(0:11.87)			
3	3	DIAMOND MONEY	3	67.4	0:04.67	1:01.68 [3]	0:57.01 [7]	0:45.40 [5]	0:34.43 [5]	0:22.96 [5]	0:11.50 [5]	0.58L	0:34.43	+2
		Georgina Cartwright		800m	Overall	(0:04.67)	(0:11.61)	(0:10.97)	(0:11.47)	(0:11.46)	(0:11.50)			
4	4	PARA PARK CHANCE	4	67.5	0:04.51	1:01.76 [4]	0:57.25 [2]	0:45.79 [2]	0:34.83 [3]	0:23.18 [3]	0:11.79 [4]	1.02L	0:34.83	+4
		Corey Bayliss		800m	Overall	(0:04.51)	(0:11.46)	(0:10.96)	(0:11.65)	(0:11.39)	(0:11.79)			
5	7	SENSATIONABULL	7	67.0	0:04.69	1:01.88 [5]	0:57.19 [8]	0:45.91 [2]	0:35.02 [1]	0:23.40 [2]	0:12.03 [2]	1.74L	0:35.02	+0
		Nikki Olzard		800m	Overall	(0:04.69)	(0:11.28)	(0:10.89)	(0:11.62)	(0:11.37)	(0:12.03)			
6	6	CHILL OUT MISS	6	66.6	0:04.55	1:02.03 [6]	0:57.48 [3]	0:45.75 [5]	0:34.69 [6]	0:23.24 [6]	0:11.84 [6]	2.65L	0:34.69	+5
		Warwick Satherley		800m	Overall	(0:04.55)	(0:11.73)	(0:11.06)	(0:11.45)	(0:11.40)	(0:11.84)			
7	2	SCHATZI	2	68.0	0:04.72	1:02.56 [7]	0:57.84 [9]	0:46.19 [7]	0:35.16 [8]	0:23.63 [7]	0:12.10 [7]	5.73L	0:35.16	+3
		Brooke Johnson		800m	Overall	(0:04.72)	(0:11.65)	(0:11.03)	(0:11.53)	(0:11.53)	(0:12.10)			
8	5	CHATILLY	5	66.1	0:04.65	1:03.17 [8]	0:58.52 [6]	0:46.79 [8]	0:35.82 [7]	0:24.12 [8]	0:12.26 [8]	9.32L	0:35.82	+0
		Tasha Chambers		800m	Overall	(0:04.65)	(0:11.73)	(0:10.97)	(0:11.70)	(0:11.86)	(0:12.26)			
9	11	COMBAT MISSION	11	66.5	0:04.59	1:03.22 [9]	0:58.63 [4]	0:46.62 [10]	0:35.41 [10]	0:23.85 [10]	0:12.14 [10]	9.6L	0:35.41	+7
		Nathan Thomas		800m	Overall	(0:04.59)	(0:12.01)	(0:11.21)	(0:11.56)	(0:11.71)	(0:12.14)			
10	9	ACT OF ROYALTY	9	66.2	0:04.86	1:03.25 [10]	0:58.39 [10]	0:46.66 [9]	0:35.54 [9]	0:23.91 [9]	0:12.21 [9]	9.78L	0:35.54	+3
		Adam Sewell		800m	Overall	(0:04.86)	(0:11.73)	(0:11.12)	(0:11.63)	(0:11.70)	(0:12.21)			

Scratched: Taormina Rhythm (#8)

Report Created: Mon 11 March 2024 15:49 GMT+1 (Note: Timing is based on position data)

- [] Ranking at each section and finish
- -:--- No data available at this section

NA No data available

SCN Saddle cloth number

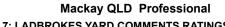
DNF Did not finish

DNT Did not track



Page 1/11

Horse/Jockey Name	Love My Louis
Final Rank	1
Fastest Section Time (Section)	0:04.64 (Overall)
Top Speed [km/h] (Section)	66.7 (800m)
Race State	Finished



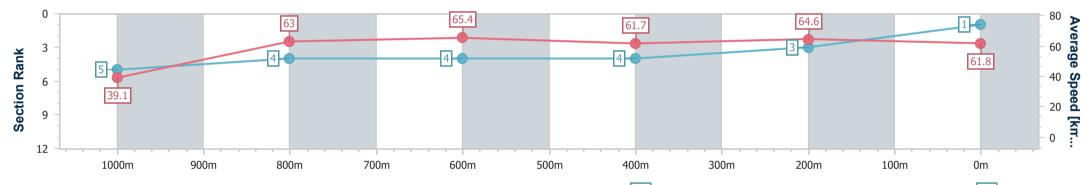
Race 7: LADBROKES YARD COMMENTS RATINGS BAND 0 - 55 Handicap - 1050m

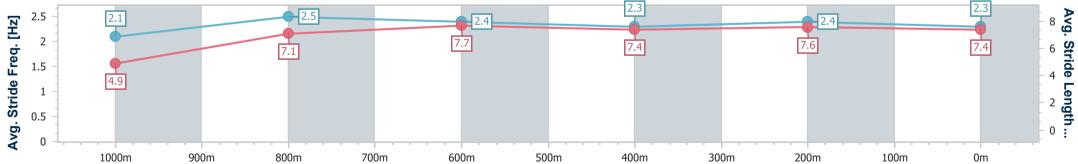


11 March 2024 - 15:31 Track Rating: Soft 6, Weather: Overcast, Rail Position: True

Section	Overall	1000m	800m	600m	400m	200m				
Section Times	1:01.58 [1] (0:04.64)	0:56.94 [5] (0:11.42)	0:45.52 [4] (0:11.01)	0:34.51 [4] (0:11.63)	0:22.88 [4] (0:11.20)	0:11.68 [3] (0:11.68)				
Average Speed [km/h]	39.1	63.0	65.4	61.7	64.6	61.8				
Top Speed [km/h]	54.8	66.1	66.7	63.5	66.4	65.1				
Avg. Dist. to Rail [m]	2.3	0.6	0.6	0.7	3.1	2.7				
Avg. Stride Freq. [Hz]	2.1	2.5	2.4	2.3	2.4	2.3				
Avg. Stride Length [m]	4.9	7.1	7.7	7.4	7.6	7.4				

RACING





Report Created: Mon 11 March 2024 15:49 GMT+10

[] Ranking at each section and finish

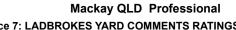
No data available at this section -0----

No data available NA



Page 2/11

Horse/Jockey Name	Airit
Final Rank	2
Fastest Section Time (Section)	0:04.50 (Overall)
Top Speed [km/h] (Section)	66.2 (800m)
Race State	Finished



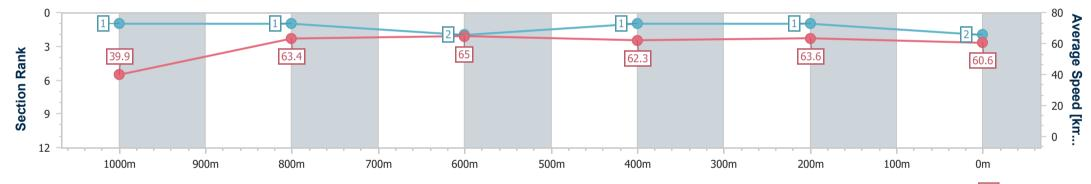
Race 7: LADBROKES YARD COMMENTS RATINGS BAND 0 - 55 Handicap - 1050m

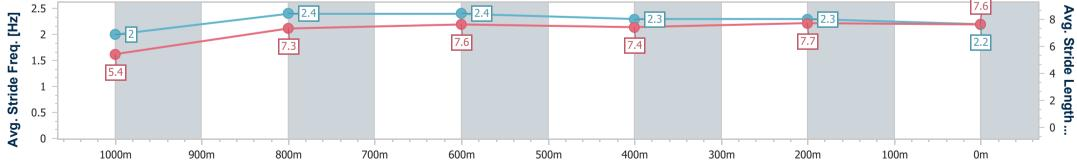


11 March 2024 - 15:31 Track Rating: Soft 6, Weather: Overcast, Rail Position: True

Section	Overall	1000m	800m	600m	400m	200m				
Section Times	1:01.66 [2] (0:04.50)	0:57.16 [1] (0:11.38)	0:45.78 [1] (0:11.02)	0:34.76 [2] (0:11.57)	0:23.19 [1] (0:11.32)	0:11.87 [1] (0:11.87)				
Average Speed [km/h]	39.9	63.4	65.0	62.3	63.6	60.6				
Top Speed [km/h]	53.1	66.2	66.2	63.0	64.3	63.7				
Avg. Dist. to Rail [m]	1.7	0.3	0.5	0.7	1.1	1.2				
Avg. Stride Freq. [Hz]	2.0	2.4	2.4	2.3	2.3	2.2				
Avg. Stride Length [m]	5.4	7.3	7.6	7.4	7.7	7.6				

RACING





Report Created: Mon 11 March 2024 15:49 GMT+10

[] Ranking at each section and finish

-:--- No data available at this section

NA No data available



Page 3/11

1	

Horse/Jockey Name	Diamond Money
Final Rank	3
Fastest Section Time (Section)	0:04.67 (Overall)
Top Speed [km/h] (Section)	67.4 (800m)
Race State	Finished



ce 7: LADBROKES YARD COMMENTS RATINGS BAND 0 - 5 Handicap - 1050m



Page 4/11

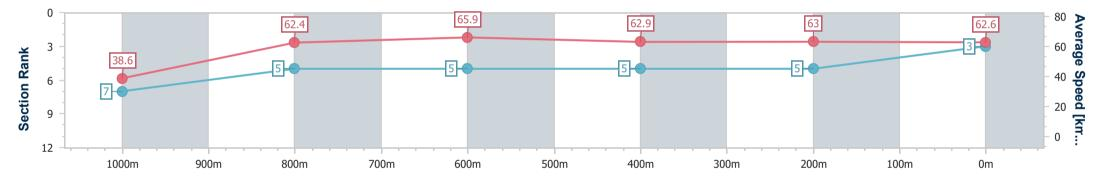
TRIPLESDATA

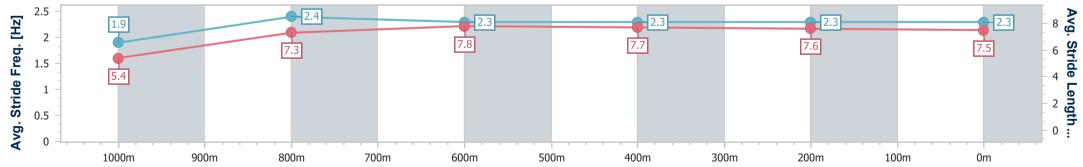
11 March 2024 - 15:31 Track Rating: Soft 6, Weather: Overcast, Rail Position: True

data processed by

Section	Overall	1000m	800m	600m	400m	200m				
Section Times	1:01.68 [3] (0:04.67)	0:57.01 [7] (0:11.61)	0:45.40 [5] (0:10.97)	0:34.43 [5] (0:11.47)	0:22.96 [5] (0:11.46)	0:11.50 [5] (0:11.50)				
Average Speed [km/h]	38.6	62.4	65.9	62.9	63.0	62.6				
Top Speed [km/h]	53.1	66.7	67.4	63.8	64.4	65.4				
Avg. Dist. to Rail [m]	1.1	1.9	1.8	0.5	3.2	3.6				
Avg. Stride Freq. [Hz]	1.9	2.4	2.3	2.3	2.3	2.3				
Avg. Stride Length [m]	5.4	7.3	7.8	7.7	7.6	7.5				

RACING





Report Created: Mon 11 March 2024 15:49 GMT+10

[] Ranking at each section and finish

-:--- No data available at this section

Hors
Fina
Fast
Тор
Race

orse/Jockey Name	Para Park Chance
nal Rank	4
astest Section Time (Section)	0:04.51 (Overall)
op Speed [km/h] (Section)	67.5 (800m)
ace State	Finished



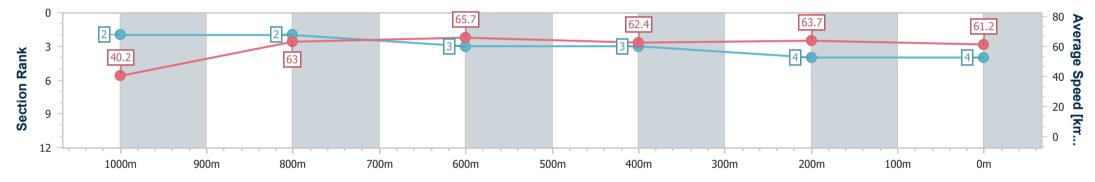
Mackay QLD Professional

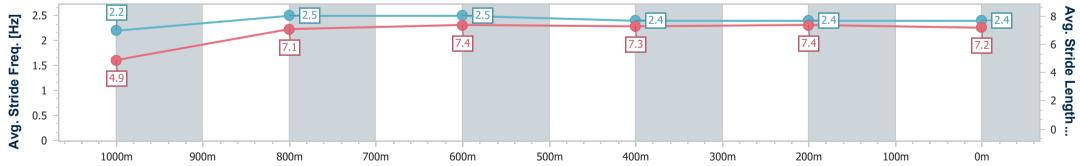
Race 7: LADBROKES YARD COMMENTS RATINGS BAND 0 - 55 Handicap - 1050m



11 March 2024 - 15:31 Track Rating: Soft 6, Weather: Overcast, Rail Position: True

Section	Overall	1000m	800m	600m	400m	200m				
Section Times	1:01.76 [4] (0:04.51)	0:57.25 [2] (0:11.46)	0:45.79 [2] (0:10.96)	0:34.83 [3] (0:11.65)	0:23.18 [3] (0:11.39)	0:11.79 [4] (0:11.79)				
Average Speed [km/h]	40.2	63.0	65.7	62.4	63.7	61.2				
Top Speed [km/h]	54.0	65.7	67.5	62.9	65.0	64.1				
Avg. Dist. to Rail [m]	2.4	2.2	1.0	1.3	4.5	5.7				
Avg. Stride Freq. [Hz]	2.2	2.5	2.5	2.4	2.4	2.4				
Avg. Stride Length [m]	4.9	7.1	7.4	7.3	7.4	7.2				





Report Created: Mon 11 March 2024 15:49 GMT+10

[] Ranking at each section and finish

-:--- No data available at this section

NA No data available



Page 5/11

Horse/Jockey Name	Sensationabull
Final Rank	5
Fastest Section Time (Section)	0:04.69 (Overall)
Top Speed [km/h] (Section)	67.0 (800m)
Race State	Finished



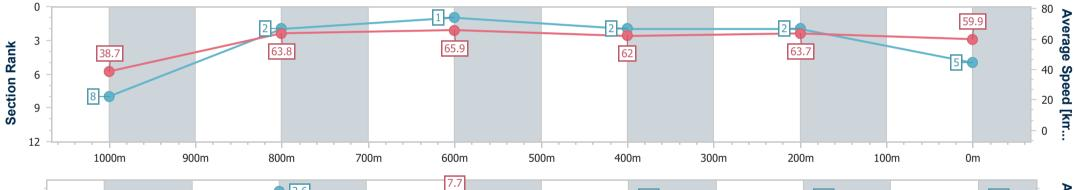
Mackay QLD Professional

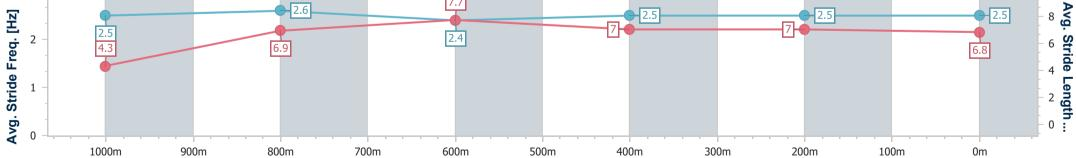
Race 7: LADBROKES YARD COMMENTS RATINGS BAND 0 - 55 Handicap - 1050m 11 March 2024 - 15:31



Track Rating: Soft 6, Weather: Overcast, Rail Position: True

Section	Overall	1000m	800m	600m	400m	200m				
Section Times	1:01.88 [5] (0:04.69)	0:57.19 [8] (0:11.28)	0:45.91 [2] (0:10.89)	0:35.02 [1] (0:11.62)	0:23.40 [2] (0:11.37)	0:12.03 [2] (0:12.03)				
Average Speed [km/h]	38.7	63.8	65.9	62.0	63.7	59.9				
Top Speed [km/h]	55.7	66.7	67.0	63.4	64.9	63.0				
Avg. Dist. to Rail [m]	2.1	0.4	0.7	1.5	2.7	3.5				
Avg. Stride Freq. [Hz]	2.5	2.6	2.4	2.5	2.5	2.5				
Avg. Stride Length [m]	4.3	6.9	7.7	7.0	7.0	6.8				





Report Created: Mon 11 March 2024 15:49 GMT+10

[] Ranking at each section and finish

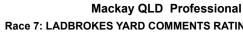
-:--- No data available at this section

NA No data available



Page 6/11

Horse/Jockey Name	Chill Out Miss
Final Rank	6
Fastest Section Time (Section)	0:04.55 (Overall)
Top Speed [km/h] (Section)	66.6 (800m)
Race State	Finished



Race 7: LADBROKES YARD COMMENTS RATINGS BAND 0 - 55 Handicap - 1050m



Page 7/11

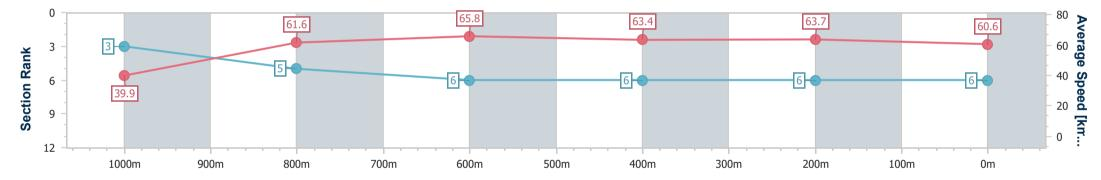
TRIPLESDATA

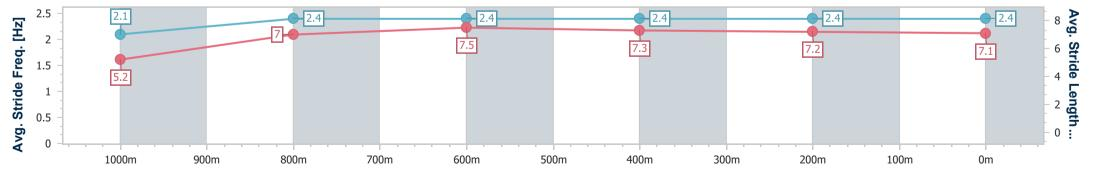
11 March 2024 - 15:31 Track Rating: Soft 6, Weather: Overcast, Rail Position: True

data processed by

Section	Overall	1000m	800m	600m	400m	200m				
Section Times	1:02.03 [6] (0:04.55)	0:57.48 [3] (0:11.73)	0:45.75 [5] (0:11.06)	0:34.69 [6] (0:11.45)	0:23.24 [6] (0:11.40)	0:11.84 [6] (0:11.84)				
Average Speed [km/h]	39.9	61.6	65.8	63.4	63.7	60.6				
Top Speed [km/h]	52.5	66.4	66.6	64.3	64.8	64.0				
Avg. Dist. to Rail [m]	2.6	2.8	2.4	1.2	5.8	7.5				
Avg. Stride Freq. [Hz]	2.1	2.4	2.4	2.4	2.4	2.4				
Avg. Stride Length [m]	5.2	7.0	7.5	7.3	7.2	7.1				

RACING



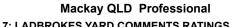


Report Created: Mon 11 March 2024 15:49 GMT+10

[] Ranking at each section and finish

-:--- No data available at this section

Horse/Jockey Name	Schatzi
Final Rank	7
Fastest Section Time (Section)	0:04.72 (Overall)
Top Speed [km/h] (Section)	68.0 (800m)
Race State	Finished



Race 7: LADBROKES YARD COMMENTS RATINGS BAND 0 - 55 Handicap - 1050m



Page 8/11

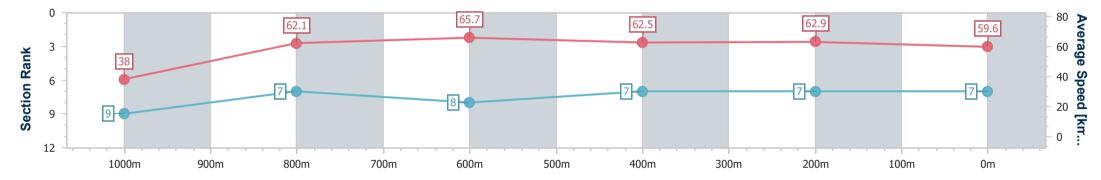
TRIPLESDATA

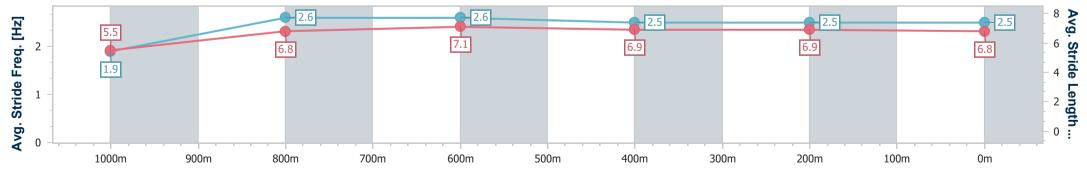
11 March 2024 - 15:31 Track Rating: Soft 6, Weather: Overcast, Rail Position: True

data processed by

Section	Overall	1000m	800m	600m	400m	200m				
Section Times	1:02.56 [7] (0:04.72)	0:57.84 [9] (0:11.65)	0:46.19 [7] (0:11.03)	0:35.16 [8] (0:11.53)	0:23.63 [7] (0:11.53)	0:12.10 [7] (0:12.10)				
Average Speed [km/h]	38.0	62.1	65.7	62.5	62.9	59.6				
Top Speed [km/h]	52.6	64.7	68.0	64.7	64.0	62.7				
Avg. Dist. to Rail [m]	4.3	3.3	0.9	0.7	3.6	3.1				
Avg. Stride Freq. [Hz]	1.9	2.6	2.6	2.5	2.5	2.5				
Avg. Stride Length [m]	5.5	6.8	7.1	6.9	6.9	6.8				

RACING





Report Created: Mon 11 March 2024 15:49 GMT+10

[] Ranking at each section and finish

No data available at this section -0----

No data available NA

Horse/Jockey Name	Chatilly
Final Rank	8
Fastest Section Time (Section)	0:04.65 (Overall)
Top Speed [km/h] (Section)	66.1 (800m)
Race State	Finished



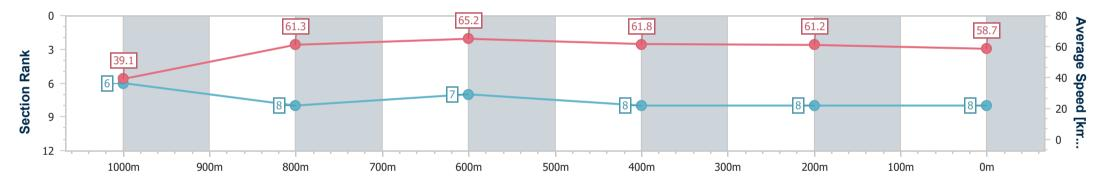
Handicap - 1050m 11 March 2024 - 15:31

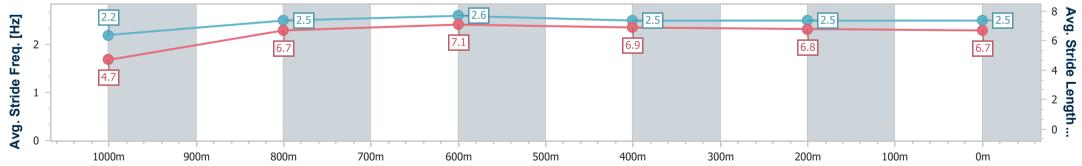


Track Rating: Soft 6, Weather: Overcast, Rail Position: True

Section	Overall	1000m	800m	600m	400m	200m				
Section Times	1:03.17 [8] (0:04.65)	0:58.52 [6] (0:11.73)	0:46.79 [8] (0:10.97)	0:35.82 [7] (0:11.70)	0:24.12 [8] (0:11.86)	0:12.26 [8] (0:12.26)				
Average Speed [km/h]	39.1	61.3	65.2	61.8	61.2	58.7				
Top Speed [km/h]	53.0	64.6	66.1	64.9	62.2	61.3				
Avg. Dist. to Rail [m]	3.8	1.1	0.9	0.8	5.0	5.9				
Avg. Stride Freq. [Hz]	2.2	2.5	2.6	2.5	2.5	2.5				
Avg. Stride Length [m]	4.7	6.7	7.1	6.9	6.8	6.7				

RACING





Report Created: Mon 11 March 2024 15:49 GMT+10

[] Ranking at each section and finish

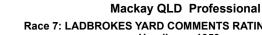
No data available at this section -0----

No data available NA



Page 9/11

Horse/Jockey Name	Combat Mission
Final Rank	9
Fastest Section Time (Section)	0:04.59 (Overall)
Top Speed [km/h] (Section)	66.5 (800m)
Race State	Finished

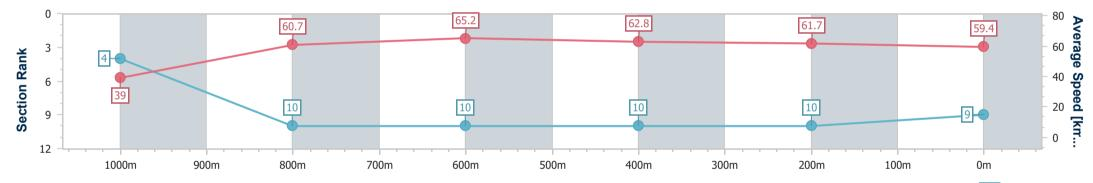


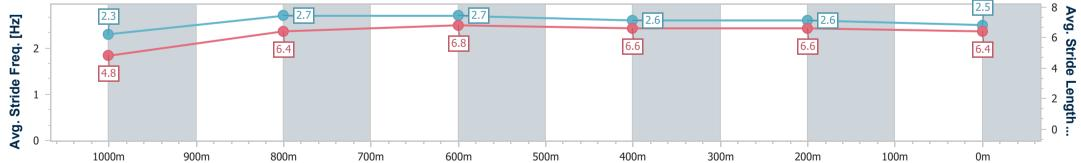
Race 7: LADBROKES YARD COMMENTS RATINGS BAND 0 - 55 Handicap - 1050m



11 March 2024 - 15:31 Track Rating: Soft 6, Weather: Overcast, Rail Position: True

Section	Overall	1000m	800m	600m	400m	200m				
Section Times	1:03.22 [9] (0:04.59)	0:58.63 [4] (0:12.01)	0:46.62 [10] (0:11.21)	0:35.41 [10] (0:11.56)	0:23.85 [10] (0:11.71)	0:12.14 [10] (0:12.14)				
Average Speed [km/h]	39.0	60.7	65.2	62.8	61.7	59.4				
Top Speed [km/h]	50.5	64.8	66.5	64.6	63.2	63.7				
Avg. Dist. to Rail [m]	6.4	6.4	3.2	1.3	3.6	5.0				
Avg. Stride Freq. [Hz]	2.3	2.7	2.7	2.6	2.6	2.5				
Avg. Stride Length [m]	4.8	6.4	6.8	6.6	6.6	6.4				





Report Created: Mon 11 March 2024 15:49 GMT+10

[] Ranking at each section and finish

No data available at this section -0----

No data available NA



Page 10/11

Horse/Jockey Name	Act Of Royalty
Final Rank	10
Fastest Section Time (Section)	0:04.86 (Overall)
Top Speed [km/h] (Section)	66.2 (800m)
Race State	Finished

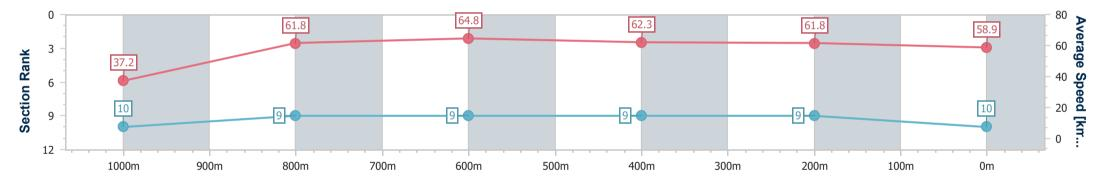


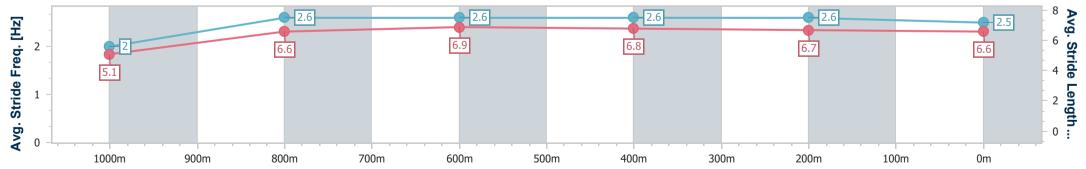
Mackay QLD Professional Race 7: LADBROKES YARD COMMENTS RATINGS BAND 0 - 55 Handicap - 1050m



11 March 2024 - 15:31 Track Rating: Soft 6, Weather: Overcast, Rail Position: True

Section	Overall	1000m	800m	600m	400m	200m				
Section Times	1:03.25 [10] (0:04.86)	0:58.39 [10] (0:11.73)	0:46.66 [9] (0:11.12)	0:35.54 [9] (0:11.63)	0:23.91 [9] (0:11.70)	0:12.21 [9] (0:12.21)				
Average Speed [km/h]	37.2	61.8	64.8	62.3	61.8	58.9				
Top Speed [km/h]	51.1	65.6	66.2	64.0	62.8	61.5				
Avg. Dist. to Rail [m]	2.6	2.7	1.4	0.7	2.5	3.2				
Avg. Stride Freq. [Hz]	2.0	2.6	2.6	2.6	2.6	2.5				
Avg. Stride Length [m]	5.1	6.6	6.9	6.8	6.7	6.6				





Report Created: Mon 11 March 2024 15:49 GMT+10

[] Ranking at each section and finish

-:--- No data available at this section

NA No data available



Page 11/11



Mackay QLD Professional Race 8: RACING AGAIN TUESDAY 19TH MARCH RATINGS BAND 0 - 55 Handicap - 1050m 11 March 2024 - 16:17



Track Rating: Soft 6, Weather: Overcast, Rail Position: True

Section Field		s				Overall 1:02.04 (0:04.41)	1000m 0:57.63 (0:11.16)	800m 0:46.47 (0:10.95)	600m 0:35.52 (0:11.59)	400m 0:23.93 (0:11.83)	200m 0:12.10 (0:12.10)		Last 600m 0:35.52	
Rank	TA	B Horse/Jockey	Barrier	Top Speed [km/h]	Fastest Section							Margin		Distance Travelled [m]
1	8	BRAVE MISSILE	8	68.3	0:04.56	1:02.04 [1]	0:57.48 [6]	0:46.21 [5]	0:35.36 [4]	0:23.70 [4]	0:11.95 [4]	1:02.04	0:35.36	
		Nathan Thomas		800m	Overall	(0:04.56)	(0:11.27)	(0:10.85)	(0:11.66)	(0:11.75)	(0:11.95)			
2	2	BOOMALINA	2	66.9	0:04.42	1:02.06 [2]	0:57.64 [2]	0:46.34 [3]	0:35.48 [2]	0:23.75 [3]	0:12.03 [3]	0.13L	0:35.48	+0
		Adam Sewell		800m	Overall	(0:04.42)	(0:11.30)	(0:10.86)	(0:11.73)	(0:11.72)	(0:12.03)			
3	3	BICEPS	3	67.9	0:04.85	1:02.29 [3]	0:57.44 [9]	0:46.08 [8]	0:35.23 [8]	0:23.68 [7]	0:12.10 [5]	1.49L	0:35.23	+1
		Warwick Satherley		800m	Overall	(0:04.85)	(0:11.36)	(0:10.85)	(0:11.55)	(0:11.58)	(0:12.10)			
4	6	ICE SKATER	6	68.6	0:05.57	1:02.44 [4]	0:56.87 [10]	0:45.79 [10]	0:35.24 [9]	0:23.76 [8]	0:12.16 [6]	2.37L	0:35.24	-7
		Chris McIver		1000m	Overall	(0:05.57)	(0:11.08)	(0:10.55)	(0:11.48)	(0:11.60)	(0:12.16)			
5	4	ARROGANT HEART	4	68.0	0:04.49	1:02.56 [5]	0:58.07 [4]	0:46.90 [2]	0:35.96 [3]	0:24.45 [1]	0:12.60 [2]	3.08L	0:35.96	-3
		Gabrielle Semmens		800m	Overall	(0:04.49)	(0:11.17)	(0:10.94)	(0:11.51)	(0:11.85)	(0:12.60)			
6	5	TORQUE NOWOR NEVER	5	67.6	0:04.44	1:02.56 [6]	0:58.12 [3]	0:46.99 [1]	0:36.04 [1]	0:24.45 [2]	0:12.62 [1]	3.08L	0:36.04	-6
		Corey Bayliss		1000m	Overall	(0:04.44)	(0:11.13)	(0:10.95)	(0:11.59)	(0:11.83)	(0:12.62)			
7	9	BOOVEY	9	66.1	0:04.49	1:03.07 [7]	0:58.58 [4]	0:47.11 [6]	0:36.15 [6]	0:24.52 [5]	0:12.66 [7]	6.07L	0:36.15	-4
		Georgina Cartwright		800m	Overall	(0:04.49)	(0:11.47)	(0:10.96)	(0:11.63)	(0:11.86)	(0:12.66)			
8	1	VOLARCHI	1	67.3	0:04.64	1:03.14 [8]	0:58.50 [7]	0:46.96 [7]	0:36.10 [7]	0:24.36 [9]	0:12.48 [9]	6.49L	0:36.10	+3
		Nikki Olzard		1000m	Overall	(0:04.64)	(0:11.54)	(0:10.86)	(0:11.74)	(0:11.88)	(0:12.48)			
9	7	BIG ROCKET	7	67.0	0:04.41	1:03.69 [9]	0:59.28 [1]	0:47.93 [4]	0:36.84 [5]	0:25.12 [6]	0:13.04 [8]	9.73L	0:36.84	+2
		Chris Whiteley		1000m	Overall	(0:04.41)	(0:11.35)	(0:11.09)	(0:11.72)	(0:12.08)	(0:13.04)			
10	10	SHESABOMB	10	67.4	0:04.81	1:03.75 [10]	0:58.94 [8]	0:47.45 [9]	0:36.53 [10]	0:24.80 [10]	0:12.68 [10]	10.05L	0:36.53	+1
		Nicole Seymour		1000m	Overall	(0:04.81)	(0:11.49)	(0:10.92)	(0:11.73)	(0:12.12)	(0:12.68)			

Scratched: Just Frank (#11)

Report Created: Mon 11 March 2024 16:36 GMT+1 (Note: Timing is based on position data)

- [] Ranking at each section and finish
- -:--.-- No data available at this section

NA No data available

SCN Saddle cloth number

DNF Did not finish

DNT Did not track



Page 1/11

Horse/Jockey Name	Brave Missile
Final Rank	1
Fastest Section Time (Section)	0:04.56 (Overall)
Top Speed [km/h] (Section)	68.3 (800m)
Race State	Finished

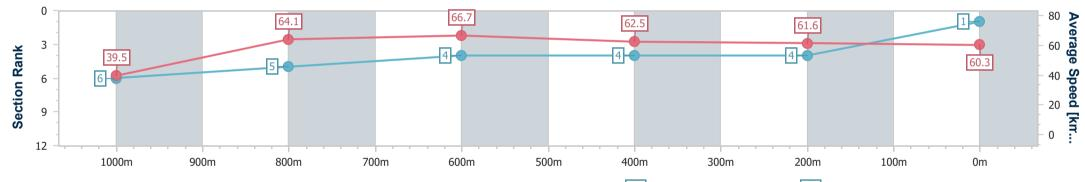


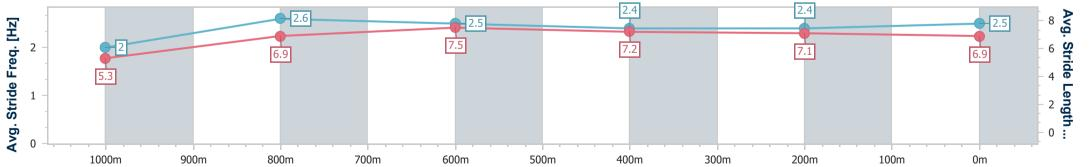


Track Rating: Soft 6, Weather: Overcast, Rail Position: True

Section	Overall	1000m	800m	600m	400m	200m				
Section Times	1:02.04 [1] (0:04.56)	0:57.48 [6] (0:11.27)	0:46.21 [5] (0:10.85)	0:35.36 [4] (0:11.66)	0:23.70 [4] (0:11.75)	0:11.95 [4] (0:11.95)				
Average Speed [km/h]	39.5	64.1	66.7	62.5	61.6	60.3				
Top Speed [km/h]	53.3	68.0	68.3	64.9	62.5	62.6				
Avg. Dist. to Rail [m]	2.2	1.3	1.7	1.7	3.9	6.4				
Avg. Stride Freq. [Hz]	2.0	2.6	2.5	2.4	2.4	2.5				
Avg. Stride Length [m]	5.3	6.9	7.5	7.2	7.1	6.9				

RACING





Report Created: Mon 11 March 2024 16:36 GMT+10

[] Ranking at each section and finish

-:--- No data available at this section

NA No data available



Page 2/11

Horse/Jockey Name	Boomalina
Final Rank	2
Fastest Section Time (Section)	0:04.42 (Overall)
Top Speed [km/h] (Section)	66.9 (800m)
Race State	Finished



Mackay QLD Professional **Race 8: RACING AGAIN TUESDAY 19TH MARCH RATINGS** BAND 0 - 55 Handicap - 1050m 11 March 2024 - 16:17



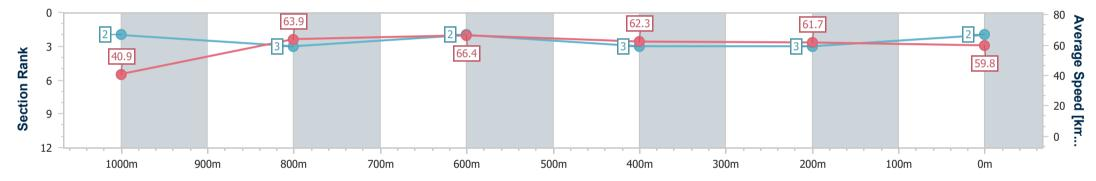
Page 3/11

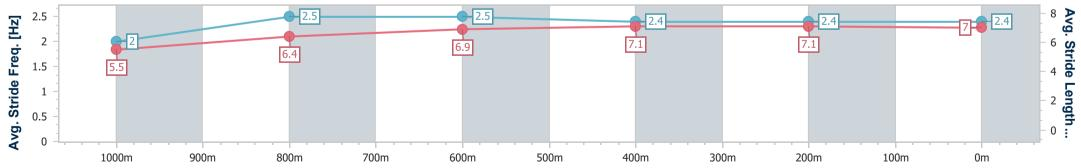
TRIPLESDATA

Track Rating: Soft 6, Weather: Overcast, Rail Position: True

data processed by

Section	Overall	1000m	800m	600m	400m	200m				
Section Times	1:02.06 [2] (0:04.42)	0:57.64 [2] (0:11.30)	0:46.34 [3] (0:10.86)	0:35.48 [2] (0:11.73)	0:23.75 [3] (0:11.72)	0:12.03 [3] (0:12.03)				
Average Speed [km/h]	40.9	63.9	66.4	62.3	61.7	59.8				
Top Speed [km/h]	53.6	66.3	66.9	64.6	63.3	63.1				
Avg. Dist. to Rail [m]	1.1	0.8	0.5	2.3	2.8	3.5				
Avg. Stride Freq. [Hz]	2.0	2.5	2.5	2.4	2.4	2.4				
Avg. Stride Length [m]	5.5	6.4	6.9	7.1	7.1	7.0				





Report Created: Mon 11 March 2024 16:36 GMT+10

[] Ranking at each section and finish

No data available at this section $\{a_i^*\}_{i=1,\dots,n-1}$

No data available NA

E

Т

lorse/Jockey Name	Biceps
Final Rank	3
Fastest Section Time (Section)	0:04.85 (Overall)
[op Speed [km/h] (Section)	67.9 (800m)
Race State	Finished

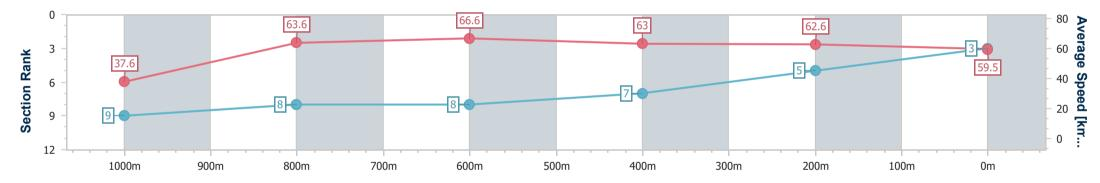


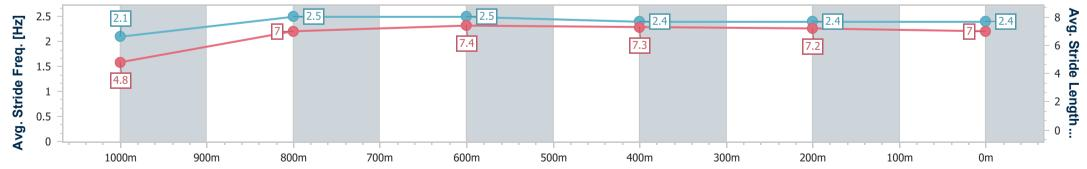
Mackay QLD Professional Race 8: RACING AGAIN TUESDAY 19TH MARCH RATINGS BAND 0 - 55 Handicap - 1050m 11 March 2024 - 16:17



Track Rating: Soft 6, Weather: Overcast, Rail Position: True

	Section	Overall	1000m	800m	600m	400m	200m			
	Section Times	1:02.29 [3] (0:04.85)	0:57.44 [9] (0:11.36)	0:46.08 [8] (0:10.85)	0:35.23 [8] (0:11.55)	0:23.68 [7] (0:11.58)	0:12.10 [5] (0:12.10)			
A	verage Speed [km/h]	37.6	63.6	66.6	63.0	62.6	59.5			
	Top Speed [km/h]	52.5	67.5	67.9	65.7	63.2	62.7			
	Avg. Dist. to Rail [m]	1.9	1.1	2.0	1.1	3.1	5.0			
	vg. Stride Freq. [Hz]	2.1	2.5	2.5	2.4	2.4	2.4			
A	vg. Stride Length [m]	4.8	7.0	7.4	7.3	7.2	7.0			





Report Created: Mon 11 March 2024 16:36 GMT+10

[] Ranking at each section and finish

-:--- No data available at this section

NA No data available



Page 4/11

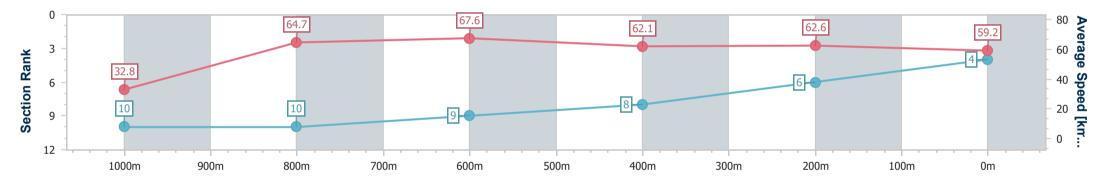
Horse/Jockey Name	Ice Skater					
Final Rank	4					
Fastest Section Time (Section)	0:05.57 (Overall)					
Top Speed [km/h] (Section)	68.6 (1000m)					
Race State	Finished					

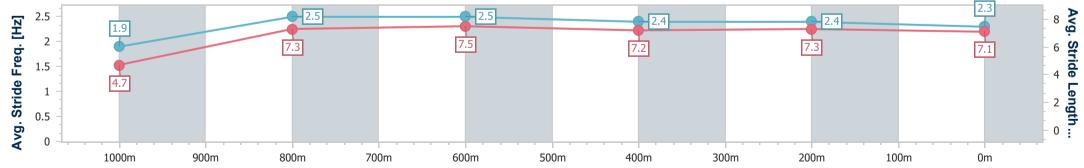




Track Rating: Soft 6, Weather: Overcast, Rail Position: True

Section	Overall	1000m	800m	600m	400m	200m
Section Times	1:02.44 [4] (0:05.57)	0:56.87 [10] (0:11.08)	0:45.79 [10] (0:10.55)	0:35.24 [9] (0:11.48)	0:23.76 [8] (0:11.60)	0:12.16 [6] (0:12.16)
Average Speed [km/h]	32.8	64.7	67.6	62.1	62.6	59.2
Top Speed [km/h]	54.0	68.6	68.5	65.7	63.4	61.8
Avg. Dist. to Rail [m]	0.3	1.3	2.6	1.5	5.2	8.3
Avg. Stride Freq. [Hz]	1.9	2.5	2.5	2.4	2.4	2.3
Avg. Stride Length [m]	4.7	7.3	7.5	7.2	7.3	7.1





Report Created: Mon 11 March 2024 16:36 GMT+10

[] Ranking at each section and finish

-:--- No data available at this section

NA No data available



Page 5/11

Horse/Jockey Name	Arrogant Heart					
Final Rank	5					
Fastest Section Time (Section)	0:04.49 (Overall)					
Top Speed [km/h] (Section)	68.0 (800m)					
Race State	Finished					





Page 6/11

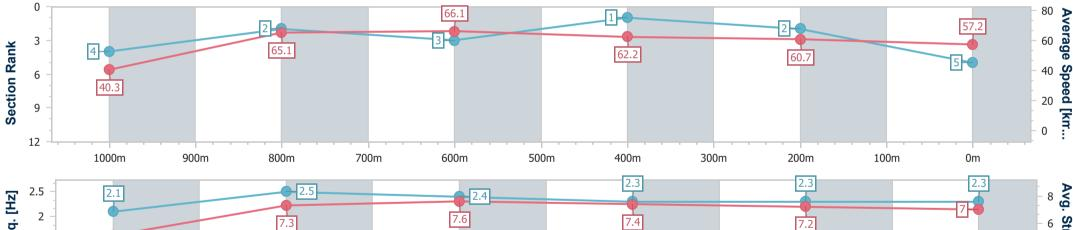
TRIPLESDATA

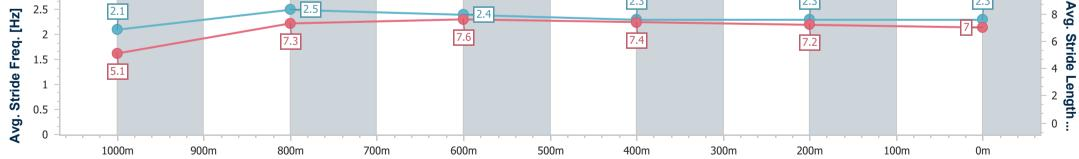
Track Rating: Soft 6, Weather: Overcast, Rail Position: True

data processed by

Section	Overall	1000m	800m	600m	400m	200m				
Section Times	1:02.56 [5] (0:04.49)	0:58.07 [4] (0:11.17)	0:46.90 [2] (0:10.94)	0:35.96 [3] (0:11.51)	0:24.45 [1] (0:11.85)	0:12.60 [2] (0:12.60)				
Average Speed [km/h]	40.3	65.1	66.1	62.2	60.7	57.2				
Top Speed [km/h]	54.8	67.7	68.0	65.4	62.2	60.3				
Avg. Dist. to Rail [m]	4.9	4.3	1.5	0.9	1.9	4.5				
Avg. Stride Freq. [Hz]	2.1	2.5	2.4	2.3	2.3	2.3				
Avg. Stride Length [m]	5.1	7.3	7.6	7.4	7.2	7.0				

RACING





Report Created: Mon 11 March 2024 16:36 GMT+10

[] Ranking at each section and finish

-:--- No data available at this section

Horse/Jockey Name	Torque Nowor Never					
Final Rank	6					
Fastest Section Time (Section)	0:04.44 (Overall)					
Top Speed [km/h] (Section)	67.6 (1000m)					
Race State	Finished					



Mackay QLD Professional Race 8: RACING AGAIN TUESDAY 19TH MARCH RATINGS BAND 0 - 55 Handicap - 1050m 11 March 2024 - 16:17



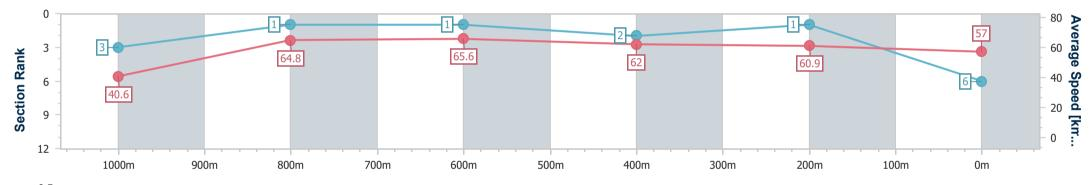
Page 7/11

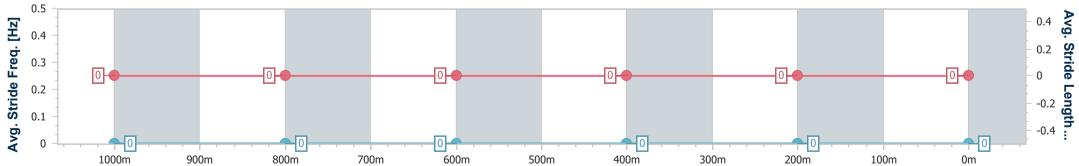
TRIPLESDATA

Track Rating: Soft 6, Weather: Overcast, Rail Position: True

data processed by

Section	Overall	1000m	800m	600m	400m	200m				
Section Times	1:02.56 [6] (0:04.44)	0:58.12 [3] (0:11.13)	0:46.99 [1] (0:10.95)	0:36.04 [1] (0:11.59)	0:24.45 [2] (0:11.83)	0:12.62 [1] (0:12.62)				
Average Speed [km/h]	40.6	64.8	65.6	62.0	60.9	57.0				
Top Speed [km/h]	54.7	67.6	67.6	63.8	61.6	61.3				
Avg. Dist. to Rail [m]	1.0	1.1	0.4	0.5	0.7	1.2				
Avg. Stride Freq. [Hz]										
Avg. Stride Length [m]										





Report Created: Mon 11 March 2024 16:36 GMT+10

[] Ranking at each section and finish

-:--- No data available at this section

E

Т

lorse/Jockey Name	Boovey
Final Rank	7
Fastest Section Time (Section)	0:04.49 (Overall)
[op Speed [km/h] (Section)	66.1 (800m)
Race State	Finished

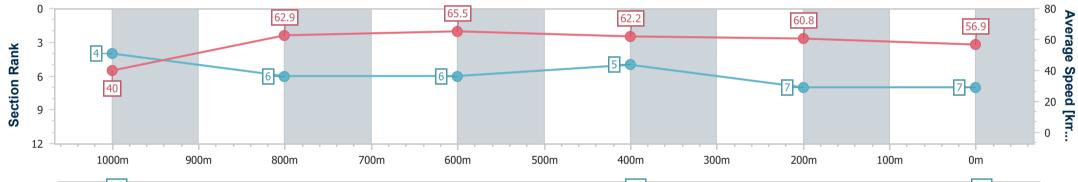


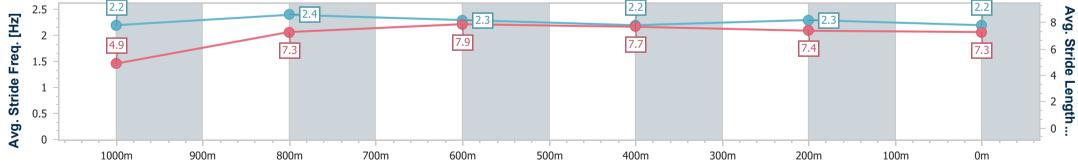
Mackay QLD Professional Race 8: RACING AGAIN TUESDAY 19TH MARCH RATINGS BAND 0 - 55 Handicap - 1050m 11 March 2024 - 16:17



Track Rating: Soft 6, Weather: Overcast, Rail Position: True

Section	Overall	1000m	800m	600m	400m	200m
Section Times	1:03.07 [7] (0:04.49)	0:58.58 [4] (0:11.47)	0:47.11 [6] (0:10.96)	0:36.15 [6] (0:11.63)	0:24.52 [5] (0:11.86)	0:12.66 [7] (0:12.66)
Average Speed [km/h]	40.0	62.9	65.5	62.2	60.8	56.9
Top Speed [km/h]	52.6	65.9	66.1	64.7	61.8	60.4
Avg. Dist. to Rail [m]	2.3	0.4	0.3	0.8	2.7	3.6
Avg. Stride Freq. [Hz]	2.2	2.4	2.3	2.2	2.3	2.2
Avg. Stride Length [m]	4.9	7.3	7.9	7.7	7.4	7.3





Report Created: Mon 11 March 2024 16:36 GMT+10

[] Ranking at each section and finish

-:--- No data available at this section

NA No data available



Page 8/11

Horse/Jockey Name	Volarchi
Final Rank	8
Fastest Section Time (Section)	0:04.64 (Overall)
Top Speed [km/h] (Section)	67.3 (1000m)
Race State	Finished

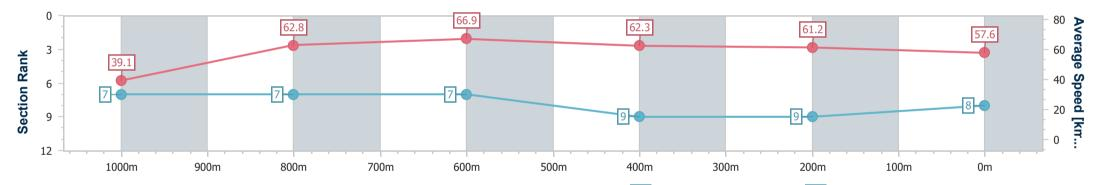


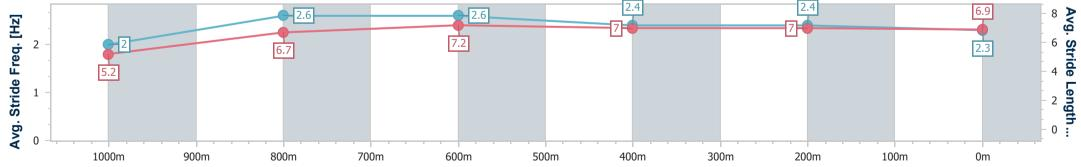
Mackay QLD Professional **Race 8: RACING AGAIN TUESDAY 19TH MARCH RATINGS** BAND 0 - 55 Handicap - 1050m 11 March 2024 - 16:17



Track Rating: Soft 6, Weather: Overcast, Rail Position: True

Section	Overall	1000m	800m	600m	400m	200m	
Section Times	1:03.14 [8] (0:04.64)	0:58.50 [7] (0:11.54)	0:46.96 [7] (0:10.86)	0:36.10 [7] (0:11.74)	0:24.36 [9] (0:11.88)	0:12.48 [9] (0:12.48)	
Average Speed [km/h]	39.1	62.8	66.9	62.3	61.2	57.6	
Top Speed [km/h]	51.8	67.3	67.3	65.2	62.4	61.4	
Avg. Dist. to Rail [m]	3.5	2.9	2.5	2.5	4.7	4.0	
Avg. Stride Freq. [Hz]	2.0	2.6	2.6	2.4	2.4	2.3	
Avg. Stride Length [m]	5.2	6.7	7.2	7.0	7.0	6.9	





Report Created: Mon 11 March 2024 16:36 GMT+10

[] Ranking at each section and finish

No data available at this section -0----

No data available NA



Page 9/11

1	

Horse/Jockey Name	Big Rocket
Final Rank	9
Fastest Section Time (Section)	0:04.41 (Overall)
Top Speed [km/h] (Section)	67.0 (1000m)
Race State	Finished





Page 10/11

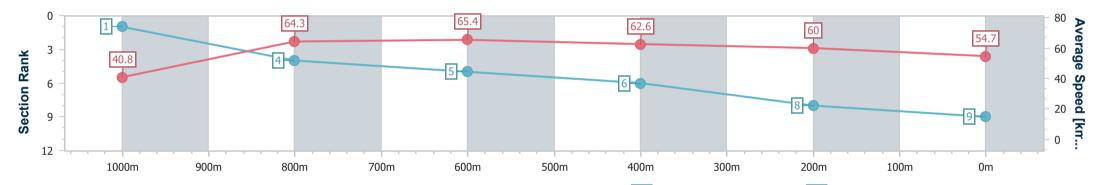
TRIPLESDATA

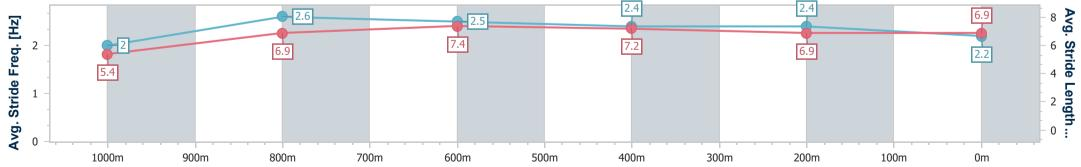
Track Rating: Soft 6, Weather: Overcast, Rail Position: True

data processed by

Section	Overall	1000m	800m	600m	400m	200m				
Section Times	1:03.69 [9] (0:04.41)	0:59.28 [1] (0:11.35)	0:47.93 [4] (0:11.09)	0:36.84 [5] (0:11.72)	0:25.12 [6] (0:12.08)	0:13.04 [8] (0:13.04)				
Average Speed [km/h]	40.8	64.3	65.4	62.6	60.0	54.7				
Top Speed [km/h]	54.9	67.0	66.7	64.0	61.5	58.9				
Avg. Dist. to Rail [m]	6.7	5.9	3.2	2.1	5.2	6.1				
Avg. Stride Freq. [Hz]	2.0	2.6	2.5	2.4	2.4	2.2				
Avg. Stride Length [m]	5.4	6.9	7.4	7.2	6.9	6.9				

RACING





Report Created: Mon 11 March 2024 16:36 GMT+10

[] Ranking at each section and finish

-:--- No data available at this section

Horse/Jockey Name	Shesabomb
Final Rank	10
Fastest Section Time (Section)	0:04.81 (Overall)
Top Speed [km/h] (Section)	67.4 (1000m)
Race State	Finished





Page 11/11

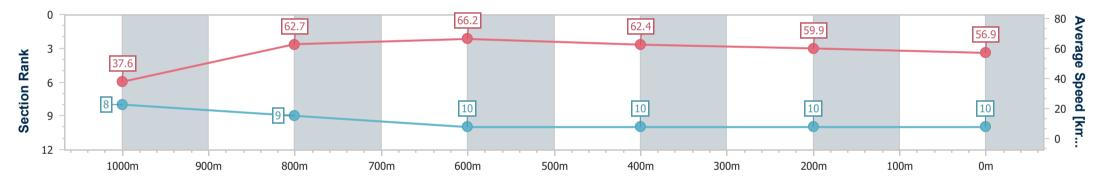
TRIPLESDATA

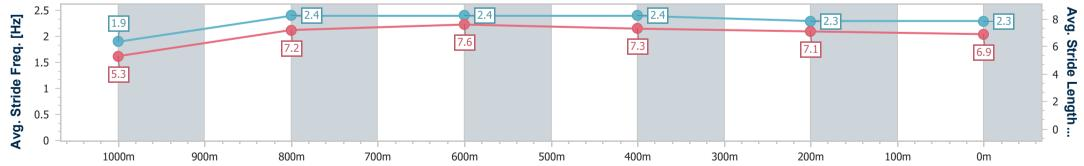
Track Rating: Soft 6, Weather: Overcast, Rail Position: True

data processed by

Section	Overall	1000m	800m	600m	400m	200m				
Section Times	1:03.75 [10] (0:04.81)	0:58.94 [8] (0:11.49)	0:47.45 [9] (0:10.92)	0:36.53 [10] (0:11.73)	0:24.80 [10] (0:12.12)	0:12.68 [10] (0:12.68)				
Average Speed [km/h]	37.6	62.7	66.2	62.4	59.9	56.9				
Top Speed [km/h]	51.6	67.4	66.9	65.3	61.2	59.8				
Avg. Dist. to Rail [m]	0.7	0.8	1.2	2.0	5.0	2.0				
Avg. Stride Freq. [Hz]	1.9	2.4	2.4	2.4	2.3	2.3				
Avg. Stride Length [m]	5.3	7.2	7.6	7.3	7.1	6.9				

RACING





Report Created: Mon 11 March 2024 16:36 GMT+10

[] Ranking at each section and finish

-:--- No data available at this section