

Race 1: STRADBROKE SEASON ON SALE NOW Maiden Handicap - 1110m

13 March 2024 - 13:04



Track Rating: Soft7, Weather: Fine, Rail Position: +10.5 Entire

Section Field		s				Overall 1:06.02 (0:08.78)	1000m 0:57.24 (0:11.00)	800m 0:46.24 (0:11.56)	600m 0:34.68 (0:11.83)	400m 0:22.85 (0:11.07)	200m 0:11.78 (0:11.78)		Last 600m 0:34.68	
Rank	TAB	Horse/Jockey	Barrier	Top Speed [km/h]	Fastest Section							Margin		Distance Travelled [m]
1	5	GALACTIC LEGEND	5	67.6	0:08.80	1:06.02 [1]	0:57.22 [2]	0:45.95 [3]	0:34.44 [3]	0:22.54 [2]	0:11.65 [2]	1:06.02	0:34.44	
		Bailey Wheeler		400m	Overall	(0:08.80)	(0:11.27)	(0:11.51)	(0:11.90)	(0:10.89)	(0:11.65)			
1	1	HELL AND BACK	1	67.8	0:08.93	1:06.02 [1]	0:57.09 [3]	0:46.22 [2]	0:34.68 [1]	0:22.85 [1]	0:11.78 [1]	1:06.02	0:34.68	-2
		James Orman		1000m	Overall	(0:08.93)	(0:10.87)	(0:11.54)	(0:11.83)	(0:11.07)	(0:11.78)			
3	14	BEAULINE	14	66.7	0:08.98	1:06.34 [3]	0:57.36 [4]	0:46.00 [4]	0:34.44 [4]	0:22.79 [4]	0:11.78 [3]	1.91L	0:34.44	+2
		Ryan Maloney		400m	Overall	(0:08.98)	(0:11.36)	(0:11.56)	(0:11.65)	(0:11.01)	(0:11.78)			
4	3	TOWERS HILL	3	66.1	0:09.00	1:06.64 [4]	0:57.64 [5]	0:45.95 [6]	0:34.40 [5]	0:22.83 [5]	0:11.71 [4]	3.67L	0:34.40	+2
		Angela Jones		400m	Overall	(0:09.00)	(0:11.69)	(0:11.55)	(0:11.57)	(0:11.12)	(0:11.71)			
5	13	STANAGE BAY	13	67.5	0:09.16	1:06.66 [5]	0:57.50 [7]	0:45.79 [7]	0:34.11 [7]	0:22.51 [7]	0:11.53 [6]	3.78L	0:34.11	+2
		Damien Thornton		400m	Overall	(0:09.16)	(0:11.71)	(0:11.68)	(0:11.60)	(0:10.98)	(0:11.53)			
6	6	SHE DELIVERS	6	65.8	0:09.04	1:06.88 [6]	0:57.84 [6]	0:46.22 [5]	0:34.53 [6]	0:22.93 [6]	0:11.73 [7]	5.08L	0:34.53	+0
		Michael Rodd		400m	Overall	(0:09.04)	(0:11.62)	(0:11.69)	(0:11.60)	(0:11.20)	(0:11.73)			
7	2	HERECOMESANTORINI	2	67.0	0:08.78	1:07.67 [7]	0:58.89 [1]	0:47.89 [1]	0:36.17 [2]	0:24.17 [3]	0:12.60 [5]	9.7L	0:36.17	+4
		Mark Du Plessis		1000m	Overall	(0:08.78)	(0:11.00)	(0:11.72)	(0:12.00)	(0:11.57)	(0:12.60)			

Scratched: Casablanca (#4), Toros (#10), Lasqueti Boom (#8), Richkiss (#7), Ready And Lucky (#11), Real Rush (#9), Risk Assessment (#12)

Report Created: Wed 13 March 2024 13:48 GMT+1 (Note: Timing is based on position data)

[] Ranking at each section and finish .:-..- No data available at this section

No data available

NA

tion

SCN Saddle cloth number
DNF Did not finish

DNF DNT

Did not track

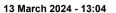




Horse/Jockey Name	Hell And Back
Final Rank	1
Fastest Section Time (Section)	0:08.93 (Overall)
Top Speed [km/h] (Section)	67.8 (1000m)
Race State	Finished



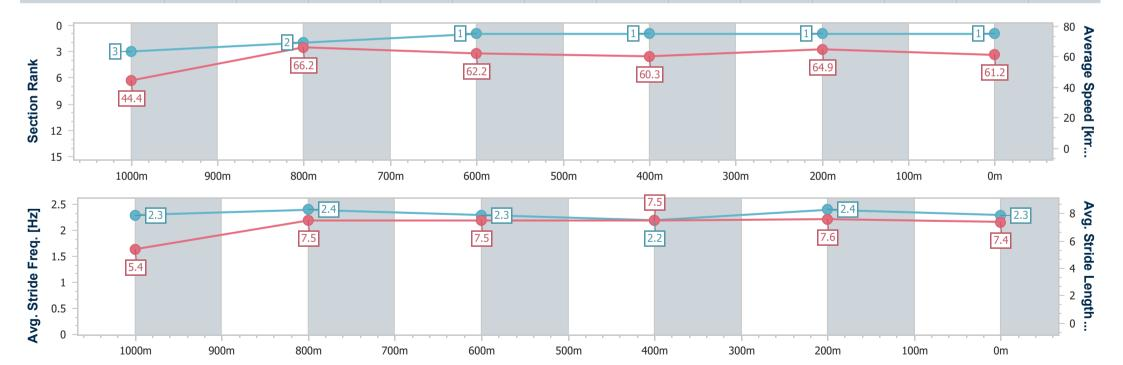
Race 1: STRADBROKE SEASON ON SALE NOW Maiden Handicap - 1110m



Track Rating: Soft7, Weather: Fine, Rail Position: +10.5 Entire



Section	Overall	1000m	800m	600m	400m	200m				
Section Times	1:06.02 [1] (0:08.93)	0:57.09 [3] (0:10.87)	0:46.22 [2] (0:11.54)	0:34.68 [1] (0:11.83)	0:22.85 [1] (0:11.07)	0:11.78 [1] (0:11.78)				
Average Speed [km/h]	44.4	66.2	62.2	60.3	64.9	61.2				
Top Speed [km/h]	65.1	67.8	64.2	62.3	65.9	64.5				
Avg. Dist. to Rail [m]	3.5	0.9	0.8	1.3	1.5	0.9				
Avg. Stride Freq. [Hz]	2.3	2.4	2.3	2.2	2.4	2.3				
Avg. Stride Length [m]	5.4	7.5	7.5	7.5	7.6	7.4				



Report Created: Wed 13 March 2024 13:48 GMT+10

[] Ranking at each section and finish

-:--- No data available at this section






Horse/Jockey Name	Galactic Legend						
Final Rank	1						
Fastest Section Time (Section)	0:08.80 (Overall)						
Top Speed [km/h] (Section)	67.6 (400m)						
Race State	Finished						



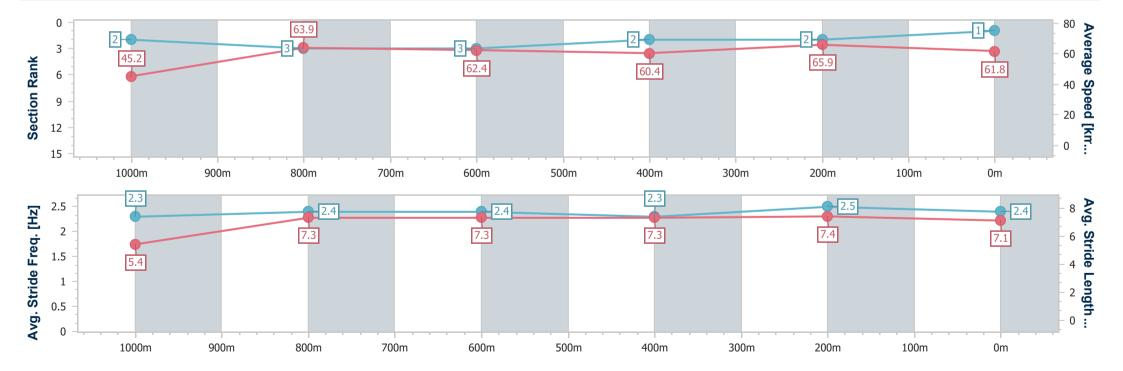
Race 1: STRADBROKE SEASON ON SALE NOW Maiden Handicap - 1110m



Track Rating: Soft7, Weather: Fine, Rail Position: +10.5 Entire



Section	Overall	1000m	800m	600m	400m	200m				
Section Times	1:06.02 [1] (0:08.80)	0:57.22 [2] (0:11.27)	0:45.95 [3] (0:11.51)	0:34.44 [3] (0:11.90)	0:22.54 [2] (0:10.89)	0:11.65 [2] (0:11.65)				
Average Speed [km/h]	45.2	63.9	62.4	60.4	65.9	61.8				
Top Speed [km/h]	64.8	65.3	65.6	63.1	67.6	64.9				
Avg. Dist. to Rail [m]	4.7	0.7	0.2	0.7	1.1	0.3				
Avg. Stride Freq. [Hz]	2.3	2.4	2.4	2.3	2.5	2.4				
Avg. Stride Length [m]	5.4	7.3	7.3	7.3	7.4	7.1				



Report Created: Wed 13 March 2024 13:48 GMT+10

[] Ranking at each section and finish

-:--- No data available at this section

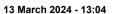




Horse/Jockey Name	Beauline
Final Rank	3
Fastest Section Time (Section)	0:08.98 (Overall)
Top Speed [km/h] (Section)	66.7 (400m)
Pace State	Finished



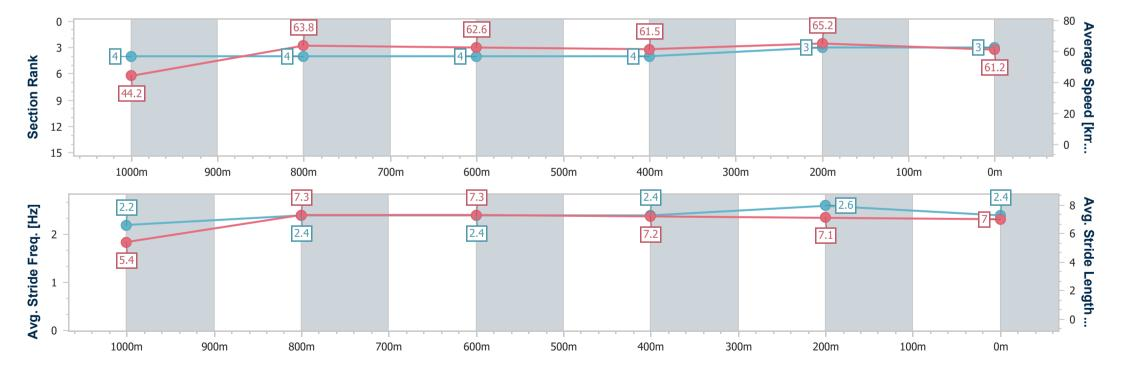
Race 1: STRADBROKE SEASON ON SALE NOW Maiden Handicap - 1110m



Track Rating: Soft7, Weather: Fine, Rail Position: +10.5 Entire



Section	Overall	1000m	800m	600m	400m	200m			
Section Times	1:06.34 [3] (0:08.98)	0:57.36 [4] (0:11.36)	0:46.00 [4] (0:11.56)	0:34.44 [4] (0:11.65)	0:22.79 [4] (0:11.01)	0:11.78 [3] (0:11.78)			
Average Speed [km/h]	44.2	63.8	62.6	61.5	65.2	61.2			
Top Speed [km/h]	62.8	64.6	63.4	64.3	66.7	65.0			
Avg. Dist. to Rail [m]	2.8	2.0	0.9	0.6	1.1	1.8			
Avg. Stride Freq. [Hz]	2.2	2.4	2.4	2.4	2.6	2.4			
Avg. Stride Length [m]	5.4	7.3	7.3	7.2	7.1	7.0			



Report Created: Wed 13 March 2024 13:48 GMT+10

[] Ranking at each section and finish

-:--- No data available at this section

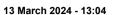




Horse/Jockey Name	Towers Hill						
Final Rank	4						
Fastest Section Time (Section)	0:09.00 (Overall)						
Top Speed [km/h] (Section)	66.1 (400m)						
Race State	Finished						



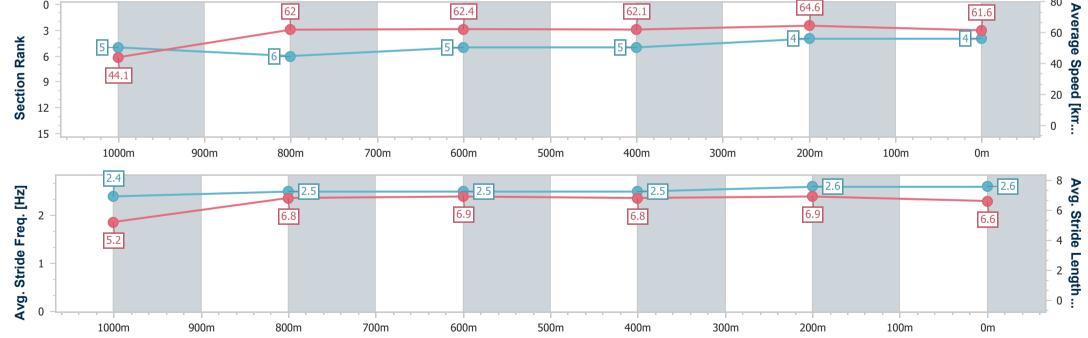
Race 1: STRADBROKE SEASON ON SALE NOW Maiden Handicap - 1110m



Track Rating: Soft7, Weather: Fine, Rail Position: +10.5 Entire



Section	Overall	1000m	800m	600m	400m	200m			
Section Times	1:06.64 [4] (0:09.00)	0:57.64 [5] (0:11.69)	0:45.95 [6] (0:11.55)	0:34.40 [5] (0:11.57)	0:22.83 [5] (0:11.12)	0:11.71 [4] (0:11.71)			
Average Speed [km/h]	44.1	62.0	62.4	62.1	64.6	61.6			
Top Speed [km/h]	60.5	63.4	63.8	63.3	66.1	64.3			
Avg. Dist. to Rail [m]	7.2	2.8	0.4	0.7	1.0	1.5			
Avg. Stride Freq. [Hz]	2.4	2.5	2.5	2.5	2.6	2.6			
Avg. Stride Length [m]	5.2	6.8	6.9	6.8	6.9	6.6			



Report Created: Wed 13 March 2024 13:48 GMT+10

[] Ranking at each section and finish

-:--- No data available at this section

NA No data available



Page 5/8



Horse/Jockey Name	Stanage Bay					
Final Rank	5					
Fastest Section Time (Section)	0:09.16 (Overall)					
Top Speed [km/h] (Section)	67.5 (400m)					
Pace State	Finished					



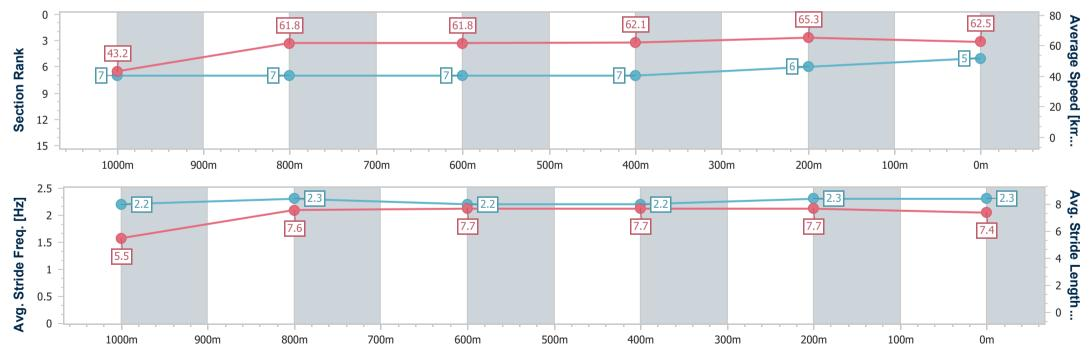
Race 1: STRADBROKE SEASON ON SALE NOW Maiden Handicap - 1110m

13 March 2024 - 13:04

Track Rating: Soft7, Weather: Fine, Rail Position: +10.5 Entire



Section	1	Overall	1000m	800m	600m	400m	200m
Section Ti	mes	1:06.66 [5] (0:09.16)	0:57.50 [7] (0:11.71)	0:45.79 [7] (0:11.68)	0:34.11 [7] (0:11.60)	0:22.51 [7] (0:10.98)	0:11.53 [6] (0:11.53)
Average Spee	d [km/h]	43.2	61.8	61.8	62.1	65.3	62.5
Top Speed	km/h]	59.3	63.1	64.2	63.7	67.5	65.1
Avg. Dist. to	Rail [m]	7.9	1.9	0.5	0.7	1.4	3.7
Avg. Stride Fr	eq. [Hz]	2.2	2.3	2.2	2.2	2.3	2.3
Avg. Stride Le	ngth [m]	5.5	7.6	7.7	7.7	7.7	7.4



Report Created: Wed 13 March 2024 13:48 GMT+10

[] Ranking at each section and finish

-:--- No data available at this section

NA No data available



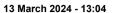
Page 6/8



Horse/Jockey Name	She Delivers						
Final Rank	6						
Fastest Section Time (Section)	0:09.04 (Overall)						
Top Speed [km/h] (Section)	65.8 (400m)						
Race State	Finished						



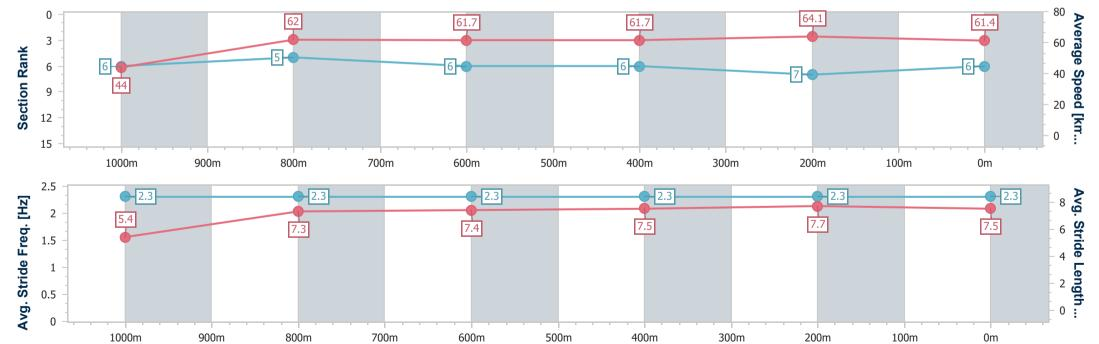
Race 1: STRADBROKE SEASON ON SALE NOW Maiden Handicap - 1110m



Track Rating: Soft7, Weather: Fine, Rail Position: +10.5 Entire



Section	Overall	1000m	800m	600m	400m	200m		
Section Times	1:06.88 [6] (0:09.04)	0:57.84 [6] (0:11.62)	0:46.22 [5] (0:11.69)	0:34.53 [6] (0:11.60)	0:22.93 [6] (0:11.20)	0:11.73 [7] (0:11.73)		
Average Speed [km/h]	44.0	62.0	61.7	61.7	64.1	61.4		
Top Speed [km/h]	62.1	63.4	62.9	62.8	65.8	63.4		
Avg. Dist. to Rail [m]	1.6	0.7	0.2	0.9	1.3	2.4		
Avg. Stride Freq. [Hz]	2.3	2.3	2.3	2.3	2.3	2.3		
Avg. Stride Length [m]	5.4	7.3	7.4	7.5	7.7	7.5		



Report Created: Wed 13 March 2024 13:48 GMT+10

Ranking at each section and finish []

No data available at this section No data available NA

-0----






Horse/Jockey Name	Herecomesantorini
Final Rank	7
Fastest Section Time (Section)	0:08.78 (Overall)
Top Speed [km/h] (Section)	67.0 (1000m)
Race State	Finished



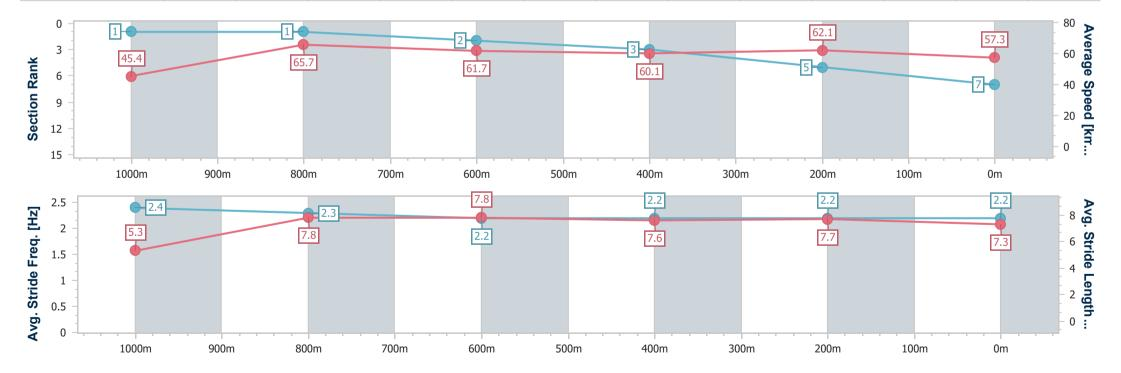
Race 1: STRADBROKE SEASON ON SALE NOW Maiden Handicap - 1110m



Track Rating: Soft7, Weather: Fine, Rail Position: +10.5 Entire



Section	Overall	1000m	800m	600m	400m	200m					
Section Times	1:07.67 [7] (0:08.78)	0:58.89 [1] (0:11.00)	0:47.89 [1] (0:11.72)	0:36.17 [2] (0:12.00)	0:24.17 [3] (0:11.57)	0:12.60 [5] (0:12.60)		'			
Average Speed [km/h]	45.4	65.7	61.7	60.1	62.1	57.3					
Top Speed [km/h]	67.0	67.0	64.3	61.8	63.9	60.6		·			
Avg. Dist. to Rail [m]	5.7	2.1	1.4	0.6	0.3	0.5					
Avg. Stride Freq. [Hz]	2.4	2.3	2.2	2.2	2.2	2.2					
Avg. Stride Length [m]	5.3	7.8	7.8	7.6	7.7	7.3					



Report Created: Wed 13 March 2024 13:48 GMT+10

[] Ranking at each section and finish

-:--- No data available at this section

NA No data available



Page 8/8



Race 2: RACECOURSE VILLAGE BENCHMARK 65 Handicap - 1660m



13 March 2024 - 13:39

Track Rating: Soft 7, Weather: Fine, Rail Position: +10.5 Entire

Section Field		s				Overall 1:41.65 (0:18.26)	1400m 1:23.39 (0:12.38)	1200m 1:11.01 (0:12.62)	1000m 0:58.39 (0:12.10)	800m 0:46.29 (0:11.98)	600m 0:34.31 (0:11.57)	400m 0:22.74 (0:11.31)	Last 600m 0:34.31	
Rank	TAB	B Horse/Jockey	Barrier	Top Speed [km/h]	Fastest Section									Distance Travelled [m]
1	1	COMMODUS	1	64.6	0:11.31	1:41.65 [1]	1:23.39 [1]	1:11.01 [1]	0:58.39 [1]	0:46.29 [1]	0:34.31 [1]	0:22.74 [1]	0:34.31	
		Marnu Potgieter		400m	400m	(0:18.26)	(0:12.38)	(0:12.62)	(0:12.10)	(0:11.98)	(0:11.57)	(0:11.31)		
2	5	SACRED FEELING	5	65.6	0:11.13	1:42.32 [2]	1:23.40 [6]	1:11.02 [6]	0:58.50 [5]	0:46.28 [6]	0:34.35 [6]	0:22.80 [4]	0:34.35	+2
		Ryan Maloney		400m	400m	(0:18.92)	(0:12.38)	(0:12.52)	(0:12.22)	(0:11.93)	(0:11.55)	(0:11.13)		
3	4	MARTEDI	4	64.4	0:11.32	1:42.65 [3]	1:24.15 [3]	1:11.77 [3]	0:59.10 [3]	0:47.00 [3]	0:34.93 [3]	0:23.34 [2]	0:34.93	+2
		James Orman		400m	400m	(0:18.50)	(0:12.38)	(0:12.67)	(0:12.10)	(0:12.07)	(0:11.59)	(0:11.32)		
4	3	SELLING SUNSET	3	64.8	0:11.30	1:42.68 [4]	1:23.81 [5]	1:11.43 [5]	0:58.84 [6]	0:46.73 [5]	0:34.80 [5]	0:23.04 [6]	0:34.80	+5
		Casey Waddell		400m	400m	(0:18.87)	(0:12.38)	(0:12.59)	(0:12.11)	(0:11.93)	(0:11.76)	(0:11.30)		
5	8	MAURIZMA	8	65.0	0:11.34	1:43.01 [5]	1:24.42 [4]	1:11.95 [4]	0:59.35 [4]	0:47.14 [4]	0:35.16 [4]	0:23.46 [5]	0:35.16	+4
		Kyle Wilson-Taylor		400m	400m	(0:18.59)	(0:12.47)	(0:12.60)	(0:12.21)	(0:11.98)	(0:11.70)	(0:11.34)		
6	6	VALLEY'S SISTER	6	64.0	0:11.56	1:43.10 [6]	1:24.75 [2]	1:12.33 [2]	0:59.73 [2]	0:47.63 [2]	0:35.62 [2]	0:23.75 [3]	0:35.62	+5
		Melea Castle		400m	400m	(0:18.35)	(0:12.42)	(0:12.60)	(0:12.10)	(0:12.01)	(0:11.87)	(0:11.56)		

Scratched: Grecian Lass (#2), Yukanuma (#7)









Race 2: RACECOURSE VILLAGE BENCHMARK 65 Handicap - 1660m



13 March 2024 - 13:39

Track Rating: Soft 7, Weather: Fine, Rail Position: +10.5 Entire

Section	200m	Last 600m
Field Times	0:11.43	0:34.31
	(0:11.43)	

Rank	TAE	B Horse/Jockey	Barrier	Top Speed [km/h]	Fastest Section		Margin		Distance Travelled [m]
1	1	COMMODUS	1	64.6	0:11.31	0:11.43 [1]	1:41.65	0:34.31	
		Marnu Potgieter		400m	400m	(0:11.43)			
2	5	SACRED FEELING	5	65.6	0:11.13	0:11.67 [3]	0.67L	0:34.35	+2
		Ryan Maloney		400m	400m	(0:11.67)			
3	4	MARTEDI	4	64.4	0:11.32	0:12.02 [2]	0.33L	0:34.93	+2
		James Orman		400m	400m	(0:12.02)			
4	3	SELLING SUNSET	3	64.8	0:11.30	0:11.74 [6]	0.03L	0:34.80	+5
		Casey Waddell		400m	400m	(0:11.74)			
5	8	MAURIZMA	8	65.0	0:11.34	0:12.12 [4]	0.33L	0:35.16	+4
		Kyle Wilson-Taylor		400m	400m	(0:12.12)			
6	6	VALLEY'S SISTER	6	64.0	0:11.56	0:12.19 [5]	0.09L	0:35.62	+5
		Melea Castle		400m	400m	(0:12.19)			

Scratched: Grecian Lass (#2), Yukanuma (#7)





Ranking at each section and finish No data available at this section

No data available





Horse/Jockey Name Commodus Final Rank 1 Fastest Section Time (Section) 0:11.31 (400m) Top Speed [km/h] (Section) 64.6 (400m) Race State Finished



Doomben QLD Professional

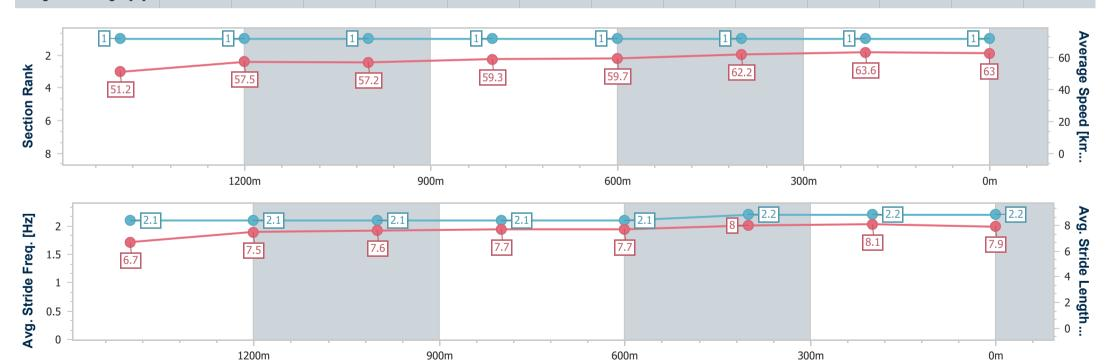
Race 2: RACECOURSE VILLAGE BENCHMARK 65 Handicap - 1660m



13 March 2024 - 13:39

Track Rating: Soft 7, Weather: Fine, Rail Position: +10.5 Entire

Section	Overall	1400m	1200m	1000m	800m	600m	400m	200m		
Section Times	1:41.65 [1] (0:18.26)	1:23.39 [1] (0:12.38)	1:11.01 [1] (0:12.62)	0:58.39 [1] (0:12.10)	0:46.29 [1] (0:11.98)	0:34.31 [1] (0:11.57)	0:22.74 [1] (0:11.31)	0:11.43 [1] (0:11.43)		
Average Speed [km/h]	51.2	57.5	57.2	59.3	59.7	62.2	63.6	63.0		
Top Speed [km/h]	60.8	59.6	58.7	60.2	61.4	62.7	64.6	64.3		
Avg. Dist. to Rail [m]	0.8	1.2	0.8	0.9	0.7	0.8	0.4	0.8		
Avg. Stride Freq. [Hz]	2.1	2.1	2.1	2.1	2.1	2.2	2.2	2.2		
Avg. Stride Length [m]	6.7	7.5	7.6	7.7	7.7	8.0	8.1	7.9		



Report Created: Wed 13 March 2024 14:25 GMT+10

[] Ranking at each section and finish

-:--.- No data available at this section





Horse/Jockey Name Sacred Feeling Final Rank 2 Fastest Section Time (Section) Top Speed [km/h] (Section) 65.6 (400m) Race State Finished



Doomben QLD Professional

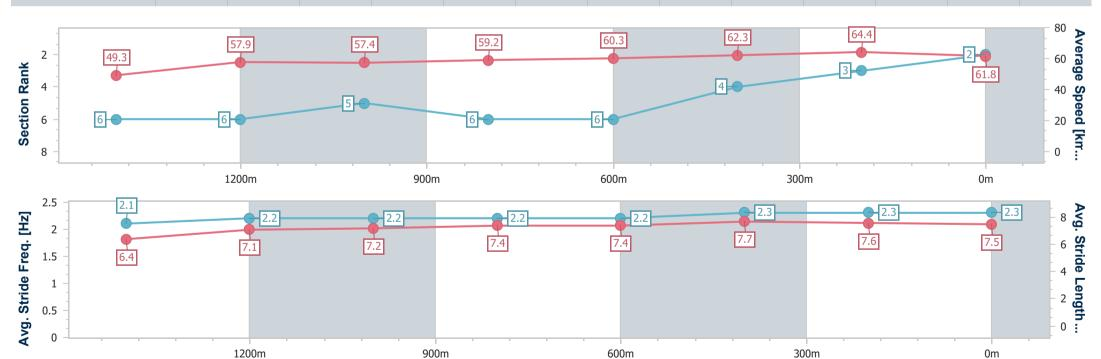
Race 2: RACECOURSE VILLAGE BENCHMARK 65 Handicap - 1660m



13 March 2024 - 13:39

Track Rating: Soft 7, Weather: Fine, Rail Position: +10.5 Entire

Section	Overall	1400m	1200m	1000m	800m	600m	400m	200m		
Section Times	1:42.32 [2] (0:18.92)	1:23.40 [6] (0:12.38)	1:11.02 [6] (0:12.52)	0:58.50 [5] (0:12.22)	0:46.28 [6] (0:11.93)	0:34.35 [6] (0:11.55)	0:22.80 [4] (0:11.13)	0:11.67 [3] (0:11.67)		
Average Speed [km/h]	49.3	57.9	57.4	59.2	60.3	62.3	64.4	61.8		
Top Speed [km/h]	61.2	60.5	58.4	61.7	61.8	64.2	65.6	64.6		
Avg. Dist. to Rail [m]	1.6	0.8	0.6	0.6	0.4	0.5	1.0	1.0		
Avg. Stride Freq. [Hz]	2.1	2.2	2.2	2.2	2.2	2.3	2.3	2.3		
Avg. Stride Length [m]	6.4	7.1	7.2	7.4	7.4	7.7	7.6	7.5		



Report Created: Wed 13 March 2024 14:25 GMT+10

[] Ranking at each section and finish

-:--- No data available at this section





Horse/Jockey Name Martedi Final Rank 3 Fastest Section Time (Section) 0:11.32 (400m) Top Speed [km/h] (Section) 64.4 (400m) Race State Finished



Doomben QLD Professional

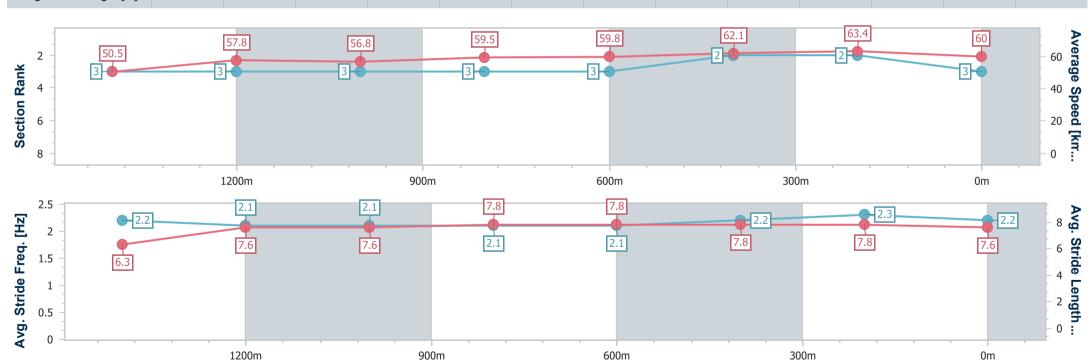
Race 2: RACECOURSE VILLAGE BENCHMARK 65 Handicap - 1660m



13 March 2024 - 13:39

Track Rating: Soft 7, Weather: Fine, Rail Position: +10.5 Entire

Section	Overall	1400m	1200m	1000m	800m	600m	400m	200m	
Section Times	1:42.65 [3] (0:18.50)	1:24.15 [3] (0:12.38)	1:11.77 [3] (0:12.67)	0:59.10 [3] (0:12.10)	0:47.00 [3] (0:12.07)	0:34.93 [3] (0:11.59)	0:23.34 [2] (0:11.32)	0:12.02 [2] (0:12.02)	
Average Speed [km/h]	50.5	57.8	56.8	59.5	59.8	62.1	63.4	60.0	
Top Speed [km/h]	61.4	60.4	58.4	61.0	60.7	63.1	64.4	62.0	
Avg. Dist. to Rail [m]	1.2	0.8	0.1	0.2	0.3	0.4	0.6	1.1	
Avg. Stride Freq. [Hz]	2.2	2.1	2.1	2.1	2.1	2.2	2.3	2.2	
Avg. Stride Length [m]	6.3	7.6	7.6	7.8	7.8	7.8	7.8	7.6	



Report Created: Wed 13 March 2024 14:25 GMT+10

[] Ranking at each section and finish

-:--- No data available at this section

NA No data available



Page 5/8



Horse/Jockey Name	Selling Sunset
Final Rank	4
Fastest Section Time (Section)	0:11.30 (400m)
Top Speed [km/h] (Section)	64.8 (400m)
Race State	Finished



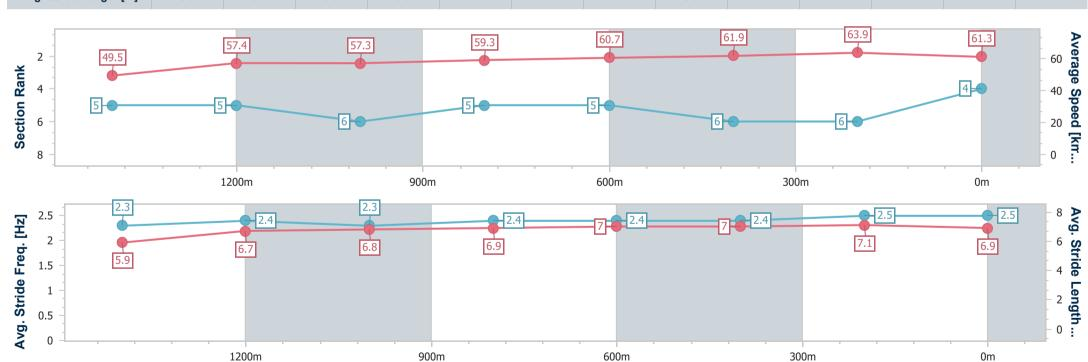
Race 2: RACECOURSE VILLAGE BENCHMARK 65 Handicap - 1660m



13 March 2024 - 13:39

Track Rating: Soft 7, Weather: Fine, Rail Position: +10.5 Entire

Section	Overall	1400m	1200m	1000m	800m	600m	400m	200m			
Section Times	1:42.68 [4] (0:18.87)	1:23.81 [5] (0:12.38)	1:11.43 [5] (0:12.59)	0:58.84 [6] (0:12.11)	0:46.73 [5] (0:11.93)	0:34.80 [5] (0:11.76)	0:23.04 [6] (0:11.30)	0:11.74 [6] (0:11.74)			
Average Speed [km/h]	49.5	57.4	57.3	59.3	60.7	61.9	63.9	61.3			
Top Speed [km/h]	61.0	60.3	58.5	62.2	62.5	64.0	64.8	64.6			
Avg. Dist. to Rail [m]	0.9	1.6	1.1	0.9	1.2	2.1	1.5	1.9			
Avg. Stride Freq. [Hz]	2.3	2.4	2.3	2.4	2.4	2.4	2.5	2.5			
Avg. Stride Length [m]	5.9	6.7	6.8	6.9	7.0	7.0	7.1	6.9			ı



Report Created: Wed 13 March 2024 14:25 GMT+10

[] Ranking at each section and finish

-:--.- No data available at this section





Horse/Jockey Name	Maurizma
Final Rank	5
Fastest Section Time (Section)	0:11.34 (400m)
Top Speed [km/h] (Section)	65.0 (400m)
Race State	Finished



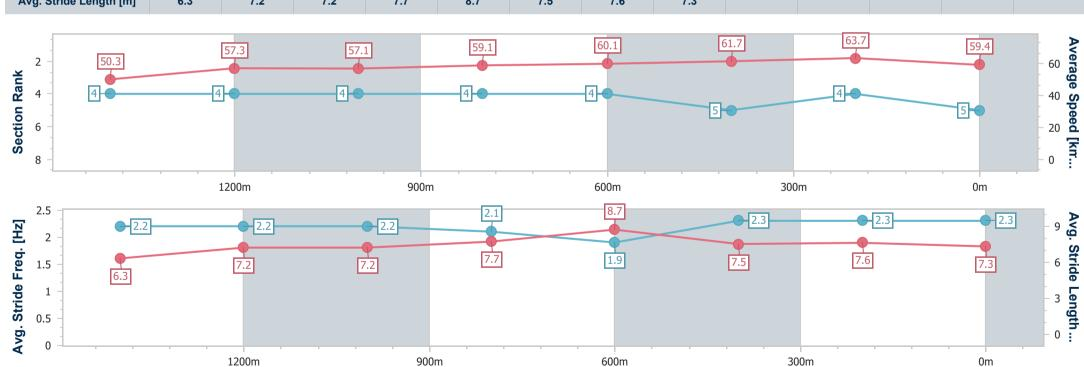
Race 2: RACECOURSE VILLAGE BENCHMARK 65 Handicap - 1660m



13 March 2024 - 13:39

Track Rating: Soft 7, Weather: Fine, Rail Position: +10.5 Entire

Section	Overall	1400m	1200m	1000m	800m	600m	400m	200m		
Section Times	1:43.01 [5] (0:18.59)	1:24.42 [4] (0:12.47)	1:11.95 [4] (0:12.60)	0:59.35 [4] (0:12.21)	0:47.14 [4] (0:11.98)	0:35.16 [4] (0:11.70)	0:23.46 [5] (0:11.34)	0:12.12 [4] (0:12.12)		
Average Speed [km/h]	50.3	57.3	57.1	59.1	60.1	61.7	63.7	59.4		
Top Speed [km/h]	60.6	60.4	58.4	60.2	61.1	63.8	65.0	62.4		
Avg. Dist. to Rail [m]	0.6	0.9	0.6	0.7	0.3	0.6	2.3	2.7		
Avg. Stride Freq. [Hz]	2.2	2.2	2.2	2.1	1.9	2.3	2.3	2.3		
Avg. Stride Length [m]	6.3	7.2	7.2	7.7	8.7	7.5	7.6	7.3		



Report Created: Wed 13 March 2024 14:25 GMT+10

[] Ranking at each section and finish

-:--- No data available at this section





Horse/Jockey Name	Valley's Sister
Final Rank	6
Fastest Section Time (Section)	0:11.56 (400m)
Top Speed [km/h] (Section)	64.0 (400m)
Race State	Finished



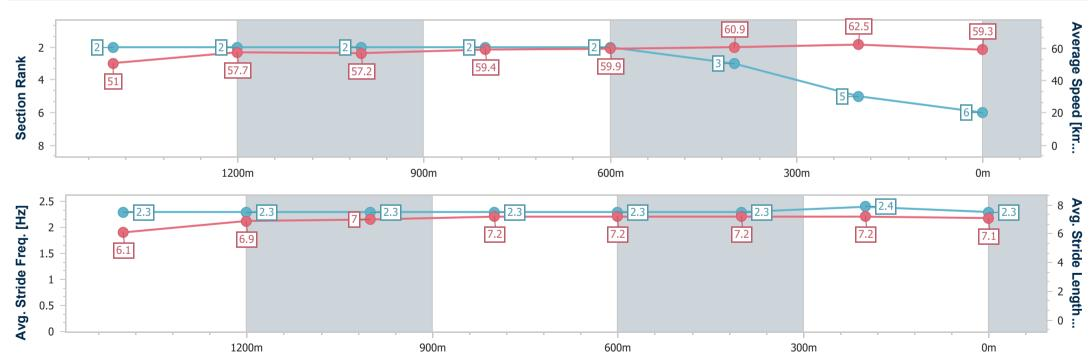
Race 2: RACECOURSE VILLAGE BENCHMARK 65 Handicap - 1660m



13 March 2024 - 13:39

Track Rating: Soft 7, Weather: Fine, Rail Position: +10.5 Entire

Section	Overall	1400m	1200m	1000m	800m	600m	400m	200m			
Section Times	1:43.10 [6] (0:18.35)	1:24.75 [2] (0:12.42)	1:12.33 [2] (0:12.60)	0:59.73 [2] (0:12.10)	0:47.63 [2] (0:12.01)	0:35.62 [2] (0:11.87)	0:23.75 [3] (0:11.56)	0:12.19 [5] (0:12.19)			
Average Speed [km/h]	51.0	57.7	57.2	59.4	59.9	60.9	62.5	59.3			
Top Speed [km/h]	61.3	61.0	58.7	60.9	60.8	62.9	64.0	62.6			
Avg. Dist. to Rail [m]	1.0	0.4	0.2	0.5	0.4	0.7	2.6	0.8			
Avg. Stride Freq. [Hz]	2.3	2.3	2.3	2.3	2.3	2.3	2.4	2.3			
Avg. Stride Length [m]	6.1	6.9	7.0	7.2	7.2	7.2	7.2	7.1			



Report Created: Wed 13 March 2024 14:25 GMT+10

[] Ranking at each section and finish

-:--- No data available at this section

NA No data available



Page 8/8



Race 3: SKY RACING QTIS Two-Year-Old Maiden Plate - 1200m



13 March 2024 - 14:15

Track Rating: Soft 7, Weather: Fine, Rail Position: +10.5 Entire

Section Field		s				Overall 1:12.48 (0:13.42)	1000m 0:59.06 (0:11.32)	800m 0:47.74 (0:12.52)	600m 0:35.22 (0:12.20)	400m 0:23.02 (0:11.32)	200m 0:11.70 (0:11.70)		Last 600m 0:35.22	
Rank	TAB	Horse/Jockey	Barrier	Top Speed [km/h]	Fastest Section							Margin		Distance Travelled [m]
1	5	GIN A TONIC	5	69.3	0:11.32	1:12.48 [1]	0:59.06 [1]	0:47.74 [1]	0:35.22 [1]	0:23.02 [1]	0:11.70 [1]	1:12.48	0:35.22	
		Michael Cahill		1000m	1000m	(0:13.42)	(0:11.32)	(0:12.52)	(0:12.20)	(0:11.32)	(0:11.70)			
2	12	RUN LUCY RUN	12	67.3	0:11.30	1:12.56 [2]	0:59.02 [3]	0:47.55 [3]	0:35.09 [3]	0:22.96 [3]	0:11.66 [2]	0.08L	0:35.09	-1
		Damien Thornton		Overall	400m	(0:13.54)	(0:11.47)	(0:12.46)	(0:12.13)	(0:11.30)	(0:11.66)			
3	2	ALPHA BRAVO	2	70.4	0:11.33	1:12.81 [3]	0:59.31 [2]	0:47.98 [2]	0:35.39 [2]	0:23.23 [2]	0:11.77 [3]	0.25L	0:35.39	+2
		Noel Callow		Overall	1000m	(0:13.50)	(0:11.33)	(0:12.59)	(0:12.16)	(0:11.46)	(0:11.77)			
4	6	GIVE ME SPACE	6	67.3	0:11.14	1:12.86 [4]	0:59.08 [7]	0:47.48 [6]	0:34.96 [6]	0:22.89 [5]	0:11.75 [4]	0.05L	0:34.96	+3
		Michael Rodd		Overall	400m	(0:13.78)	(0:11.60)	(0:12.52)	(0:12.07)	(0:11.14)	(0:11.75)			
5	1	AIKAU	1	67.0	0:11.44	1:13.55 [5]	0:59.96 [4]	0:48.39 [4]	0:35.90 [4]	0:23.79 [4]	0:12.35 [5]	0.69L	0:35.90	+2
		Jag Guthmann-Chester		Overall	400m	(0:13.59)	(0:11.57)	(0:12.49)	(0:12.11)	(0:11.44)	(0:12.35)			
6	9	WAYFARER'S WAY	9	66.6	0:11.36	1:13.63 [6]	0:59.93 [5]	0:48.15 [7]	0:35.63 [7]	0:23.52 [6]	0:12.16 [6]	0.08L	0:35.63	-2
		Brodie Loy		1000m	400m	(0:13.70)	(0:11.78)	(0:12.52)	(0:12.11)	(0:11.36)	(0:12.16)			
7	8	THE VOCALIST	8	67.1	0:11.59	1:13.95 [7]	1:00.17 [6]	0:48.58 [5]	0:36.06 [5]	0:23.83 [7]	0:12.19 [7]	0.32L	0:36.06	-3
		Angela Jones		1000m	1000m	(0:13.78)	(0:11.59)	(0:12.52)	(0:12.23)	(0:11.64)	(0:12.19)			
8	3	BARNACUS	3	68.2	0:11.71	1:14.35 [8]	1:00.32 [10]	0:48.60 [9]	0:36.28 [8]	0:24.08 [8]	0:12.37 [8]	0.4L	0:36.28	+5
		Sean Cormack		1000m	400m	(0:14.03)	(0:11.72)	(0:12.32)	(0:12.20)	(0:11.71)	(0:12.37)			
9	11	PRIDE OF VENUS	11	66.2	0:11.57	1:14.93 [9]	1:00.98 [8]	0:49.23 [8]	0:36.65 [9]	0:23.70 [10]	0:12.13 [10]	0.58L	0:36.65	+3
		James Orman		1000m	400m	(0:13.95)	(0:11.75)	(0:12.58)	(0:12.95)	(0:11.57)	(0:12.13)			
10	10	CHAMPAGNE RIVER	10	64.3	0:11.87	1:16.21 [10]	1:02.18 [9]	0:50.31 [10]	0:37.90 [10]	0:25.52 [9]	0:13.49 [9]	1.28L	0:37.90	+3
		Ryan Maloney		Overall	1000m	(0:14.03)	(0:11.87)	(0:12.41)	(0:12.38)	(0:12.03)	(0:13.49)			

Scratched: Mr Crowning Moment (#7), Pumicestone Road (#14), Mishani Hitman (#13), Foolsay (#4)

Report Created: Wed 13 March 2024 14:33 GMT+1 (Note: Timing is based on position data)

[] Ranking at each section and finish .:-..- No data available at this section

NA No data available

SCN Saddle cloth number
DNF Did not finish

DNT Did not track





Horse/Jockey Name	Gin A Tonic
Final Rank	1
Fastest Section Time (Section)	0:11.32 (1000m)
Top Speed [km/h] (Section)	69.3 (1000m)
Race State	Finished



Race 3: SKY RACING QTIS Two-Year-Old Maiden Plate - 1200m

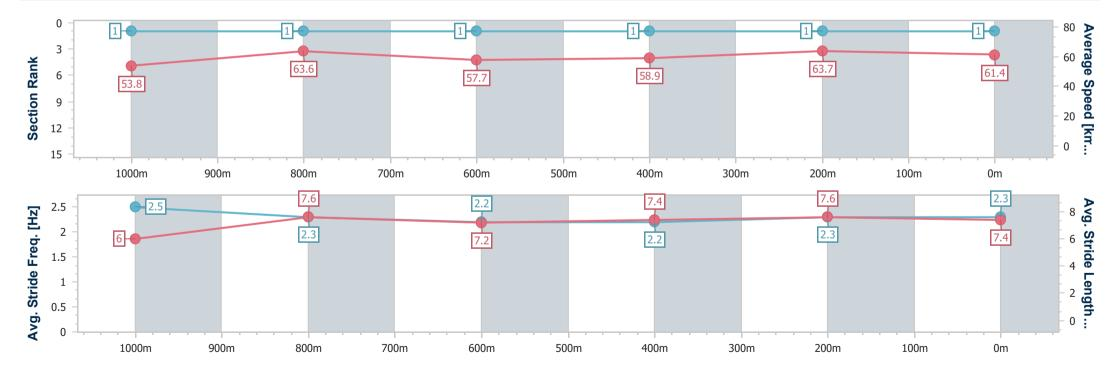


13 March 2024 - 14:15

Track Rating: Soft 7, Weather: Fine, Rail Position: +10.5 Entire



Section	Overall	1000m	800m	600m	400m	200m
Section Times	1:12.48 [1] (0:13.42)	0:59.06 [1] (0:11.32)	0:47.74 [1] (0:12.52)	0:35.22 [1] (0:12.20)	0:23.02 [1] (0:11.32)	0:11.70 [1] (0:11.70)
Average Speed [km/h]	53.8	63.6	57.7	58.9	63.7	61.4
Top Speed [km/h]	68.9	69.3	59.1	61.5	64.7	63.3
Avg. Dist. to Rail [m]	1.7	1.0	1.0	0.8	0.9	1.5
Avg. Stride Freq. [Hz]	2.5	2.3	2.2	2.2	2.3	2.3
Avg. Stride Length [m]	6.0	7.6	7.2	7.4	7.6	7.4



Report Created: Wed 13 March 2024 14:33 GMT+10

[] Ranking at each section and finish

-:--- No data available at this section

NA No data available



Page 2/11



Horse/Jockey Name	Run Lucy Run
Final Rank	2
Fastest Section Time (Section)	0:11.30 (400m)
Top Speed [km/h] (Section)	67.3 (Overall)
Race State	Finished



Race 3: SKY RACING QTIS Two-Year-Old Maiden Plate - 1200m

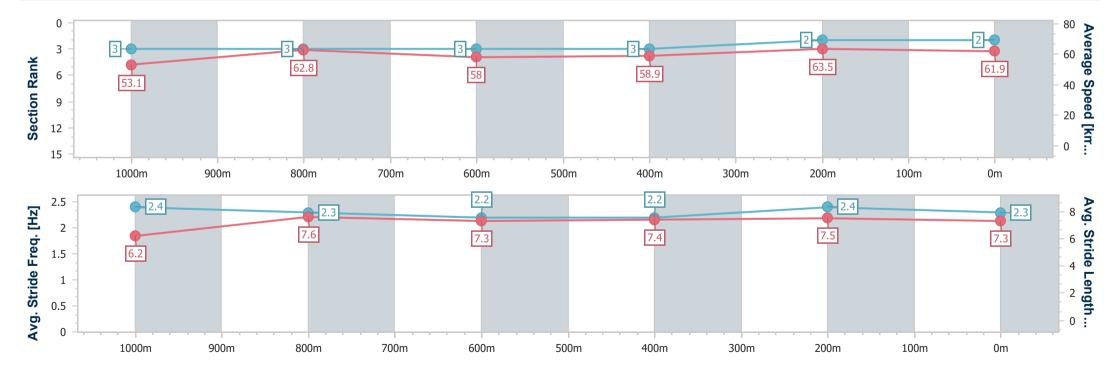


13 March 2024 - 14:15

Track Rating: Soft 7, Weather: Fine, Rail Position: +10.5 Entire

BRISBANE RACING CLUB

Section	Overall	1000m	800m	600m	400m	200m
Section Times	1:12.56 [2] (0:13.54)	0:59.02 [3] (0:11.47)	0:47.55 [3] (0:12.46)	0:35.09 [3] (0:12.13)	0:22.96 [3] (0:11.30)	0:11.66 [2] (0:11.66)
Average Speed [km/h]	53.1	62.8	58.0	58.9	63.5	61.9
Top Speed [km/h]	67.3	67.3	59.5	61.7	65.0	63.8
Avg. Dist. to Rail [m]	2.5	1.3	0.3	1.1	0.7	0.3
Avg. Stride Freq. [Hz]	2.4	2.3	2.2	2.2	2.4	2.3
Avg. Stride Length [m]	6.2	7.6	7.3	7.4	7.5	7.3



Report Created: Wed 13 March 2024 14:33 GMT+10

[] Ranking at each section and finish

-:--- No data available at this section

NA No data available



Page 3/11



Horse/Jockey Name	Alpha Bravo
Final Rank	3
Fastest Section Time (Section)	0:11.33 (1000m)
Top Speed [km/h] (Section)	70.4 (Overall)
Race State	Finished



Race 3: SKY RACING QTIS Two-Year-Old Maiden Plate - 1200m

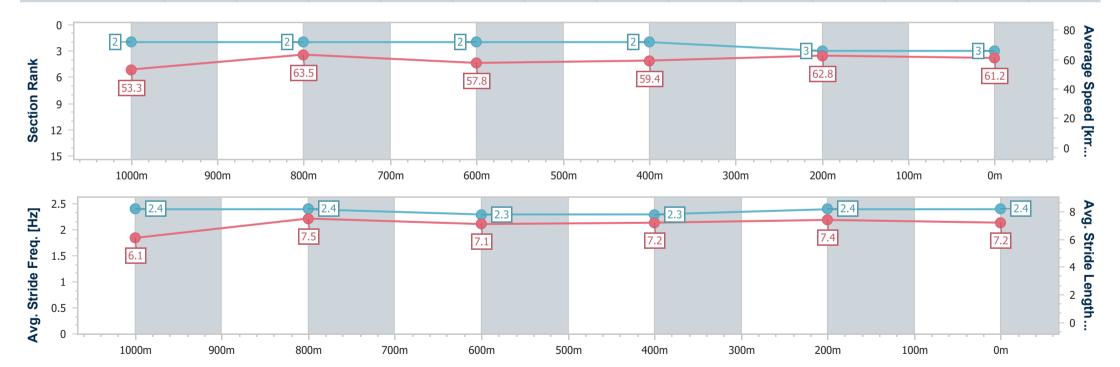


13 March 2024 - 14:15

Track Rating: Soft 7, Weather: Fine, Rail Position: +10.5 Entire

BRISBANE RACING CLUB

Section	Overall	1000m	800m	600m	400m	200m				
Section Times	1:12.81 [3] (0:13.50)	0:59.31 [2] (0:11.33)	0:47.98 [2] (0:12.59)	0:35.39 [2] (0:12.16)	0:23.23 [2] (0:11.46)	0:11.77 [3] (0:11.77)				
Average Speed [km/h]	53.3	63.5	57.8	59.4	62.8	61.2				
Top Speed [km/h]	70.4	69.0	59.7	62.4	64.2	63.9				
Avg. Dist. to Rail [m]	3.1	0.9	1.5	0.8	0.8	1.4				
Avg. Stride Freq. [Hz]	2.4	2.4	2.3	2.3	2.4	2.4				
Avg. Stride Length [m]	6.1	7.5	7.1	7.2	7.4	7.2				



Report Created: Wed 13 March 2024 14:33 GMT+10

[] Ranking at each section and finish

-:--- No data available at this section

NA No data available



Page 4/11



Horse/Jockey Name	Give Me Space
Final Rank	4
Fastest Section Time (Section)	0:11.14 (400m)
Top Speed [km/h] (Section)	67.3 (Overall)
Race State	Finished



Race 3: SKY RACING QTIS Two-Year-Old Maiden Plate - 1200m

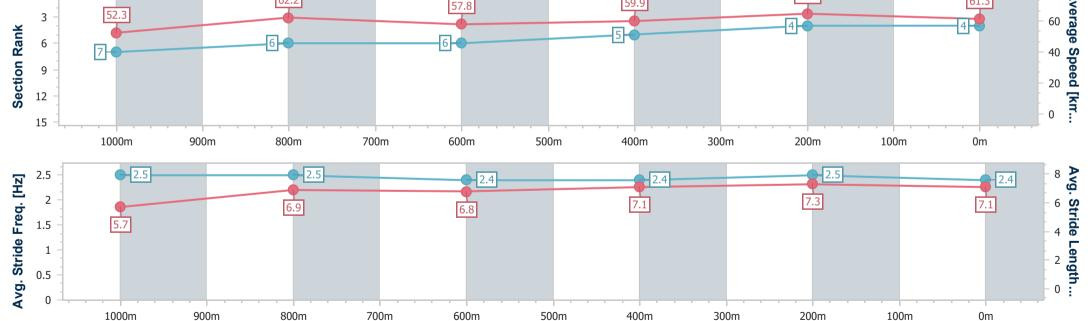


13 March 2024 - 14:15

Track Rating: Soft 7, Weather: Fine, Rail Position: +10.5 Entire

BRISBANE RACING CLUB

Section	Overall	1000m	800m	600m	400m	200m			
Section Times	1:12.86 [4] (0:13.78)	0:59.08 [7] (0:11.60)	0:47.48 [6] (0:12.52)	0:34.96 [6] (0:12.07)	0:22.89 [5] (0:11.14)	0:11.75 [4] (0:11.75)			
Average Speed [km/h]	52.3	62.2	57.8	59.9	64.7	61.3			
Top Speed [km/h]	67.3	67.2	59.1	62.8	65.9	65.8			
Avg. Dist. to Rail [m]	3.7	1.5	1.2	0.4	1.8	4.2			
Avg. Stride Freq. [Hz]	2.5	2.5	2.4	2.4	2.5	2.4			
Avg. Stride Length [m]	5.7	6.9	6.8	7.1	7.3	7.1			



Report Created: Wed 13 March 2024 14:33 GMT+10

[] Ranking at each section and finish

-:--- No data available at this section

NA No data available



Page 5/11



Horse/Jockey Name	Aikau
Final Rank	5
Fastest Section Time (Section)	0:11.44 (400m)
Top Speed [km/h] (Section)	67.0 (Overall)
Race State	Finished



Race 3: SKY RACING QTIS Two-Year-Old Maiden Plate - 1200m

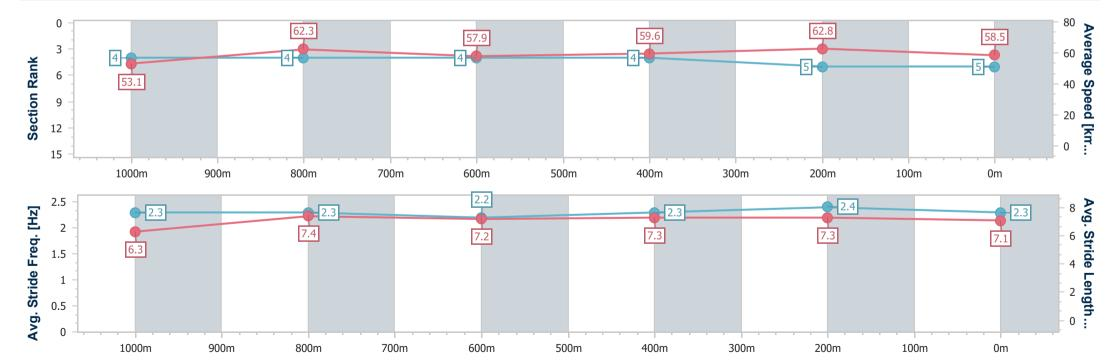


13 March 2024 - 14:15

Track Rating: Soft 7, Weather: Fine, Rail Position: +10.5 Entire

BRISBANE RACING CLUB

Section	Overall	1000m	800m	600m	400m	200m
Section Times	1:13.55 [5] (0:13.59)	0:59.96 [4] (0:11.57)	0:48.39 [4] (0:12.49)	0:35.90 [4] (0:12.11)	0:23.79 [4] (0:11.44)	0:12.35 [5] (0:12.35)
Average Speed [km/h]	53.1	62.3	57.9	59.6	62.8	58.5
Top Speed [km/h]	67.0	66.8	59.5	62.4	65.6	61.2
Avg. Dist. to Rail [m]	4.6	1.3	0.6	0.3	1.6	1.0
Avg. Stride Freq. [Hz]	2.3	2.3	2.2	2.3	2.4	2.3
Avg. Stride Length [m]	6.3	7.4	7.2	7.3	7.3	7.1



Report Created: Wed 13 March 2024 14:33 GMT+10

[] Ranking at each section and finish

-:--- No data available at this section

NA No data available



Page 6/11



Horse/Jockey Name	Wayfarer's Way
Final Rank	6
Fastest Section Time (Section)	0:11.36 (400m)
Top Speed [km/h] (Section)	66.6 (1000m)
Race State	Finished



Race 3: SKY RACING QTIS Two-Year-Old Maiden Plate - 1200m

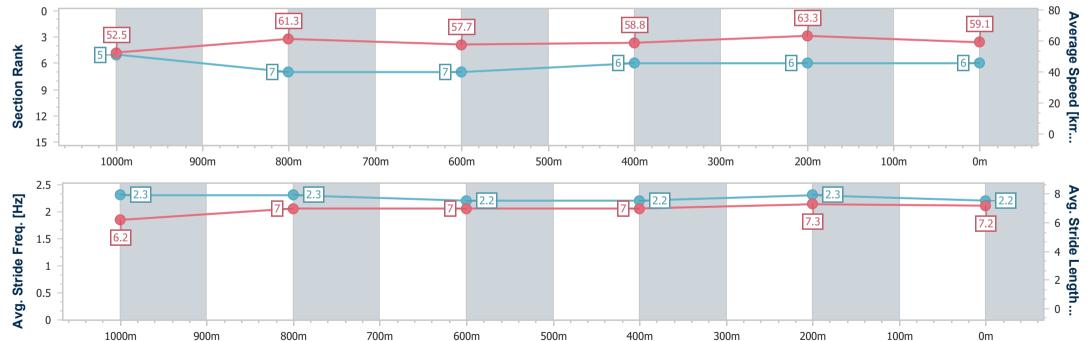


13 March 2024 - 14:15

Track Rating: Soft 7, Weather: Fine, Rail Position: +10.5 Entire

BRISBANE RACING CLUB

Section	Overall	1000m	800m	600m	400m	200m			
Section Times	1:13.63 [6] (0:13.70)	0:59.93 [5] (0:11.78)	0:48.15 [7] (0:12.52)	0:35.63 [7] (0:12.11)	0:23.52 [6] (0:11.36)	0:12.16 [6] (0:12.16)			
verage Speed [km/h]	52.5	61.3	57.7	58.8	63.3	59.1			
Top Speed [km/h]	66.5	66.6	58.8	61.2	64.2	62.6			
vg. Dist. to Rail [m]	4.3	1.9	0.7	1.8	1.4	2.6			
vg. Stride Freq. [Hz]	2.3	2.3	2.2	2.2	2.3	2.2			
g. Stride Length [m]	6.2	7.0	7.0	7.0	7.3	7.2			



Report Created: Wed 13 March 2024 14:33 GMT+10

[] Ranking at each section and finish

-:--- No data available at this section

NA No data available



Page 7/11



Horse/Jockey Name	The Vocalist
Final Rank	7
Fastest Section Time (Section)	0:11.59 (1000m)
Top Speed [km/h] (Section)	67.1 (1000m)
Race State	Finished



Race 3: SKY RACING QTIS Two-Year-Old Maiden Plate - 1200m

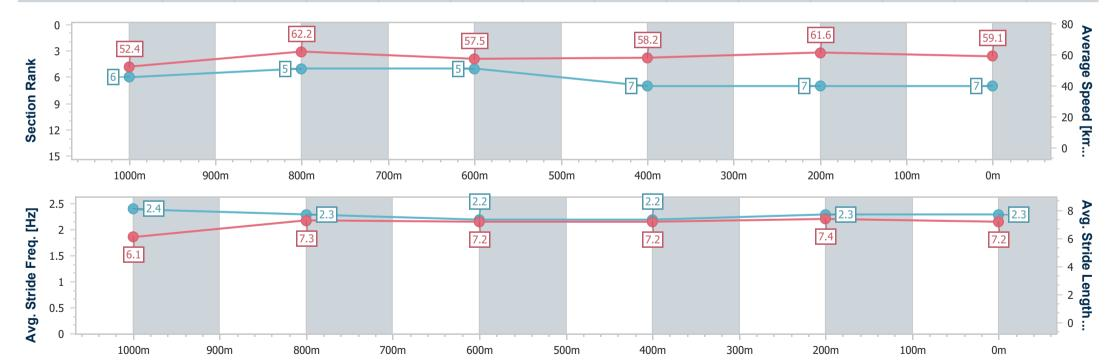


13 March 2024 - 14:15

Track Rating: Soft 7, Weather: Fine, Rail Position: +10.5 Entire

BRISBANE RACING CLUB

Section	Overall	1000m	800m	600m	400m	200m				
Section Times	1:13.95 [7] (0:13.78)	1:00.17 [6] (0:11.59)	0:48.58 [5] (0:12.52)	0:36.06 [5] (0:12.23)	0:23.83 [7] (0:11.64)	0:12.19 [7] (0:12.19)				
Average Speed [km/h]	52.4	62.2	57.5	58.2	61.6	59.1				
Top Speed [km/h]	66.8	67.1	59.5	60.1	63.0	60.2				
Avg. Dist. to Rail [m]	0.7	0.5	0.4	1.6	2.2	1.2				
Avg. Stride Freq. [Hz]	2.4	2.3	2.2	2.2	2.3	2.3				
Avg. Stride Length [m]	6.1	7.3	7.2	7.2	7.4	7.2				



Report Created: Wed 13 March 2024 14:33 GMT+10

[] Ranking at each section and finish

-:--- No data available at this section

NA No data available



Page 8/11



Horse/Jockey Name	Barnacus
Final Rank	8
Fastest Section Time (Section)	0:11.71 (400m)
Top Speed [km/h] (Section)	68.2 (1000m)
Race State	Finished



Race 3: SKY RACING QTIS Two-Year-Old Maiden Plate - 1200m

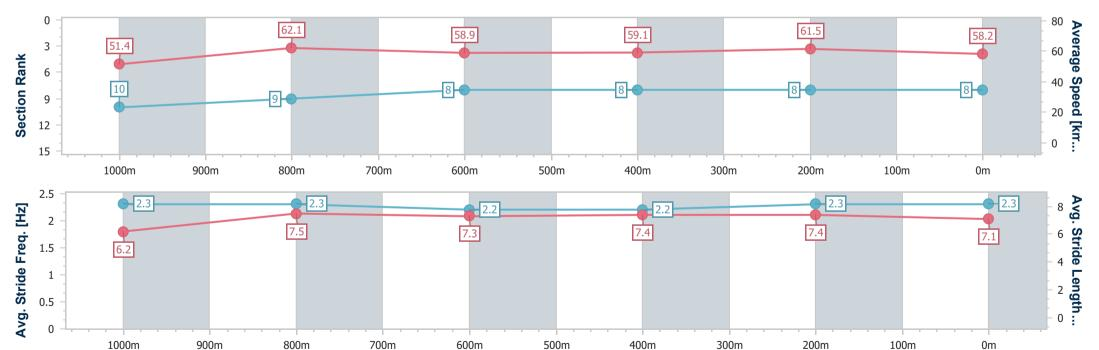


13 March 2024 - 14:15

Track Rating: Soft 7, Weather: Fine, Rail Position: +10.5 Entire

BRISBANE RACING CLUB

Section	Overall	1000m	800m	600m	400m	200m		
Section Times	1:14.35 [8] (0:14.03)	1:00.32 [10] (0:11.72)	0:48.60 [9] (0:12.32)	0:36.28 [8] (0:12.20)	0:24.08 [8] (0:11.71)	0:12.37 [8] (0:12.37)		
Average Speed [km/h]	51.4	62.1	58.9	59.1	61.5	58.2		
Top Speed [km/h]	66.6	68.2	60.6	61.3	63.3	59.9		
Avg. Dist. to Rail [m]	5.9	2.5	1.6	0.6	1.8	3.4		
Avg. Stride Freq. [Hz]	2.3	2.3	2.2	2.2	2.3	2.3		
Avg. Stride Length [m]	6.2	7.5	7.3	7.4	7.4	7.1		



Report Created: Wed 13 March 2024 14:33 GMT+10

[] Ranking at each section and finish

-:--- No data available at this section

NA No data available



Page 9/11



Horse/Jockey Name	Pride Of Venus
Final Rank	9
Fastest Section Time (Section)	0:11.57 (400m)
Top Speed [km/h] (Section)	66.2 (1000m)
Race State	Finished



Race 3: SKY RACING QTIS Two-Year-Old Maiden Plate - 1200m

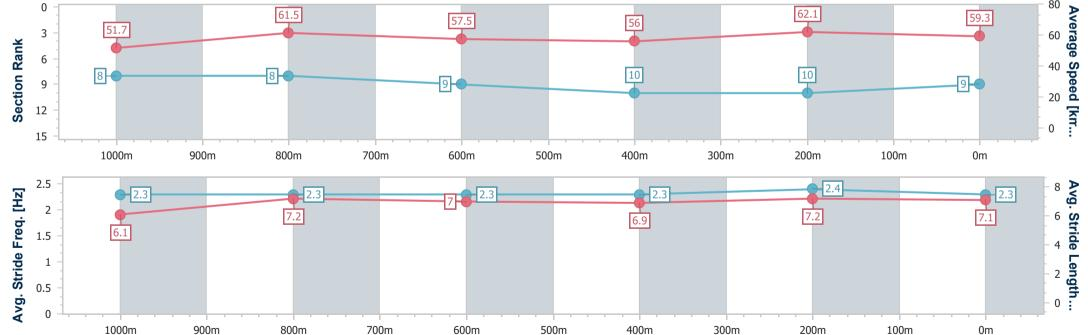


13 March 2024 - 14:15

Track Rating: Soft 7, Weather: Fine, Rail Position: +10.5 Entire



Section	Overall	1000m	800m	600m	400m	200m				
Section Times	1:14.93 [9] (0:13.95)	1:00.98 [8] (0:11.75)	0:49.23 [8] (0:12.58)	0:36.65 [9] (0:12.95)	0:23.70 [10] (0:11.57)	0:12.13 [10] (0:12.13)				
Average Speed [km/h]	51.7	61.5	57.5	56.0	62.1	59.3				
Top Speed [km/h]	66.0	66.2	59.5	59.6	65.1	64.9				
Avg. Dist. to Rail [m]	4.9	1.6	0.6	1.3	1.5	0.6				
Avg. Stride Freq. [Hz]	2.3	2.3	2.3	2.3	2.4	2.3				
Avg. Stride Length [m]	6.1	7.2	7.0	6.9	7.2	7.1				



Report Created: Wed 13 March 2024 14:33 GMT+10

[] Ranking at each section and finish

-:--- No data available at this section





Horse/Jockey Name Champagne River Final Rank 10 Fastest Section Time (Section) 0:11.87 (1000m) Top Speed [km/h] (Section) 64.3 (Overall) Race State Finished



Doomben QLD Professional

Race 3: SKY RACING QTIS Two-Year-Old Maiden Plate - 1200m

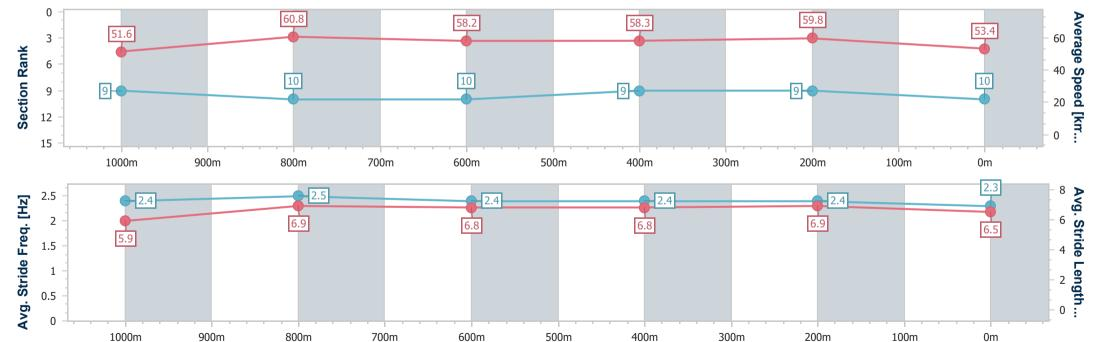


13 March 2024 - 14:15

Track Rating: Soft 7, Weather: Fine, Rail Position: +10.5 Entire

BRISBANE RACING CLUB

Section	Overall	1000m	800m	600m	400m	200m
Section Times	1:16.21 [10] (0:14.03)	1:02.18 [9] (0:11.87)	0:50.31 [10] (0:12.41)	0:37.90 [10] (0:12.38)	0:25.52 [9] (0:12.03)	0:13.49 [9] (0:13.49)
Average Speed [km/h]	51.6	60.8	58.2	58.3	59.8	53.4
Top Speed [km/h]	64.3	64.2	61.0	59.9	62.2	59.8
Avg. Dist. to Rail [m]	7.5	2.2	0.8	0.6	0.5	1.3
Avg. Stride Freq. [Hz]	2.4	2.5	2.4	2.4	2.4	2.3
Avg. Stride Length [m]	5.9	6.9	6.8	6.8	6.9	6.5



Report Created: Wed 13 March 2024 14:33 GMT+10

[] Ranking at each section and finish

-:--- No data available at this section

NA No data available



Page 11/11



Race 4: MAGIC MILLIONS NATIONAL SALE ENTRIES OPEN Class 1 Plate - 1660m

13 March 2024 - 14:49



Track Rating: Soft 7, Weather: Fine, Rail Position: +10.5 Entire

Section Field		S				Overall 1:42.14 (0:17.36)	1400m 1:24.78 (0:11.88)	1200m 1:12.90 (0:12.45)	1000m 1:00.45 (0:12.41)	800m 0:48.04 (0:12.66)	600m 0:35.38 (0:12.14)	400m 0:23.24 (0:11.35)	Last 600m 0:35.38	
Rank	TAB	B Horse/Jockey	Barrier	Top Speed [km/h]	Fastest Section									Distance Travelled [m]
1	9	TORABELLA	9	65.0	0:11.35	1:42.14 [1]	1:24.78 [1]	1:12.90 [1]	1:00.45 [1]	0:48.01 [2]	0:35.38 [1]	0:23.24 [1]	0:35.38	
		Angela Jones		Overall	400m	(0:17.36)	(0:11.88)	(0:12.45)	(0:12.44)	(0:12.63)	(0:12.14)	(0:11.35)		
2	2	RUSSIAN MYSTIC	2	66.4	0:11.14	1:42.29 [2]	1:24.57 [3]	1:12.71 [3]	1:00.33 [3]	0:47.90 [4]	0:35.34 [3]	0:23.14 [3]	0:35.34	+1
		Bailey Wheeler		400m	400m	(0:17.72)	(0:11.86)	(0:12.38)	(0:12.43)	(0:12.56)	(0:12.20)	(0:11.14)		
3	1	BITOFTHEBLARNEY	1	65.4	0:11.25	1:42.60 [3]	1:24.51 [5]	1:12.79 [5]	1:00.44 [5]	0:48.03 [6]	0:35.57 [5]	0:23.31 [5]	0:35.57	-1
		James Orman		400m	400m	(0:18.09)	(0:11.72)	(0:12.35)	(0:12.41)	(0:12.46)	(0:12.26)	(0:11.25)		
4	6	PAUJI POWER	6	64.6	0:11.70	1:43.44 [4]	1:25.97 [2]	1:14.11 [2]	1:01.66 [2]	0:49.12 [3]	0:36.45 [4]	0:24.21 [4]	0:36.45	+5
		Nikita Beriman		Overall	400m	(0:17.47)	(0:11.86)	(0:12.45)	(0:12.54)	(0:12.67)	(0:12.24)	(0:11.70)		
5	7	POWER GLIDER	7	66.2	0:11.66	1:43.67 [5]	1:25.43 [6]	1:13.76 [6]	1:01.34 [6]	0:49.12 [5]	0:36.43 [6]	0:24.29 [6]	0:36.43	+7
		Elione Chaves		Overall	400m	(0:18.24)	(0:11.67)	(0:12.42)	(0:12.22)	(0:12.69)	(0:12.14)	(0:11.66)		
6	5	BLUMSTIEN	5	65.6	0:11.80	1:43.72 [6]	1:25.85 [4]	1:14.05 [4]	1:01.65 [4]	0:49.62 [1]	0:36.95 [2]	0:24.69 [2]	0:36.95	+4
		Michael Rodd		Overall	1400m	(0:17.87)	(0:11.80)	(0:12.40)	(0:12.03)	(0:12.67)	(0:12.26)	(0:11.99)		

Scratched: Patti Waggin (#10), Moszur (#8), Spirit Of Giving (#3), The Seeker (#4)

Report Created: Wed 13 March 2024 18:18 GMT+1 (Note: Timing is based on position data)

[] Ranking at each section and finish No data available at this section No data available

NA





Race 4: MAGIC MILLIONS NATIONAL SALE ENTRIES OPEN Class 1 Plate - 1660m

13 March 2024 - 14:49



Track Rating: Soft 7, Weather: Fine, Rail Position: +10.5 Entire

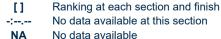
 Section
 200m
 Last 600m

 Field Times
 0:11.89 (0:11.89)
 0:35.38

Rank	TAI	B Horse/Jockey	Barrier	Top Speed [km/h]	Fastest Section		Margin		Distance Travelled [m]
1	9	TORABELLA	9	65.0	0:11.35	0:11.89 [1]	1:42.14	0:35.38	
		Angela Jones		Overall	400m	(0:11.89)			
2	2	RUSSIAN MYSTIC	2	66.4	0:11.14	0:12.00 [2]	0.15L	0:35.34	+1
		Bailey Wheeler		400m	400m	(0:12.00)			
3	1	BITOFTHEBLARNEY	1	65.4	0:11.25	0:12.06 [3]	0.31L	0:35.57	-1
		James Orman		400m	400m	(0:12.06)			
4	6	PAUJI POWER	6	64.6	0:11.70	0:12.51 [4]	0.84L	0:36.45	+5
		Nikita Beriman		Overall	400m	(0:12.51)			
5	7	POWER GLIDER	7	66.2	0:11.66	0:12.63 [6]	0.23L	0:36.43	+7
		Elione Chaves		Overall	400m	(0:12.63)			
6	5	BLUMSTIEN	5	65.6	0:11.80	0:12.70 [5]	0.05L	0:36.95	+4
		Michael Rodd		Overall	1400m	(0:12.70)			

Scratched: Patti Waggin (#10), Moszur (#8), Spirit Of Giving (#3), The Seeker (#4)









Race 5: OPERA QLD REGIONAL TOUR AT EF Maiden Plate - 1660m



13 March 2024 - 15:24

Track Rating: Soft 7, Weather: Fine, Rail Position: +10.5 Entire

Section Field		s				Overall 1:42.18 (0:17.58)	1400m 1:24.60 (0:11.75)	1200m 1:12.85 (0:12.02)	1000m 1:00.83 (0:12.71)	800m 0:48.12 (0:12.64)	600m 0:35.48 (0:11.75)	400m 0:23.73 (0:11.35)	Last 600m 0:35.48	
Rank	TAE	3 Horse/Jockey	Barrier	Top Speed [km/h]	Fastest Section									Distance Travelled [m]
1	7	SMOKIN' DE QUO	7	64.0	0:11.35	1:42.18 [1]	1:24.60 [1]	1:12.72 [3]	1:00.83 [1]	0:48.12 [1]	0:35.48 [1]	0:23.73 [1]	0:35.48	
		Bailey Wheeler		200m	400m	(0:17.58)	(0:11.88)	(0:11.89)	(0:12.71)	(0:12.64)	(0:11.75)	(0:11.35)		
2	6	FIDDLER ONTHE ROOF	6	64.0	0:11.53	1:42.54 [2]	1:24.91 [2]	1:13.13 [2]	1:00.96 [3]	0:48.27 [3]	0:35.57 [3]	0:23.81 [2]	0:35.57	+9
		Andrew Mallyon		1400m	400m	(0:17.63)	(0:11.78)	(0:12.17)	(0:12.69)	(0:12.70)	(0:11.76)	(0:11.53)		
3	9	HATASU	9	65.0	0:11.24	1:42.57 [3]	1:24.19 [8]	1:12.22 [8]	1:00.04 [9]	0:47.48 [9]	0:34.78 [9]	0:23.15 [9]	0:34.78	+9
		Jake Bayliss		400m	400m	(0:18.38)	(0:11.97)	(0:12.18)	(0:12.56)	(0:12.70)	(0:11.63)	(0:11.24)		
4	8	AUTORA	8	63.6	0:11.58	1:42.66 [4]	1:24.68 [5]	1:13.01 [4]	1:00.89 [4]	0:48.20 [5]	0:35.56 [5]	0:23.75 [5]	0:35.56	+9
		Mark Du Plessis		400m	400m	(0:17.98)	(0:11.67)	(0:12.12)	(0:12.69)	(0:12.64)	(0:11.81)	(0:11.58)		
5	2	SHAMUKA	2	63.8	0:11.49	1:42.86 [5]	1:24.95 [3]	1:13.06 [5]	1:01.02 [5]	0:48.49 [4]	0:35.79 [4]	0:24.01 [4]	0:35.79	+8
		Noel Callow		400m	400m	(0:17.91)	(0:11.89)	(0:12.04)	(0:12.53)	(0:12.70)	(0:11.78)	(0:11.49)		
6	5	DREAM PASSAGE	5	63.3	0:11.54	1:42.95 [6]	1:24.22 [9]	1:12.50 [9]	1:00.43 [8]	0:47.93 [8]	0:35.37 [8]	0:23.70 [8]	0:35.37	+3
		Angela Jones		400m	400m	(0:18.73)	(0:11.72)	(0:12.07)	(0:12.50)	(0:12.56)	(0:11.67)	(0:11.54)		
7	1	DISCOVER	1	63.9	0:11.53	1:43.15 [7]	1:24.87 [6]	1:13.15 [6]	1:00.98 [6]	0:48.43 [6]	0:35.77 [7]	0:24.02 [7]	0:35.77	+7
		Ryan Maloney		400m	400m	(0:18.28)	(0:11.72)	(0:12.17)	(0:12.55)	(0:12.66)	(0:11.75)	(0:11.53)		
8	4	THE HINDUSTAN	4	65.8	0:11.40	1:43.42 [8]	1:25.49 [4]	1:14.09 [1]	1:02.03 [2]	0:49.26 [2]	0:36.48 [2]	0:24.64 [3]	0:36.48	+2
		James Orman		1400m	1400m	(0:17.93)	(0:11.40)	(0:12.06)	(0:12.77)	(0:12.78)	(0:11.84)	(0:11.95)		
9	3	I'M PHYSICAL	3	62.6	0:11.71	1:44.01 [9]	1:25.72 [7]	1:13.95 [7]	1:01.81 [7]	0:49.23 [7]	0:36.69 [6]	0:24.98 [6]	0:36.69	+3
		Kirk Matheson		1400m	600m	(0:18.29)	(0:11.77)	(0:12.14)	(0:12.58)	(0:12.54)	(0:11.71)	(0:11.81)		

Scratched: Miss Ribchester (#10), Valentino Tease (#11)

Report Created: Wed 13 March 2024 15:47 GMT+1 (Note: Timing is based on position data)

[] Ranking at each section and finish .:-..- No data available at this section

No data available

NA





Race 5: OPERA QLD REGIONAL TOUR AT EF Maiden Plate - 1660m



13 March 2024 - 15:24

Track Rating: Soft 7, Weather: Fine, Rail Position: +10.5 Entire

Section	200m	Last 600m
Field Times	0:12.38	0:35.48
	(0:12.38)	

Rank	TAE	B Horse/Jockey	Barrier	Top Speed [km/h]	Fastest Section		Margin		Distance Travelled [m]
1	7	SMOKIN' DE QUO	7	64.0	0:11.35	0:12.38 [1]	1:42.18	0:35.48	
		Bailey Wheeler		200m	400m	(0:12.38)			
2	6	FIDDLER ONTHE ROOF	6	64.0	0:11.53	0:12.28 [2]	0.36L	0:35.57	+9
		Andrew Mallyon		1400m	400m	(0:12.28)			
3	9	HATASU	9	65.0	0:11.24	0:11.91 [6]	0.03L	0:34.78	+9
		Jake Bayliss		400m	400m	(0:11.91)			
4	8	AUTORA	8	63.6	0:11.58	0:12.17 [4]	0.09L	0:35.56	+9
		Mark Du Plessis		400m	400m	(0:12.17)			
5	2	SHAMUKA	2	63.8	0:11.49	0:12.52 [3]	0.2L	0:35.79	+8
		Noel Callow		400m	400m	(0:12.52)			
6	5	DREAM PASSAGE	5	63.3	0:11.54	0:12.16 [8]	0.09L	0:35.37	+3
		Angela Jones		400m	400m	(0:12.16)			
7	1	DISCOVER	1	63.9	0:11.53	0:12.49 [5]	0.2L	0:35.77	+7
		Ryan Maloney		400m	400m	(0:12.49)			
8	4	THE HINDUSTAN	4	65.8	0:11.40	0:12.69 [7]	0.27L	0:36.48	+2
		James Orman		1400m	1400m	(0:12.69)			
9	3	I'M PHYSICAL	3	62.6	0:11.71	0:13.17 [9]	0.59L	0:36.69	+3
		Kirk Matheson		1400m	600m	(0:13.17)			

Scratched: Miss Ribchester (#10), Valentino Tease (#11)

Report Created: Wed 13 March 2024 15:47 GMT+1 (Note: Timing is based on position data)

[] Ranking at each section and finish .:-..- No data available at this section

No data available

NA





Horse/Jockey Name	Smokin' De Quo
Final Rank	1
Fastest Section Time (Section)	0:11.35 (400m)
Top Speed [km/h] (Section)	64.0 (200m)
Race State	Finished



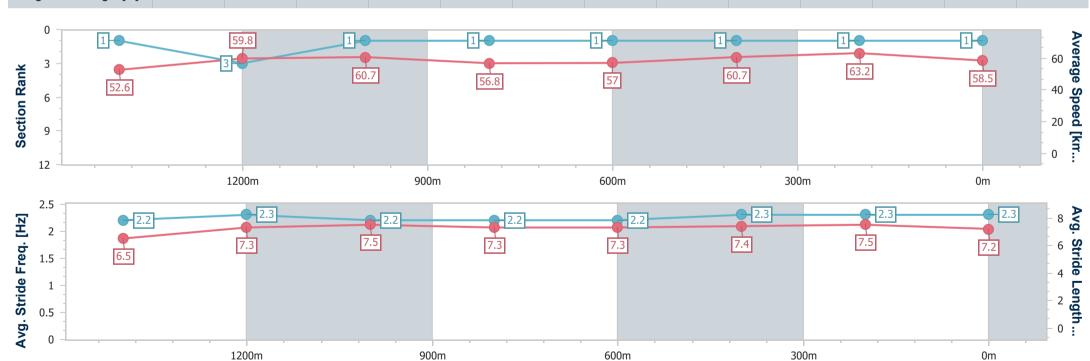
Race 5: OPERA QLD REGIONAL TOUR AT EF Maiden Plate - 1660m



13 March 2024 - 15:24

Track Rating: Soft 7, Weather: Fine, Rail Position: +10.5 Entire

Section	Overall	1400m	1200m	1000m	800m	600m	400m	200m		
Section Times	1:42.18 [1] (0:17.58)	1:24.60 [1] (0:11.88)	1:12.72 [3] (0:11.89)	1:00.83 [1] (0:12.71)	0:48.12 [1] (0:12.64)	0:35.48 [1] (0:11.75)	0:23.73 [1] (0:11.35)	0:12.38 [1] (0:12.38)		
Average Speed [km/h]	52.6	59.8	60.7	56.8	57.0	60.7	63.2	58.5		
Top Speed [km/h]	63.7	63.7	61.5	61.2	57.9	61.5	64.0	64.0		
Avg. Dist. to Rail [m]	2.1	2.3	0.5	0.4	0.3	1.5	2.2	2.3		
Avg. Stride Freq. [Hz]	2.2	2.3	2.2	2.2	2.2	2.3	2.3	2.3		
Avg. Stride Length [m]	6.5	7.3	7.5	7.3	7.3	7.4	7.5	7.2		



Report Created: Wed 13 March 2024 15:47 GMT+10

[] Ranking at each section and finish

-:--- No data available at this section





Horse/Jockey Name Fiddler Onthe Roof Final Rank 2 Fastest Section Time (Section) 0:11.53 (400m) Top Speed [km/h] (Section) 64.0 (1400m) Race State Finished



Doomben QLD Professional

Race 5: OPERA QLD REGIONAL TOUR AT EF Maiden Plate - 1660m

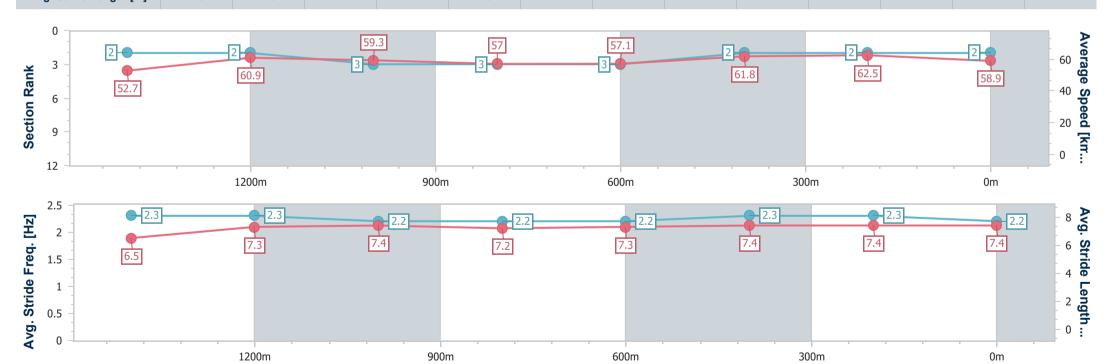


RACING CLUB

13 March 2024 - 15:24

Track Rating: Soft 7, Weather: Fine, Rail Position: +10.5 Entire

Section	Overall	1400m	1200m	1000m	800m	600m	400m	200m			
Section Times	1:42.54 [2] (0:17.63)	1:24.91 [2] (0:11.78)	1:13.13 [2] (0:12.17)	1:00.96 [3] (0:12.69)	0:48.27 [3] (0:12.70)	0:35.57 [3] (0:11.76)	0:23.81 [2] (0:11.53)	0:12.28 [2] (0:12.28)			
Average Speed [km/h]	52.7	60.9	59.3	57.0	57.1	61.8	62.5	58.9			
Top Speed [km/h]	63.5	64.0	61.5	59.8	58.3	62.5	63.7	63.3			
Avg. Dist. to Rail [m]	0.9	0.3	1.0	1.3	1.3	0.9	1.4	1.0			
Avg. Stride Freq. [Hz]	2.3	2.3	2.2	2.2	2.2	2.3	2.3	2.2			
Avg. Stride Length [m]	6.5	7.3	7.4	7.2	7.3	7.4	7.4	7.4			



Report Created: Wed 13 March 2024 15:47 GMT+10

[] Ranking at each section and finish

-:--.- No data available at this section

NA No data available



Page 4/11



Horse/Jockey Name	Hatasu
Final Rank	3
Fastest Section Time (Section)	0:11.24 (400m)
Top Speed [km/h] (Section)	65.0 (400m)
Race State	Finished



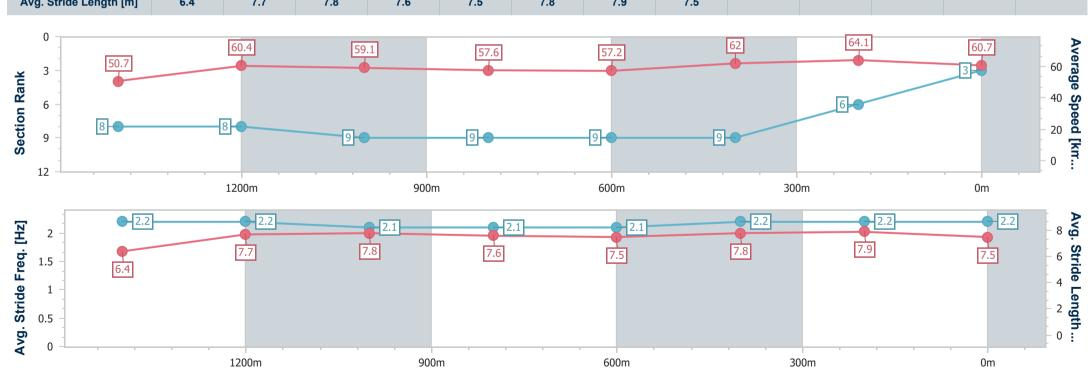
Race 5: OPERA QLD REGIONAL TOUR AT EF Maiden Plate - 1660m



13 March 2024 - 15:24

Track Rating: Soft 7, Weather: Fine, Rail Position: +10.5 Entire

Section	Overall	1400m	1200m	1000m	800m	600m	400m	200m			
Section Times	1:42.57 [3] (0:18.38)	1:24.19 [8] (0:11.97)	1:12.22 [8] (0:12.18)	1:00.04 [9] (0:12.56)	0:47.48 [9] (0:12.70)	0:34.78 [9] (0:11.63)	0:23.15 [9] (0:11.24)	0:11.91 [6] (0:11.91)			
Average Speed [km/h]	50.7	60.4	59.1	57.6	57.2	62.0	64.1	60.7			
Top Speed [km/h]	61.3	62.2	61.0	59.6	58.3	62.9	65.0	64.6			
Avg. Dist. to Rail [m]	1.3	0.8	1.4	1.2	1.3	0.4	0.9	1.3			
Avg. Stride Freq. [Hz]	2.2	2.2	2.1	2.1	2.1	2.2	2.2	2.2			
Avg. Stride Length [m]	6.4	7.7	7.8	7.6	7.5	7.8	7.9	7.5			ı



Report Created: Wed 13 March 2024 15:47 GMT+10

[] Ranking at each section and finish

-:--- No data available at this section

NA No data available



Page 5/11



Horse/Jockey Name	Autora
Final Rank	4
Fastest Section Time (Section)	0:11.58 (400m)
Top Speed [km/h] (Section)	63.6 (400m)
Race State	Finished



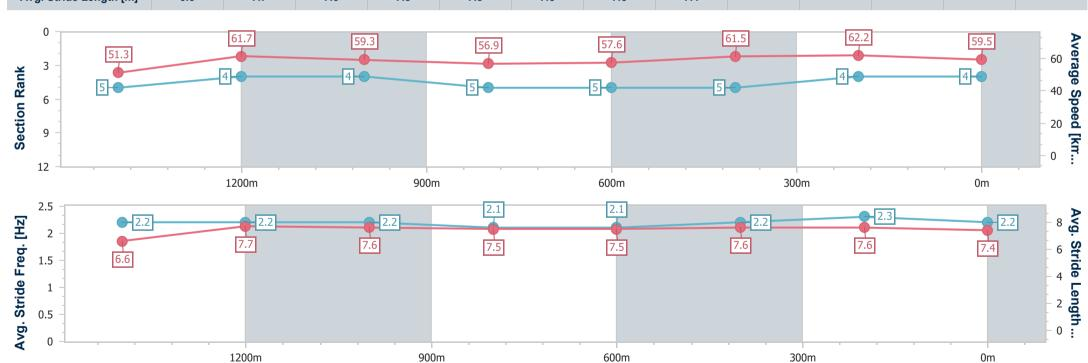
Race 5: OPERA QLD REGIONAL TOUR AT EF Maiden Plate - 1660m



13 March 2024 - 15:24

Track Rating: Soft 7, Weather: Fine, Rail Position: +10.5 Entire

Section	Overall	1400m	1200m	1000m	800m	600m	400m	200m			
Section Times	1:42.66 [4] (0:17.98)	1:24.68 [5] (0:11.67)	1:13.01 [4] (0:12.12)	1:00.89 [4] (0:12.69)	0:48.20 [5] (0:12.64)	0:35.56 [5] (0:11.81)	0:23.75 [5] (0:11.58)	0:12.17 [4] (0:12.17)			
Average Speed [km/h]	51.3	61.7	59.3	56.9	57.6	61.5	62.2	59.5			
Top Speed [km/h]	62.2	63.3	61.4	59.9	58.6	62.4	63.6	63.1			
Avg. Dist. to Rail [m]	0.8	1.3	0.8	1.2	1.9	1.3	1.8	2.2			
Avg. Stride Freq. [Hz]	2.2	2.2	2.2	2.1	2.1	2.2	2.3	2.2			
Avg. Stride Length [m]	6.6	7.7	7.6	7.5	7.5	7.6	7.6	7.4			



Report Created: Wed 13 March 2024 15:47 GMT+10

[] Ranking at each section and finish

-:--- No data available at this section

NA No data available



Page 6/11



Horse/Jockey Name	Shamuka
Final Rank	5
Fastest Section Time (Section)	0:11.49 (400m)
Top Speed [km/h] (Section)	63.8 (400m)
Race State	Finished



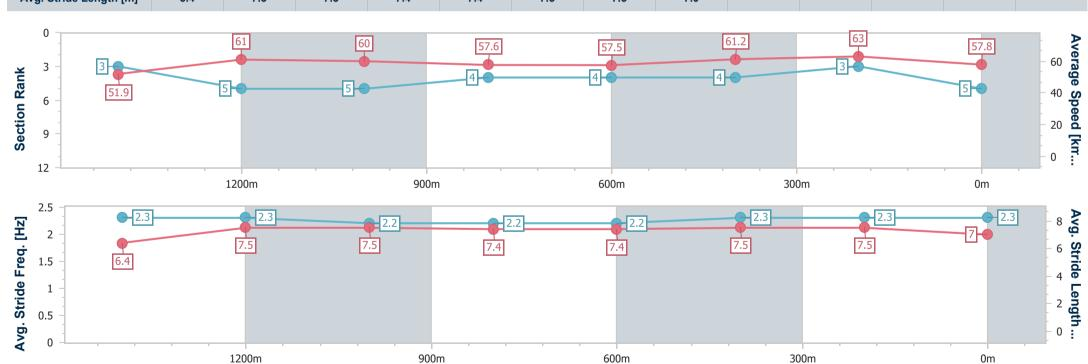
Race 5: OPERA QLD REGIONAL TOUR AT EF Maiden Plate - 1660m



13 March 2024 - 15:24

Track Rating: Soft 7, Weather: Fine, Rail Position: +10.5 Entire

Section	Overall	1400m	1200m	1000m	800m	600m	400m	200m			
Section Times	1:42.86 [5] (0:17.91)	1:24.95 [3] (0:11.89)	1:13.06 [5] (0:12.04)	1:01.02 [5] (0:12.53)	0:48.49 [4] (0:12.70)	0:35.79 [4] (0:11.78)	0:24.01 [4] (0:11.49)	0:12.52 [3] (0:12.52)			
Average Speed [km/h]	51.9	61.0	60.0	57.6	57.5	61.2	63.0	57.8			
Top Speed [km/h]	62.5	63.4	61.2	60.5	58.3	62.1	63.8	63.6			
Avg. Dist. to Rail [m]	1.8	0.5	0.5	0.7	1.2	0.3	1.2	0.5			
Avg. Stride Freq. [Hz]	2.3	2.3	2.2	2.2	2.2	2.3	2.3	2.3			
Avg. Stride Length [m]	6.4	7.5	7.5	7.4	7.4	7.5	7.5	7.0			



Report Created: Wed 13 March 2024 15:47 GMT+10

[] Ranking at each section and finish

-:--- No data available at this section

NA No data available





Horse/Jockey Name	Dream Passage
Final Rank	6
Fastest Section Time (Section)	0:11.54 (400m)
Top Speed [km/h] (Section)	63.3 (400m)
Race State	Finished



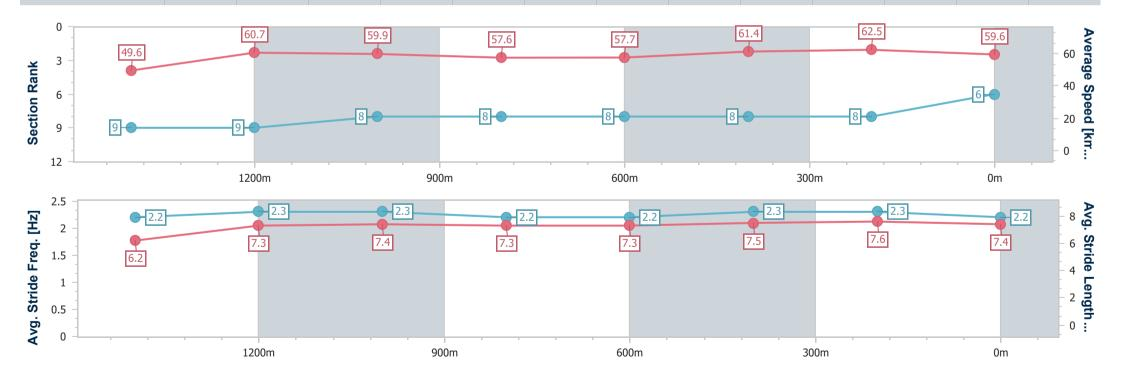
Race 5: OPERA QLD REGIONAL TOUR AT EF Maiden Plate - 1660m



13 March 2024 - 15:24

Track Rating: Soft 7, Weather: Fine, Rail Position: +10.5 Entire

Section	Overall	1400m	1200m	1000m	800m	600m	400m	200m			
Section Times	1:42.95 [6] (0:18.73)	1:24.22 [9] (0:11.72)	1:12.50 [9] (0:12.07)	1:00.43 [8] (0:12.50)	0:47.93 [8] (0:12.56)	0:35.37 [8] (0:11.67)	0:23.70 [8] (0:11.54)	0:12.16 [8] (0:12.16)			
Average Speed [km/h]	49.6	60.7	59.9	57.6	57.7	61.4	62.5	59.6			ı
Top Speed [km/h]	60.6	62.1	61.4	60.2	58.8	62.3	63.3	63.0			
Avg. Dist. to Rail [m]	2.2	1.5	0.3	0.4	0.1	0.6	0.6	1.2			
Avg. Stride Freq. [Hz]	2.2	2.3	2.3	2.2	2.2	2.3	2.3	2.2			
Avg. Stride Length [m]	6.2	7.3	7.4	7.3	7.3	7.5	7.6	7.4			



Report Created: Wed 13 March 2024 15:47 GMT+10

[] Ranking at each section and finish

-:--.- No data available at this section

NA No data available



Page 8/11



Horse/Jockey Name	Discover
Final Rank	7
Fastest Section Time (Section)	0:11.53 (400m)
Top Speed [km/h] (Section)	63.9 (400m)
Race State	Finished



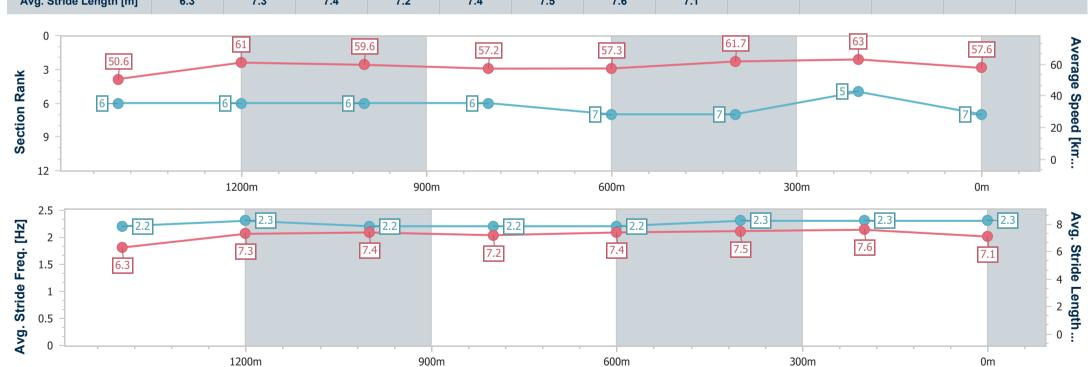
Race 5: OPERA QLD REGIONAL TOUR AT EF Maiden Plate - 1660m



13 March 2024 - 15:24

Track Rating: Soft 7, Weather: Fine, Rail Position: +10.5 Entire

Section	Overall	1400m	1200m	1000m	800m	600m	400m	200m			
Section Times	1:43.15 [7] (0:18.28)	1:24.87 [6] (0:11.72)	1:13.15 [6] (0:12.17)	1:00.98 [6] (0:12.55)	0:48.43 [6] (0:12.66)	0:35.77 [7] (0:11.75)	0:24.02 [7] (0:11.53)	0:12.49 [5] (0:12.49)			
Average Speed [km/h]	50.6	61.0	59.6	57.2	57.3	61.7	63.0	57.6			
Top Speed [km/h]	61.2	62.3	61.6	59.6	58.5	62.7	63.9	63.4			
Avg. Dist. to Rail [m]	0.5	0.9	0.3	0.4	0.7	1.2	3.5	2.8			
Avg. Stride Freq. [Hz]	2.2	2.3	2.2	2.2	2.2	2.3	2.3	2.3			
Avg. Stride Length [m]	6.3	7.3	7.4	7.2	7.4	7.5	7.6	7.1			



Report Created: Wed 13 March 2024 15:47 GMT+10

[] Ranking at each section and finish

-:--.- No data available at this section

NA No data available





Horse/Jockey Name	The Hindustan
Final Rank	8
Fastest Section Time (Section)	0:11.40 (1400m)
Top Speed [km/h] (Section)	65.8 (1400m)
Race State	Finished



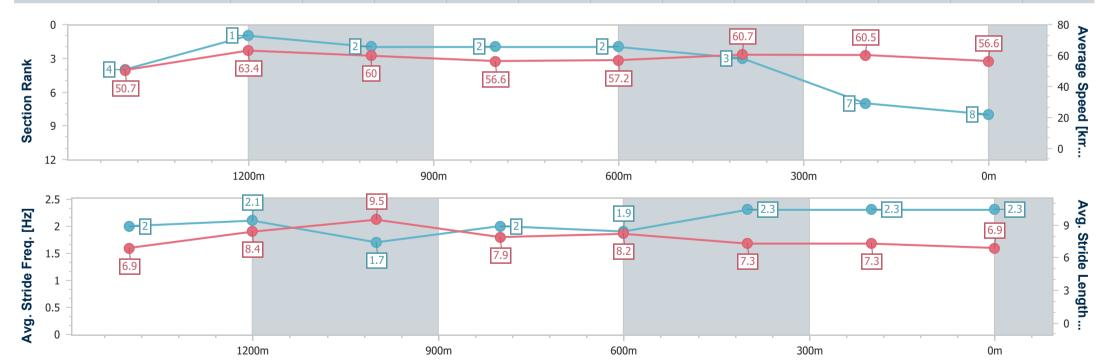
Race 5: OPERA QLD REGIONAL TOUR AT EF Maiden Plate - 1660m



13 March 2024 - 15:24

Track Rating: Soft 7, Weather: Fine, Rail Position: +10.5 Entire

Section	Overall	1400m	1200m	1000m	800m	600m	400m	200m			
Section Times	1:43.42 [8] (0:17.93)	1:25.49 [4] (0:11.40)	1:14.09 [1] (0:12.06)	1:02.03 [2] (0:12.77)	0:49.26 [2] (0:12.78)	0:36.48 [2] (0:11.84)	0:24.64 [3] (0:11.95)	0:12.69 [7] (0:12.69)			
Average Speed [km/h]	50.7	63.4	60.0	56.6	57.2	60.7	60.5	56.6			
Top Speed [km/h]	65.4	65.8	63.9	60.3	58.0	61.6	61.6	60.9			
Avg. Dist. to Rail [m]	0.8	0.6	1.1	1.9	1.8	0.7	0.6	0.4			
Avg. Stride Freq. [Hz]	2.0	2.1	1.7	2.0	1.9	2.3	2.3	2.3			
Avg. Stride Length [m]	6.9	8.4	9.5	7.9	8.2	7.3	7.3	6.9			



Report Created: Wed 13 March 2024 15:47 GMT+10

[] Ranking at each section and finish

-:--- No data available at this section

NA No data available



Page 10/11



Horse/Jockey Name	I'm Physical
Final Rank	9
Fastest Section Time (Section)	0:11.71 (600m)
Top Speed [km/h] (Section)	62.6 (1400m)
Paca State	Finished



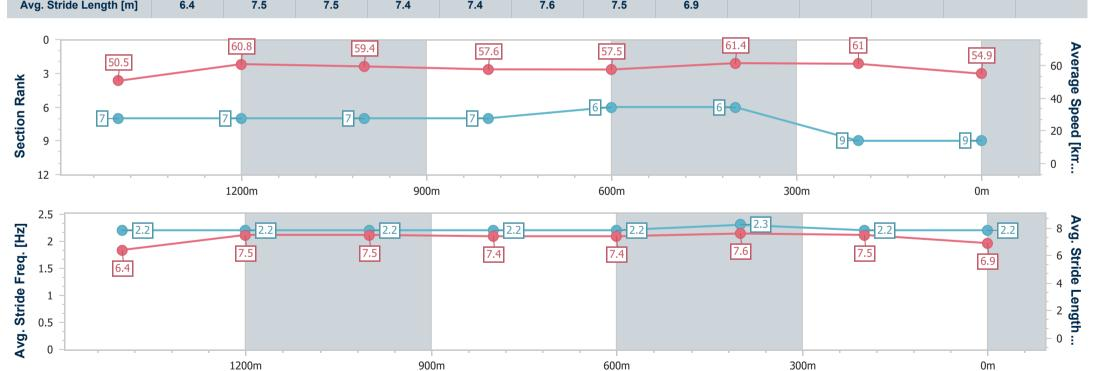
Race 5: OPERA QLD REGIONAL TOUR AT EF Maiden Plate - 1660m



13 March 2024 - 15:24

Track Rating: Soft 7, Weather: Fine, Rail Position: +10.5 Entire

Section	Overall	1400m	1200m	1000m	800m	600m	400m	200m			
Section Times	1:44.01 [9] (0:18.29)	1:25.72 [7] (0:11.77)	1:13.95 [7] (0:12.14)	1:01.81 [7] (0:12.58)	0:49.23 [7] (0:12.54)	0:36.69 [6] (0:11.71)	0:24.98 [6] (0:11.81)	0:13.17 [9] (0:13.17)			
Average Speed [km/h]	50.5	60.8	59.4	57.6	57.5	61.4	61.0	54.9			
Top Speed [km/h]	61.5	62.6	61.0	59.9	58.8	62.0	62.4	61.2			
Avg. Dist. to Rail [m]	2.1	1.5	0.7	1.2	1.1	0.9	1.4	1.9			
Avg. Stride Freq. [Hz]	2.2	2.2	2.2	2.2	2.2	2.3	2.2	2.2			
Ava. Stride Lenath [m]	6.4	7.5	7.5	7.4	7.4	7.6	7.5	6.9			



Report Created: Wed 13 March 2024 15:47 GMT+10

[] Ranking at each section and finish

-:--.- No data available at this section

NA No data available



Page 11/11



Race 6: CASCADE QTIS Three-Year-Old Maiden Plate - 1200m





Track Rating: Soft 7, Weather: Fine, Rail Position: +10.5 Entire

Section Field		5				Overall 1:11.77 (0:13.40)	1000m 0:58.37 (0:10.90)	800m 0:47.47 (0:11.80)	600m 0:35.67 (0:11.84)	400m 0:23.83 (0:11.41)	200m 0:12.42 (0:12.42)		Last 600m 0:35.67	
Rank	TAE	3 Horse/Jockey	Barrier	Top Speed [km/h]	Fastest Section							Margin		Distance Travelled [m]
1	15	GOLDEN IMAGE	15	69.1	0:10.81	1:11.77 [1]	0:58.28 [4]	0:47.47 [1]	0:35.67 [1]	0:23.83 [1]	0:12.42 [1]	1:11.77	0:35.67	
		Justin Huxtable		1000m	1000m	(0:13.49)	(0:10.81)	(0:11.80)	(0:11.84)	(0:11.41)	(0:12.42)			
2	13	READY AND LUCKY	13	68.1	0:11.14	1:12.04 [2]	0:58.61 [2]	0:47.47 [4]	0:35.59 [4]	0:23.74 [3]	0:12.22 [2]	0.27L	0:35.59	+2
		Angela Jones		1000m	1000m	(0:13.43)	(0:11.14)	(0:11.88)	(0:11.85)	(0:11.52)	(0:12.22)			
3	2	DAYU	2	67.7	0:10.98	1:12.11 [3]	0:58.43 [7]	0:47.45 [6]	0:35.61 [6]	0:23.58 [6]	0:12.12 [3]	0.07L	0:35.61	-2
		Bailey Wheeler		Overall	1000m	(0:13.68)	(0:10.98)	(0:11.84)	(0:12.03)	(0:11.46)	(0:12.12)			
4	14	EASTOWN	14	68.1	0:10.89	1:12.15 [4]	0:58.05 [12]	0:47.16 [10]	0:35.42 [8]	0:23.51 [8]	0:12.07 [5]	0.04L	0:35.42	+1
		Damien Thornton		1000m	1000m	(0:14.10)	(0:10.89)	(0:11.74)	(0:11.91)	(0:11.44)	(0:12.07)			
5	10	FIND MY CALM	10	68.1	0:11.02	1:12.58 [5]	0:58.95 [5]	0:47.93 [5]	0:36.11 [5]	0:24.20 [5]	0:12.52 [4]	0.43L	0:36.11	+5
		Nikita Beriman		Overall	1000m	(0:13.63)	(0:11.02)	(0:11.82)	(0:11.91)	(0:11.68)	(0:12.52)			
6	18	RUMBLING AWAY	18	66.8	0:11.15	1:12.95 [6]	0:58.97 [10]	0:47.82 [11]	0:35.98 [11]	0:24.02 [11]	0:12.54 [8]	0.37L	0:35.98	+10
		Mark Du Plessis		Overall	1000m	(0:13.98)	(0:11.15)	(0:11.84)	(0:11.96)	(0:11.48)	(0:12.54)			
7	5	IT'S RAINING AGAIN	5	69.0	0:11.15	1:13.07 [7]	0:59.67 [1]	0:48.52 [3]	0:36.75 [3]	0:24.76 [4]	0:12.95 [6]	0.12L	0:36.75	+6
		Jag Guthmann-Chester		Overall	1000m	(0:13.40)	(0:11.15)	(0:11.77)	(0:11.99)	(0:11.81)	(0:12.95)			
8	6	JONNY DA WOLF	6	66.3	0:11.15	1:13.13 [8]	0:59.33 [9]	0:48.18 [8]	0:36.31 [9]	0:24.30 [9]	0:12.54 [9]	0.06L	0:36.31	+8
		James Orman		1000m	1000m	(0:13.80)	(0:11.15)	(0:11.87)	(0:12.01)	(0:11.76)	(0:12.54)			
9	7	MEAN APPROACH	7	67.8	0:11.20	1:13.64 [9]	0:59.66 [10]	0:48.46 [12]	0:36.60 [12]	0:24.62 [12]	0:12.79 [11]	0.51L	0:36.60	+9
		Andrew Mallyon		1000m	1000m	(0:13.98)	(0:11.20)	(0:11.86)	(0:11.98)	(0:11.83)	(0:12.79)			
10	16	GRAPE EXPECTATIONS	16	68.0	0:11.06	1:14.25 [10]	1:00.58 [6]	0:49.52 [7]	0:37.70 [7]	0:25.71 [7]	0:13.51 [10]	0.61L	0:37.70	+7
		Jake Bayliss		Overall	1000m	(0:13.67)	(0:11.06)	(0:11.82)	(0:11.99)	(0:12.20)	(0:13.51)			

Scratched: Sobute (#8), Missile One (#11), Hell And Back (#3), Towers Hill (#9), Phyliss (#19), Capital Chase (#1), Herecomesantorini (#4)

Report Created: Wed 13 March 2024 17:47 GMT+1 (Note: Timing is based on position data)

[] Ranking at each section and finish .:-..- No data available at this section

NA No data available

SCN Saddle cloth number
DNF Did not finish
DNT Did not track





Race 6: CASCADE QTIS Three-Year-Old Maiden Plate - 1200m





Track Rating: Soft 7, Weather: Fine, Rail Position: +10.5 Entire

Section Field	on Times	5				Overall 1:11.77 (0:13.40)	1000m 0:58.37 (0:10.90)	800m 0:47.47 (0:11.80)	600m 0:35.67 (0:11.84)	400m 0:23.83 (0:11.41)	200m 0:12.42 (0:12.42)		Last 600m 0:35.67	
Rank	TAB	B Horse/Jockey	Barrier	Top Speed [km/h]	Fastest Section							Margin		Distance Travelled [m]
11	17	RISK ASSESSMENT	17	69.6	0:10.99	1:14.27 [11]	1:00.84 [2]	0:49.85 [2]	0:38.15 [2]	0:26.16 [2]	0:14.14 [7]	0.02L	0:38.15	+5
		Michael Rodd		1000m	1000m	(0:13.43)	(0:10.99)	(0:11.70)	(0:11.99)	(0:12.02)	(0:14.14)			
12	12	TOROS	12	67.2	0:11.22	1:14.60 [12]	1:00.87 [8]	0:49.65 [9]	0:37.78 [9]	0:25.70 [10]	0:13.49 [12]	0.33L	0:37.78	+10
		Elione Chaves		1000m	1000m	(0:13.73)	(0:11.22)	(0:11.87)	(0:12.08)	(0:12.21)	(0:13.49)			

Scratched: Sobute (#8), Missile One (#11), Hell And Back (#3), Towers Hill (#9), Phyliss (#19), Capital Chase (#1), Herecomesantorini (#4)



[] Ranking at each section and finish No data available at this section

Report Created: Wed 13 March 2024 17:47 GMT+1 (Note: Timing is based on position data)





Horse/Jockey Name	Golden Image
Final Rank	1
Fastest Section Time (Section)	0:10.81 (1000m)
Top Speed [km/h] (Section)	69.1 (1000m)
Race State	Finished



Race 6: CASCADE QTIS Three-Year-Old Maiden Plate - 1200m

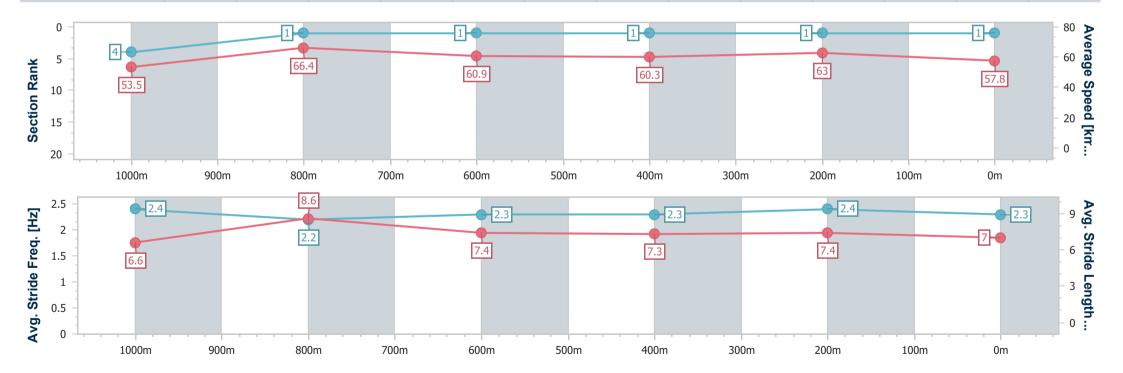


13 March 2024 - 15:59

Track Rating: Soft 7, Weather: Fine, Rail Position: +10.5 Entire

В	R	I	S	В	A	Ν	E
R	A C	Ι	Ν	G	С	LU	В

Section	Overall	1000m	800m	600m	400m	200m
Section Times	1:11.77 [1] (0:13.49)	0:58.28 [4] (0:10.81)	0:47.47 [1] (0:11.80)	0:35.67 [1] (0:11.84)	0:23.83 [1] (0:11.41)	0:12.42 [1] (0:12.42)
Average Speed [km/h]	53.5	66.4	60.9	60.3	63.0	57.8
Top Speed [km/h]	68.6	69.1	62.2	62.1	64.2	61.2
Avg. Dist. to Rail [m]	1.3	0.4	0.3	1.2	2.3	1.7
Avg. Stride Freq. [Hz]	2.4	2.2	2.3	2.3	2.4	2.3
Avg. Stride Length [m]	6.6	8.6	7.4	7.3	7.4	7.0



Report Created: Wed 13 March 2024 17:47 GMT+10

[] Ranking at each section and finish

-:--- No data available at this section

NA No data available



Page 3/14



Horse/Jockey Name Ready And Lucky Final Rank 2 Fastest Section Time (Section) 0:11.14 (1000m) Top Speed [km/h] (Section) 68.1 (1000m) Race State Finished



Doomben QLD Professional

Race 6: CASCADE QTIS Three-Year-Old Maiden Plate - 1200m

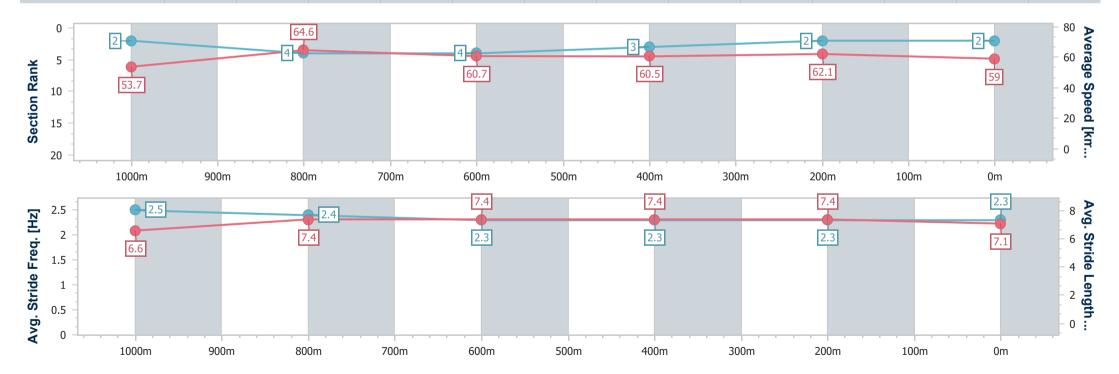


13 March 2024 - 15:59

Track Rating: Soft 7, Weather: Fine, Rail Position: +10.5 Entire

В	R I	S	В	A	Ν	E
R	A C	ΙN	G	С	LU	В

Section	Overall	1000m	800m	600m	400m	200m						
Section Times	1:12.04 [2] (0:13.43)	0:58.61 [2] (0:11.14)	0:47.47 [4] (0:11.88)	0:35.59 [4] (0:11.85)	0:23.74 [3] (0:11.52)	0:12.22 [2] (0:12.22)		·				
Average Speed [km/h]	53.7	64.6	60.7	60.5	62.1	59.0						
Top Speed [km/h]	68.0	68.1	62.0	61.9	62.8	61.8						
Avg. Dist. to Rail [m]	3.2	1.0	0.2	0.8	1.6	0.6						
Avg. Stride Freq. [Hz]	2.5	2.4	2.3	2.3	2.3	2.3						
Avg. Stride Length [m]	6.6	7.4	7.4	7.4	7.4	7.1						



Report Created: Wed 13 March 2024 17:47 GMT+10

[] Ranking at each section and finish

-:--- No data available at this section

NA No data available



Page 4/14



Horse/Jockey Name	Dayu
Final Rank	3
Fastest Section Time (Section)	0:10.98 (1000m)
Top Speed [km/h] (Section)	67.7 (Overall)
Race State	Finished



Race 6: CASCADE QTIS Three-Year-Old Maiden Plate - 1200m

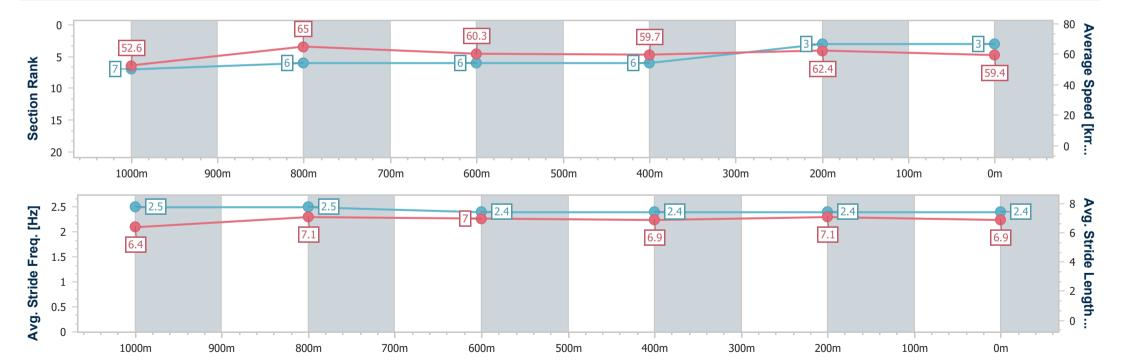


13 March 2024 - 15:59

Track Rating: Soft 7, Weather: Fine, Rail Position: +10.5 Entire

В	R	I	S	В	A	Ν	E
R	A C	Ι	N	G	С	LU	В

Section	Overall	1000m	800m	600m	400m	200m
Section Times	1:12.11 [3] (0:13.68)	0:58.43 [7] (0:10.98)	0:47.45 [6] (0:11.84)	0:35.61 [6] (0:12.03)	0:23.58 [6] (0:11.46)	0:12.12 [3] (0:12.12)
Average Speed [km/h]	52.6	65.0	60.3	59.7	62.4	59.4
Top Speed [km/h]	67.7	67.7	61.1	60.6	63.1	63.1
Avg. Dist. to Rail [m]	0.5	1.1	1.8	0.7	3.7	2.3
Avg. Stride Freq. [Hz]	2.5	2.5	2.4	2.4	2.4	2.4
Avg. Stride Length [m]	6.4	7.1	7.0	6.9	7.1	6.9



Report Created: Wed 13 March 2024 17:47 GMT+10

[] Ranking at each section and finish

-:--- No data available at this section

NA No data available



Page 5/14



Horse/Jockey Name	Eastown
Final Rank	4
Fastest Section Time (Section)	0:10.89 (1000m)
Top Speed [km/h] (Section)	68.1 (1000m)
Race State	Finished



Race 6: CASCADE QTIS Three-Year-Old Maiden Plate - 1200m

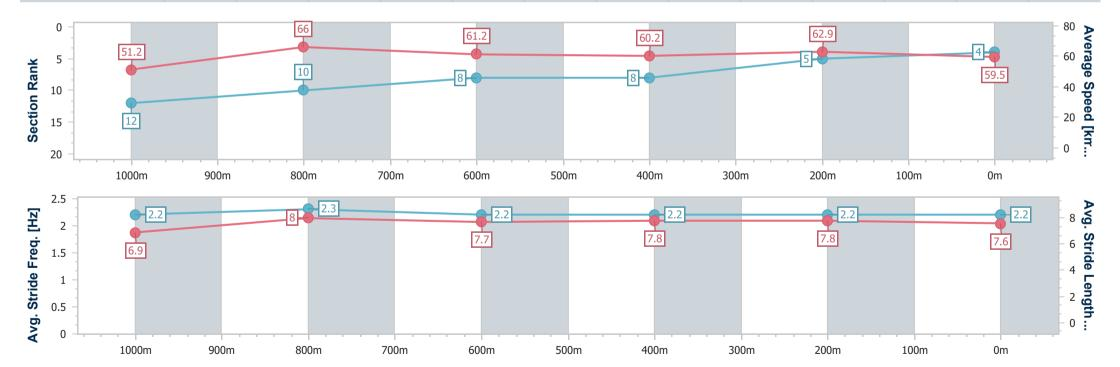


13 March 2024 - 15:59

Track Rating: Soft 7, Weather: Fine, Rail Position: +10.5 Entire



Section	Overall	1000m	800m	600m	400m	200m
Section Times	1:12.15 [4] (0:14.10)	0:58.05 [12] (0:10.89)	0:47.16 [10] (0:11.74)	0:35.42 [8] (0:11.91)	0:23.51 [8] (0:11.44)	0:12.07 [5] (0:12.07)
Average Speed [km/h]	51.2	66.0	61.2	60.2	62.9	59.5
Top Speed [km/h]	66.8	68.1	62.1	62.2	64.2	61.5
Avg. Dist. to Rail [m]	2.5	0.2	0.5	0.7	0.6	1.6
Avg. Stride Freq. [Hz]	2.2	2.3	2.2	2.2	2.2	2.2
Avg. Stride Length [m]	6.9	8.0	7.7	7.8	7.8	7.6



Report Created: Wed 13 March 2024 17:47 GMT+10

[] Ranking at each section and finish

-:--- No data available at this section

NA No data available



Page 6/14



Horse/Jockey Name	Find My Calm
Final Rank	5
Fastest Section Time (Section)	0:11.02 (1000m)
Top Speed [km/h] (Section)	68.1 (Overall)
Race State	Finished



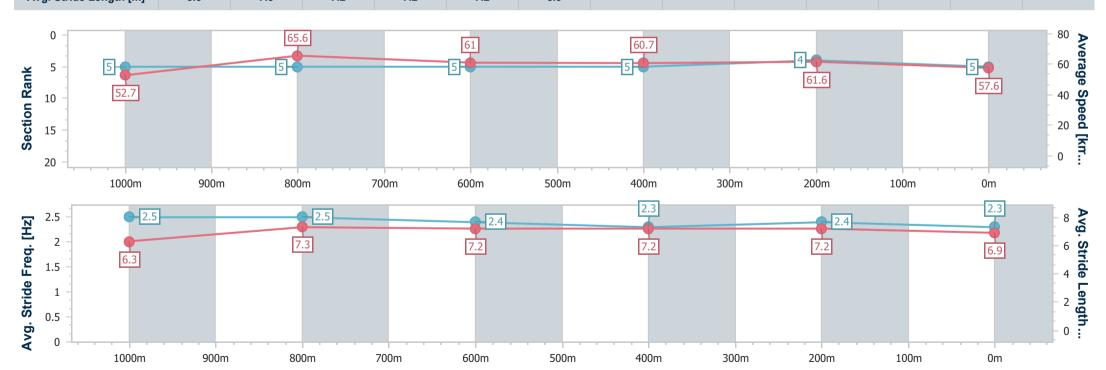
Race 6: CASCADE QTIS Three-Year-Old Maiden Plate - 1200m



13 March 2024 - 15:59

Track Rating: Soft 7, Weather: Fine, Rail Position: +10.5 Entire

Section	Overall	1000m	800m	600m	400m	200m
Section Times	1:12.58 [5] (0:13.63)	0:58.95 [5] (0:11.02)	0:47.93 [5] (0:11.82)	0:36.11 [5] (0:11.91)	0:24.20 [5] (0:11.68)	0:12.52 [4] (0:12.52)
Average Speed [km/h]	52.7	65.6	61.0	60.7	61.6	57.6
Top Speed [km/h]	68.1	67.9	61.9	61.8	63.2	60.5
Avg. Dist. to Rail [m]	1.9	0.8	0.7	0.4	1.7	2.1
Avg. Stride Freq. [Hz]	2.5	2.5	2.4	2.3	2.4	2.3
Avg. Stride Length [m]	6.3	7.3	7.2	7.2	7.2	6.9



Report Created: Wed 13 March 2024 17:47 GMT+10

[] Ranking at each section and finish

-:--- No data available at this section

NA No data available





Horse/Jockey Name	Rumbling Away
Final Rank	6
Fastest Section Time (Section)	0:11.15 (1000m)
Top Speed [km/h] (Section)	66.8 (Overall)
Race State	Finished



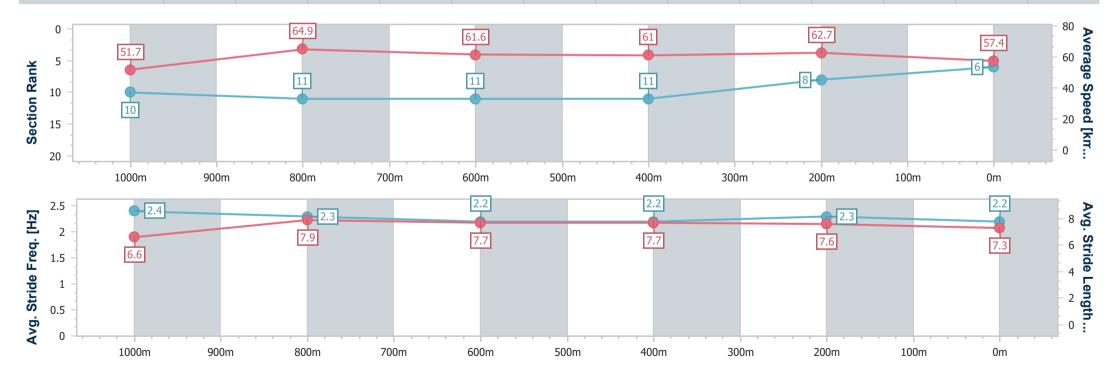
Race 6: CASCADE QTIS Three-Year-Old Maiden Plate - 1200m



Track Ra

13 March 2024 - 15:59	BRISBANE
ating: Soft 7, Weather: Fine, Rail Position: +10.5 Entire	RACING CLUB

Section	Overall	1000m	800m	600m	400m	200m
Section Times	1:12.95 [6] (0:13.98)	0:58.97 [10] (0:11.15)	0:47.82 [11] (0:11.84)	0:35.98 [11] (0:11.96)	0:24.02 [11] (0:11.48)	0:12.54 [8] (0:12.54)
Average Speed [km/h]	51.7	64.9	61.6	61.0	62.7	57.4
Top Speed [km/h]	66.8	66.6	62.9	63.0	64.2	61.2
Avg. Dist. to Rail [m]	4.3	1.8	2.8	2.0	1.0	2.3
Avg. Stride Freq. [Hz]	2.4	2.3	2.2	2.2	2.3	2.2
Avg. Stride Length [m]	6.6	7.9	7.7	7.7	7.6	7.3



Report Created: Wed 13 March 2024 17:47 GMT+10

[] Ranking at each section and finish

No data available at this section -:----

No data available NA



Page 8/14



Horse/Jockey Name	It's Raining Again
Final Rank	7
Fastest Section Time (Section)	0:11.15 (1000m)
Top Speed [km/h] (Section)	69.0 (Overall)
Race State	Finished



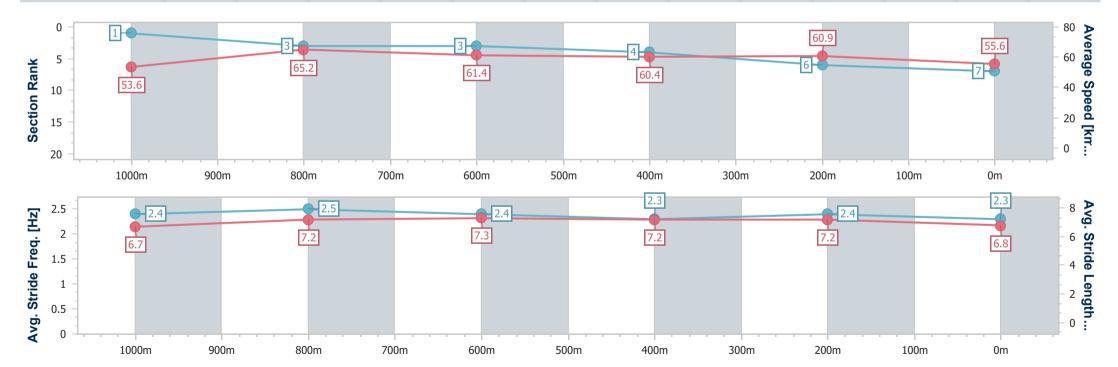
Race 6: CASCADE QTIS Three-Year-Old Maiden Plate - 1200m



Track Ra

13 March 2024 - 15:59	BRISBANE
ating: Soft 7, Weather: Fine, Rail Position: +10.5 Entire	RACING CLUB

Section	Overall	1000m	800m	600m	400m	200m						
Section Times	1:13.07 [7] (0:13.40)	0:59.67 [1] (0:11.15)	0:48.52 [3] (0:11.77)	0:36.75 [3] (0:11.99)	0:24.76 [4] (0:11.81)	0:12.95 [6] (0:12.95)						
Average Speed [km/h]	53.6	65.2	61.4	60.4	60.9	55.6						
Top Speed [km/h]	69.0	68.9	62.3	61.3	62.1	59.2		·			·	
Avg. Dist. to Rail [m]	7.4	2.5	0.9	1.2	0.5	0.9						
Avg. Stride Freq. [Hz]	2.4	2.5	2.4	2.3	2.4	2.3						
Avg. Stride Length [m]	6.7	7.2	7.3	7.2	7.2	6.8						



Report Created: Wed 13 March 2024 17:47 GMT+10

[] Ranking at each section and finish

No data available at this section -:----

No data available NA



Page 9/14



Horse/Jockey Name	Jonny Da Wolf
Final Rank	8
Fastest Section Time (Section)	0:11.15 (1000m)
Top Speed [km/h] (Section)	66.3 (1000m)
Race State	Finished



Race 6: CASCADE QTIS Three-Year-Old Maiden Plate - 1200m

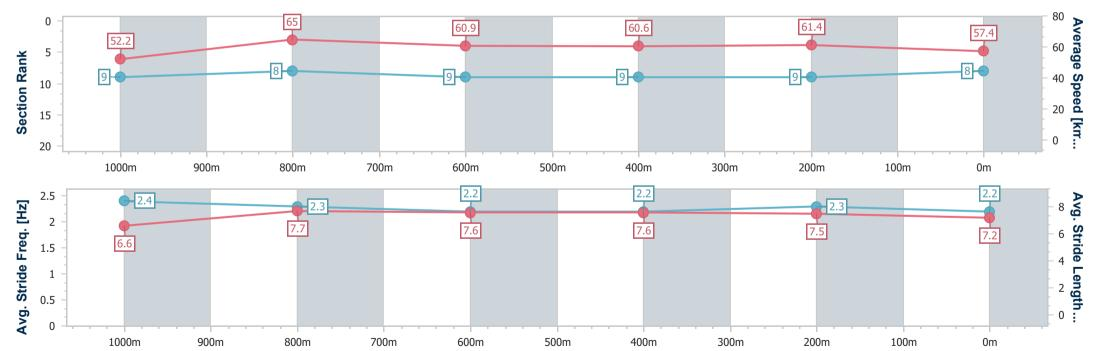


13 March 2024 - 15:59

Track Rating: Soft 7, Weather: Fine, Rail Position: +10.5 Entire

	, ,		
BR	ISB	ΑN	E
RAC	ING	CLU	J B

Section	Overall	1000m	800m	600m	400m	200m		
Section Times	1:13.13 [8] (0:13.80)	0:59.33 [9] (0:11.15)	0:48.18 [8] (0:11.87)	0:36.31 [9] (0:12.01)	0:24.30 [9] (0:11.76)	0:12.54 [9] (0:12.54)		
Average Speed [km/h]	52.2	65.0	60.9	60.6	61.4	57.4		
Top Speed [km/h]	64.7	66.3	62.5	61.6	62.5	60.3		
Avg. Dist. to Rail [m]	2.6	1.5	1.7	1.6	2.3	4.8		
Avg. Stride Freq. [Hz]	2.4	2.3	2.2	2.2	2.3	2.2		
Avg. Stride Length [m]	6.6	7.7	7.6	7.6	7.5	7.2		



Report Created: Wed 13 March 2024 17:47 GMT+10

[] Ranking at each section and finish

No data available at this section -:----

No data available NA





Horse/Jockey Name	Mean Approach
Final Rank	9
Fastest Section Time (Section)	0:11.20 (1000m)
Top Speed [km/h] (Section)	67.8 (1000m)
Race State	Finished



Race 6: CASCADE QTIS Three-Year-Old Maiden Plate - 1200m

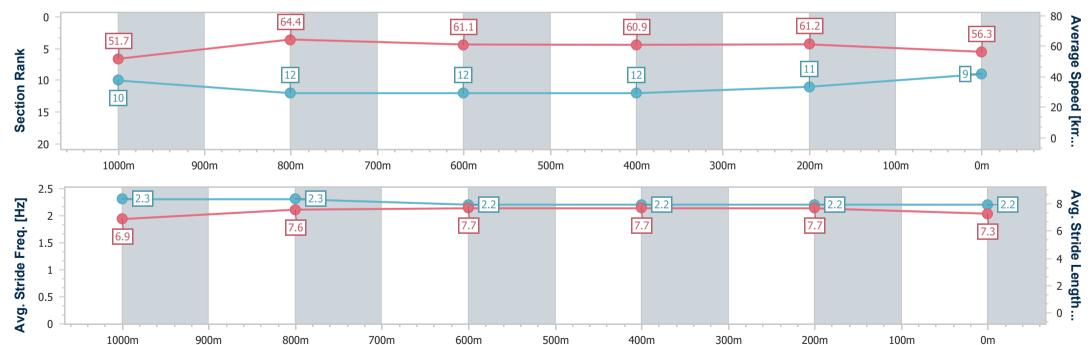


13 March 2024 - 15:59

Track Rating: Soft 7, Weather: Fine, Rail Position: +10.5 Entire

		/ /	~	11		
В	R	S	В	A	N	E
R	A C	ΙN	G	С	LU	В

Section	Overall	1000m	800m	600m	400m	200m
Section Times	1:13.64 [9] (0:13.98)	0:59.66 [10] (0:11.20)	0:48.46 [12] (0:11.86)	0:36.60 [12] (0:11.98)	0:24.62 [12] (0:11.83)	0:12.79 [11] (0:12.79)
Average Speed [km/h]	51.7	64.4	61.1	60.9	61.2	56.3
Top Speed [km/h]	65.4	67.8	62.3	62.1	63.8	60.2
Avg. Dist. to Rail [m]	7.8	1.9	1.4	2.3	2.3	2.0
Avg. Stride Freq. [Hz]	2.3	2.3	2.2	2.2	2.2	2.2
Avg. Stride Length [m]	6.9	7.6	7.7	7.7	7.7	7.3



Report Created: Wed 13 March 2024 17:47 GMT+10

[] Ranking at each section and finish

-:--- No data available at this section

NA No data available



Page 11/14



Horse/Jockey Name	Grape Expectations
Final Rank	10
Fastest Section Time (Section)	0:11.06 (1000m)
Top Speed [km/h] (Section)	68.0 (Overall)
Race State	Finished



Race 6: CASCADE QTIS Three-Year-Old Maiden Plate - 1200m

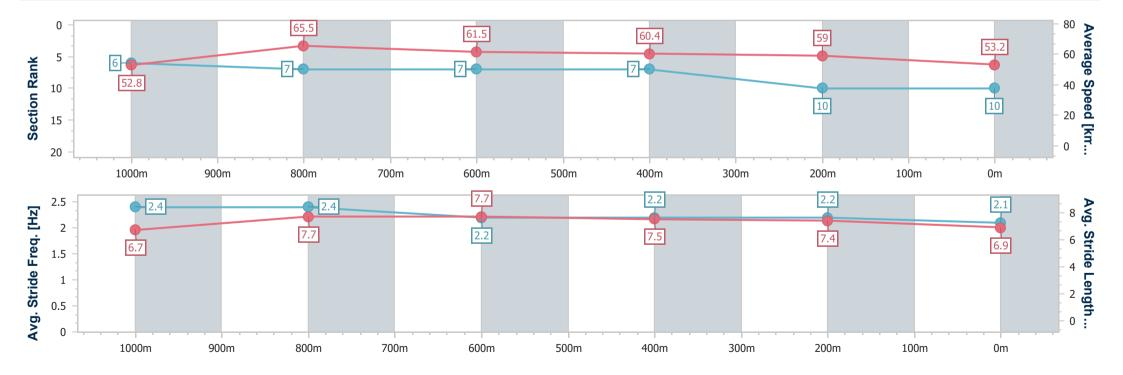


13 March 2024 - 15:59

Track Rating: Soft 7, Weather: Fine, Rail Position: +10.5 Entire

BRISBANE						
	D D	IC	D	٨	ΝT	Е
DICISDAINL	DK	13	D	Α	IN	E

Section	Overall	1000m	800m	600m	400m	200m
Section Times	1:14.25 [10] (0:13.67)	1:00.58 [6] (0:11.06)	0:49.52 [7] (0:11.82)	0:37.70 [7] (0:11.99)	0:25.71 [7] (0:12.20)	0:13.51 [10] (0:13.51)
Average Speed [km/h]	52.8	65.5	61.5	60.4	59.0	53.2
Top Speed [km/h]	68.0	67.4	62.2	61.4	60.6	56.5
Avg. Dist. to Rail [m]	4.4	3.0	1.9	0.9	0.2	1.0
Avg. Stride Freq. [Hz]	2.4	2.4	2.2	2.2	2.2	2.1
Avg. Stride Length [m]	6.7	7.7	7.7	7.5	7.4	6.9



Report Created: Wed 13 March 2024 17:47 GMT+10

[] Ranking at each section and finish

-:--- No data available at this section

NA No data available



Page 12/14



Horse/Jockey Name	Risk Assessment
Final Rank	11
Fastest Section Time (Section)	0:10.99 (1000m)
Top Speed [km/h] (Section)	69.6 (1000m)
Race State	Finished



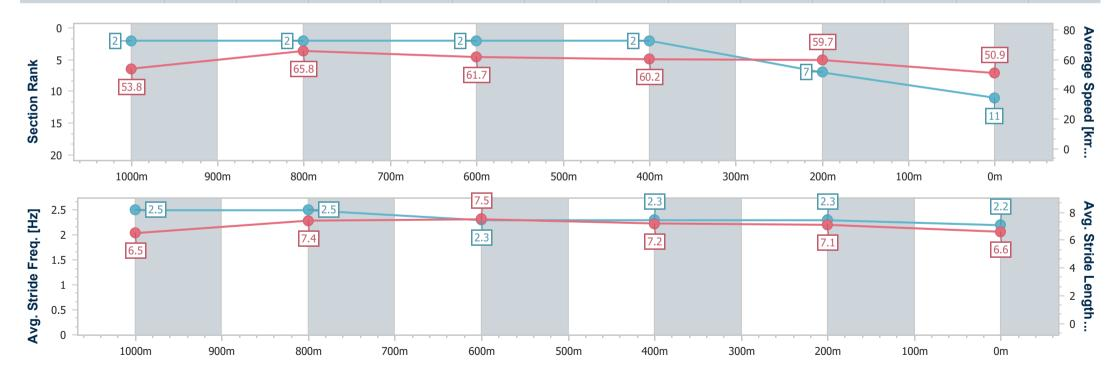
Race 6: CASCADE QTIS Three-Year-Old Maiden Plate - 1200m



13 March 2024 - 15:59

Track Rating: Soft 7, Weather: Fine, Rail Position: +10.5 Entire

Section	Overall	1000m	800m	600m	400m	200m
Section Times	1:14.27 [11] (0:13.43)	1:00.84 [2] (0:10.99)	0:49.85 [2] (0:11.70)	0:38.15 [2] (0:11.99)	0:26.16 [2] (0:12.02)	0:14.14 [7] (0:14.14)
Average Speed [km/h]	53.8	65.8	61.7	60.2	59.7	50.9
Top Speed [km/h]	69.2	69.6	62.7	61.0	61.5	56.3
Avg. Dist. to Rail [m]	6.8	1.9	0.8	0.7	0.7	1.1
Avg. Stride Freq. [Hz]	2.5	2.5	2.3	2.3	2.3	2.2
Avg. Stride Length [m]	6.5	7.4	7.5	7.2	7.1	6.6



Report Created: Wed 13 March 2024 17:47 GMT+10

[] Ranking at each section and finish

No data available at this section -:----

No data available NA



Page 13/14



Horse/Jockey Name	Toros
Final Rank	12
Fastest Section Time (Section)	0:11.22 (1000m)
Top Speed [km/h] (Section)	67.2 (1000m)
Race State	Finished



Race 6: CASCADE QTIS Three-Year-Old Maiden Plate - 1200m

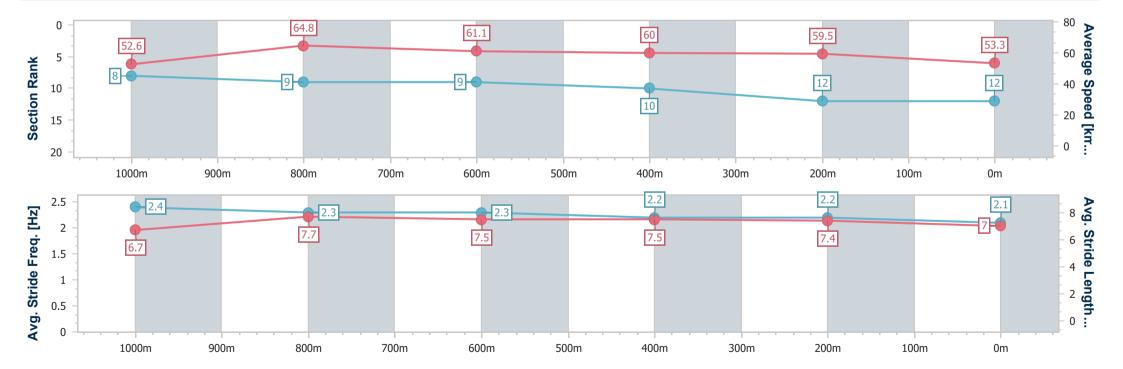


13 March 2024 - 15:59

Track Rating: Soft 7, Weather: Fine, Rail Position: +10.5 Entire

n n	I C D	A	г
ВK	1 2 B	ΑN	Ė
RAC	ING	CLU	J B

Section	Overall	1000m	800m	600m	400m	200m			
Section Times	1:14.60 [12] (0:13.73)	1:00.87 [8] (0:11.22)	0:49.65 [9] (0:11.87)	0:37.78 [9] (0:12.08)	0:25.70 [10] (0:12.21)	0:13.49 [12] (0:13.49)			
Average Speed [km/h]	52.6	64.8	61.1	60.0	59.5	53.3			
Top Speed [km/h]	67.2	67.2	62.7	61.9	60.5	56.5			
Avg. Dist. to Rail [m]	6.8	2.7	1.6	1.5	3.0	0.6			
Avg. Stride Freq. [Hz]	2.4	2.3	2.3	2.2	2.2	2.1			
Avg. Stride Length [m]	6.7	7.7	7.5	7.5	7.4	7.0			



Report Created: Wed 13 March 2024 17:47 GMT+10

[] Ranking at each section and finish

-:--- No data available at this section

NA No data available



Page 14/14



Race 7: XXXX Class 2 Handicap - 1350m

13 March 2024 - 16:33



Track Rating: Soft 7, Weather: Fine, Rail Position: +10.5 Entire

Section Field		s				Overall 1:21.44 (0:11.42)	1200m 1:10.02 (0:11.48)	1000m 0:58.54 (0:11.77)	800m 0:46.77 (0:11.89)	600m 0:34.88 (0:11.56)	400m 0:23.32 (0:11.30)	Last 600m 0:34.88	
Rank	TAE	B Horse/Jockey	Barrier	Top Speed [km/h]	Fastest Section								Distance Travelled [m]
1	6	VALANTINO ROC	6	64.3	0:11.30	1:21.44 [1]	1:09.95 [2]	0:58.35 [2]	0:46.59 [2]	0:34.87 [2]	0:23.32 [1]	0:34.87	
		Marnu Potgieter		400m	400m	(0:11.49)	(0:11.60)	(0:11.76)	(0:11.72)	(0:11.55)	(0:11.30)		
2	8	MANNERHEIM	8	65.0	0:11.26	1:21.67 [2]	1:09.90 [4]	0:58.18 [4]	0:46.30 [4]	0:34.51 [4]	0:23.02 [4]	0:34.51	-8
		Ryan Maloney		400m	400m	(0:11.77)	(0:11.72)	(0:11.88)	(0:11.79)	(0:11.49)	(0:11.26)		
3	7	SIMPLY REFUSE	7	64.9	0:11.31	1:21.96 [3]	1:10.00 [6]	0:58.21 [6]	0:46.30 [7]	0:34.53 [7]	0:23.21 [5]	0:34.53	-1
		Damien Thornton		400m	400m	(0:11.96)	(0:11.79)	(0:11.91)	(0:11.77)	(0:11.32)	(0:11.31)		
4	2	QUADRI	2	65.1	0:11.18	1:22.05 [4]	1:10.23 [5]	0:58.55 [5]	0:46.58 [5]	0:34.71 [6]	0:23.27 [6]	0:34.71	-3
		Kyle Wilson-Taylor		400m	400m	(0:11.82)	(0:11.68)	(0:11.97)	(0:11.87)	(0:11.44)	(0:11.18)		
5	4	PORT MOURANT	4	65.4	0:11.25	1:22.24 [5]	1:10.04 [9]	0:58.24 [8]	0:46.48 [8]	0:34.72 [8]	0:23.24 [8]	0:34.72	-1
		Jim Byrne		400m	400m	(0:12.20)	(0:11.80)	(0:11.76)	(0:11.76)	(0:11.48)	(0:11.25)		
6	3	HYDE PARK	3	64.7	0:11.36	1:22.26 [6]	1:10.23 [7]	0:58.50 [7]	0:46.69 [6]	0:34.95 [5]	0:23.39 [7]	0:34.95	-2
		James Orman		400m	400m	(0:12.03)	(0:11.73)	(0:11.81)	(0:11.74)	(0:11.56)	(0:11.36)		
7	12	COODARADY	12	65.8	0:11.21	1:22.27 [7]	1:10.19 [8]	0:58.24 [9]	0:46.38 [9]	0:34.62 [9]	0:23.06 [9]	0:34.62	+2
		Karl Zechner		400m	400m	(0:12.08)	(0:11.95)	(0:11.86)	(0:11.76)	(0:11.56)	(0:11.21)		
8	10	MAGIC MIKEY	10	63.4	0:11.42	1:22.28 [8]	1:10.86 [1]	0:59.38 [1]	0:47.61 [1]	0:35.72 [1]	0:24.09 [2]	0:35.72	+0
		Samantha Collett		1000m	Overall	(0:11.42)	(0:11.48)	(0:11.77)	(0:11.89)	(0:11.63)	(0:11.60)		
9	9	TIGER FOR LIFE	9	64.2	0:11.37	1:22.29 [9]	1:10.63 [3]	0:59.13 [3]	0:47.26 [3]	0:35.32 [3]	0:23.74 [3]	0:35.32	+2
		Angela Jones		400m	400m	(0:11.66)	(0:11.50)	(0:11.87)	(0:11.94)	(0:11.58)	(0:11.37)		

Scratched: Voldemort (#1), Panama Papers (#11), The Astronomer (#5)

Report Created: Wed 13 March 2024 18:15 GMT+1 (Note: Timing is based on position data)

[] Ranking at each section and finish

NA

No data available at this section No data available SCN Saddle cloth number
DNF Did not finish
DNT Did not track





Race 7: XXXX Class 2 Handicap - 1350m

13 March 2024 - 16:33



Track Rating: Soft 7, Weather: Fine, Rail Position: +10.5 Entire

Section 200m Last 600m **Field Times** 0:12.02 0:34.88 (0:12.02)

Rank	TAE	B Horse/Jockey	Barrier	Top Speed [km/h]	Fastest Section		Margin		Distance Travelled [m]
1	6	VALANTINO ROC	6	64.3	0:11.30	0:12.02 [1]	1:21.44	0:34.87	
		Marnu Potgieter		400m	400m	(0:12.02)			
2	8	MANNERHEIM	8	65.0	0:11.26	0:11.76 [3]	0.23L	0:34.51	-8
		Ryan Maloney		400m	400m	(0:11.76)			
3	7	SIMPLY REFUSE	7	64.9	0:11.31	0:11.90 [6]	0.29L	0:34.53	-1
		Damien Thornton		400m	400m	(0:11.90)			
4	2	QUADRI	2	65.1	0:11.18	0:12.09 [5]	0.09L	0:34.71	-3
		Kyle Wilson-Taylor		400m	400m	(0:12.09)			
5	4	PORT MOURANT	4	65.4	0:11.25	0:11.99 [8]	0.19L	0:34.72	-1
		Jim Byrne		400m	400m	(0:11.99)			
6	3	HYDE PARK	3	64.7	0:11.36	0:12.03 [7]	0.02L	0:34.95	-2
		James Orman		400m	400m	(0:12.03)			
7	12	COODARADY	12	65.8	0:11.21	0:11.85 [9]	0.01L	0:34.62	+2
		Karl Zechner		400m	400m	(0:11.85)			
8	10	MAGIC MIKEY	10	63.4	0:11.42	0:12.49 [2]	0.01L	0:35.72	+0
		Samantha Collett		1000m	Overall	(0:12.49)			
9	9	TIGER FOR LIFE	9	64.2	0:11.37	0:12.37 [4]	0.01L	0:35.32	+2
		Angela Jones		400m	400m	(0:12.37)			

Scratched: Voldemort (#1), Panama Papers (#11), The Astronomer (#5)

Report Created: Wed 13 March 2024 18:15 GMT+1 (Note: Timing is based on position data)

[] Ranking at each section and finish No data available at this section

NA

No data available

SCN Saddle cloth number DNF Did not finish DNT Did not track





Race 8: LADBROKES MATES MODE BENCHMARK 70 Handicap (4YO only QTIS bonuses applicable) - 1200m

13 March 2024 - 17:10



Track Rating: Soft 7, Weather: Fine, Rail Position: +10.5 Entire

Section Field		s				Overall 1:11.09 (0:13.27)	1000m 0:57.82 (0:10.90)	800m 0:46.92 (0:11.40)	600m 0:35.52 (0:11.86)	400m 0:23.66 (0:11.66)	200m 0:12.00 (0:12.00)		Last 600m 0:35.52	
Rank	TAE	B Horse/Jockey	Barrier	Top Speed [km/h]	Fastest Section							Margin		Distance Travelled [m]
1	7	EN POINTE	7	68.9	0:10.95	1:11.09 [1]	0:57.62 [4]	0:46.67 [4]	0:35.23 [3]	0:23.44 [4]	0:11.90 [3]	1:11.09	0:35.23	
		Jake Molloy		1000m	1000m	(0:13.47)	(0:10.95)	(0:11.44)	(0:11.79)	(0:11.54)	(0:11.90)			
2	12	HOOT 'N' HOLLER	12	67.0	0:11.13	1:11.30 [2]	0:57.26 [9]	0:46.13 [8]	0:34.74 [9]	0:23.15 [8]	0:11.89 [6]	0.21L	0:34.74	-1
		Damien Thornton		1000m	1000m	(0:14.04)	(0:11.13)	(0:11.39)	(0:11.59)	(0:11.26)	(0:11.89)			
3	9	POLE POSITION	9	68.4	0:11.13	1:11.32 [3]	0:57.70 [5]	0:46.57 [5]	0:35.13 [5]	0:23.50 [5]	0:12.10 [5]	0.02L	0:35.13	+9
		Bailey Wheeler		Overall	1000m	(0:13.62)	(0:11.13)	(0:11.44)	(0:11.63)	(0:11.40)	(0:12.10)			
4	3	KAT CHINNA	3	67.7	0:10.90	1:11.38 [4]	0:58.11 [1]	0:47.21 [1]	0:35.81 [1]	0:23.95 [1]	0:12.28 [2]	0.06L	0:35.81	+1
		Nikita Beriman		Overall	1000m	(0:13.27)	(0:10.90)	(0:11.40)	(0:11.86)	(0:11.67)	(0:12.28)			
5	6	ISLAND MAGIC	6	65.7	0:11.22	1:11.48 [5]	0:57.29 [10]	0:45.97 [10]	0:34.64 [10]	0:23.06 [10]	0:11.84 [9]	0.1L	0:34.64	-1
		Ryan Maloney		800m	400m	(0:14.19)	(0:11.32)	(0:11.33)	(0:11.58)	(0:11.22)	(0:11.84)			
6	11	TYPHOON TAAVI	11	69.1	0:10.88	1:11.72 [6]	0:58.39 [2]	0:47.51 [2]	0:35.95 [2]	0:24.19 [2]	0:12.63 [1]	0.24L	0:35.95	+2
		Angela Jones		1000m	1000m	(0:13.33)	(0:10.88)	(0:11.56)	(0:11.76)	(0:11.56)	(0:12.63)			
7	2	SMYTZER	2	67.2	0:11.16	1:11.73 [7]	0:57.96 [6]	0:46.80 [6]	0:35.48 [6]	0:23.86 [6]	0:12.28 [7]	0.01L	0:35.48	-2
		Marnu Potgieter		Overall	1000m	(0:13.77)	(0:11.16)	(0:11.32)	(0:11.62)	(0:11.58)	(0:12.28)			
8	8	MINKS STAR	8	67.6	0:11.05	1:12.21 [8]	0:58.85 [3]	0:47.80 [3]	0:36.32 [4]	0:24.67 [3]	0:13.01 [4]	0.48L	0:36.32	+5
		Michael Rodd		1000m	1000m	(0:13.36)	(0:11.05)	(0:11.48)	(0:11.65)	(0:11.66)	(0:13.01)			
9	13	HE KNOWS	13	66.6	0:11.22	1:12.23 [9]	0:58.20 [8]	0:46.98 [9]	0:35.68 [8]	0:24.29 [7]	0:12.63 [8]	0.02L	0:35.68	+4
		Corey Bayliss		800m	1000m	(0:14.03)	(0:11.22)	(0:11.30)	(0:11.39)	(0:11.66)	(0:12.63)			
10	5	BUNGARRIBEE LAD	5	65.8	0:11.29	1:12.71 [10]	0:58.93 [7]	0:47.64 [7]	0:36.19 [7]	0:24.46 [9]	0:12.76 [10]	0.48L	0:36.19	+0
		Tahlia Fenlon		1000m	1000m	(0:13.78)	(0:11.29)	(0:11.45)	(0:11.73)	(0:11.70)	(0:12.76)			

Scratched: Ready For Anything (#4), Sebring Girl (#10), Kooled (#1)

Report Created: Wed 13 March 2024 18:17 GMT+1 (Note: Timing is based on position data)

[] Ranking at each section and finish .:-..- No data available at this section

NA No data available

SCN Saddle cloth number

DNF Did not finishDNT Did not track



Page 1/1