

## Ipswich QLD Professional Race 1: JOHN RYAN FREIGHT MANAGEMENT QTIS Three-Year-Old Maiden Plate - 1350m 16 March 2024 - 12:29



#### Track Rating: Good 4, Weather: Fine, Rail Position: True

Field Times						Overall 1:21.41 (0:11.37)	1200m 1:10.04 (0:11.37)	1000m 0:58.67 (0:11.97)	800m 0:46.70 (0:12.11)	600m 0:34.59 (0:11.54)	400m 0:23.05 (0:11.30)	Last 600m 0:34.59	
Rank	TAE	3 Horse/Jockey	Barrier	Top Speed [km/h]	Fastest Section								Distance Travelled [m]
1	14	THE AUTHOR	14	65.5	0:11.30	1:21.41 [1]	1:10.04 [1]	0:58.67 [1]	0:46.70 [1]	0:34.59 [1]	0:23.05 [1]	0:34.59	
		Nozi Tomizawa		1200m	400m	(0:11.37)	(0:11.37)	(0:11.97)	(0:12.11)	(0:11.54)	(0:11.30)		
2	7	SUPERZOOM	7	63.5	0:11.35	1:21.89 [2]	1:10.28 [4]	0:58.67 [3]	0:46.84 [3]	0:34.75 [3]	0:23.26 [2]	0:34.75	+0
		Michael Cahill		400m	400m	(0:11.61)	(0:11.61)	(0:11.83)	(0:12.09)	(0:11.49)	(0:11.35)		
3	11	CONTRICK	11	63.5	0:11.46	1:22.07 [3]	1:10.52 [2]	0:58.69 [4]	0:46.90 [4]	0:34.81 [4]	0:23.11 [4]	0:34.81	+4
		Alisha Donald		400m	400m	(0:11.55)	(0:11.83)	(0:11.79)	(0:12.09)	(0:11.70)	(0:11.46)		
4	12	PELE PRINCESS	12	64.8	0:11.35	1:22.15 [4]	1:10.11 [9]	0:58.19 [9]	0:46.50 [9]	0:34.48 [9]	0:22.87 [9]	0:34.48	+6
		Jason Taylor		400m	400m	(0:12.04)	(0:11.92)	(0:11.69)	(0:12.02)	(0:11.61)	(0:11.35)		
5	3	FAST AS STEEL	3	63.8	0:11.39	1:22.39 [5]	1:10.82 [3]	0:59.43 [2]	0:47.48 [2]	0:35.30 [2]	0:23.73 [3]	0:35.30	+3
		Noel Callow		1200m	1200m	(0:11.57)	(0:11.39)	(0:11.95)	(0:12.18)	(0:11.57)	(0:11.75)		
6	4	JUNGLE JET	4	62.4	0:11.63	1:22.66 [6]	1:10.92 [5]	0:59.25 [5]	0:47.44 [5]	0:35.26 [5]	0:23.63 [6]	0:35.26	+1
		Micheal Hellyer		1200m	600m	(0:11.74)	(0:11.67)	(0:11.81)	(0:12.18)	(0:11.63)	(0:11.74)		
7	16	MY SPIRIT	16	64.3	0:11.39	1:22.73 [7]	1:10.80 [8]	0:58.86 [7]	0:47.20 [7]	0:35.08 [8]	0:23.50 [8]	0:35.08	+1
		Casey Waddell		400m	400m	(0:11.93)	(0:11.94)	(0:11.66)	(0:12.12)	(0:11.58)	(0:11.39)		
8	5	REAL STORY	5	62.9	0:11.68	1:22.84 [8]	1:11.02 [6]	0:59.16 [6]	0:47.42 [6]	0:35.39 [7]	0:23.64 [7]	0:35.39	+4
		Elione Chaves		400m	400m	(0:11.82)	(0:11.86)	(0:11.74)	(0:12.03)	(0:11.75)	(0:11.68)		
9	8	ULTIMATE	8	65.0	0:11.54	1:22.94 [9]	1:11.07 [7]	0:59.00 [8]	0:47.39 [8]	0:35.51 [6]	0:23.97 [5]	0:35.51	+7
		Emily Lang		1000m	600m	(0:11.87)	(0:12.07)	(0:11.61)	(0:11.88)	(0:11.54)	(0:11.73)		
10	17	STILETTOS	17	64.1	0:11.52	1:23.19 [10]	1:10.93 [10]	0:59.09 [10]	0:47.43 [10]	0:35.29 [10]	0:23.71 [10]	0:35.29	-1
		Jai Williams		600m	400m	(0:12.26)	(0:11.84)	(0:11.66)	(0:12.14)	(0:11.58)	(0:11.52)		

Scratched: Aces Up (#1), Victory Roll (#9), Prophet Of Boom (#13), Capital Cee (#2), You Might Think (#10), Run Aground (#6), Better Be Brief (#15)

Report Created: Sat 16 March 2024 12:58 GMT+10 (Note: Timing is based on position data)

- [] Ranking at each section and finish
- -:--- No data available at this section
- NA No data available

- SCN Saddle cloth number DNF Did not finish
- DNT Did not track

Page 1/12



## Ipswich QLD Professional Race 1: JOHN RYAN FREIGHT MANAGEMENT QTIS Three-Year-Old Maiden Plate - 1350m 16 March 2024 - 12:29



#### Track Rating: Good 4, Weather: Fine, Rail Position: True

Section Field		S				200m 0:11.75 (0:11.75)			Last 600m 0:34.59	
Rank	TAE	3 Horse/Jockey	Barrier	Top Speed [km/h]	Fastest Section		Margin			Distance Travelled [m]
1	14	THE AUTHOR	14	65.5	0:11.30	0:11.75 [1]	1:21.41		0:34.59	
		Nozi Tomizawa		1200m	400m	(0:11.75)				
2	7	SUPERZOOM	7	63.5	0:11.35	0:11.91 [2]	0.48L		0:34.75	+0
		Michael Cahill		400m	400m	(0:11.91)				
3	11	CONTRICK	11	63.5	0:11.46	0:11.65 [4]	0.18L		0:34.81	+4
		Alisha Donald		400m	400m	(0:11.65)				
4	12	PELE PRINCESS	12	64.8	0:11.35	0:11.52 [6]	0.08L		0:34.48	+6
		Jason Taylor		400m	400m	(0:11.52)				
5	3	FAST AS STEEL	3	63.8	0:11.39	0:11.98 [3]	0.24L		0:35.30	+3
		Noel Callow		1200m	1200m	(0:11.98)				
6	4	JUNGLE JET	4	62.4	0:11.63	0:11.89 [8]	0.27L		0:35.26	+1
		Micheal Hellyer		1200m	600m	(0:11.89)				
7	16	MY SPIRIT	16	64.3	0:11.39	0:12.11 [5]	0.07L		0:35.08	+1
		Casey Waddell		400m	400m	(0:12.11)				
8	5	REAL STORY	5	62.9	0:11.68	0:11.96 [9]	0.11L		0:35.39	+4
		Elione Chaves		400m	400m	(0:11.96)				
9	8	ULTIMATE	8	65.0	0:11.54	0:12.24 [7]	0.1L		0:35.51	+7
		Emily Lang		1000m	600m	(0:12.24)				
10	17	STILETTOS	17	64.1	0:11.52	0:12.19 [10]	0.25L		0:35.29	-1
		Jai Williams		600m	400m	(0:12.19)				

Scratched: Aces Up (#1), Victory Roll (#9), Prophet Of Boom (#13), Capital Cee (#2), You Might Think (#10), Run Aground (#6), Better Be Brief (#15)

Report Created: Sat 16 March 2024 12:58 GMT+10 (Note: Timing is based on position data)

- [] Ranking at each section and finish
- -:--- No data available at this section

NA No data available

SCN Saddle cloth number DNF Did not finish

DNT Did not track

Page 2/12

Horse/
Final R
Fastes
Top Sp
Race S

lorse/Jockey Name	The Author
inal Rank	1
astest Section Time (Section)	0:11.30 (400m)
op Speed [km/h] (Section)	65.5 (1200m)
Race State	Finished



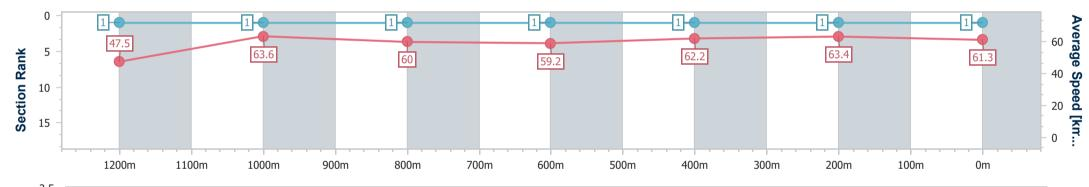
RACING

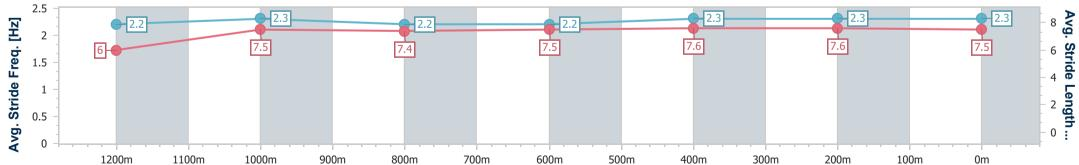
Ipswich QLD Professional Race 1: JOHN RYAN FREIGHT MANAGEMENT QTIS Three-Year -Old Maiden Plate - 1350m



16 March 2024 - 12:29 Track Rating: Good 4, Weather: Fine, Rail Position: True

Section	Overall	1200m	1000m	800m	600m	400m	200m
Section Times	1:21.41 [1] (0:11.37)	1:10.04 [1] (0:11.37)	0:58.67 [1] (0:11.97)	0:46.70 [1] (0:12.11)	0:34.59 [1] (0:11.54)	0:23.05 [1] (0:11.30)	0:11.75 [1] (0:11.75)
Average Speed [km/h]	47.5	63.6	60.0	59.2	62.2	63.4	61.3
Top Speed [km/h]	62.6	65.5	64.1	60.4	63.4	64.0	62.9
Avg. Dist. to Rail [m]	5.3	2.2	0.3	0.9	1.1	1.0	0.6
Avg. Stride Freq. [Hz]	2.2	2.3	2.2	2.2	2.3	2.3	2.3
Avg. Stride Length [m]	6.0	7.5	7.4	7.5	7.6	7.6	7.5





Report Created: Sat 16 March 2024 12:58 GMT+10

[] Ranking at each section and finish

No data available at this section  $\{a_i^*\}_{i=1,\dots,n-1}$ 

No data available NA

data processed by

Page 3/12

<u> </u>	

Horse/Jockey Name	Superzoom
Final Rank	2
Fastest Section Time (Section)	0:11.35 (400m)
Top Speed [km/h] (Section)	63.5 (400m)
Race State	Finished



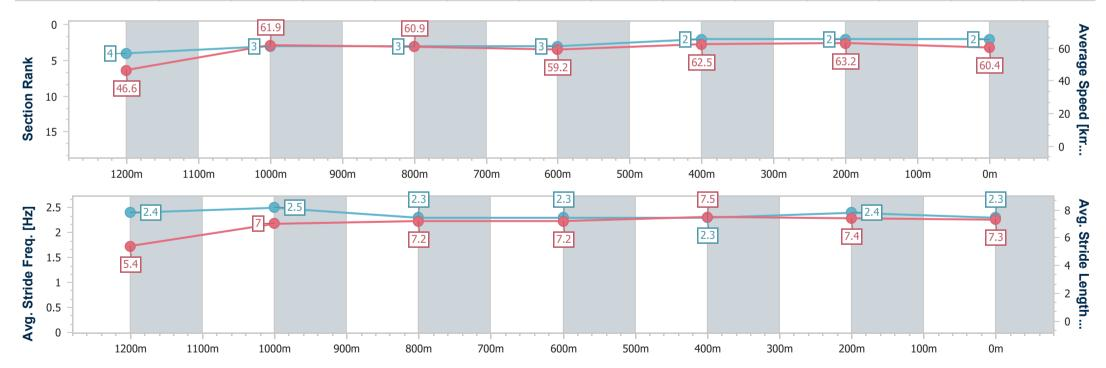
Race 1: JOHN RYAN FREIGHT MANAGEMENT QTIS Three-Year -Old Maiden Plate - 1350m



16 March 2024 - 12:29 Track Rating: Good 4, Weather: Fine, Rail Position: True

Section	Overall	1200m	1000m	800m	600m	400m	200m
Section Times	1:21.89 [2] (0:11.61)	1:10.28 [4] (0:11.61)	0:58.67 [3] (0:11.83)	0:46.84 [3] (0:12.09)	0:34.75 [3] (0:11.49)	0:23.26 [2] (0:11.35)	0:11.91 [2] (0:11.91)
Average Speed [km/h]	46.6	61.9	60.9	59.2	62.5	63.2	60.4
Top Speed [km/h]	62.9	63.2	62.3	61.4	63.3	63.5	62.9
Avg. Dist. to Rail [m]	0.9	0.6	0.2	0.8	0.6	0.7	1.8
Avg. Stride Freq. [Hz]	2.4	2.5	2.3	2.3	2.3	2.4	2.3
Avg. Stride Length [m]	5.4	7.0	7.2	7.2	7.5	7.4	7.3

RACING



Report Created: Sat 16 March 2024 12:58 GMT+10

[] Ranking at each section and finish

-:--- No data available at this section

**NA** No data available



Page 4/12

1	

Horse/Jockey Name	Contrick
Final Rank	3
Fastest Section Time (Section)	0:11.46 (400m)
Top Speed [km/h] (Section)	63.5 (400m)
Race State	Finished



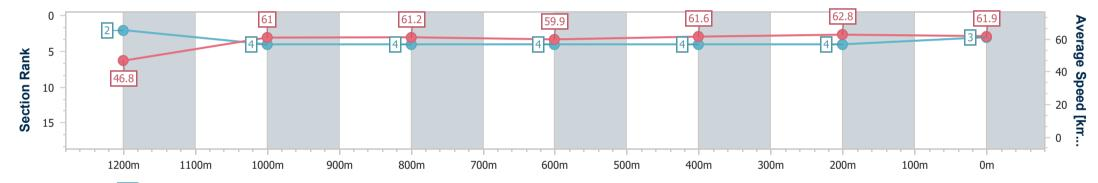
Race 1: JOHN RYAN FREIGHT MANAGEMENT QTIS Three-Year -Old Maiden Plate - 1350m

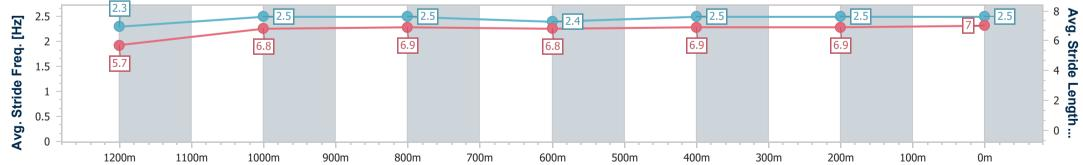


16 March 2024 - 12:29 Track Rating: Good 4, Weather: Fine, Rail Position: True

Section	Overall	1200m	1000m	800m	600m	400m	200m
Section Times	1:22.07 [3] (0:11.55)	1:10.52 [2] (0:11.83)	0:58.69 [4] (0:11.79)	0:46.90 [4] (0:12.09)	0:34.81 [4] (0:11.70)	0:23.11 [4] (0:11.46)	0:11.65 [4] (0:11.65)
Average Speed [km/h]	46.8	61.0	61.2	59.9	61.6	62.8	61.9
Top Speed [km/h]	62.6	62.8	63.0	61.0	63.1	63.5	62.9
Avg. Dist. to Rail [m]	3.0	2.3	1.3	0.8	0.4	1.0	3.5
Avg. Stride Freq. [Hz]	2.3	2.5	2.5	2.4	2.5	2.5	2.5
Avg. Stride Length [m]	5.7	6.8	6.9	6.8	6.9	6.9	7.0

RACING





Report Created: Sat 16 March 2024 12:58 GMT+10

[] Ranking at each section and finish

-:--- No data available at this section

NA No data available



Page 5/12

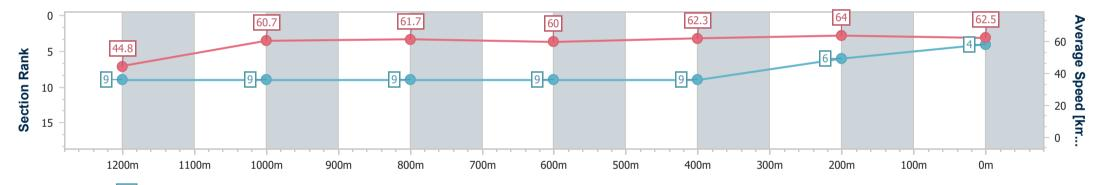
	Horse/Jockey Name	Pele Princess	RACING	
	Final Rank	4		
	Fastest Section Time (Section)	0:11.35 (400m)		R
	Top Speed [km/h] (Section)	64.8 (400m)		
	Race State	Finished		

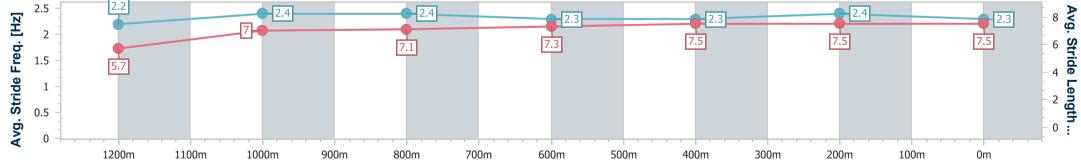
Race 1: JOHN RYAN FREIGHT MANAGEMENT QTIS Three-Year -Old Maiden Plate - 1350m



16 March 2024 - 12:29 Track Rating: Good 4, Weather: Fine, Rail Position: True

Section	Overall	1200m	1000m	800m	600m	400m	200m
Section Times	1:22.15 [4] (0:12.04)	1:10.11 [9] (0:11.92)	0:58.19 [9] (0:11.69)	0:46.50 [9] (0:12.02)	0:34.48 [9] (0:11.61)	0:22.87 [9] (0:11.35)	0:11.52 [6] (0:11.52)
Average Speed [km/h]	44.8	60.7	61.7	60.0	62.3	64.0	62.5
Top Speed [km/h]	60.5	62.8	62.7	62.0	64.7	64.8	63.5
Avg. Dist. to Rail [m]	2.1	2.2	1.1	0.8	1.1	3.6	6.9
Avg. Stride Freq. [Hz]	2.2	2.4	2.4	2.3	2.3	2.4	2.3
Avg. Stride Length [m]	5.7	7.0	7.1	7.3	7.5	7.5	7.5





Report Created: Sat 16 March 2024 12:58 GMT+10

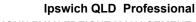
[] Ranking at each section and finish

-:--- No data available at this section

NA No data available

Page 6/12

Horse/Jockey Name	Fast As Steel
Final Rank	5
Fastest Section Time (Section)	0:11.39 (1200m)
Top Speed [km/h] (Section)	63.8 (1200m)
Race State	Finished



Race 1: JOHN RYAN FREIGHT MANAGEMENT QTIS Three-Year -Old Maiden Plate - 1350m



16 March 2024 - 12:29 Track Rating: Good 4, Weather: Fine, Rail Position: True

200m

data processed by

100m

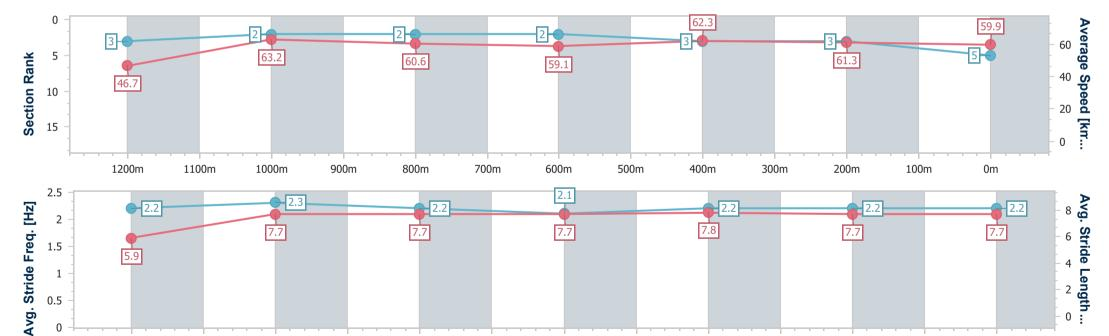
0m

Page 7/12

300m

Section	Overall	1200m	1000m	800m	600m	400m	200m
Section Times	1:22.39 [5] (0:11.57)	1:10.82 [3] (0:11.39)	0:59.43 [2] (0:11.95)	0:47.48 [2] (0:12.18)	0:35.30 [2] (0:11.57)	0:23.73 [3] (0:11.75)	0:11.98 [3] (0:11.98)
Average Speed [km/h]	46.7	63.2	60.6	59.1	62.3	61.3	59.9
Top Speed [km/h]	63.6	63.8	63.2	60.5	63.0	63.0	61.3
Avg. Dist. to Rail [m]	3.5	1.3	1.2	0.7	0.5	1.4	4.3
Avg. Stride Freq. [Hz]	2.2	2.3	2.2	2.1	2.2	2.2	2.2
Avg. Stride Length [m]	5.9	7.7	7.7	7.7	7.8	7.7	7.7

RACING



600m

500m

400m

# Report Created: Sat 16 March 2024 12:58 GMT+10

900m

800m

700m

1000m

1100m

1200m

[] Ranking at each section and finish

No data available at this section  $\{a_i^*\}_{i=1,\dots,n-1}$ 

NA No data available

0.5

0

	Horse/Jockey Name
	Final Rank
	Fastest Section Time
	Top Speed [km/h] (S
	Race State

rse/Jockey Name	Jungle Jet
nal Rank	6
stest Section Time (Section)	0:11.63 (600m)
p Speed [km/h] (Section)	62.4 (1200m)
ce State	Finished



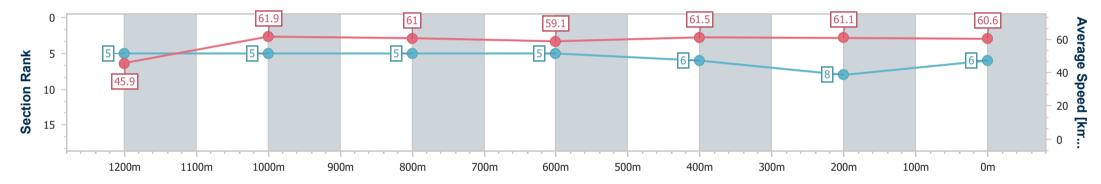
Ipswich QLD Professional JOHN RYAN FREIGHT MANAGEMENT QTIS T

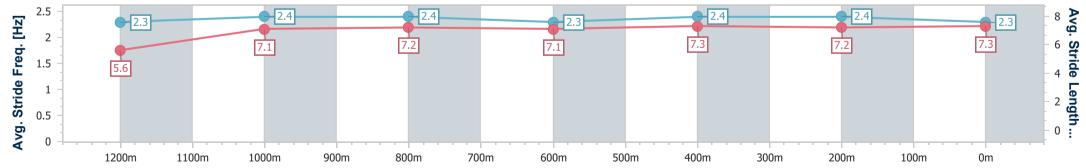
Race 1: JOHN RYAN FREIGHT MANAGEMENT QTIS Three-Year -Old Maiden Plate - 1350m 16 March 2024 - 12:29



Track Rating: Good 4, Weather: Fine, Rail Position: True

Section	Overall	1200m	1000m	800m	600m	400m	200m
Section Times	1:22.66 [6] (0:11.74)	1:10.92 [5] (0:11.67)	0:59.25 [5] (0:11.81)	0:47.44 [5] (0:12.18)	0:35.26 [5] (0:11.63)	0:23.63 [6] (0:11.74)	0:11.89 [8] (0:11.89)
Average Speed [km/h]	45.9	61.9	61.0	59.1	61.5	61.1	60.6
Top Speed [km/h]	60.8	62.4	61.8	59.7	62.2	61.6	61.5
Avg. Dist. to Rail [m]	1.2	1.2	0.3	0.4	0.8	1.0	0.3
Avg. Stride Freq. [Hz]	2.3	2.4	2.4	2.3	2.4	2.4	2.3
Avg. Stride Length [m]	5.6	7.1	7.2	7.1	7.3	7.2	7.3





Report Created: Sat 16 March 2024 12:58 GMT+10

[] Ranking at each section and finish

-:--- No data available at this section

NA No data available



Page 8/12

Horse/Jockey Name	My Spirit
Final Rank	7
Fastest Section Time (Section)	0:11.39 (400m)
Top Speed [km/h] (Section)	64.3 (400m)
Race State	Finished

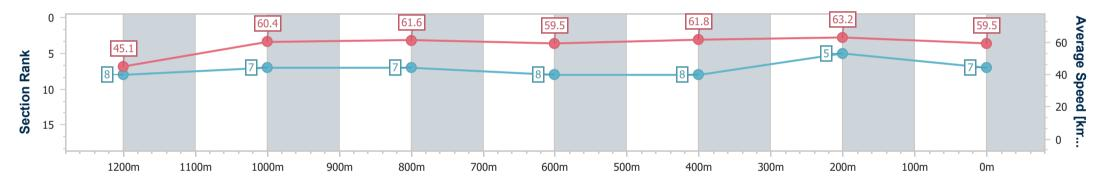


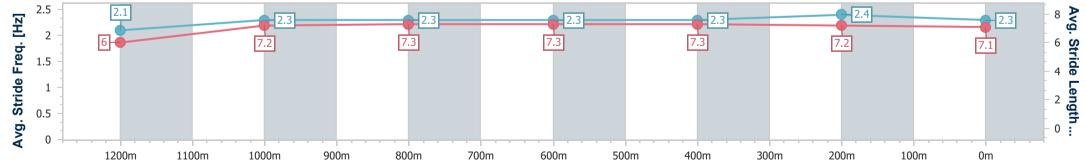
Ipswich QLD Professional Race 1: JOHN RYAN FREIGHT MANAGEMENT QTIS Three-Year -Old Maiden Plate - 1350m



16 March 2024 - 12:29 Track Rating: Good 4, Weather: Fine, Rail Position: True

Section	Overall	1200m	1000m	800m	600m	400m	200m
Section Times	1:22.73 [7] (0:11.93)	1:10.80 [8] (0:11.94)	0:58.86 [7] (0:11.66)	0:47.20 [7] (0:12.12)	0:35.08 [8] (0:11.58)	0:23.50 [8] (0:11.39)	0:12.11 [5] (0:12.11)
Average Speed [km/h]	45.1	60.4	61.6	59.5	61.8	63.2	59.5
Top Speed [km/h]	60.6	61.4	63.1	60.1	63.9	64.3	62.5
Avg. Dist. to Rail [m]	0.4	0.9	0.4	0.5	0.6	1.8	5.9
Avg. Stride Freq. [Hz]	2.1	2.3	2.3	2.3	2.3	2.4	2.3
Avg. Stride Length [m]	6.0	7.2	7.3	7.3	7.3	7.2	7.1





Report Created: Sat 16 March 2024 12:58 GMT+10

[] Ranking at each section and finish

No data available at this section  $\{a_i^*\}_{i=1,\dots,n-1}$ 

NA No data available



Page 9/12

1	

Horse/Jockey Name	Real Story
Final Rank	8
Fastest Section Time (Section)	0:11.68 (400m)
Top Speed [km/h] (Section)	62.9 (400m)
Race State	Finished



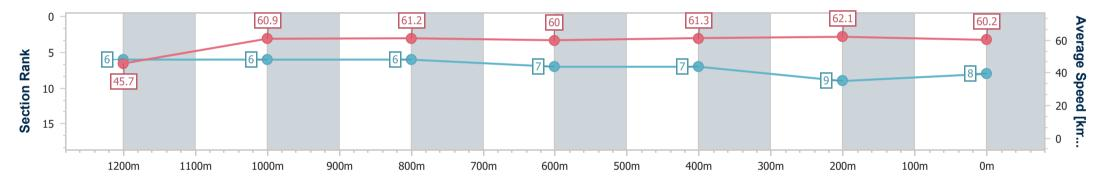
Race 1: JOHN RYAN FREIGHT MANAGEMENT QTIS Three-Year -Old Maiden Plate - 1350m

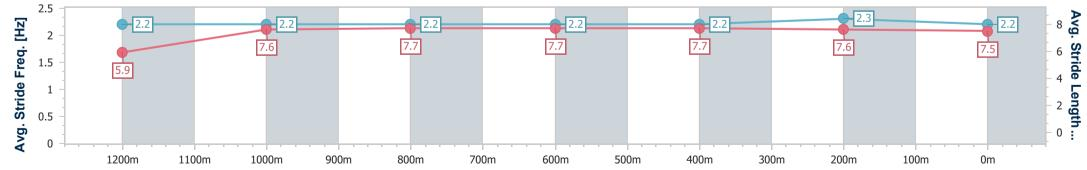


16 March 2024 - 12:29 Track Rating: Good 4, Weather: Fine, Rail Position: True

Section	Overall	1200m	1000m	800m	600m	400m	200m			
Section Times	1:22.84 [8] (0:11.82)	1:11.02 [6] (0:11.86)	0:59.16 [6] (0:11.74)	0:47.42 [6] (0:12.03)	0:35.39 [7] (0:11.75)	0:23.64 [7] (0:11.68)	0:11.96 [9] (0:11.96)			
Average Speed [km/h]	45.7	60.9	61.2	60.0	61.3	62.1	60.2			
Top Speed [km/h]	61.3	62.2	62.0	61.4	62.2	62.9	61.7			
Avg. Dist. to Rail [m]	4.7	2.2	0.5	0.3	0.3	1.8	3.7			
Avg. Stride Freq. [Hz]	2.2	2.2	2.2	2.2	2.2	2.3	2.2			
Avg. Stride Length [m]	5.9	7.6	7.7	7.7	7.7	7.6	7.5			

RACING





Report Created: Sat 16 March 2024 12:58 GMT+10

[] Ranking at each section and finish

-:--- No data available at this section

NA No data available



Page 10/12

Horse/Jockey Name	Ultimate
Final Rank	9
Fastest Section Time (Section)	0:11.54 (600m)
Top Speed [km/h] (Section)	65.0 (1000m)
Race State	Finished



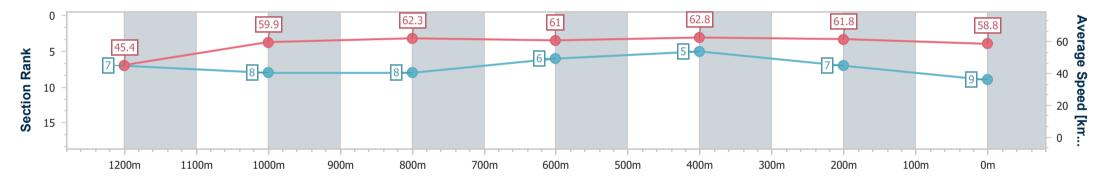
Race 1: JOHN RYAN FREIGHT MANAGEMENT QTIS Three-Year -Old Maiden Plate - 1350m

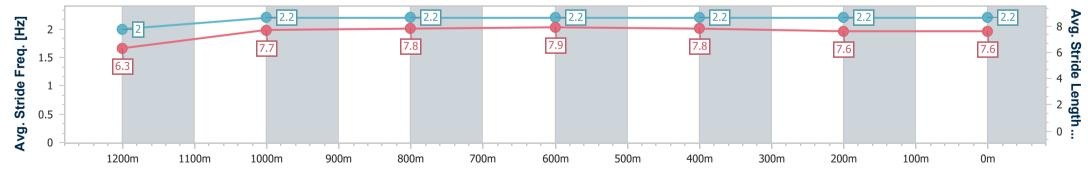


16 March 2024 - 12:29 Track Rating: Good 4, Weather: Fine, Rail Position: True

Section	Overall	1200m	1000m	800m	600m	400m	200m			
Section Times	1:22.94 [9] (0:11.87)	1:11.07 [7] (0:12.07)	0:59.00 [8] (0:11.61)	0:47.39 [8] (0:11.88)	0:35.51 [6] (0:11.54)	0:23.97 [5] (0:11.73)	0:12.24 [7] (0:12.24)			
Average Speed [km/h]	45.4	59.9	62.3	61.0	62.8	61.8	58.8			
Top Speed [km/h]	59.4	63.9	65.0	62.1	63.5	63.5	60.6			
Avg. Dist. to Rail [m]	6.4	3.9	1.9	1.3	1.2	3.2	7.0			
Avg. Stride Freq. [Hz]	2.0	2.2	2.2	2.2	2.2	2.2	2.2			
Avg. Stride Length [m]	6.3	7.7	7.8	7.9	7.8	7.6	7.6			

RACING





Report Created: Sat 16 March 2024 12:58 GMT+10

[] Ranking at each section and finish

-:--- No data available at this section

NA No data available



Page 11/12

1	

Horse/Jockey Name	Stilettos
Final Rank	10
Fastest Section Time (Section)	0:11.52 (400m)
Top Speed [km/h] (Section)	64.1 (600m)
Race State	Finished

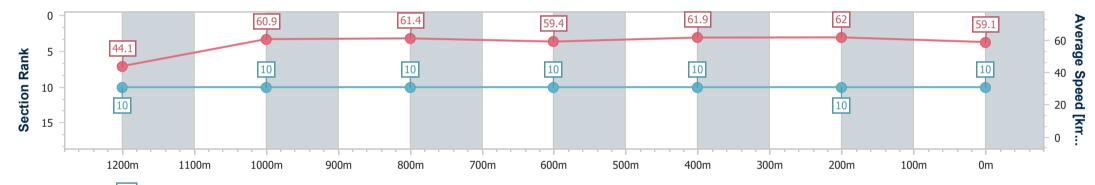


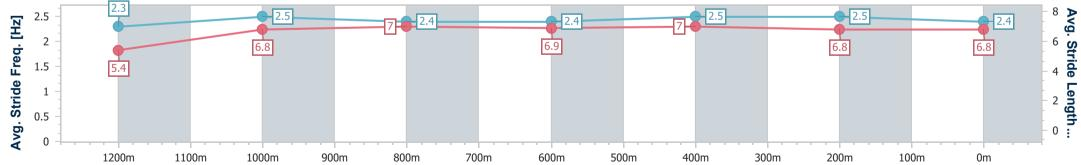
Race 1: JOHN RYAN FREIGHT MANAGEMENT QTIS Three-Year -Old Maiden Plate - 1350m



16 March 2024 - 12:29 Track Rating: Good 4, Weather: Fine, Rail Position: True

Section	Overall	1200m	1000m	800m	600m	400m	200m			
Section Times	1:23.19 [10] (0:12.26)	1:10.93 [10] (0:11.84)	0:59.09 [10] (0:11.66)	0:47.43 [10] (0:12.14)	0:35.29 [10] (0:11.58)	0:23.71 [10] (0:11.52)	0:12.19 [10] (0:12.19)			
Average Speed [km/h]	44.1	60.9	61.4	59.4	61.9	62.0	59.1			
Top Speed [km/h]	59.7	61.9	62.3	61.3	64.1	63.7	60.4			
Avg. Dist. to Rail [m]	5.6	0.9	1.0	0.5	0.7	1.3	1.9			
Avg. Stride Freq. [Hz]	2.3	2.5	2.4	2.4	2.5	2.5	2.4			
Avg. Stride Length [m]	5.4	6.8	7.0	6.9	7.0	6.8	6.8			





Report Created: Sat 16 March 2024 12:58 GMT+10

[] Ranking at each section and finish

-:--- No data available at this section

**NA** No data available



Page 12/12



## Ipswich QLD Professional Race 2: KO THOROUGHBRED RACING BENCHMARK 78 Handicap -1350m 16 March 2024 - 13:04



#### Track Rating: Good 4, Weather: Fine, Rail Position: True

Section Field		5				Overall 1:21.81 (0:11.60)	1200m 1:10.21 (0:11.62)	1000m 0:58.59 (0:11.94)	800m 0:46.65 (0:11.98)	600m 0:34.67 (0:11.86)	400m 0:22.81 (0:11.48)	Last 600m 0:34.67	
Rank	TAE	B Horse/Jockey	Barrier	Top Speed [km/h]	Fastest Section								Distance Travelled [m]
1	8	START STRUTTING	8	65.9	0:11.10	1:21.81 [1]	1:09.84 [5]	0:58.10 [5]	0:46.10 [5]	0:34.29 [4]	0:22.59 [4]	0:34.29	
		Nozi Tomizawa		200m	200m	(0:11.97)	(0:11.74)	(0:12.00)	(0:11.81)	(0:11.70)	(0:11.49)		
2	7	GENTLE PRINCE	7	64.8	0:11.35	1:21.83 [2]	1:10.23 [1]	0:58.61 [1]	0:46.67 [1]	0:34.69 [1]	0:22.83 [1]	0:34.69	+1
		Shania Willis		400m	200m	(0:11.60)	(0:11.62)	(0:11.94)	(0:11.98)	(0:11.86)	(0:11.48)		
3	1	HARD REYVA	1	64.1	0:11.47	1:22.09 [3]	1:10.48 [2]	0:58.73 [2]	0:46.77 [2]	0:34.81 [2]	0:23.06 [2]	0:34.81	+2
		Cody Collis		400m	400m	(0:11.61)	(0:11.75)	(0:11.96)	(0:11.96)	(0:11.75)	(0:11.47)		
4	5	PREPOTENT	5	64.4	0:11.33	1:22.15 [4]	1:10.41 [3]	0:58.64 [4]	0:46.50 [4]	0:34.53 [5]	0:22.84 [5]	0:34.53	+4
		Karl Zechner		400m	400m	(0:11.74)	(0:11.77)	(0:12.14)	(0:11.97)	(0:11.69)	(0:11.33)		
5	3	RITANI	3	63.5	0:11.44	1:22.39 [5]	1:10.47 [4]	0:59.03 [3]	0:46.98 [3]	0:35.07 [3]	0:23.29 [3]	0:35.07	+3
		Trudy Thornton		400m	1200m	(0:11.92)	(0:11.44)	(0:12.05)	(0:11.91)	(0:11.78)	(0:11.58)		
6	2	GAIUS	2	64.1	0:11.44	1:22.48 [6]	1:10.27 [6]	0:58.57 [6]	0:46.54 [6]	0:34.64 [6]	0:23.05 [6]	0:34.64	+7
		Noel Callow		400m	400m	(0:12.21)	(0:11.70)	(0:12.03)	(0:11.90)	(0:11.59)	(0:11.44)		

Scratched: Doctor Teekay (#4), Substitution (#6)

Report Created: Sat 16 March 2024 13:24 GMT+10 (Note: Timing is based on position data)

[] Ranking at each section and finish

-:--- No data available at this section

NA No data available

SCN Saddle cloth number DNF Did not finish

**DNT** Did not track



Page 1/8



Ipswich QLD Professional Race 2: KO THOROUGHBRED RACING BENCHMARK 78 Handicap -1350m 16 March 2024 - 13:04



#### Track Rating: Good 4, Weather: Fine, Rail Position: True

Section Field		5				200m 0:11.33 (0:11.33)			Last 600m 0:34.67	
Rank	TAE	B Horse/Jockey	Barrier	Top Speed [km/h]	Fastest Section		Margin			Distance Travelled [m]
1	8	START STRUTTING	8	65.9	0:11.10	0:11.10 [5]	1:21.81		0:34.29	
		Nozi Tomizawa		200m	200m	(0:11.10)				
2	7	GENTLE PRINCE	7	64.8	0:11.35	0:11.35 [1]	0.02L		0:34.69	+1
		Shania Willis		400m	200m	(0:11.35)				
3	1	HARD REYVA	1	64.1	0:11.47	0:11.59 [2]	0.26L		0:34.81	+2
		Cody Collis		400m	400m	(0:11.59)				
4	5	PREPOTENT	5	64.4	0:11.33	0:11.51 [3]	0.06L		0:34.53	+4
		Karl Zechner		400m	400m	(0:11.51)				
5	3	RITANI	3	63.5	0:11.44	0:11.71 [4]	0.24L		0:35.07	+3
		Trudy Thornton		400m	1200m	(0:11.71)				
6	2	GAIUS	2	64.1	0:11.44	0:11.61 [6]	0.09L		0:34.64	+7
		Noel Callow		400m	400m	(0:11.61)				

Scratched: Doctor Teekay (#4), Substitution (#6)

Report Created: Sat 16 March 2024 13:24 GMT+10 (Note: Timing is based on position data)

[] Ranking at each section and finish

-:--.-- No data available at this section

NA No data available

SCN Saddle cloth number DNF Did not finish

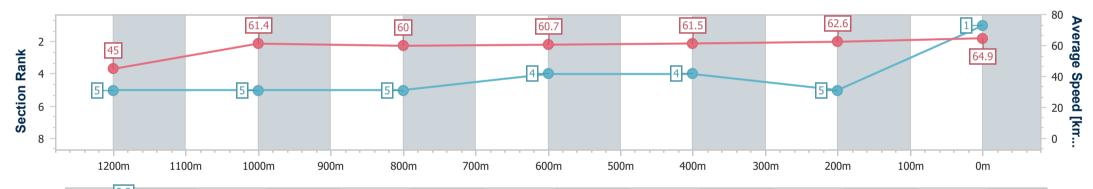
DNT Did not track

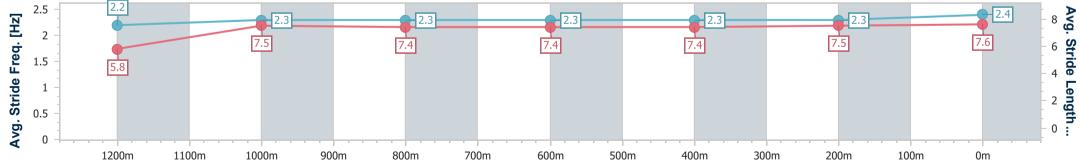


Page 2/8

	Horse/Jockey Name Final Rank Fastest Section Time (Section) Top Speed [km/h] (Section) Race State	Start Strutting       1       0:11.10 (200m)       65.9 (200m)       Finished	CUEENSLAND	Ipswich QLD Professional Race 2: KO THOROUGHBRED RACING BENCHMARK 78 Handicap - 1350m 16 March 2024 - 13:04 Track Rating: Good 4, Weather: Fine, Rail Position: True	Ipswichturfclub
--	---	---	------------	--	-----------------

Section	Overall	1200m	1000m	800m	600m	400m	200m			
Section Times	1:21.81 [1] (0:11.97)	1:09.84 [5] (0:11.74)	0:58.10 [5] (0:12.00)	0:46.10 [5] (0:11.81)	0:34.29 [4] (0:11.70)	0:22.59 [4] (0:11.49)	0:11.10 [5] (0:11.10)			
Average Speed [km/h]	45.0	61.4	60.0	60.7	61.5	62.6	64.9			
Top Speed [km/h]	59.4	62.2	61.4	61.8	62.3	65.1	65.9			
Avg. Dist. to Rail [m]	2.3	1.2	0.3	1.0	0.7	0.8	1.5			
Avg. Stride Freq. [Hz]	2.2	2.3	2.3	2.3	2.3	2.3	2.4			
Avg. Stride Length [m]	5.8	7.5	7.4	7.4	7.4	7.5	7.6			





[] Ranking at each section and finish

-:--- No data available at this section

NA No data available



Page 3/8

Horse/Jockey Name	Gentle Prince		
Final Rank	2		Ipswich QLD Profession
Fastest Section Time (Section)	0:11.35 (200m)	2	Race 2: KO THOROUGHBRED RACING E Handicap - 1350m
Top Speed [km/h] (Section)	64.8 (400m)		16 March 2024 - 13:04
Race State	Finished		Track Rating: Good 4, Weather: Fine, Rai

#### ch QLD Professional JGHBRED RACING BENCHMARK 78 landicap - 1350m

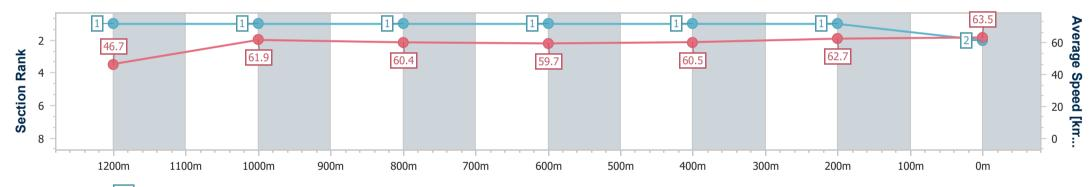


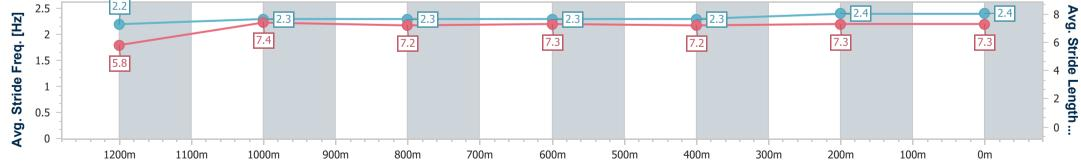
Page 4/8

data processed by

4, Weather: Fine, Rail Position: True

Section	Overall	1200m	1000m	800m	600m	400m	200m			
Section Times	1:21.83 [2] (0:11.60)	1:10.23 [1] (0:11.62)	0:58.61 [1] (0:11.94)	0:46.67 [1] (0:11.98)	0:34.69 [1] (0:11.86)	0:22.83 [1] (0:11.48)	0:11.35 [1] (0:11.35)			
Average Speed [km/h]	46.7	61.9	60.4	59.7	60.5	62.7	63.5			
Top Speed [km/h]	60.5	62.8	61.5	61.0	61.7	64.8	64.5			
Avg. Dist. to Rail [m]	5.1	2.4	0.5	1.1	0.8	0.5	2.8			
Avg. Stride Freq. [Hz]	2.2	2.3	2.3	2.3	2.3	2.4	2.4			
Avg. Stride Length [m]	5.8	7.4	7.2	7.3	7.2	7.3	7.3			





Report Created: Sat 16 March 2024 13:24 GMT+10

Ranking at each section and finish 11

No data available at this section -0----

NA No data available

	Horse/Jockey Name	Hard Reyva					
	Final Rank	3					
	Fastest Section Time (Section)	0:11.47 (400m)					
	Top Speed [km/h] (Section)	64.1 (400m)					
	Race State	Finished					

#### Ipswich QLD Professional Race 2: KO THOROUGHBRED RACING BENCHMARK 78 Handicap - 1350m



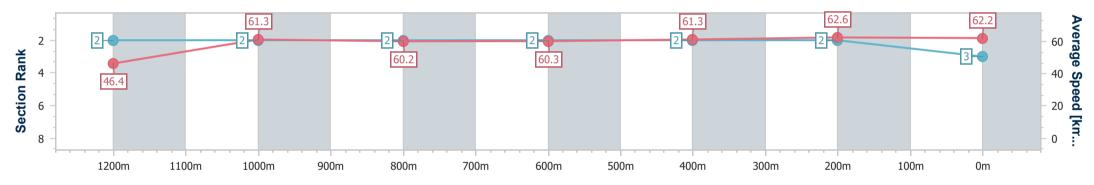
Page 5/8

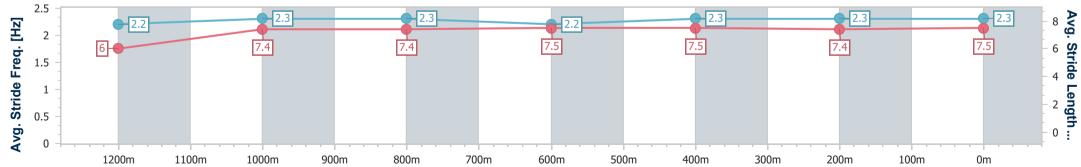
16 March 2024 - 13:04 Track Rating: Good 4, Weather: Fine, Rail Position: True

data processed by

Section	Overall	1200m	1000m	800m	600m	400m	200m
Section Times	1:22.09 [3] (0:11.61)	1:10.48 [2] (0:11.75)	0:58.73 [2] (0:11.96)	0:46.77 [2] (0:11.96)	0:34.81 [2] (0:11.75)	0:23.06 [2] (0:11.47)	0:11.59 [2] (0:11.59)
Average Speed [km/h]	46.4	61.3	60.2	60.3	61.3	62.6	62.2
Top Speed [km/h]	60.8	62.2	61.5	61.4	61.7	64.1	63.9
Avg. Dist. to Rail [m]	0.3	0.8	0.2	0.4	0.1	0.7	3.3
Avg. Stride Freq. [Hz]	2.2	2.3	2.3	2.2	2.3	2.3	2.3
Avg. Stride Length [m]	6.0	7.4	7.4	7.5	7.5	7.4	7.5

RACING





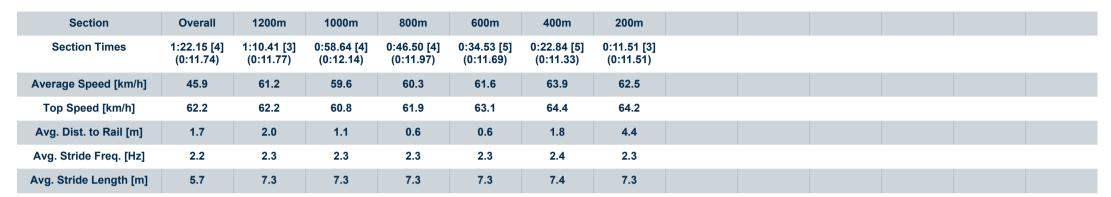
Report Created: Sat 16 March 2024 13:24 GMT+10

[] Ranking at each section and finish

-:--- No data available at this section

NA No data available

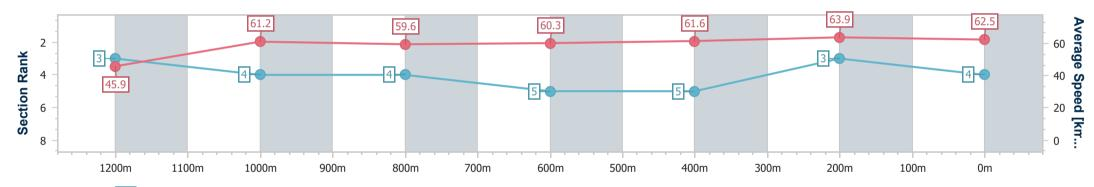
	Horse/Jockey Name	Prepotent						
	Final Rank	4	0	Ipswich QLD Professional				
	Fastest Section Time (Section)	0:11.33 (400m)		Race 2: KO THOROUGHBRED RACING BENCHMARK 78 Handicap - 1350m				
	Top Speed [km/h] (Section)	64.4 (400m)		16 March 2024 - 13:04				
	Race State	Finished		Track Rating: Good 4, Weather: Fine, Rail Position: Tr				

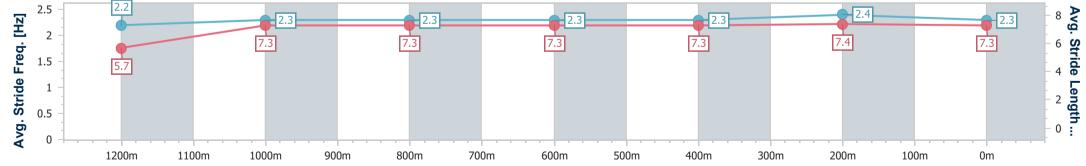


**Ipswichturfclub** 

Page 6/8

data processed by





Report Created: Sat 16 March 2024 13:24 GMT+10

[] Ranking at each section and finish

-:--- No data available at this section

NA No data available

Horse/Jockey Name	Ritani
Final Rank	5
Fastest Section Time (Section)	0:11.44 (1200m)
Top Speed [km/h] (Section)	63.5 (400m)
Race State	Finished

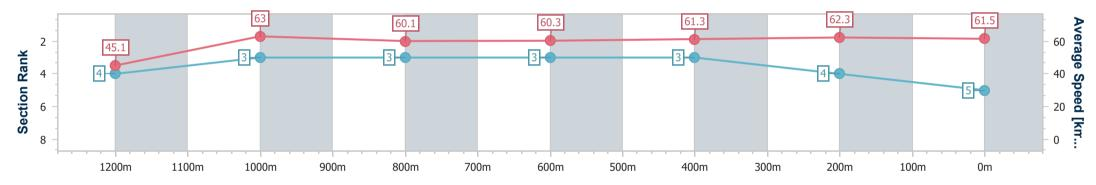


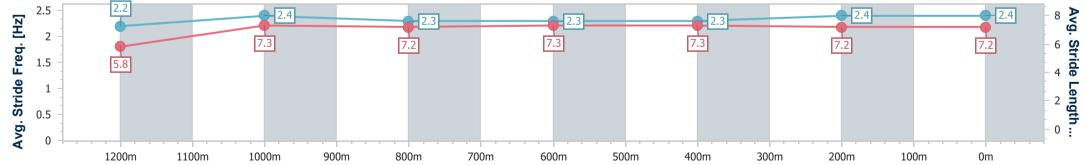


Track Rating: Good 4, Weather: Fine, Rail Position: True

Section	Overall	1200m	1000m	800m	600m	400m	200m
Section Times	1:22.39 [5] (0:11.92)	1:10.47 [4] (0:11.44)	0:59.03 [3] (0:12.05)	0:46.98 [3] (0:11.91)	0:35.07 [3] (0:11.78)	0:23.29 [3] (0:11.58)	0:11.71 [4] (0:11.71)
Average Speed [km/h]	45.1	63.0	60.1	60.3	61.3	62.3	61.5
Top Speed [km/h]	62.3	63.5	62.2	61.2	61.9	63.5	62.9
Avg. Dist. to Rail [m]	3.7	2.7	0.5	0.2	0.4	2.0	2.7
Avg. Stride Freq. [Hz]	2.2	2.4	2.3	2.3	2.3	2.4	2.4
Avg. Stride Length [m]	5.8	7.3	7.2	7.3	7.3	7.2	7.2

RACING





Report Created: Sat 16 March 2024 13:24 GMT+10

[] Ranking at each section and finish

-:--- No data available at this section

NA No data available



Page 7/8

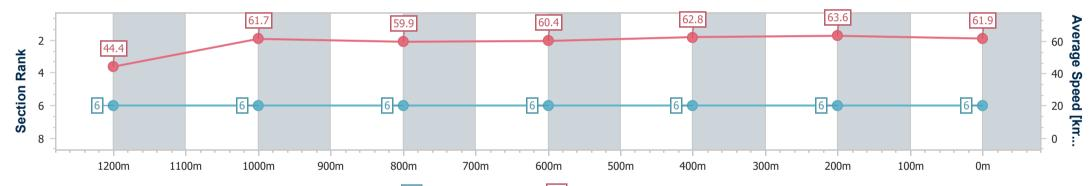
Horse/Jockey Name	Gaius
Final Rank	6
Fastest Section Time (Section)	0:11.44 (400m)
Top Speed [km/h] (Section)	64.1 (400m)
Race State	Finished

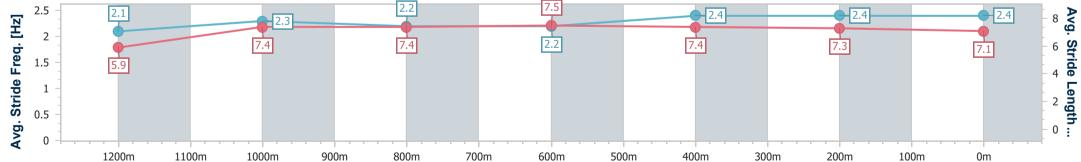




16 March 2024 - 13:04 Track Rating: Good 4, Weather: Fine, Rail Position: True

Section	Overall	1200m	1000m	800m	600m	400m	200m			
Section Times	1:22.48 [6] (0:12.21)	1:10.27 [6] (0:11.70)	0:58.57 [6] (0:12.03)	0:46.54 [6] (0:11.90)	0:34.64 [6] (0:11.59)	0:23.05 [6] (0:11.44)	0:11.61 [6] (0:11.61)			
Average Speed [km/h]	44.4	61.7	59.9	60.4	62.8	63.6	61.9			
Top Speed [km/h]	59.1	62.2	61.6	61.8	64.1	64.1	63.9			
Avg. Dist. to Rail [m]	2.4	2.1	0.9	0.2	1.8	3.7	7.0			
Avg. Stride Freq. [Hz]	2.1	2.3	2.2	2.2	2.4	2.4	2.4			
Avg. Stride Length [m]	5.9	7.4	7.4	7.5	7.4	7.3	7.1			





Report Created: Sat 16 March 2024 13:24 GMT+10

[] Ranking at each section and finish

-:--- No data available at this section

NA No data available



Page 8/8



## Ipswich QLD Professional Race 3: NGU REAL ESTATE GREATER SPRINGFIELD BENCHMARK 70 Handicap - 1666m 16 March 2024 - 13:39



#### Track Rating: Good 4, Weather: Fine, Rail Position: True

Sectio Field						Overall 1:41.71 (0:18.06)	1400m 1:23.65 (0:11.45)	1200m 1:12.20 (0:12.27)	1000m 0:59.93 (0:12.49)	800m 0:47.44 (0:12.49)	600m 0:34.95 (0:11.41)	400m 0:23.54 (0:11.56)	Last 600m 0:34.95	
Rank	TAB	Horse/Jockey	Barrier	Top Speed [km/h]	Fastest Section									Distance Travelled [m]
1	1	LE HEROS	1	65.7	0:11.39	1:41.71 [1]	1:23.59 [2]	1:12.20 [1]	0:59.93 [1]	0:47.44 [1]	0:34.95 [1]	0:23.53 [2]	0:34.95	
		Casey Waddell		Overall	1400m	(0:18.12)	(0:11.39)	(0:12.27)	(0:12.49)	(0:12.49)	(0:11.42)	(0:11.55)		
2	2	THIS'LLBETHEONE	2	64.7	0:11.35	1:41.82 [2]	1:23.28 [4]	1:11.73 [5]	0:59.29 [5]	0:46.84 [5]	0:35.00 [2]	0:23.65 [1]	0:35.00	+5
		Brodie Loy		600m	600m	(0:18.54)	(0:11.55)	(0:12.44)	(0:12.45)	(0:11.84)	(0:11.35)	(0:11.60)		
3	8	PRICKLY POPPY	8	66.3	0:11.30	1:41.91 [3]	1:23.37 [5]	1:12.07 [4]	0:59.81 [3]	0:47.36 [3]	0:34.92 [4]	0:23.41 [3]	0:34.92	-1
		Jai Williams		Overall	1400m	(0:18.54)	(0:11.30)	(0:12.26)	(0:12.45)	(0:12.44)	(0:11.51)	(0:11.44)		
4	4	WOWIT'S WILLYWONKA	4	66.5	0:11.48	1:42.88 [4]	1:24.82 [1]	1:13.34 [2]	1:00.93 [2]	0:48.44 [2]	0:36.06 [3]	0:24.32 [4]	0:36.06	+4
		Nozi Tomizawa		Overall	1400m	(0:18.06)	(0:11.48)	(0:12.41)	(0:12.49)	(0:12.38)	(0:11.74)	(0:11.86)		
5	3	TWYFORD	3	64.9	0:11.55	1:42.96 [5]	1:24.77 [3]	1:13.18 [3]	1:00.67 [4]	0:48.20 [4]	0:35.91 [5]	0:24.36 [5]	0:35.91	+7
		Andrew Spinks		Overall	600m	(0:18.19)	(0:11.59)	(0:12.51)	(0:12.47)	(0:12.29)	(0:11.55)	(0:11.77)		
6	5	RUBY'S LAD	5	64.6	0:11.32	1:43.05 [6]	1:23.93 [7]	1:12.61 [7]	1:00.07 [7]	0:47.84 [6]	0:35.84 [6]	0:23.95 [6]	0:35.84	+5
		Jake Molloy		1400m	1400m	(0:19.12)	(0:11.32)	(0:12.54)	(0:12.23)	(0:12.00)	(0:11.89)	(0:11.79)		
7	7	TIME TO TESTIFY	7	64.1	0:11.39	1:43.57 [7]	1:24.55 [6]	1:13.16 [6]	1:00.69 [6]	0:48.29 [7]	0:36.21 [7]	0:24.21 [7]	0:36.21	+7
		Michael Cahill		1400m	1400m	(0:19.02)	(0:11.39)	(0:12.47)	(0:12.40)	(0:12.08)	(0:12.00)	(0:11.92)		

Scratched: Tavistorm (#6)

Report Created: Sat 16 March 2024 13:59 GMT+10 (Note: Timing is based on position data)

[] Ranking at each section and finish

-:--- No data available at this section

NA No data available

SCN Saddle cloth number

**DNF** Did not finish

**DNT** Did not track



Page 1/9



# Ipswich QLD Professional Race 3: NGU REAL ESTATE GREATER SPRINGFIELD BENCHMARK 70 Handicap - 1666m 16 March 2024 - 13:39



#### Track Rating: Good 4, Weather: Fine, Rail Position: True

Sectio Field 1		5				200m 0:11.98 (0:11.98)			Last 600m 0:34.95	
Rank	TAE	B Horse/Jockey	Barrier	Top Speed [km/h]	Fastest Section		Margin			Distance Travelled [m]
1	1	LE HEROS	1	65.7	0:11.39	0:11.98 [1]	1:41.71		0:34.95	
		Casey Waddell		Overall	1400m	(0:11.98)				
2	2	THIS'LLBETHEONE	2	64.7	0:11.35	0:12.05 [2]	0.11L		0:35.00	+5
		Brodie Loy		600m	600m	(0:12.05)				
3	8	PRICKLY POPPY	8	66.3	0:11.30	0:11.97 [3]	0.09L		0:34.92	-1
		Jai Williams		Overall	1400m	(0:11.97)				
4	4	WOWIT'S WILLYWONKA	4	66.5	0:11.48	0:12.46 [5]	0.97L		0:36.06	+4
		Nozi Tomizawa		Overall	1400m	(0:12.46)				
5	3	TWYFORD	3	64.9	0:11.55	0:12.59 [4]	0.08L		0:35.91	+7
		Andrew Spinks		Overall	600m	(0:12.59)				
6	5	RUBY'S LAD	5	64.6	0:11.32	0:12.16 [6]	0.09L		0:35.84	+5
		Jake Molloy		1400m	1400m	(0:12.16)				
7	7	TIME TO TESTIFY	7	64.1	0:11.39	0:12.29 [7]	0.52L		0:36.21	+7
		Michael Cahill		1400m	1400m	(0:12.29)				

Scratched: Tavistorm (#6)

Report Created: Sat 16 March 2024 13:59 GMT+10 (Note: Timing is based on position data)

[] Ranking at each section and finish

-:-- No data available at this section

NA No data available

SCN Saddle cloth number

**DNF** Did not finish

**DNT** Did not track



Page 2/9

Horse/Jockey Name	Le Heros
Final Rank	1
Fastest Section Time (Section)	0:11.39 (1400m)
Top Speed [km/h] (Section)	65.7 (Overall)
Race State	Finished

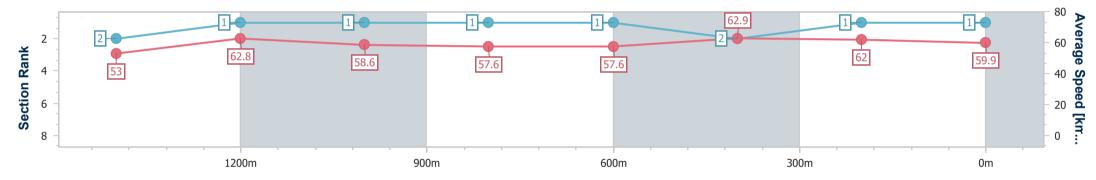


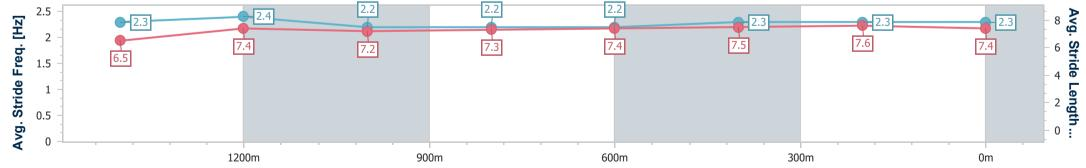
Race 3: NGU REAL ESTATE GREATER SPRINGFIELD BENCHMARK 70 Handicap - 1666m



16 March 2024 - 13:39 Track Rating: Good 4, Weather: Fine, Rail Position: True

Section	Overall	1400m	1200m	1000m	800m	600m	400m	200m	
Section Times	1:41.71 [1] (0:18.12)	1:23.59 [2] (0:11.39)	1:12.20 [1] (0:12.27)	0:59.93 [1] (0:12.49)	0:47.44 [1] (0:12.49)	0:34.95 [1] (0:11.42)	0:23.53 [2] (0:11.55)	0:11.98 [1] (0:11.98)	
Average Speed [km/h]	53.0	62.8	58.6	57.6	57.6	62.9	62.0	59.9	
Top Speed [km/h]	65.7	65.6	60.4	58.2	59.8	64.6	62.9	61.8	
Avg. Dist. to Rail [m]	2.9	0.8	0.8	0.3	0.3	0.5	0.6	0.7	
Avg. Stride Freq. [Hz]	2.3	2.4	2.2	2.2	2.2	2.3	2.3	2.3	
Avg. Stride Length [m]	6.5	7.4	7.2	7.3	7.4	7.5	7.6	7.4	





Report Created: Sat 16 March 2024 13:59 GMT+10

[] Ranking at each section and finish

-:--- No data available at this section

NA No data available



Page 3/9

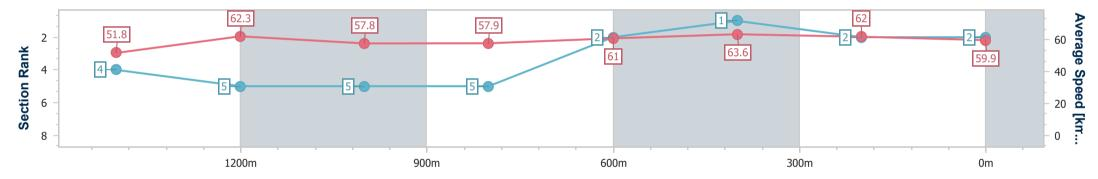
Horse/Jockey Name	This'llbetheone
Final Rank	2
Fastest Section Time (Section)	0:11.35 (600m)
Top Speed [km/h] (Section)	64.7 (600m)
Race State	Finished

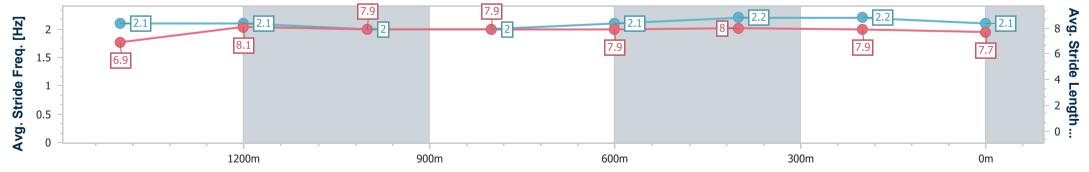
Race 3: NGU REAL ESTATE GREATER SPRINGFIELD BENCHMARK 70 Handicap - 1666m



16 March 2024 - 13:39 Track Rating: Good 4, Weather: Fine, Rail Position: True

Section	Overall	1400m	1200m	1000m	800m	600m	400m	200m	
Section Times	1:41.82 [2] (0:18.54)	1:23.28 [4] (0:11.55)	1:11.73 [5] (0:12.44)	0:59.29 [5] (0:12.45)	0:46.84 [5] (0:11.84)	0:35.00 [2] (0:11.35)	0:23.65 [1] (0:11.60)	0:12.05 [2] (0:12.05)	
Average Speed [km/h]	51.8	62.3	57.8	57.9	61.0	63.6	62.0	59.9	
Top Speed [km/h]	64.7	64.4	60.7	58.5	63.2	64.7	63.0	61.3	
Avg. Dist. to Rail [m]	5.7	0.4	0.2	0.4	1.1	0.5	0.6	2.1	
Avg. Stride Freq. [Hz]	2.1	2.1	2.0	2.0	2.1	2.2	2.2	2.1	
Avg. Stride Length [m]	6.9	8.1	7.9	7.9	7.9	8.0	7.9	7.7	





Report Created: Sat 16 March 2024 13:59 GMT+10

[] Ranking at each section and finish

-:--- No data available at this section

**NA** No data available



Page 4/9

Horse/Jockey Name	Prickly Poppy
Final Rank	3
Fastest Section Time (Section)	0:11.30 (1400m)
Top Speed [km/h] (Section)	66.3 (Overall)
Race State	Finished

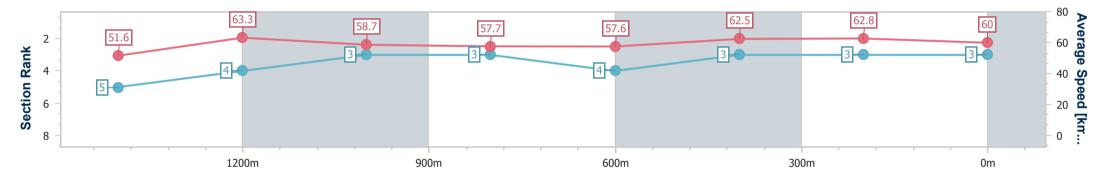


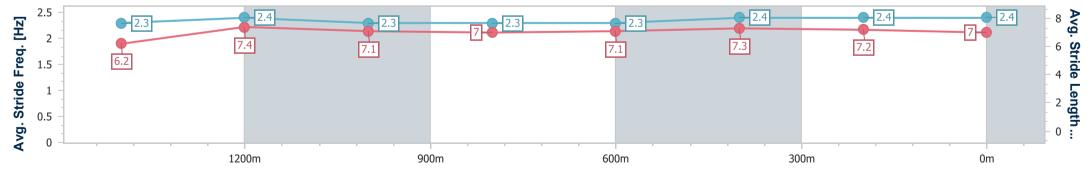
Race 3: NGU REAL ESTATE GREATER SPRINGFIELD BENCHMARK 70 Handicap - 1666m



16 March 2024 - 13:39 Track Rating: Good 4, Weather: Fine, Rail Position: True

Section	Overall	1400m	1200m	1000m	800m	600m	400m	200m	
Section Times	1:41.91 [3] (0:18.54)	1:23.37 [5] (0:11.30)	1:12.07 [4] (0:12.26)	0:59.81 [3] (0:12.45)	0:47.36 [3] (0:12.44)	0:34.92 [4] (0:11.51)	0:23.41 [3] (0:11.44)	0:11.97 [3] (0:11.97)	
Average Speed [km/h]	51.6	63.3	58.7	57.7	57.6	62.5	62.8	60.0	
Top Speed [km/h]	66.3	65.3	61.2	58.6	59.5	64.0	64.4	61.5	
Avg. Dist. to Rail [m]	5.6	1.4	1.1	0.5	0.5	0.7	0.6	0.6	
Avg. Stride Freq. [Hz]	2.3	2.4	2.3	2.3	2.3	2.4	2.4	2.4	
Avg. Stride Length [m]	6.2	7.4	7.1	7.0	7.1	7.3	7.2	7.0	





Report Created: Sat 16 March 2024 13:59 GMT+10

[] Ranking at each section and finish

-:--- No data available at this section

**NA** No data available



Page 5/9

	Horse/Jockey Name	Wowit's Willywonka
	Final Rank	4
	Fastest Section Time (Section)	0:11.48 (1400m)
	Top Speed [km/h] (Section)	66.5 (Overall)
	Race State	Finished



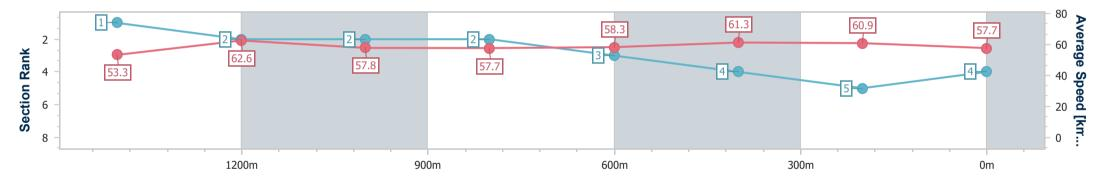
Race 3: NGU REAL ESTATE GREATER SPRINGFIELD BENCHMARK 70 Handicap - 1666m

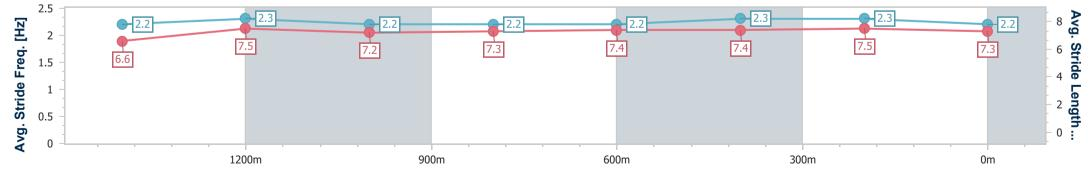


16 March 2024 - 13:39 Track Rating: Good 4, Weather: Fine, Rail Position: True

Section	Overall	1400m	1200m	1000m	800m	600m	400m	200m			
Section Times	1:42.88 [4] (0:18.06)	1:24.82 [1] (0:11.48)	1:13.34 [2] (0:12.41)	1:00.93 [2] (0:12.49)	0:48.44 [2] (0:12.38)	0:36.06 [3] (0:11.74)	0:24.32 [4] (0:11.86)	0:12.46 [5] (0:12.46)			
Average Speed [km/h]	53.3	62.6	57.8	57.7	58.3	61.3	60.9	57.7			
Top Speed [km/h]	66.5	65.5	60.1	58.4	60.9	62.8	62.8	59.1			
Avg. Dist. to Rail [m]	5.6	0.6	0.4	0.2	0.3	0.6	0.8	2.7			
Avg. Stride Freq. [Hz]	2.2	2.3	2.2	2.2	2.2	2.3	2.3	2.2			
Avg. Stride Length [m]	6.6	7.5	7.2	7.3	7.4	7.4	7.5	7.3			

RACING





Report Created: Sat 16 March 2024 13:59 GMT+10

[] Ranking at each section and finish

-:--- No data available at this section

NA No data available



Page 6/9

Horse/Jockey
Final Rank
Fastest Section
Top Speed [kr
Race State

orse/Jockey Name	Twyford
nal Rank	5
stest Section Time (Section)	0:11.55 (600m)
op Speed [km/h] (Section)	64.9 (Overall)
ace State	Finished

**Race 3: NGU REAL ESTATE GREATER SPRINGFIELD** BENCHMARK 70 Handicap - 1666m

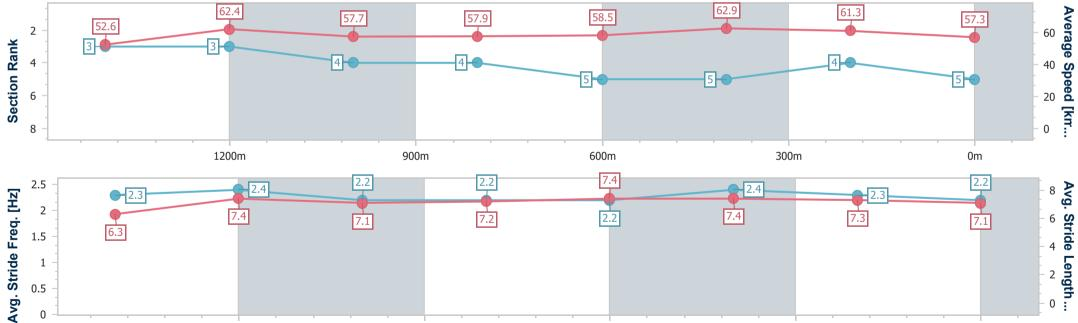


Page 7/9

data processed by

16 March 2024 - 13:39 Track Rating: Good 4, Weather: Fine, Rail Position: True

Section	Overall	1400m	1200m	1000m	800m	600m	400m	200m			
Section Times	1:42.96 [5] (0:18.19)	1:24.77 [3] (0:11.59)	1:13.18 [3] (0:12.51)	1:00.67 [4] (0:12.47)	0:48.20 [4] (0:12.29)	0:35.91 [5] (0:11.55)	0:24.36 [5] (0:11.77)	0:12.59 [4] (0:12.59)			
Average Speed [km/h]	52.6	62.4	57.7	57.9	58.5	62.9	61.3	57.3			
Top Speed [km/h]	64.9	64.2	60.6	58.4	60.7	63.8	63.0	59.6			
Avg. Dist. to Rail [m]	4.4	1.0	0.7	0.6	0.5	1.4	1.7	4.2			
Avg. Stride Freq. [Hz]	2.3	2.4	2.2	2.2	2.2	2.4	2.3	2.2			
Avg. Stride Length [m]	6.3	7.4	7.1	7.2	7.4	7.4	7.3	7.1			



0.5 0 1200m 900m 600m 300m 0m

Report Created: Sat 16 March 2024 13:59 GMT+10

Ranking at each section and finish []

No data available at this section -0----

No data available NA

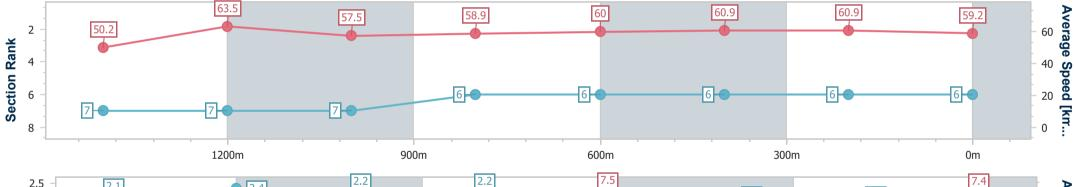
Horse/Jockey Name	Ruby's Lad
Final Rank	6
Fastest Section Time (Section)	0:11.32 (1400m)
Top Speed [km/h] (Section)	64.6 (1400m)
Race State	Finished

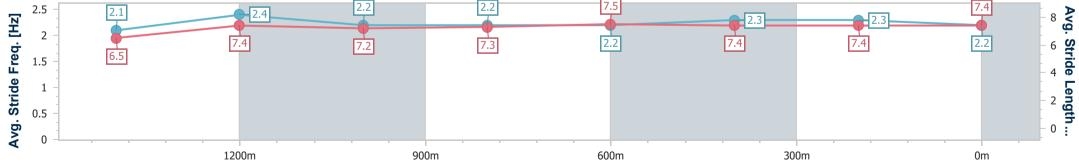
Race 3: NGU REAL ESTATE GREATER SPRINGFIELD BENCHMARK 70 Handicap - 1666m



16 March 2024 - 13:39 Track Rating: Good 4, Weather: Fine, Rail Position: True

Section	Overall	1400m	1200m	1000m	800m	600m	400m	200m			
Section Times	1:43.05 [6] (0:19.12)	1:23.93 [7] (0:11.32)	1:12.61 [7] (0:12.54)	1:00.07 [7] (0:12.23)	0:47.84 [6] (0:12.00)	0:35.84 [6] (0:11.89)	0:23.95 [6] (0:11.79)	0:12.16 [6] (0:12.16)			
Average Speed [km/h]	50.2	63.5	57.5	58.9	60.0	60.9	60.9	59.2			
Top Speed [km/h]	63.7	64.6	61.8	60.0	61.9	61.8	61.4	61.0			
Avg. Dist. to Rail [m]	5.6	0.2	0.4	0.3	0.8	1.4	1.6	5.9			
Avg. Stride Freq. [Hz]	2.1	2.4	2.2	2.2	2.2	2.3	2.3	2.2			
Avg. Stride Length [m]	6.5	7.4	7.2	7.3	7.5	7.4	7.4	7.4			





Report Created: Sat 16 March 2024 13:59 GMT+10

[] Ranking at each section and finish

-:--- No data available at this section

NA No data available



Page 8/9

Н
F
F
Т
R

lorse/Jockey Name	Time To Testify
inal Rank	7
astest Section Time (Section)	0:11.39 (1400m)
op Speed [km/h] (Section)	64.1 (1400m)
Race State	Finished

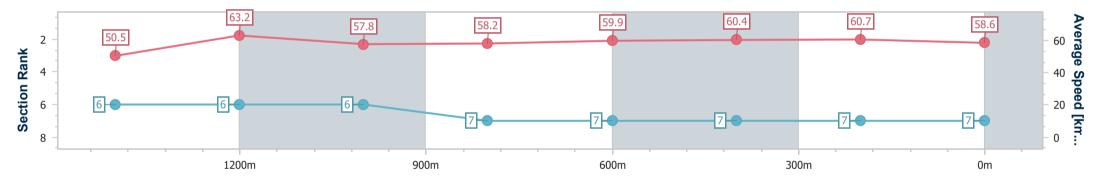


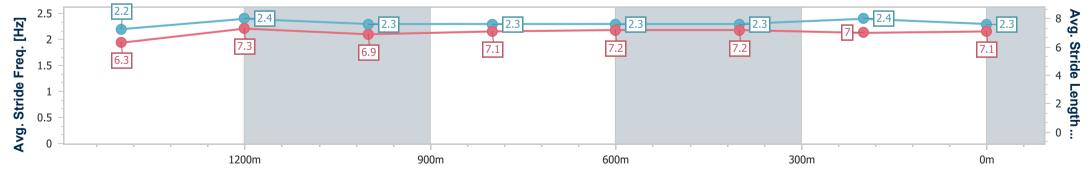
Race 3: NGU REAL ESTATE GREATER SPRINGFIELD BENCHMARK 70 Handicap - 1666m



16 March 2024 - 13:39 Track Rating: Good 4, Weather: Fine, Rail Position: True

Section	Overall	1400m	1200m	1000m	800m	600m	400m	200m			
Section Times	1:43.57 [7] (0:19.02)	1:24.55 [6] (0:11.39)	1:13.16 [6] (0:12.47)	1:00.69 [6] (0:12.40)	0:48.29 [7] (0:12.08)	0:36.21 [7] (0:12.00)	0:24.21 [7] (0:11.92)	0:12.29 [7] (0:12.29)			
Average Speed [km/h]	50.5	63.2	57.8	58.2	59.9	60.4	60.7	58.6			
Top Speed [km/h]	62.5	64.1	62.3	59.2	61.2	61.5	61.1	60.8			
Avg. Dist. to Rail [m]	4.7	0.3	0.8	0.7	0.8	2.2	1.9	4.0			
Avg. Stride Freq. [Hz]	2.2	2.4	2.3	2.3	2.3	2.3	2.4	2.3			
Avg. Stride Length [m]	6.3	7.3	6.9	7.1	7.2	7.2	7.0	7.1			





Report Created: Sat 16 March 2024 13:59 GMT+10

[] Ranking at each section and finish

-:--- No data available at this section

NA No data available



Page 9/9



## Race 4: HILLS FENCING Maiden Plate - 800m

16 March 2024 - 14:16



#### Track Rating: Good 4, Weather: Fine, Rail Position: True

Secti Field		s				Overall 0:45.79 (0:13.30)	600m 0:32.49 (0:10.55)	400m 0:21.94 (0:10.78)	200m 0:11.16 (0:11.16)		Last 600m 0:32.49	
Rank	TA	B Horse/Jockey	Barrier	Top Speed [km/h]	Fastest Section					Margin		Distance Travelled [m]
1	7	DAWYN'S CHOICE	7	70.7	0:10.55	0:45.79 [1]	0:32.49 [1]	0:21.94 [1]	0:11.16 [1]	0:45.79	0:32.49	
		Cody Collis		600m	600m	(0:13.30)	(0:10.55)	(0:10.78)	(0:11.16)			
2	1	FLYING MILO	1	70.8	0:10.40	0:46.02 [2]	0:32.37 [3]	0:21.97 [2]	0:11.01 [2]	0.23L	0:32.37	+1
		Michael Cahill		600m	600m	(0:13.65)	(0:10.40)	(0:10.96)	(0:11.01)			
3	4	OFFICE POLITICS	4	71.2	0:10.46	0:46.60 [3]	0:32.77 [5]	0:22.31 [4]	0:11.38 [4]	0.58L	0:32.77	+1
		Micheal Hellyer		Overall	600m	(0:13.83)	(0:10.46)	(0:10.93)	(0:11.38)			
4	14	QUINSTEP GIRL	14	70.2	0:10.59	0:46.61 [4]	0:33.02 [2]	0:22.43 [3]	0:11.48 [3]	0.01L	0:33.02	+2
		Jai Williams		Overall	600m	(0:13.59)	(0:10.59)	(0:10.95)	(0:11.48)			
5	13	MAPLE MAGIC	13	69.7	0:10.60	0:46.69 [5]	0:32.87 [4]	0:22.27 [5]	0:11.33 [5]	0.08L	0:32.87	+0
		Dale Smith		600m	600m	(0:13.82)	(0:10.60)	(0:10.94)	(0:11.33)			
6	8	ICEY	8	68.2	0:10.61	0:46.72 [6]	0:32.39 [10]	0:21.78 [10]	0:11.02 [9]	0.03L	0:32.39	+1
		Madeleine Wishart		600m	600m	(0:14.33)	(0:10.61)	(0:10.76)	(0:11.02)			
7	6	VIKING VALOUR	6	69.9	0:10.54	0:46.79 [7]	0:32.74 [6]	0:22.20 [8]	0:11.22 [7]	0.07L	0:32.74	+2
		Shania Willis		600m	600m	(0:14.05)	(0:10.54)	(0:10.98)	(0:11.22)			
8	2	FREE FLUID	2	69.9	0:10.40	0:47.00 [8]	0:32.92 [8]	0:22.52 [6]	0:11.62 [6]	0.21L	0:32.92	-6
		Georgina Cartwright		Overall	600m	(0:14.08)	(0:10.40)	(0:10.90)	(0:11.62)			
9	9	STARSPANGLE PLANET	9	70.2	0:10.42	0:47.22 [9]	0:33.15 [7]	0:22.73 [7]	0:11.64 [8]	0.22L	0:33.15	-1
		Luke Miller		600m	600m	(0:14.07)	(0:10.42)	(0:11.09)	(0:11.64)			
10	11	GLORIOUS PAT	11	68.0	0:10.76	0:47.85 [10]	0:33.77 [9]	0:23.01 [9]	0:11.79 [10]	0.63L	0:33.77	+3
		Noriyuki Masuda		Overall	600m	(0:14.08)	(0:10.76)	(0:11.22)	(0:11.79)			

Scratched: Diamendo (#10), Qickwit (#5), Jackiedowntheline (#12), Maltali (#3)

Report Created: Sat 16 March 2024 15:00 GMT+10 (Note: Timing is based on position data)

- [] Ranking at each section and finish
- -:--.- No data available at this section

NA No data available

SCN Saddle cloth number DNF Did not finish

NE DIUTIOUTIN

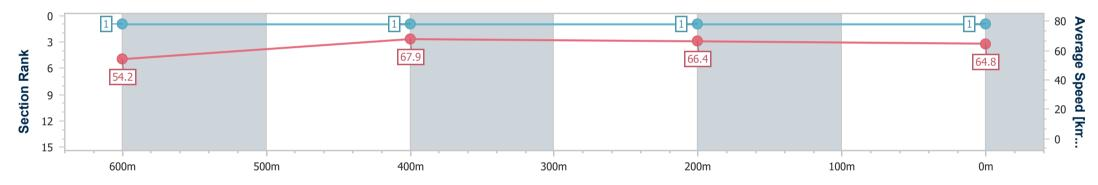
**DNT** Did not track

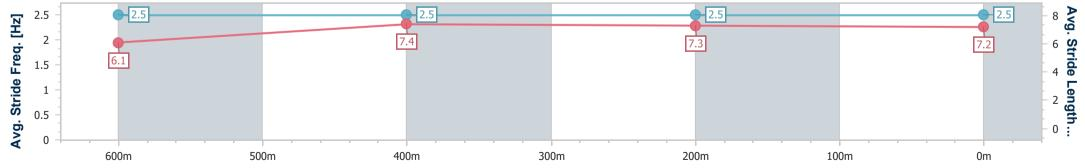


Page 1/11

Horse/Jockey Name	Dawyn's Choice								
Final Rank	1	0	Ipswich QLD Professional						
Fastest Section Time (Section)	0:10.55 (600m)	DACING	Race 4: HILLS FENCING Maiden Plate - 800m	Ipswichturfclub					
Top Speed [km/h] (Section)	70.7 (600m)		16 March 2024 - 14:16	ipswichtunciub					
Race State	Finished	Track Rating: Good 4, Weather: Fine, Rail Position: True							

Section	Overall	600m	400m	200m				
Section Times	0:45.79 [1] (0:13.30)	0:32.49 [1] (0:10.55)	0:21.94 [1] (0:10.78)	0:11.16 [1] (0:11.16)				
Average Speed [km/h]	54.2	67.9	66.4	64.8				
Top Speed [km/h]	70.4	70.7	68.2	66.0				
Avg. Dist. to Rail [m]	7.5	1.3	1.1	0.9				
Avg. Stride Freq. [Hz]	2.5	2.5	2.5	2.5				
Avg. Stride Length [m]	6.1	7.4	7.3	7.2				





[] Ranking at each section and finish

-:--.- No data available at this section

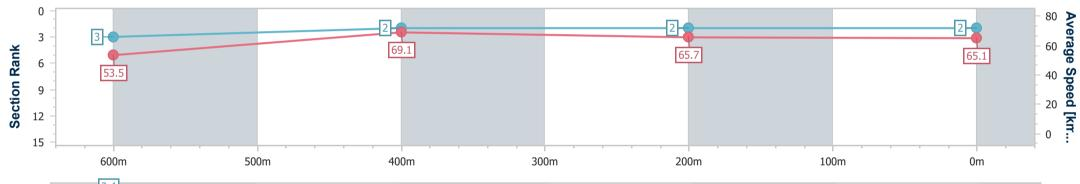
**NA** No data available

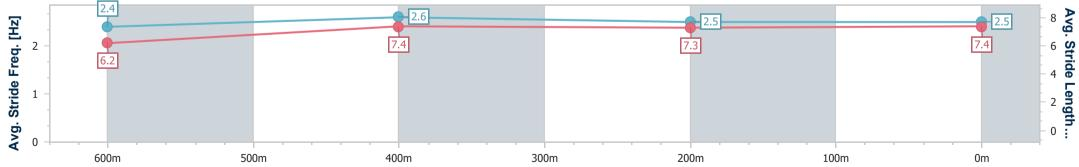


Page 2/11

Horse/Jockey Name	Flying Milo			
Final Rank	2	0	Ipswich QLD Professional	
Fastest Section Time (Section)	0:10.40 (600m)	DACING	Race 4: HILLS FENCING Maiden Plate - 800m	Ipswichturfclub
Top Speed [km/h] (Section)	70.8 (600m)	QUEENSLAND	16 March 2024 - 14:16	ipswichtunciub
Race State	Finished		Track Rating: Good 4, Weather: Fine, Rail Position: True	

Section	Overall	600m	400m	200m				
Section Times	0:46.02 [2] (0:13.65)	0:32.37 [3] (0:10.40)	0:21.97 [2] (0:10.96)	0:11.01 [2] (0:11.01)				
Average Speed [km/h]	53.5	69.1	65.7	65.1				
Top Speed [km/h]	64.8	70.8	69.8	66.8				
Avg. Dist. to Rail [m]	5.1	0.9	0.9	2.1				
Avg. Stride Freq. [Hz]	2.4	2.6	2.5	2.5				
Avg. Stride Length [m]	6.2	7.4	7.3	7.4				





[] Ranking at each section and finish

-:--- No data available at this section

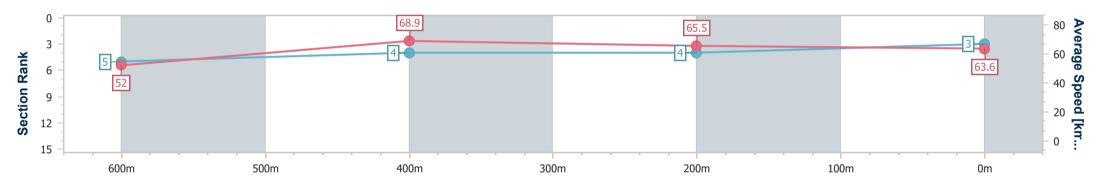
NA No data available

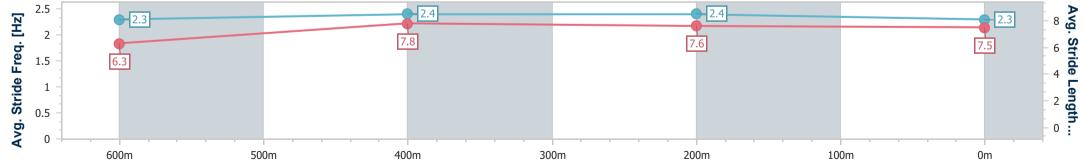


Page 3/11

Horse/Jockey Name	Office Politics			
Final Rank	3	0	Ipswich QLD Professional	
Fastest Section Time (Section)	0:10.46 (600m)	DACING	Race 4: HILLS FENCING Maiden Plate - 800m	Ipswichturfclub
Top Speed [km/h] (Section)	71.2 (Overall)	QUEENSLAND	16 March 2024 - 14:16	ipswichtenetub
Race State	Finished		Track Rating: Good 4, Weather: Fine, Rail Position: True	

Section	Overall	600m	400m	200m					
Section Times	0:46.60 [3] (0:13.83)	0:32.77 [5] (0:10.46)	0:22.31 [4] (0:10.93)	0:11.38 [4] (0:11.38)					
Average Speed [km/h]	52.0	68.9	65.5	63.6					
Top Speed [km/h]	71.2	70.8	66.9	65.0					
Avg. Dist. to Rail [m]	5.4	1.6	1.0	1.8					
Avg. Stride Freq. [Hz]	2.3	2.4	2.4	2.3					
Avg. Stride Length [m]	6.3	7.8	7.6	7.5					





Page 4/11

data processed by

### Report Created: Sat 16 March 2024 15:00 GMT+10

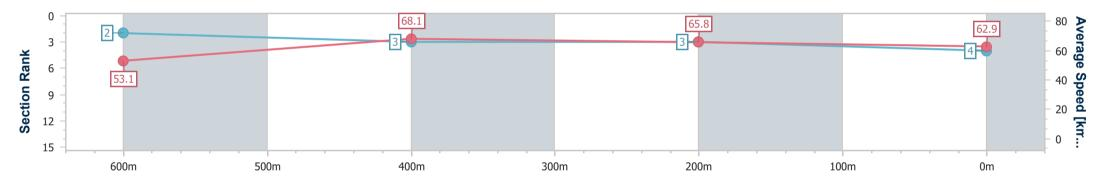
[] Ranking at each section and finish

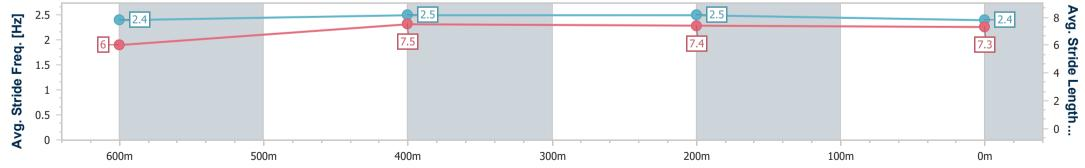
-:--.- No data available at this section

NA No data available

Horse/Jockey Name	Quinstep Girl			
Final Rank	4	0	Ipswich QLD Professional	
Fastest Section Time (Section)	0:10.59 (600m)		Race 4: HILLS FENCING Maiden Plate - 800m	Ipswichturfclub
Top Speed [km/h] (Section)	70.2 (Overall)		16 March 2024 - 14:16	ipswichlunclub
Race State	Finished		Track Rating: Good 4, Weather: Fine, Rail Position: True	

Section	Overall	600m	400m	200m					
Section Times	0:46.61 [4] (0:13.59)	0:33.02 [2] (0:10.59)	0:22.43 [3] (0:10.95)	0:11.48 [3] (0:11.48)					
Average Speed [km/h]	53.1	68.1	65.8	62.9					
Top Speed [km/h]	70.2	69.5	66.5	65.0					
Avg. Dist. to Rail [m]	8.5	1.6	1.4	3.5					
Avg. Stride Freq. [Hz]	2.4	2.5	2.5	2.4					
Avg. Stride Length [m]	6.0	7.5	7.4	7.3					





[] Ranking at each section and finish

-:--- No data available at this section

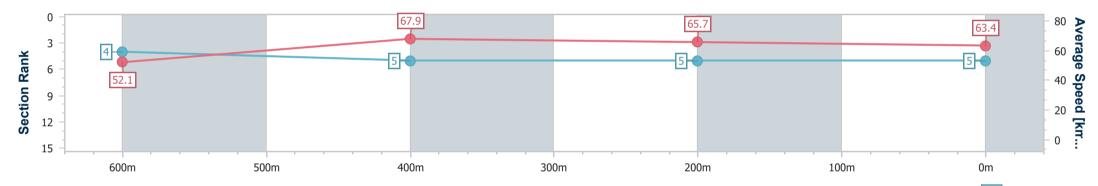
**NA** No data available

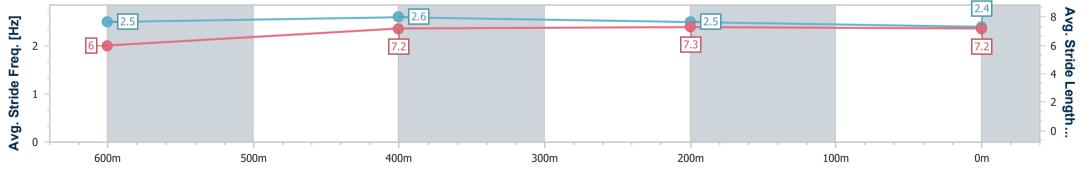


Page 5/11

Horse/Jockey Name	Maple Magic			
Final Rank	5	0	Ipswich QLD Professional	
Fastest Section Time (Section)	0:10.60 (600m)	DACING	Race 4: HILLS FENCING Maiden Plate - 800m	Ipswichturfclub
Top Speed [km/h] (Section)	69.7 (600m)		16 March 2024 - 14:16	ipswichtunciub
Race State	Finished		Track Rating: Good 4, Weather: Fine, Rail Position: True	

Section	Overall	600m	400m	200m				
Section Times	0:46.69 [5] (0:13.82)	0:32.87 [4] (0:10.60)	0:22.27 [5] (0:10.94)	0:11.33 [5] (0:11.33)				
Average Speed [km/h]	52.1	67.9	65.7	63.4				
Top Speed [km/h]	69.4	69.7	66.4	65.2				
Avg. Dist. to Rail [m]	7.2	1.3	1.4	3.9				
Avg. Stride Freq. [Hz]	2.5	2.6	2.5	2.4				
Avg. Stride Length [m]	6.0	7.2	7.3	7.2				





[] Ranking at each section and finish

-:--- No data available at this section

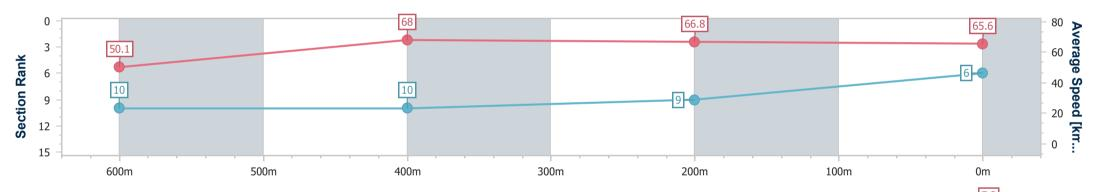
NA No data available

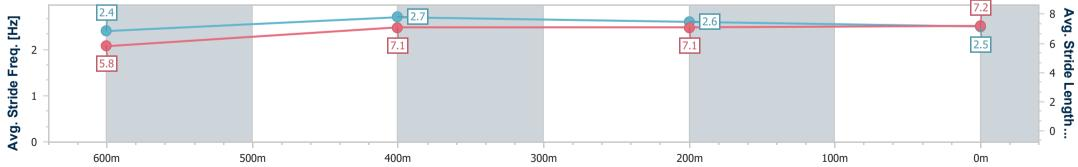


Page 6/11

Horse/Jockey Name	lcey			
Final Rank	6	0	Ipswich QLD Professional	
Fastest Section Time (Section)	0:10.61 (600m)		Race 4: HILLS FENCING Maiden Plate - 800m	In an elizabelle under the
Top Speed [km/h] (Section)	68.2 (600m)		16 March 2024 - 14:16	lpswichturfclub
Race State	Finished		Track Rating: Good 4, Weather: Fine, Rail Position: True	

Section	Overall	600m	400m	200m					
Section Times	0:46.72 [6] (0:14.33)	0:32.39 [10] (0:10.61)	0:21.78 [10] (0:10.76)	0:11.02 [9] (0:11.02)					
Average Speed [km/h]	50.1	68.0	66.8	65.6					
Top Speed [km/h]	67.1	68.2	68.1	66.4					
Avg. Dist. to Rail [m]	8.8	1.7	2.0	6.0					
Avg. Stride Freq. [Hz]	2.4	2.7	2.6	2.5					
Avg. Stride Length [m]	5.8	7.1	7.1	7.2					





[] Ranking at each section and finish

-:--- No data available at this section

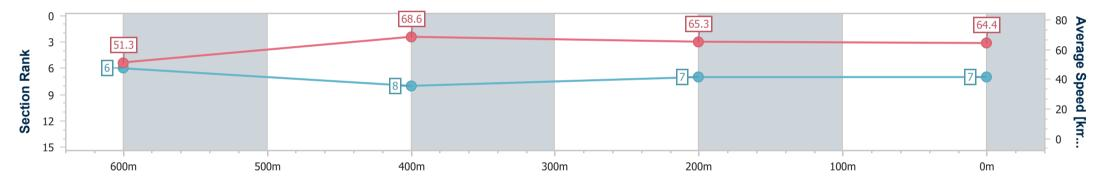
NA No data available

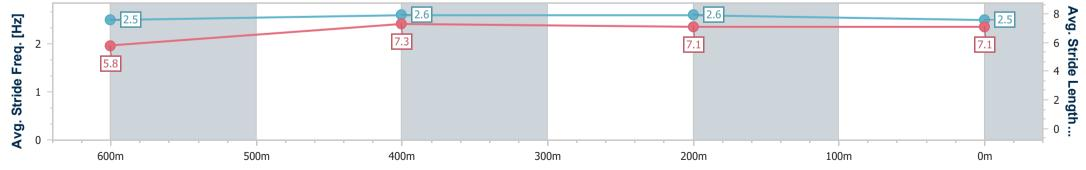


Page 7/11

Horse/Jockey Name	Viking Valour			
Final Rank	7	0	Ipswich QLD Professional	
Fastest Section Time (Section)	0:10.54 (600m)	DACING	Race 4: HILLS FENCING Maiden Plate - 800m	Ipswichturfclub
Top Speed [km/h] (Section)	69.9 (600m)		16 March 2024 - 14:16	ipswichtunclub
Race State	Finished		Track Rating: Good 4, Weather: Fine, Rail Position: True	

Section	Overall	600m	400m	200m					
Section Times	0:46.79 [7] (0:14.05)	0:32.74 [6] (0:10.54)	0:22.20 [8] (0:10.98)	0:11.22 [7] (0:11.22)					
Average Speed [km/h]	51.3	68.6	65.3	64.4					
Top Speed [km/h]	68.1	69.9	66.5	66.5					
Avg. Dist. to Rail [m]	6.0	1.4	1.2	2.8					
Avg. Stride Freq. [Hz]	2.5	2.6	2.6	2.5					
Avg. Stride Length [m]	5.8	7.3	7.1	7.1					





[] Ranking at each section and finish

-:--- No data available at this section

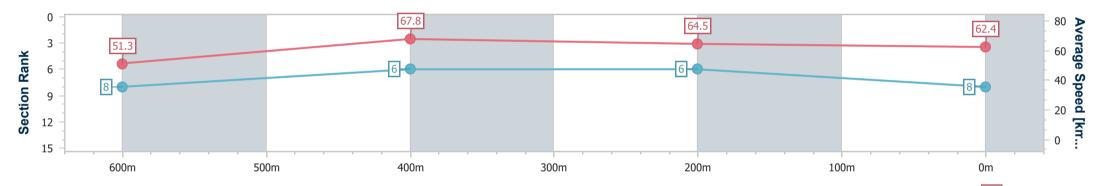
NA No data available

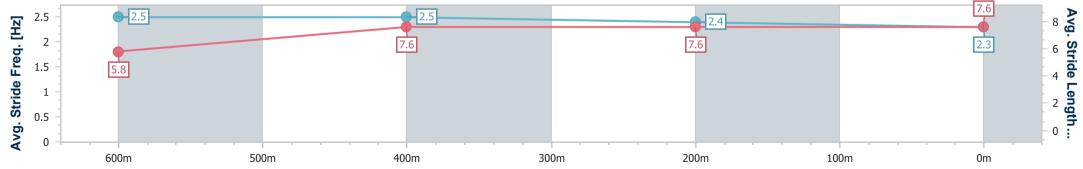


Page 8/11

Horse/Jockey Name	Free Fluid			
Final Rank	8	0	Ipswich QLD Professional	
Fastest Section Time (Section)	0:10.40 (600m)	RACING	Race 4: HILLS FENCING Maiden Plate - 800m	Ipswichturfclub
Top Speed [km/h] (Section)	69.9 (Overall)	QUEENSLAND	16 March 2024 - 14:16	ipswichlunciub
Race State	Finished		Track Rating: Good 4, Weather: Fine, Rail Position: True	

Section	Overall	600m	400m	200m					
Section Times	0:47.00 [8] (0:14.08)	0:32.92 [8] (0:10.40)	0:22.52 [6] (0:10.90)	0:11.62 [6] (0:11.62)					
Average Speed [km/h]	51.3	67.8	64.5	62.4					
Top Speed [km/h]	69.9	69.3	66.9	64.1					
Avg. Dist. to Rail [m]	1.1	3.6	5.4	1.7					
Avg. Stride Freq. [Hz]	2.5	2.5	2.4	2.3					
Avg. Stride Length [m]	5.8	7.6	7.6	7.6					





[] Ranking at each section and finish

-:--- No data available at this section

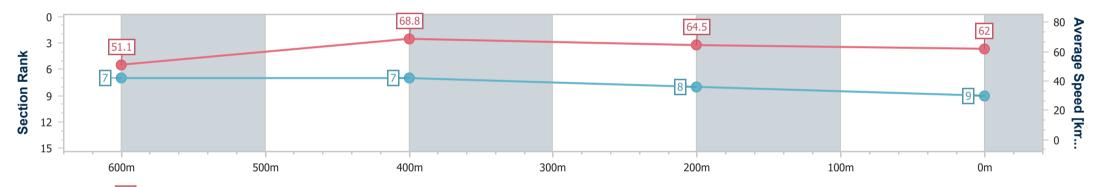
**NA** No data available

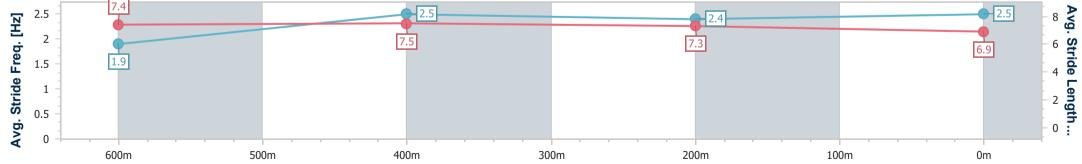


Page 9/11

Horse/Jockey Name	Starspangle Planet			
Final Rank	9	0	Ipswich QLD Professional	
Fastest Section Time (Section)	0:10.42 (600m)	RACING	Race 4: HILLS FENCING Maiden Plate - 800m	Ipswichturfclub
Top Speed [km/h] (Section)	70.2 (600m)	QUEENSLAND	16 March 2024 - 14:16	ipswichtunciub
Race State	Finished		Track Rating: Good 4, Weather: Fine, Rail Position: True	

Section	Overall	600m	400m	200m					
Section Times	0:47.22 [9] (0:14.07)	0:33.15 [7] (0:10.42)	0:22.73 [7] (0:11.09)	0:11.64 [8] (0:11.64)					
Average Speed [km/h]	51.1	68.8	64.5	62.0					
Top Speed [km/h]	69.3	70.2	67.4	64.0					
Avg. Dist. to Rail [m]	2.0	1.3	1.2	2.4					
Avg. Stride Freq. [Hz]	1.9	2.5	2.4	2.5					
Avg. Stride Length [m]	7.4	7.5	7.3	6.9					





[] Ranking at each section and finish

-:--.- No data available at this section

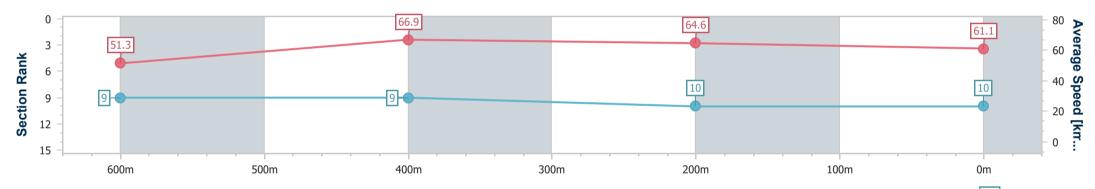
NA No data available

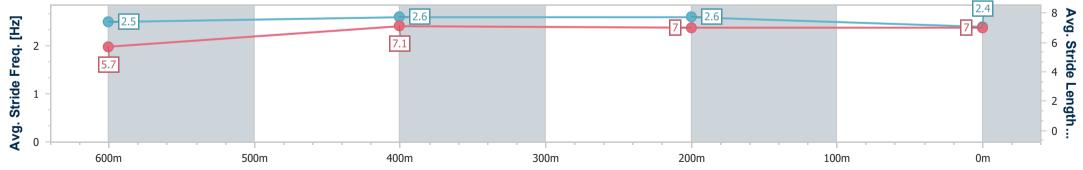


Page 10/11

Horse/Jockey Name	Glorious Pat			
Final Rank	10	0	Ipswich QLD Professional	
Fastest Section Time (Section)	0:10.76 (600m)	RACING	Race 4: HILLS FENCING Maiden Plate - 800m	Ipswichturfclub
Top Speed [km/h] (Section)	68.0 (Overall)	QUEENSLAND	16 March 2024 - 14:16	ipswichtanciub
Race State	Finished		Track Rating: Good 4, Weather: Fine, Rail Position: True	

Section	Overall	600m	400m	200m					
Section Times	0:47.85 [10] (0:14.08)	0:33.77 [9] (0:10.76)	0:23.01 [9] (0:11.22)	0:11.79 [10] (0:11.79)					
Average Speed [km/h]	51.3	66.9	64.6	61.1					
Top Speed [km/h]	68.0	68.0	66.1	63.8					
Avg. Dist. to Rail [m]	6.5	2.1	2.3	3.1					
Avg. Stride Freq. [Hz]	2.5	2.6	2.6	2.4					
Avg. Stride Length [m]	5.7	7.1	7.0	7.0					





Page 11/11

Report Created: Sat 16 March 2024 15:00 GMT+10

[] Ranking at each section and finish

-:--- No data available at this section

NA No data available



# **Ipswich QLD** Professional Race 5: COMMERCIAL HOTEL REDBANK BENCHMARK 62 Handicap -800m 16 March 2024 - 14:58



#### Track Rating: Good 4, Weather: Fine, Rail Position: True

Section Field		5				Overall 0:45.02 (0:13.24)	600m 0:31.78 (0:10.24)	400m 0:21.54 (0:10.73)	200m 0:10.81 (0:10.81)		Last 600m 0:31.78	
Rank	TAE	B Horse/Jockey	Barrier	Top Speed [km/h]	Fastest Section					Margin		Distance Travelled [m]
1	2	SHALAA'S MOMENT	2	72.1	0:10.38	0:45.02 [1]	0:31.61 [5]	0:21.23 [5]	0:10.70 [2]	0:45.02	0:31.61	
		Emily Lang		600m	600m	(0:13.41)	(0:10.38)	(0:10.53)	(0:10.70)			
2	9	CURRY LEGEND	9	71.2	0:10.24	0:45.72 [2]	0:32.48 [1]	0:22.24 [1]	0:11.51 [1]	0.7L	0:32.48	-1
		Jai Williams		600m	600m	(0:13.24)	(0:10.24)	(0:10.73)	(0:11.51)			
3	6	EMILEE'S EMPIRE	6	70.8	0:10.36	0:45.82 [3]	0:32.48 [2]	0:22.12 [4]	0:11.29 [5]	0.1L	0:32.48	-2
		Sophie Wilcock		600m	600m	(0:13.34)	(0:10.36)	(0:10.83)	(0:11.29)			
4	1	BECAUSE THE NIGHT	1	72.0	0:10.16	0:45.89 [4]	0:32.50 [4]	0:22.34 [2]	0:11.53 [3]	0.07L	0:32.50	+0
		Noel Callow		Overall	600m	(0:13.39)	(0:10.16)	(0:10.81)	(0:11.53)			
5	3	MISSION RIDGE	3	70.9	0:10.41	0:45.93 [5]	0:32.45 [6]	0:22.04 [6]	0:11.35 [6]	0.04L	0:32.45	+4
		Brodie Loy		600m	600m	(0:13.48)	(0:10.41)	(0:10.69)	(0:11.35)			
6	5	FLYING RUPERT	5	71.9	0:10.29	0:45.95 [6]	0:32.57 [3]	0:22.28 [3]	0:11.56 [4]	0.02L	0:32.57	+1
		Georgina Cartwright		600m	600m	(0:13.38)	(0:10.29)	(0:10.72)	(0:11.56)			

Scratched: Copper Sunset (#4), Invincibilus (#7), Balalaika Bird (#8)

Report Created: Sat 16 March 2024 15:28 GMT+10 (Note: Timing is based on position data)

- [] Ranking at each section and finish
- No data available at this section -0-----

No data available NA

SCN Saddle cloth number DNF Did not finish

DNT

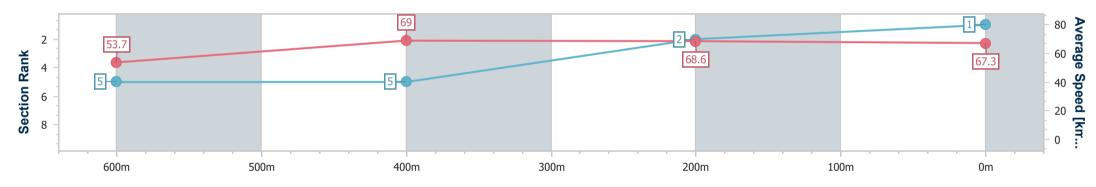
Did not track

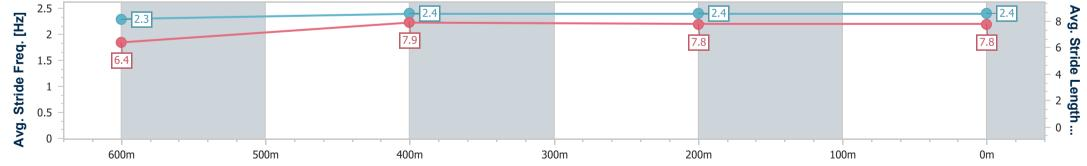


Page 1/7

Horse/Jockey Name	Shalaa's Moment			
Final Rank	1	0	Ipswich QLD Professional	
Fastest Section Time (Section)	0:10.38 (600m)	DACING	Race 5: COMMERCIAL HOTEL REDBANK BENCHMARK 62 Handicap - 800m	Ipswichturfclub
Top Speed [km/h] (Section)	72.1 (600m)		16 March 2024 - 14:58	ipswichtunclub
Race State	Finished		Track Rating: Good 4, Weather: Fine, Rail Position: True	

Section	Overall	600m	400m	200m				
Section Times	0:45.02 [1] (0:13.41)	0:31.61 [5] (0:10.38)	0:21.23 [5] (0:10.53)	0:10.70 [2] (0:10.70)				
Average Speed [km/h]	53.7	69.0	68.6	67.3				
Top Speed [km/h]	72.1	72.1	70.0	69.9				
Avg. Dist. to Rail [m]	3.7	0.9	1.6	4.5				
Avg. Stride Freq. [Hz]	2.3	2.4	2.4	2.4				
Avg. Stride Length [m]	6.4	7.9	7.8	7.8				





Page 2/7

data processed by

Report Created: Sat 16 March 2024 15:28 GMT+10

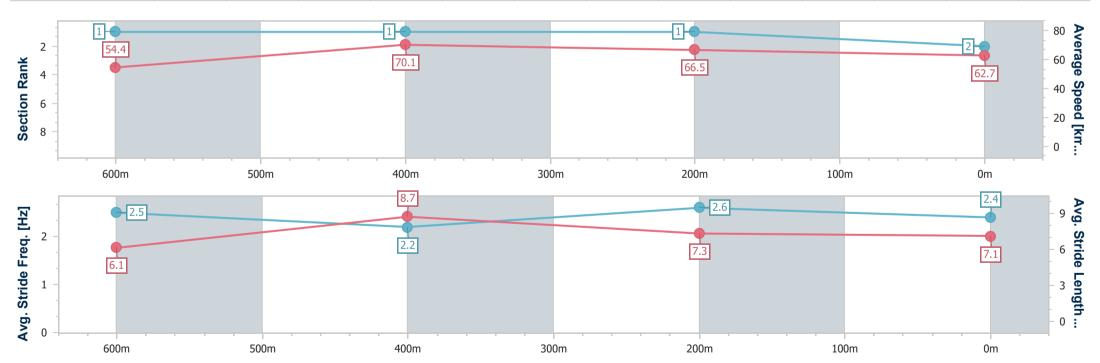
[] Ranking at each section and finish

-:--- No data available at this section

NA No data available

Horse/Jockey Name	Curry Legend			
Final Rank	2	0	Ipswich QLD Professional	
Fastest Section Time (Section)	0:10.24 (600m)	RACING	Race 5: COMMERCIAL HOTEL REDBANK BENCHMARK 62 Handicap - 800m	Ipswichturfclub
Top Speed [km/h] (Section)	71.2 (600m)	QUEENSLAND	16 March 2024 - 14:58	ipswichtunclub
Race State	Finished		Track Rating: Good 4, Weather: Fine, Rail Position: True	

Section	Overall	600m	400m	200m					
Section Times	0:45.72 [2] (0:13.24)	0:32.48 [1] (0:10.24)	0:22.24 [1] (0:10.73)	0:11.51 [1] (0:11.51)					
Average Speed [km/h]	54.4	70.1	66.5	62.7					
Top Speed [km/h]	70.6	71.2	67.9	65.2					
Avg. Dist. to Rail [m]	5.6	1.4	1.4	1.8					
Avg. Stride Freq. [Hz]	2.5	2.2	2.6	2.4					
Avg. Stride Length [m]	6.1	8.7	7.3	7.1					



[] Ranking at each section and finish

-:--.- No data available at this section

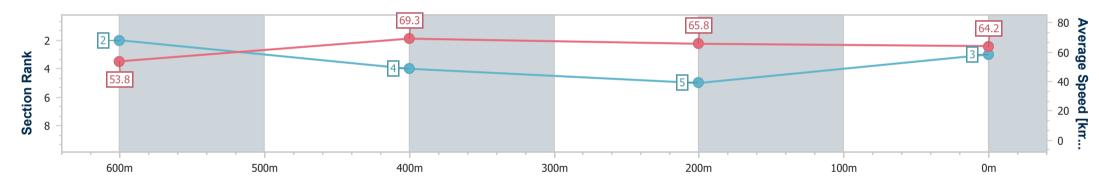
NA No data available

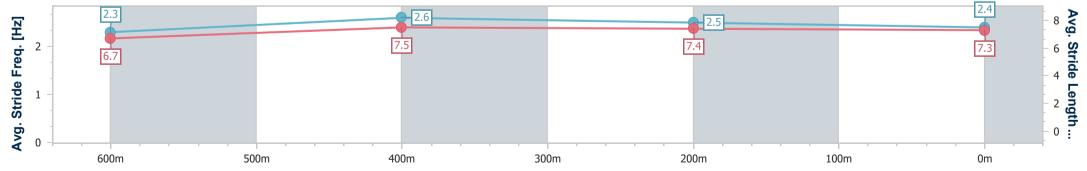


Page 3/7

Horse/Jockey Name	Emilee's Empire			
Final Rank	3	0	Ipswich QLD Professional	
Fastest Section Time (Section)	0:10.36 (600m)	RACING	Race 5: COMMERCIAL HOTEL REDBANK BENCHMARK 62 Handicap - 800m	Ipswichturfclub
Top Speed [km/h] (Section)	70.8 (600m)	QUEENSLAND	16 March 2024 - 14:58	ipswichtunciub
Race State	Finished		Track Rating: Good 4, Weather: Fine, Rail Position: True	

Section	Overall	600m	400m	200m				
Section Times	0:45.82 [3] (0:13.34)	0:32.48 [2] (0:10.36)	0:22.12 [4] (0:10.83)	0:11.29 [5] (0:11.29)				
Average Speed [km/h]	53.8	69.3	65.8	64.2				
Top Speed [km/h]	70.2	70.8	66.6	66.3				
Avg. Dist. to Rail [m]	2.9	1.5	1.4	1.3				
Avg. Stride Freq. [Hz]	2.3	2.6	2.5	2.4				
Avg. Stride Length [m]	6.7	7.5	7.4	7.3				





[] Ranking at each section and finish

-:--.- No data available at this section

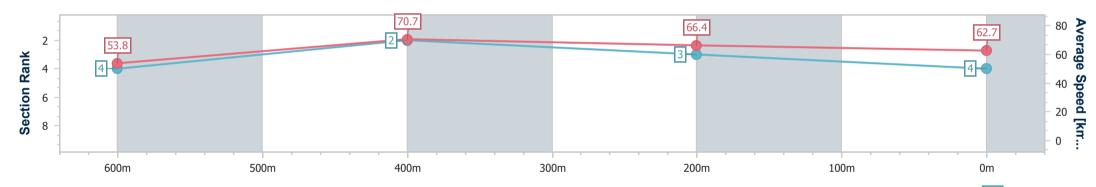
NA No data available

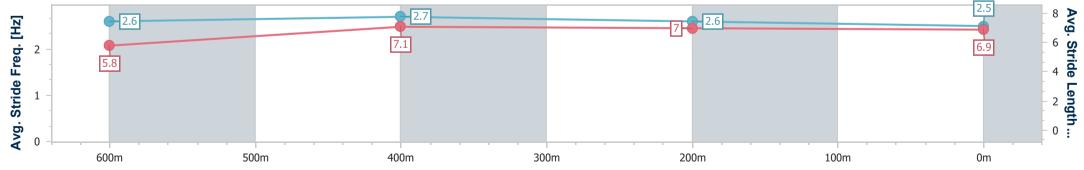


Page 4/7

Horse/Jockey Name	Because The Night			
Final Rank	4	0	Ipswich QLD Professional	
Fastest Section Time (Section)	0:10.16 (600m)	RACING	Race 5: COMMERCIAL HOTEL REDBANK BENCHMARK 62 Handicap - 800m	Ipswichturfclub
Top Speed [km/h] (Section)	72.0 (Overall)	QUEENSLAND	16 March 2024 - 14:58	ipswichtunciub
Race State	Finished		Track Rating: Good 4, Weather: Fine, Rail Position: True	
			•	

Section	Overall	600m	400m	200m				
Section Times	0:45.89 [4] (0:13.39)	0:32.50 [4] (0:10.16)	0:22.34 [2] (0:10.81)	0:11.53 [3] (0:11.53)				
Average Speed [km/h]	53.8	70.7	66.4	62.7				
Top Speed [km/h]	72.0	72.0	68.3	65.6				
Avg. Dist. to Rail [m]	5.3	1.4	0.3	0.8				
Avg. Stride Freq. [Hz]	2.6	2.7	2.6	2.5				
Avg. Stride Length [m]	5.8	7.1	7.0	6.9				





[] Ranking at each section and finish

-:--.- No data available at this section

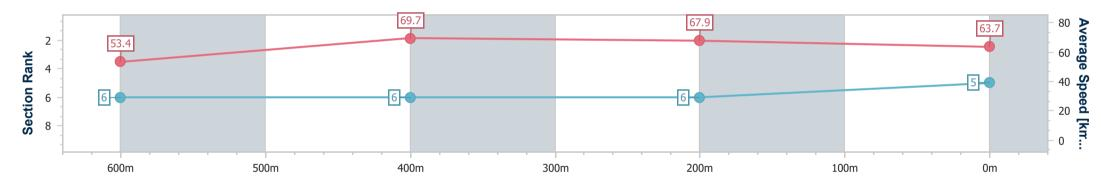
NA No data available

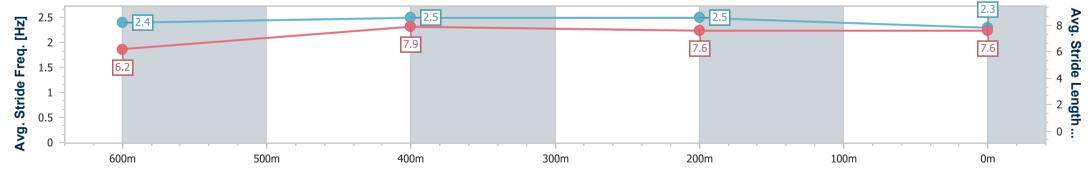


Page 5/7

Horse/Jockey Name	Mission Ridge			
Final Rank	5	0	Ipswich QLD Professional	
Fastest Section Time (Section)	0:10.41 (600m)	RACING	Race 5: COMMERCIAL HOTEL REDBANK BENCHMARK 62 Handicap - 800m	Ipswichturfclub
Top Speed [km/h] (Section)	70.9 (600m)	QUEENSLAND	16 March 2024 - 14:58	ipswichtunetub
Race State	Finished		Track Rating: Good 4, Weather: Fine, Rail Position: True	

Section	Overall	600m	400m	200m				
Section Times	0:45.93 [5] (0:13.48)	0:32.45 [6] (0:10.41)	0:22.04 [6] (0:10.69)	0:11.35 [6] (0:11.35)				
Average Speed [km/h]	53.4	69.7	67.9	63.7				
Top Speed [km/h]	70.1	70.9	69.2	65.8				
Avg. Dist. to Rail [m]	8.3	3.2	2.4	4.5				
Avg. Stride Freq. [Hz]	2.4	2.5	2.5	2.3				
Avg. Stride Length [m]	6.2	7.9	7.6	7.6				





Report Created: Sat 16 March 2024 15:28 GMT+10

[] Ranking at each section and finish

-:--.- No data available at this section

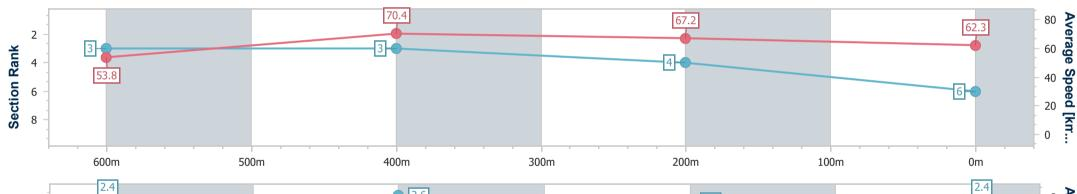
NA No data available

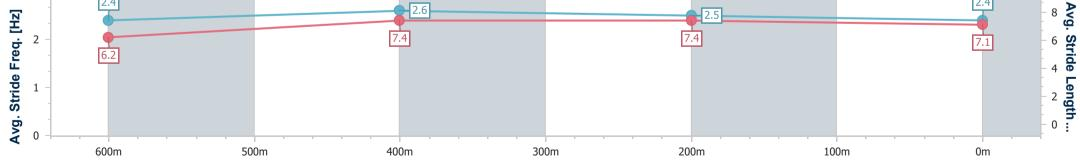


Page 6/7

Horse/Jockey Name	Flying Rupert			
Final Rank	6	0	Ipswich QLD Professional	
Fastest Section Time (Section)	0:10.29 (600m)	RACING	Race 5: COMMERCIAL HOTEL REDBANK BENCHMARK 62 Handicap - 800m	Ipswichturfclub
Top Speed [km/h] (Section)	71.9 (600m)	QUEENSLAND	16 March 2024 - 14:58	ipswichtunciub
Race State	Finished		Track Rating: Good 4, Weather: Fine, Rail Position: True	

Section	Overall	600m	400m	200m					
Section Times	0:45.95 [6] (0:13.38)	0:32.57 [3] (0:10.29)	0:22.28 [3] (0:10.72)	0:11.56 [4] (0:11.56)					
Average Speed [km/h]	53.8	70.4	67.2	62.3					
Top Speed [km/h]	71.4	71.9	68.5	65.8					
Avg. Dist. to Rail [m]	7.1	2.1	0.8	1.5					
Avg. Stride Freq. [Hz]	2.4	2.6	2.5	2.4					
Avg. Stride Length [m]	6.2	7.4	7.4	7.1					





[] Ranking at each section and finish

-:--.- No data available at this section

NA No data available



Page 7/7



# Ipswich QLD Professional Race 6: THANKS FOR YOUR MANY YEARS OF SERVICE ELAINE Class 2 Handicap - 1200m 16 March 2024 - 15:25



#### Track Rating: Good 4, Weather: Fine, Rail Position: True

Sectio Field						Overall 1:11.41 (0:14.04)	1000m 0:57.37 (0:11.13)	800m 0:46.24 (0:11.24)	600m 0:35.00 (0:11.55)	400m 0:23.45 (0:11.64)	200m 0:11.81 (0:11.81)		Last 600m 0:35.00	
Rank	TAB	Horse/Jockey	Barrier	Top Speed [km/h]	Fastest Section							Margin		Distance Travelled [m]
1	4	BEAN ROCKING	4	66.0	0:11.17	1:11.41 [1]	0:57.35 [2]	0:46.18 [2]	0:34.94 [2]	0:23.35 [2]	0:11.81 [1]	1:11.41	0:34.94	
		Cody Collis		1000m	1000m	(0:14.06)	(0:11.17)	(0:11.24)	(0:11.59)	(0:11.54)	(0:11.81)			
2	3	BASSAC LANE	3	65.4	0:11.14	1:11.47 [2]	0:57.30 [4]	0:45.90 [4]	0:34.76 [3]	0:23.25 [3]	0:11.69 [3]	0.06L	0:34.76	+3
		Noel Callow		600m	800m	(0:14.17)	(0:11.40)	(0:11.14)	(0:11.51)	(0:11.56)	(0:11.69)			
3	10	MONDAY MONDAY	10	65.8	0:11.13	1:11.69 [3]	0:57.65 [1]	0:46.52 [1]	0:35.28 [1]	0:23.73 [1]	0:12.07 [2]	0.22L	0:35.28	-3
		Jai Williams		1000m	1000m	(0:14.04)	(0:11.13)	(0:11.24)	(0:11.55)	(0:11.66)	(0:12.07)			
4	2	BANDASHA	2	67.9	0:11.21	1:11.98 [4]	0:57.53 [6]	0:46.11 [6]	0:34.90 [6]	0:23.49 [5]	0:11.96 [4]	0.29L	0:34.90	-1
		Brodie Loy		Overall	800m	(0:14.45)	(0:11.42)	(0:11.21)	(0:11.41)	(0:11.53)	(0:11.96)			
5	1	HANG FIVE	1	64.8	0:11.27	1:12.04 [5]	0:57.89 [3]	0:46.49 [3]	0:35.22 [4]	0:23.60 [4]	0:11.89 [5]	0.06L	0:35.22	+5
		Emily Lang		800m	800m	(0:14.15)	(0:11.40)	(0:11.27)	(0:11.62)	(0:11.71)	(0:11.89)			
6	11	NIGHT VISION	11	64.6	0:11.29	1:12.33 [6]	0:57.83 [7]	0:46.44 [7]	0:35.15 [7]	0:23.70 [6]	0:12.09 [6]	0.29L	0:35.15	-7
		Micheal Hellyer		800m	800m	(0:14.50)	(0:11.39)	(0:11.29)	(0:11.45)	(0:11.61)	(0:12.09)			
7	8	HOLY TROJAN	8	64.5	0:11.34	1:12.62 [7]	0:58.32 [5]	0:46.98 [5]	0:35.57 [5]	0:23.95 [7]	0:12.16 [7]	0.29L	0:35.57	+6
		Shania Willis		1000m	1000m	(0:14.30)	(0:11.34)	(0:11.41)	(0:11.62)	(0:11.79)	(0:12.16)			

Scratched: Tow The Line (#6), Vancouver Queen (#7), I Stole It (#5), Milagro (#9)

Report Created: Sat 16 March 2024 15:43 GMT+10 (Note: Timing is based on position data)

- [] Ranking at each section and finish
- -:--- No data available at this section

NA No data available

SCN Saddle cloth number DNF Did not finish

NF Did not finis

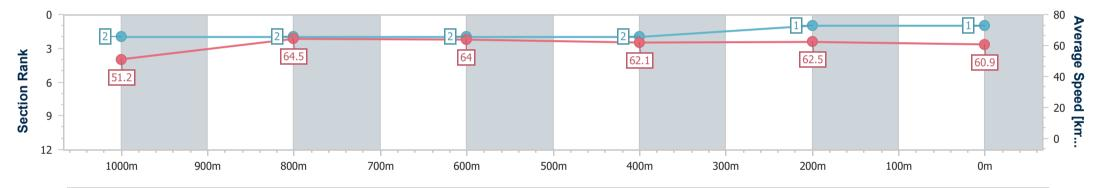
**DNT** Did not track

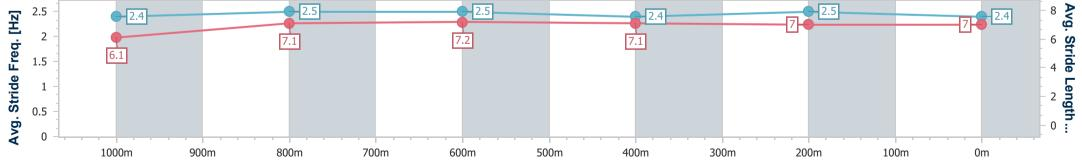


Page 1/8

Horse/Jockey Name Final Rank Fastest Section Time (Section) Top Speed [km/h] (Section) Race State	Bean Rocking 1 0:11.17 (1000m) 66.0 (1000m) Finished	CUEENSLAND	Ipswich QLD Professional Race 6: THANKS FOR YOUR MANY YEARS OF SERVICE ELAINE Class 2 Handicap - 1200m 16 March 2024 - 15:25	Ipswichturfclub
Race State	Finished		Track Rating: Good 4, Weather: Fine, Rail Position: True	
			-	

Section	Overall	1000m	800m	600m	400m	200m			
Section Times	1:11.41 [1] (0:14.06)	0:57.35 [2] (0:11.17)	0:46.18 [2] (0:11.24)	0:34.94 [2] (0:11.59)	0:23.35 [2] (0:11.54)	0:11.81 [1] (0:11.81)			
Average Speed [km/h]	51.2	64.5	64.0	62.1	62.5	60.9			
Top Speed [km/h]	66.0	66.0	65.0	63.4	62.9	62.2			
Avg. Dist. to Rail [m]	7.2	1.0	0.3	0.2	1.4	2.9			
Avg. Stride Freq. [Hz]	2.4	2.5	2.5	2.4	2.5	2.4			
Avg. Stride Length [m]	6.1	7.1	7.2	7.1	7.0	7.0			





[] Ranking at each section and finish

-:--- No data available at this section

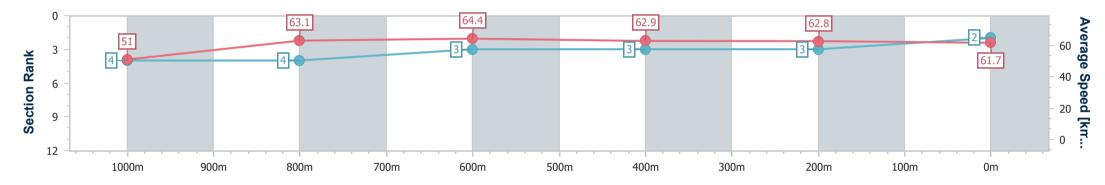
NA No data available

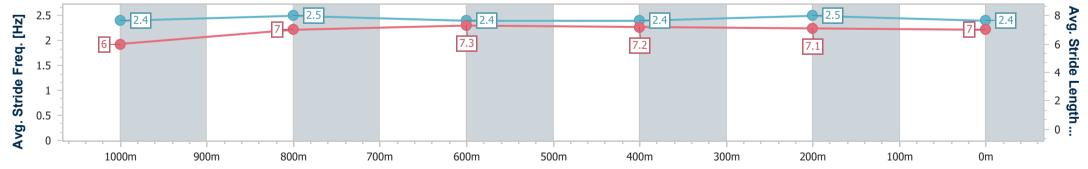


Page 2/8

Horse/Jockey Name	Bassac Lane		
Final Rank	2		Ipswich QLD Professional
Fastest Section Time (Section)	0:11.14 (800m)	RACING	Race 6: THANKS FOR YOUR MANY YEARS OF SERVICE ELAINE Class 2 Handicap - 1200m
Top Speed [km/h] (Section)	65.4 (600m)	QUEENSLAND	16 March 2024 - 15:25
Race State	Finished		Track Rating: Good 4, Weather: Fine, Rail Position: True

Section	Overall	1000m	800m	600m	400m	200m				
Section Times	1:11.47 [2] (0:14.17)	0:57.30 [4] (0:11.40)	0:45.90 [4] (0:11.14)	0:34.76 [3] (0:11.51)	0:23.25 [3] (0:11.56)	0:11.69 [3] (0:11.69)				
Average Speed [km/h]	51.0	63.1	64.4	62.9	62.8	61.7				
Top Speed [km/h]	64.1	64.3	65.3	65.4	64.2	62.7				
Avg. Dist. to Rail [m]	4.5	0.8	0.5	1.2	3.1	5.4				
Avg. Stride Freq. [Hz]	2.4	2.5	2.4	2.4	2.5	2.4				
Avg. Stride Length [m]	6.0	7.0	7.3	7.2	7.1	7.0				





[] Ranking at each section and finish

-:--- No data available at this section

**NA** No data available

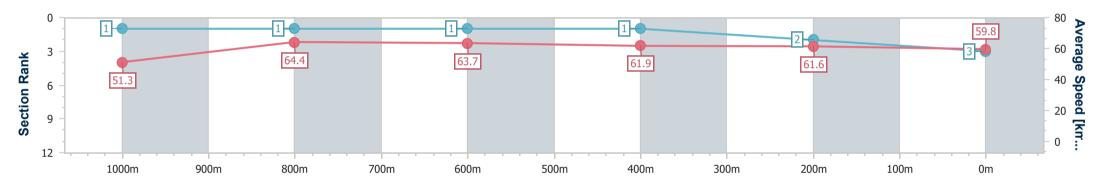


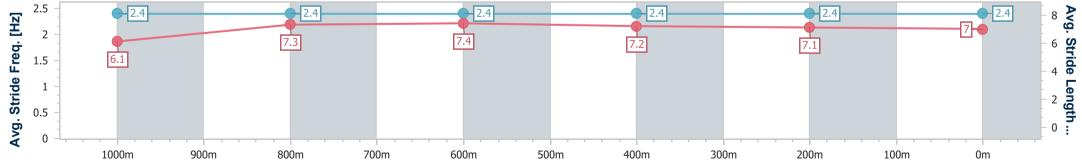
Page 3/8

**Ipswichturfclub** 

	Horse/Jockey Name Final Rank Fastest Section Time (Section) Top Speed [km/h] (Section) Race State	Monday Monday 3 0:11.13 (1000m) 65.8 (1000m) Finished	RACING	Ipswich QLD Professional Race 6: THANKS FOR YOUR MANY YEARS OF SERVICE ELAINE Class 2 Handicap - 1200m 16 March 2024 - 15:25 Track Rating: Good 4, Weather: Fine, Rail Position: True	Ipswichturfclub
--	---	---	--------	---	-----------------

Section	Overall	1000m	800m	600m	400m	200m				
Section Times	1:11.69 [3] (0:14.04)	0:57.65 [1] (0:11.13)	0:46.52 [1] (0:11.24)	0:35.28 [1] (0:11.55)	0:23.73 [1] (0:11.66)	0:12.07 [2] (0:12.07)				
Average Speed [km/h]	51.3	64.4	63.7	61.9	61.6	59.8				
Top Speed [km/h]	65.2	65.8	64.9	63.2	62.9	61.2				
Avg. Dist. to Rail [m]	2.3	1.0	1.6	1.4	0.9	1.6				
Avg. Stride Freq. [Hz]	2.4	2.4	2.4	2.4	2.4	2.4				
Avg. Stride Length [m]	6.1	7.3	7.4	7.2	7.1	7.0				





[] Ranking at each section and finish

-:--- No data available at this section

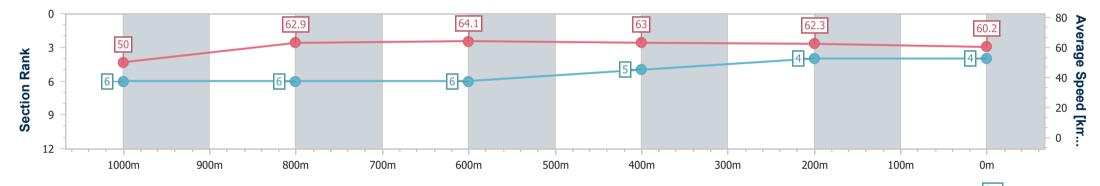
NA No data available

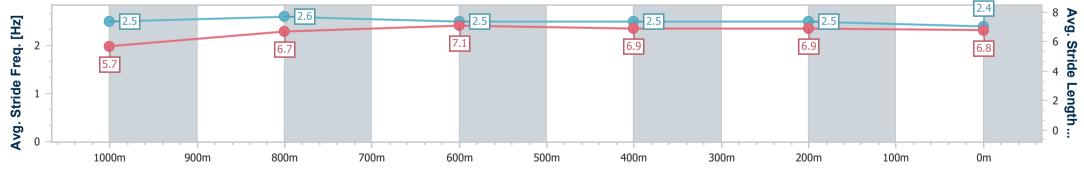


Page 4/8

Horse/Jockey Name Final Rank Fastest Section Time (Section) Top Speed [km/h] (Section)	Bandasha 4 0:11.21 (800m) 67.9 (Overall)	RACING	Ipswich QLD Professional Race 6: THANKS FOR YOUR MANY YEARS OF SERVICE ELAINE Class 2 Handicap - 1200m 16 March 2024 - 15:25	Ipswichturfclub
Race State	Finished		Track Rating: Good 4, Weather: Fine, Rail Position: True	
			······································	

Section	Overall	1000m	800m	600m	400m	200m				
Section Times	1:11.98 [4] (0:14.45)	0:57.53 [6] (0:11.42)	0:46.11 [6] (0:11.21)	0:34.90 [6] (0:11.41)	0:23.49 [5] (0:11.53)	0:11.96 [4] (0:11.96)				
Average Speed [km/h]	50.0	62.9	64.1	63.0	62.3	60.2				
Top Speed [km/h]	67.9	67.9	64.7	64.4	62.4	62.1				
Avg. Dist. to Rail [m]	4.7	0.3	0.4	0.3	0.7	0.8				
Avg. Stride Freq. [Hz]	2.5	2.6	2.5	2.5	2.5	2.4				
Avg. Stride Length [m]	5.7	6.7	7.1	6.9	6.9	6.8				





[] Ranking at each section and finish

-:--- No data available at this section

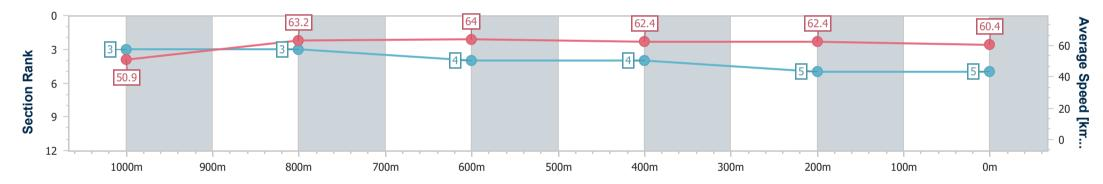
NA No data available

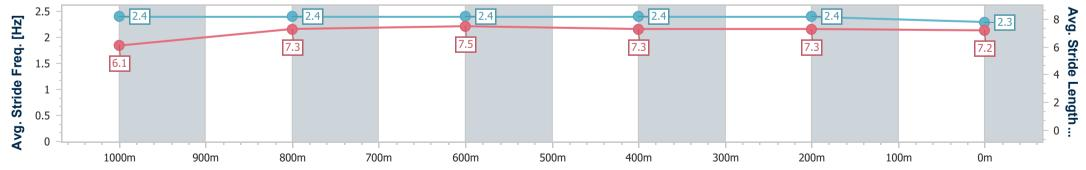


Page 5/8

Horse/Jockey Name Final Rank Fastest Section Time (Section) Top Speed [km/h] (Section) Race State	Hang Five 5 0:11.27 (800m) 64.8 (800m) Finished	RACING	Ipswich QLD Professional Race 6: THANKS FOR YOUR MANY YEARS OF SERVICE ELAINE Class 2 Handicap - 1200m 16 March 2024 - 15:25 Track Rating: Good 4, Weather: Fine, Rail Position: True	Ipswichturfclub

Section	Overall	1000m	800m	600m	400m	200m				
Section Times	1:12.04 [5] (0:14.15)	0:57.89 [3] (0:11.40)	0:46.49 [3] (0:11.27)	0:35.22 [4] (0:11.62)	0:23.60 [4] (0:11.71)	0:11.89 [5] (0:11.89)				
Average Speed [km/h]	50.9	63.2	64.0	62.4	62.4	60.4				
Top Speed [km/h]	63.4	64.8	64.8	64.8	62.9	62.5				
Avg. Dist. to Rail [m]	5.1	1.0	0.3	2.2	3.1	3.7				
Avg. Stride Freq. [Hz]	2.4	2.4	2.4	2.4	2.4	2.3				
Avg. Stride Length [m]	6.1	7.3	7.5	7.3	7.3	7.2				





[] Ranking at each section and finish

-:--.- No data available at this section

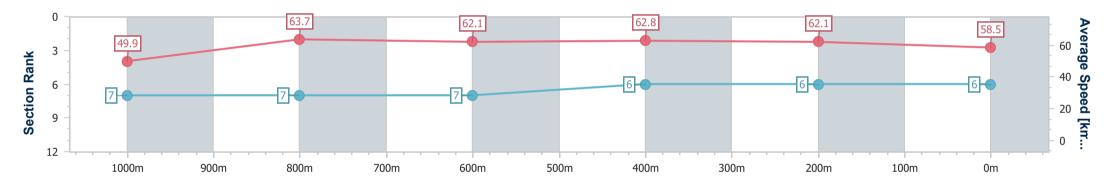
**NA** No data available

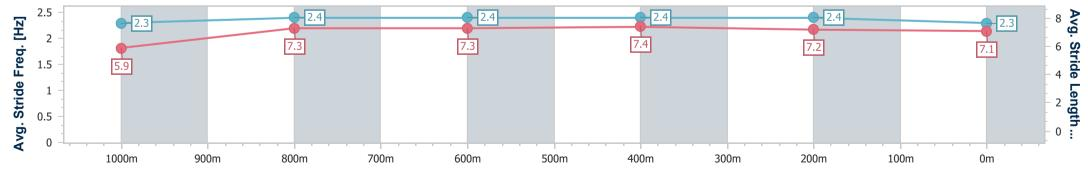


Page 6/8

	Horse/Jockey Name Final Rank Fastest Section Time (Section) Top Speed [km/h] (Section) Race State	Night Vision       6       0:11.29 (800m)       64.6 (800m)       Finished	RACING	Ipswich QLD Professional Race 6: THANKS FOR YOUR MANY YEARS OF SERVICE ELAINE Class 2 Handicap - 1200m 16 March 2024 - 15:25 Track Rating: Good 4, Weather: Fine, Rail Position: True	Ipswichturfclub
--	---	--	--------	---	-----------------

Section	Overall	1000m	800m	600m	400m	200m				
Section Times	1:12.33 [6] (0:14.50)	0:57.83 [7] (0:11.39)	0:46.44 [7] (0:11.29)	0:35.15 [7] (0:11.45)	0:23.70 [6] (0:11.61)	0:12.09 [6] (0:12.09)				
Average Speed [km/h]	49.9	63.7	62.1	62.8	62.1	58.5				
Top Speed [km/h]	60.4	64.6	64.6	64.3	63.6	62.3				
Avg. Dist. to Rail [m]	4.7	0.8	0.7	0.6	1.1	1.6				
Avg. Stride Freq. [Hz]	2.3	2.4	2.4	2.4	2.4	2.3				
Avg. Stride Length [m]	5.9	7.3	7.3	7.4	7.2	7.1				





[] Ranking at each section and finish

-:--.- No data available at this section

NA No data available



Page 7/8

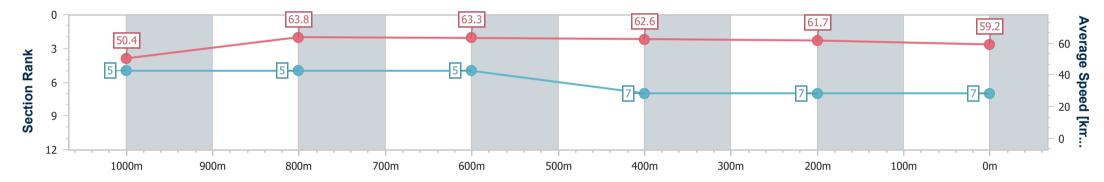
Jockey Name	Holy Trojan		
ank	7	0	
t Section Time (Section)	0:11.34 (1000m)		Race 6: THA
eed [km/h] (Section)	64.5 (1000m)	QUEENSLAND	-
tate	Finished		Track Ratin
2	Jockey Name Rank t Section Time (Section) beed [km/h] (Section) State	Rank     7       t Section Time (Section)     0:11.34 (1000m)       beed [km/h] (Section)     64.5 (1000m)	Rank 7   t Section Time (Section) 0:11.34 (1000m)   Deed [km/h] (Section) 64.5 (1000m)

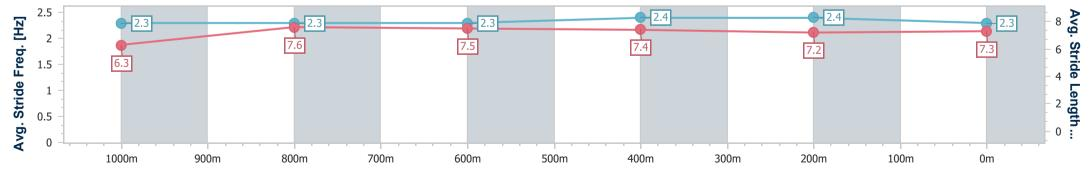
Race 6: THANKS FOR YOUR MANY YEARS OF SERVICE ELAINE Class 2 Handicap - 1200m 16 March 2024 - 15:25



Track Rating: Good 4, Weather: Fine, Rail Position: True

Section	Overall	1000m	800m	600m	400m	200m				
Section Times	1:12.62 [7] (0:14.30)	0:58.32 [5] (0:11.34)	0:46.98 [5] (0:11.41)	0:35.57 [5] (0:11.62)	0:23.95 [7] (0:11.79)	0:12.16 [7] (0:12.16)				
Average Speed [km/h]	50.4	63.8	63.3	62.6	61.7	59.2				
Top Speed [km/h]	63.7	64.5	64.1	63.8	62.3	61.3				
Avg. Dist. to Rail [m]	6.9	2.4	1.4	2.1	3.7	4.9				
Avg. Stride Freq. [Hz]	2.3	2.3	2.3	2.4	2.4	2.3				
Avg. Stride Length [m]	6.3	7.6	7.5	7.4	7.2	7.3				





Report Created: Sat 16 March 2024 15:43 GMT+10

[] Ranking at each section and finish

-:--- No data available at this section

NA No data available



Page 8/8



Race 7: BRITOZ QLD QTIS Three-Year-Old Maiden Handicap - 1100m

16 March 2024 - 16:05



#### Track Rating: Good 4, Weather: Fine, Rail Position: True

Secti Field						Overall 1:04.77 (0:08.23)	1000m 0:56.54 (0:10.73)	800m 0:45.81 (0:10.88)	600m 0:34.93 (0:11.01)	400m 0:23.92 (0:11.47)	200m 0:12.45 (0:12.45)		Last 600m 0:34.93	
Rank	TAE	Horse/Jockey	Barrier	Top Speed [km/h]	Fastest Section							Margin		Distance Travelled [m]
1	14	WAHINE GALAXY	14	66.7	0:08.69	1:04.77 [1]	0:56.08 [7]	0:45.17 [8]	0:34.14 [8]	0:22.98 [7]	0:11.55 [4]	1:04.77	0:34.14	
		Sean Cormack		1000m	Overall	(0:08.69)	(0:10.91)	(0:11.03)	(0:11.16)	(0:11.43)	(0:11.55)			
2	6	ENCRYPTED ELEGANCE	6	68.3	0:08.23	1:04.80 [2]	0:56.57 [1]	0:45.84 [1]	0:34.96 [1]	0:23.95 [1]	0:12.48 [1]	0.03L	0:34.96	+0
		Emily Lang		1000m	Overall	(0:08.23)	(0:10.73)	(0:10.88)	(0:11.01)	(0:11.47)	(0:12.48)			
3	8	MISSILE ONE	8	68.6	0:08.49	1:05.15 [3]	0:56.66 [5]	0:46.00 [3]	0:35.08 [3]	0:24.00 [2]	0:12.45 [2]	0.35L	0:35.08	+0
		Corey Bayliss		1000m	Overall	(0:08.49)	(0:10.66)	(0:10.92)	(0:11.08)	(0:11.55)	(0:12.45)			
4	13	SUPERONIC	13	67.9	0:08.53	1:05.45 [4]	0:56.92 [6]	0:46.09 [6]	0:35.11 [5]	0:23.79 [6]	0:12.16 [5]	0.3L	0:35.11	+4
		Micheal Hellyer		1000m	Overall	(0:08.53)	(0:10.83)	(0:10.98)	(0:11.32)	(0:11.63)	(0:12.16)			
5	15	CLUBHOUSE	15	68.2	0:08.45	1:05.64 [5]	0:57.19 [4]	0:46.47 [4]	0:35.49 [4]	0:24.21 [4]	0:12.51 [3]	0.19L	0:35.49	+4
		Jai Williams		1000m	Overall	(0:08.45)	(0:10.72)	(0:10.98)	(0:11.28)	(0:11.70)	(0:12.51)			
6	5	SONO PRONTO	5	67.0	0:08.40	1:05.73 [6]	0:57.33 [3]	0:46.38 [5]	0:35.21 [7]	0:23.73 [8]	0:11.98 [8]	0.09L	0:35.21	+5
		Michael Cahill		1000m	Overall	(0:08.40)	(0:10.95)	(0:11.17)	(0:11.48)	(0:11.75)	(0:11.98)			
7	16	LEMON SUPREME	16	68.9	0:08.39	1:06.30 [7]	0:57.91 [2]	0:47.26 [2]	0:36.35 [2]	0:24.97 [3]	0:12.84 [6]	0.57L	0:36.35	+1
		Cody Collis		1000m	Overall	(0:08.39)	(0:10.65)	(0:10.91)	(0:11.38)	(0:12.13)	(0:12.84)			
8	10	TORQUE OF DREAMS	10	68.6	0:08.75	1:06.84 [8]	0:58.09 [8]	0:47.37 [7]	0:36.39 [6]	0:25.20 [5]	0:13.19 [7]	0.54L	0:36.39	-2
		Matthew Palmer		1000m	Overall	(0:08.75)	(0:10.72)	(0:10.98)	(0:11.19)	(0:12.01)	(0:13.19)			
9	11	MORE THAN YOU	11	66.2	0:08.84	1:07.92 [9]	0:59.08 [9]	0:48.04 [9]	0:37.11 [9]	0:25.68 [9]	0:13.43 [9]	1.08L	0:37.11	+2
		Jason Taylor		800m	Overall	(0:08.84)	(0:11.04)	(0:10.93)	(0:11.43)	(0:12.25)	(0:13.43)			
10	2	LORD KENNY	2	65.6	0:09.56	1:08.10 [10]	0:58.54 [10]	0:47.18 [10]	0:36.03 [10]	0:24.74 [10]	0:12.53 [10]	0.18L	0:36.03	-2
		Stacey Callow		600m	Overall	(0:09.56)	(0:11.36)	(0:11.15)	(0:11.29)	(0:12.21)	(0:12.53)			

Scratched: Nic's Dream (#17), Hamiso (#1), Tetchy (#9), Northernontap (#3), Enterprise Pink (#7), Yemean (#12), Real Story (#4)

Report Created: Sat 16 March 2024 16:37 GMT+10 (Note: Timing is based on position data)

- [] Ranking at each section and finish
- -:--- No data available at this section
- NA No data available

- SCN Saddle cloth number
- **DNF** Did not finish
- DNT Did not track



Page 1/11

Horse/Jockey Name	Wahine Galaxy		
Final Rank	1	0	
Fastest Section Time (Section)	0:08.69 (Overall)		Race 7: BR
Top Speed [km/h] (Section)	66.7 (1000m)		
Race State	Finished		Track R

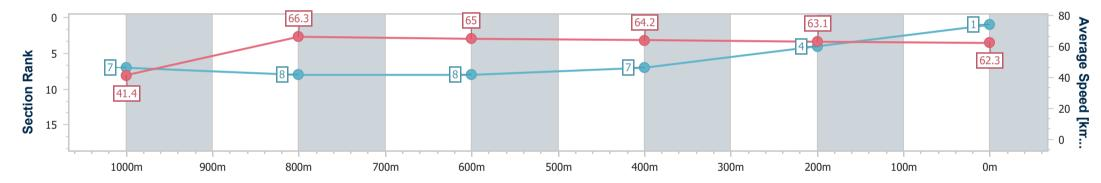


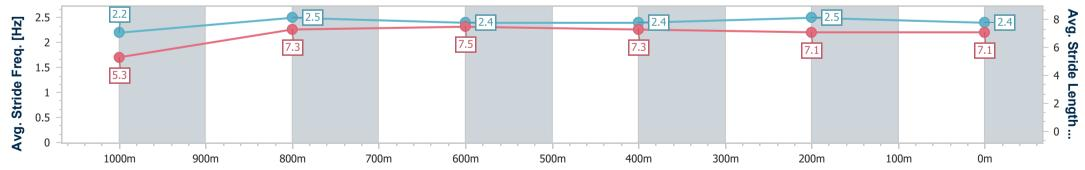
Race 7: BRITOZ QLD QTIS Three-Year-Old Maiden Handicap -1100m



16 March 2024 - 16:05 Track Rating: Good 4, Weather: Fine, Rail Position: True

Section	Overall	1000m	800m	600m	400m	200m			
Section Times	1:04.77 [1] (0:08.69)	0:56.08 [7] (0:10.91)	0:45.17 [8] (0:11.03)	0:34.14 [8] (0:11.16)	0:22.98 [7] (0:11.43)	0:11.55 [4] (0:11.55)			
Average Speed [km/h]	41.4	66.3	65.0	64.2	63.1	62.3			
Top Speed [km/h]	63.8	66.7	65.7	65.2	65.0	63.9			
Avg. Dist. to Rail [m]	4.4	1.1	0.5	0.7	1.5	4.1			
Avg. Stride Freq. [Hz]	2.2	2.5	2.4	2.4	2.5	2.4			
Avg. Stride Length [m]	5.3	7.3	7.5	7.3	7.1	7.1			





Report Created: Sat 16 March 2024 16:37 GMT+10

[] Ranking at each section and finish

-:--- No data available at this section

NA No data available



Page 2/11

Н
F
F
Т
R

Horse/Jockey Name	Encrypted Elegance
Final Rank	2
Fastest Section Time (Section)	0:08.23 (Overall)
Top Speed [km/h] (Section)	68.3 (1000m)
Race State	Finished

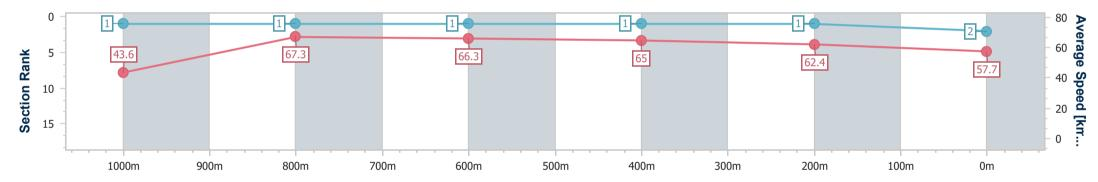


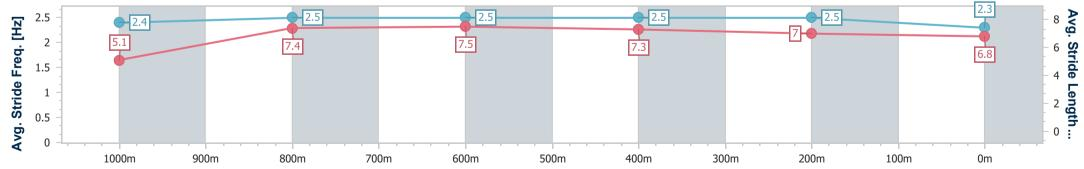
Race 7: BRITOZ QLD QTIS Three-Year-Old Maiden Handicap -1100m



16 March 2024 - 16:05 Track Rating: Good 4, Weather: Fine, Rail Position: True

Section	Overall	1000m	800m	600m	400m	200m				
Section Times	1:04.80 [2] (0:08.23)	0:56.57 [1] (0:10.73)	0:45.84 [1] (0:10.88)	0:34.96 [1] (0:11.01)	0:23.95 [1] (0:11.47)	0:12.48 [1] (0:12.48)				
Average Speed [km/h]	43.6	67.3	66.3	65.0	62.4	57.7				
Top Speed [km/h]	66.0	68.3	66.7	65.8	64.5	60.5				
Avg. Dist. to Rail [m]	12.7	2.6	0.4	0.8	1.1	0.4				
Avg. Stride Freq. [Hz]	2.4	2.5	2.5	2.5	2.5	2.3				
Avg. Stride Length [m]	5.1	7.4	7.5	7.3	7.0	6.8				





Report Created: Sat 16 March 2024 16:37 GMT+10

[] Ranking at each section and finish

-:--- No data available at this section

NA No data available



Page 3/11

A	
- 11	

Horse/Jockey Name	Missile One
Final Rank	3
Fastest Section Time (Section)	0:08.49 (Overall)
Top Speed [km/h] (Section)	68.6 (1000m)
Race State	Finished



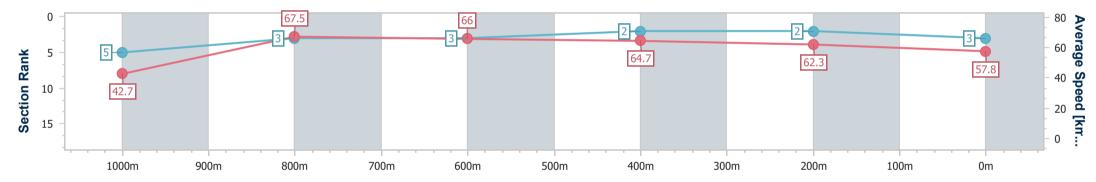
### Ipswich QLD Professional

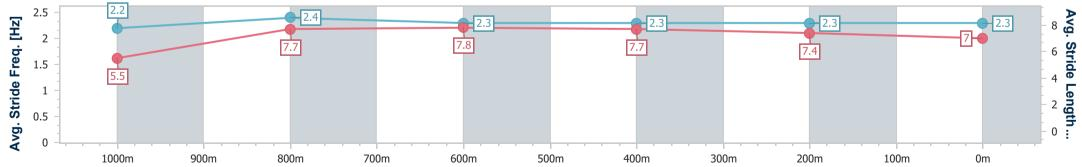
Race 7: BRITOZ QLD QTIS Three-Year-Old Maiden Handicap -1100m



16 March 2024 - 16:05 Track Rating: Good 4, Weather: Fine, Rail Position: True

Section	Overall	1000m	800m	600m	400m	200m				
Section Times	1:05.15 [3] (0:08.49)	0:56.66 [5] (0:10.66)	0:46.00 [3] (0:10.92)	0:35.08 [3] (0:11.08)	0:24.00 [2] (0:11.55)	0:12.45 [2] (0:12.45)				
Average Speed [km/h]	42.7	67.5	66.0	64.7	62.3	57.8				
Top Speed [km/h]	64.2	68.6	66.6	65.6	64.1	60.7				
Avg. Dist. to Rail [m]	7.5	1.1	0.2	0.4	0.5	1.6				
Avg. Stride Freq. [Hz]	2.2	2.4	2.3	2.3	2.3	2.3				
Avg. Stride Length [m]	5.5	7.7	7.8	7.7	7.4	7.0				





Report Created: Sat 16 March 2024 16:37 GMT+10

Ranking at each section and finish []

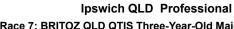
No data available at this section -0----

No data available NA



Page 4/11

Horse/Jockey Name	Superonic
Final Rank	4
Fastest Section Time (Section)	0:08.53 (Overall)
Top Speed [km/h] (Section)	67.9 (1000m)
Race State	Finished



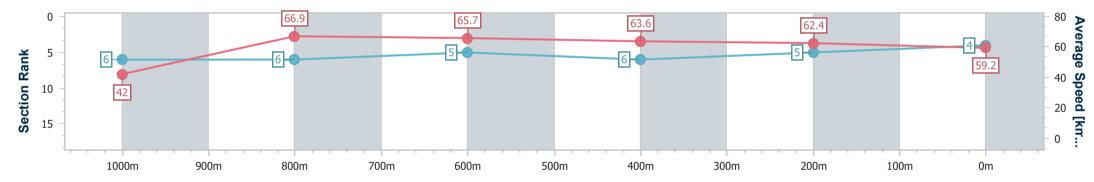
Race 7: BRITOZ QLD QTIS Three-Year-Old Maiden Handicap -1100m

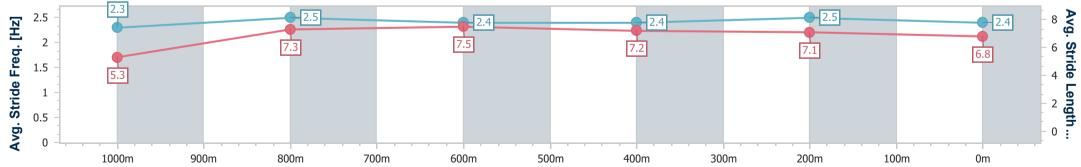


16 March 2024 - 16:05 Track Rating: Good 4, Weather: Fine, Rail Position: True

Section	Overall	1000m	800m	600m	400m	200m				
Section Times	1:05.45 [4] (0:08.53)	0:56.92 [6] (0:10.83)	0:46.09 [6] (0:10.98)	0:35.11 [5] (0:11.32)	0:23.79 [6] (0:11.63)	0:12.16 [5] (0:12.16)				
Average Speed [km/h]	42.0	66.9	65.7	63.6	62.4	59.2				
Top Speed [km/h]	63.0	67.9	66.9	64.7	63.0	61.7				
Avg. Dist. to Rail [m]	11.0	2.5	0.3	0.6	2.4	5.3				
Avg. Stride Freq. [Hz]	2.3	2.5	2.4	2.4	2.5	2.4				- 4
Avg. Stride Length [m]	5.3	7.3	7.5	7.2	7.1	6.8				

RACING





Report Created: Sat 16 March 2024 16:37 GMT+10

Ranking at each section and finish []

No data available at this section -0----

No data available NA



Page 5/11

A	
- 11	

Horse/Jockey Name	Clubhouse
Final Rank	5
Fastest Section Time (Section)	0:08.45 (Overall)
Top Speed [km/h] (Section)	68.2 (1000m)
Race State	Finished



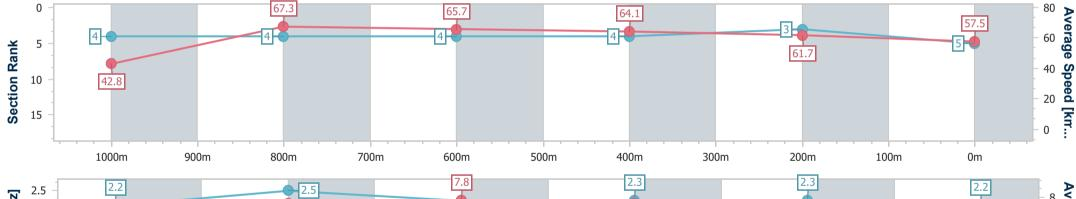
#### Ipswich QLD Professional

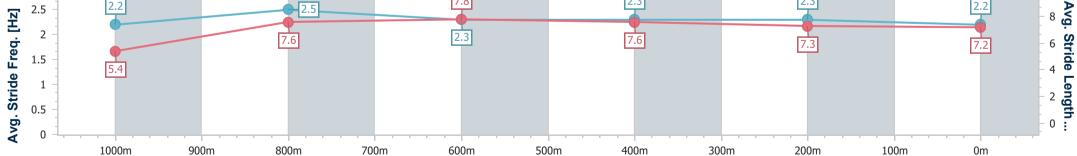
Race 7: BRITOZ QLD QTIS Three-Year-Old Maiden Handicap -1100m



16 March 2024 - 16:05 Track Rating: Good 4, Weather: Fine, Rail Position: True

Section	Overall	1000m	800m	600m	400m	200m				
Section Times	1:05.64 [5] (0:08.45)	0:57.19 [4] (0:10.72)	0:46.47 [4] (0:10.98)	0:35.49 [4] (0:11.28)	0:24.21 [4] (0:11.70)	0:12.51 [3] (0:12.51)				
Average Speed [km/h]	42.8	67.3	65.7	64.1	61.7	57.5				
Top Speed [km/h]	65.2	68.2	67.0	64.9	63.5	60.1				
Avg. Dist. to Rail [m]	9.3	2.8	0.4	0.6	0.8	2.6				
Avg. Stride Freq. [Hz]	2.2	2.5	2.3	2.3	2.3	2.2				
Avg. Stride Length [m]	5.4	7.6	7.8	7.6	7.3	7.2				





Report Created: Sat 16 March 2024 16:37 GMT+10

Ranking at each section and finish []

No data available at this section -0----

No data available NA



Page 6/11

Horse/Jockey Name	Sono Pronto
Final Rank	6
Fastest Section Time (Section)	0:08.40 (Overall)
Top Speed [km/h] (Section)	67.0 (1000m)
Race State	Finished



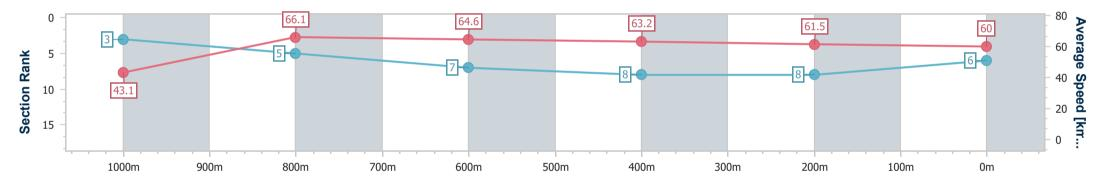
### Ipswich QLD Professional

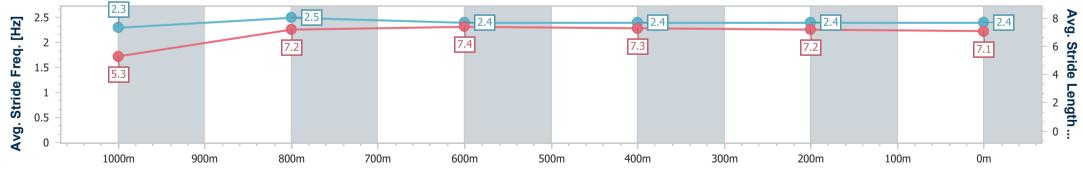
Race 7: BRITOZ QLD QTIS Three-Year-Old Maiden Handicap -1100m



16 March 2024 - 16:05 Track Rating: Good 4, Weather: Fine, Rail Position: True

Section	Overall	1000m	800m	600m	400m	200m				
Section Times	1:05.73 [6] (0:08.40)	0:57.33 [3] (0:10.95)	0:46.38 [5] (0:11.17)	0:35.21 [7] (0:11.48)	0:23.73 [8] (0:11.75)	0:11.98 [8] (0:11.98)				
Average Speed [km/h]	43.1	66.1	64.6	63.2	61.5	60.0				
Top Speed [km/h]	66.2	67.0	65.3	64.0	62.1	61.5				
Avg. Dist. to Rail [m]	9.7	3.4	1.5	1.4	1.1	4.0				
Avg. Stride Freq. [Hz]	2.3	2.5	2.4	2.4	2.4	2.4				
Avg. Stride Length [m]	5.3	7.2	7.4	7.3	7.2	7.1				





Report Created: Sat 16 March 2024 16:37 GMT+10

Ranking at each section and finish []

No data available at this section -0----

No data available NA



Page 7/11

A	
- 11	

Horse/Jockey Name	Lemon Supreme
Final Rank	7
Fastest Section Time (Section)	0:08.39 (Overall)
Top Speed [km/h] (Section)	68.9 (1000m)
Race State	Finished



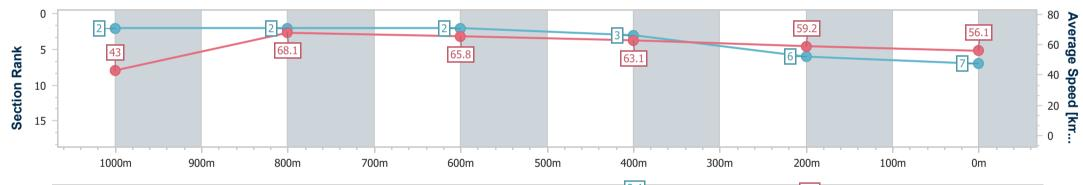
### Ipswich QLD Professional

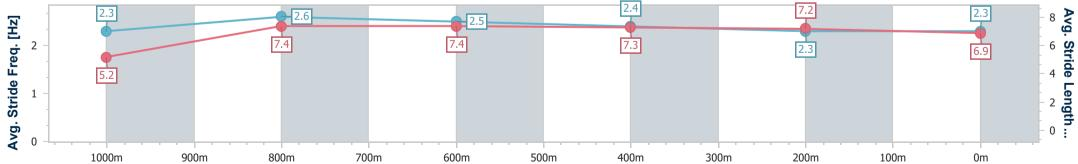
Race 7: BRITOZ QLD QTIS Three-Year-Old Maiden Handicap -1100m



16 March 2024 - 16:05 Track Rating: Good 4, Weather: Fine, Rail Position: True

Section	Overall	1000m	800m	600m	400m	200m				
Section Times	1:06.30 [7] (0:08.39)	0:57.91 [2] (0:10.65)	0:47.26 [2] (0:10.91)	0:36.35 [2] (0:11.38)	0:24.97 [3] (0:12.13)	0:12.84 [6] (0:12.84)				
Average Speed [km/h]	43.0	68.1	65.8	63.1	59.2	56.1				
Top Speed [km/h]	65.1	68.9	67.1	64.9	61.2	57.9				
Avg. Dist. to Rail [m]	14.4	4.5	0.5	0.5	0.4	1.6				
Avg. Stride Freq. [Hz]	2.3	2.6	2.5	2.4	2.3	2.3				
Avg. Stride Length [m]	5.2	7.4	7.4	7.3	7.2	6.9				





Report Created: Sat 16 March 2024 16:37 GMT+10

Ranking at each section and finish []

No data available at this section -0----

No data available NA



Page 8/11

Horse/Jockey Name	Torque Of Dreams
Final Rank	8
Fastest Section Time (Section)	0:08.75 (Overall)
Top Speed [km/h] (Section)	68.6 (1000m)
Race State	Finished

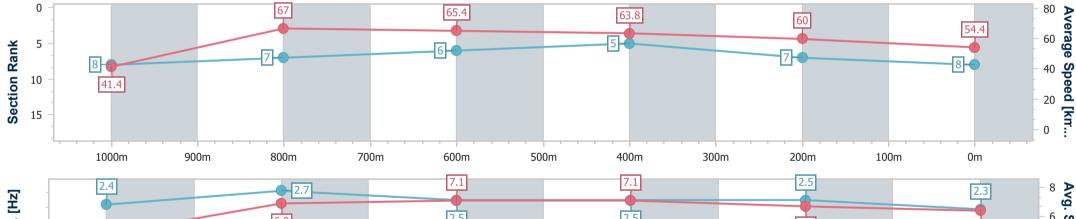


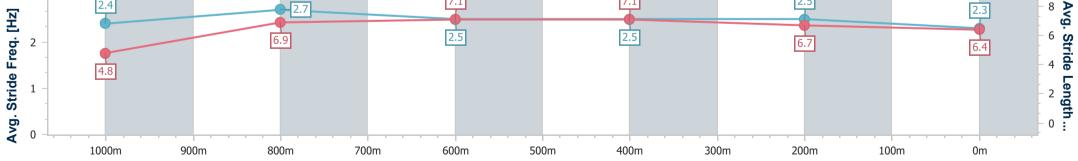
Race 7: BRITOZ QLD QTIS Three-Year-Old Maiden Handicap -1100m



16 March 2024 - 16:05 Track Rating: Good 4, Weather: Fine, Rail Position: True

Section	Overall	1000m	800m	600m	400m	200m				
Section Times	1:06.84 [8] (0:08.75)	0:58.09 [8] (0:10.72)	0:47.37 [7] (0:10.98)	0:36.39 [6] (0:11.19)	0:25.20 [5] (0:12.01)	0:13.19 [7] (0:13.19)				
Average Speed [km/h]	41.4	67.0	65.4	63.8	60.0	54.4				
Top Speed [km/h]	64.8	68.6	66.5	65.1	62.3	57.8				
Avg. Dist. to Rail [m]	3.3	0.5	1.2	1.3	0.3	1.0				
Avg. Stride Freq. [Hz]	2.4	2.7	2.5	2.5	2.5	2.3				
Avg. Stride Length [m]	4.8	6.9	7.1	7.1	6.7	6.4				





Report Created: Sat 16 March 2024 16:37 GMT+10

Ranking at each section and finish []

No data available at this section -0----

No data available NA



Page 9/11

Horse/Jockey Name	More Than You
Final Rank	9
Fastest Section Time (Section)	0:08.84 (Overall)
Top Speed [km/h] (Section)	66.2 (800m)
Race State	Finished

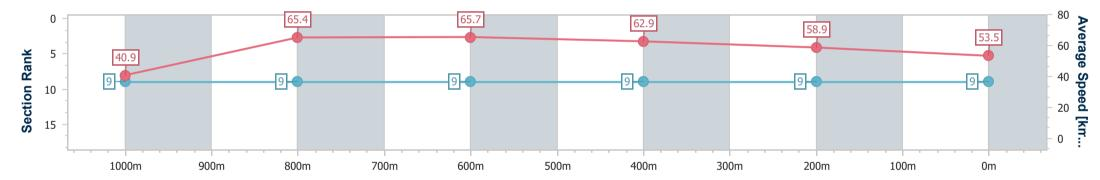


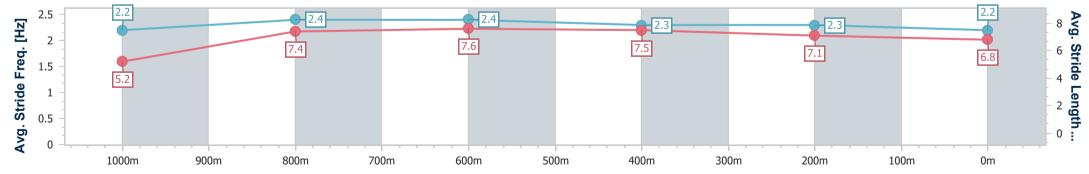
Race 7: BRITOZ QLD QTIS Three-Year-Old Maiden Handicap -1100m



16 March 2024 - 16:05 Track Rating: Good 4, Weather: Fine, Rail Position: True

Section	Overall	1000m	800m	600m	400m	200m				
Section Times	1:07.92 [9] (0:08.84)	0:59.08 [9] (0:11.04)	0:48.04 [9] (0:10.93)	0:37.11 [9] (0:11.43)	0:25.68 [9] (0:12.25)	0:13.43 [9] (0:13.43)				
Average Speed [km/h]	40.9	65.4	65.7	62.9	58.9	53.5				
Top Speed [km/h]	63.4	66.2	66.2	65.5	61.4	55.7				
Avg. Dist. to Rail [m]	9.5	2.4	0.4	0.3	0.2	0.4				
Avg. Stride Freq. [Hz]	2.2	2.4	2.4	2.3	2.3	2.2				
Avg. Stride Length [m]	5.2	7.4	7.6	7.5	7.1	6.8				





#### Report Created: Sat 16 March 2024 16:37 GMT+10

[] Ranking at each section and finish

-:--- No data available at this section

NA No data available



Page 10/11

Horse/Jockey Name	Lord Kenny
Final Rank	10
Fastest Section Time (Section)	0:09.56 (Overall)
Top Speed [km/h] (Section)	65.6 (600m)
Race State	Finished

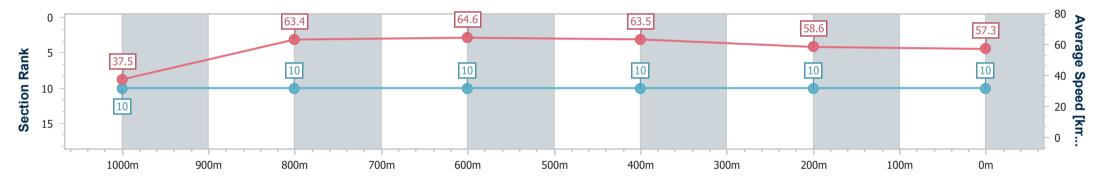


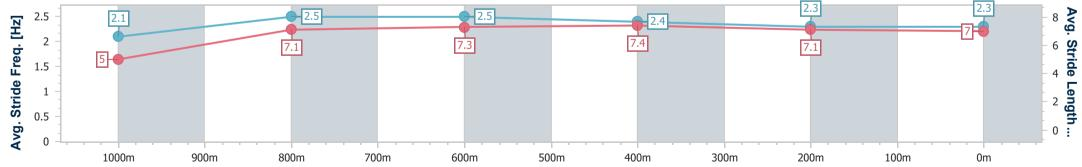
Race 7: BRITOZ QLD QTIS Three-Year-Old Maiden Handicap -1100m



16 March 2024 - 16:05 Track Rating: Good 4, Weather: Fine, Rail Position: True

Section	Overall	1000m	800m	600m	400m	200m
Section Times	1:08.10 [10] (0:09.56)	0:58.54 [10] (0:11.36)	0:47.18 [10] (0:11.15)	0:36.03 [10] (0:11.29)	0:24.74 [10] (0:12.21)	0:12.53 [10] (0:12.53)
Average Speed [km/h]	37.5	63.4	64.6	63.5	58.6	57.3
Top Speed [km/h]	60.7	64.4	65.4	65.6	60.5	58.0
Avg. Dist. to Rail [m]	4.2	0.6	0.6	0.8	1.0	1.4
Avg. Stride Freq. [Hz]	2.1	2.5	2.5	2.4	2.3	2.3
Avg. Stride Length [m]	5.0	7.1	7.3	7.4	7.1	7.0





Report Created: Sat 16 March 2024 16:37 GMT+10

[] Ranking at each section and finish

-:--.- No data available at this section

NA No data available



Page 11/11



Race 8: THE KERWICK HOTEL REDBANK Maiden Handicap - 1350m

16 March 2024 - 16:45



#### Track Rating: Good 4, Weather: Fine, Rail Position: True

Section Field		5				Overall 1:21.29 (0:11.37)	1200m 1:09.92 (0:11.53)	1000m 0:58.39 (0:11.72)	800m 0:46.67 (0:11.87)	600m 0:34.80 (0:11.53)	400m 0:23.27 (0:11.54)	Last 600m 0:34.80	
Rank	TAE	B Horse/Jockey	Barrier	Top Speed [km/h]	Fastest Section								Distance Travelled [m]
1	2	CAPITAL CEE	2	63.0	0:11.37	1:21.29 [1]	1:09.92 [1]	0:58.39 [1]	0:46.67 [1]	0:34.80 [1]	0:23.27 [1]	0:34.80	
		Cody Collis		1200m	Overall	(0:11.37)	(0:11.53)	(0:11.72)	(0:11.87)	(0:11.53)	(0:11.54)		
2	9	ACES UP	9	63.4	0:11.47	1:21.75 [2]	1:10.28 [2]	0:58.78 [2]	0:46.93 [2]	0:34.98 [2]	0:23.32 [2]	0:34.98	+4
		Noel Callow		1200m	Overall	(0:11.47)	(0:11.50)	(0:11.85)	(0:11.95)	(0:11.66)	(0:11.55)		
3	12	WHISKY TRAIN	12	64.0	0:11.48	1:22.02 [3]	1:10.51 [3]	0:58.87 [3]	0:46.87 [3]	0:34.93 [3]	0:23.38 [3]	0:34.93	+4
		Casey Waddell		600m	400m	(0:11.51)	(0:11.64)	(0:12.00)	(0:11.94)	(0:11.55)	(0:11.48)		
4	10	LORIKEET	10	63.1	0:11.56	1:22.49 [4]	1:10.74 [6]	0:59.16 [5]	0:47.27 [4]	0:35.32 [4]	0:23.76 [4]	0:35.32	-3
		Corey Bayliss		1200m	600m	(0:11.75)	(0:11.58)	(0:11.89)	(0:11.95)	(0:11.56)	(0:11.74)		
5	16	WORTHY'S GIRL	16	63.6	0:11.57	1:22.54 [5]	1:10.82 [5]	0:59.18 [6]	0:47.19 [5]	0:35.24 [5]	0:23.67 [5]	0:35.24	+3
		Micheal Hellyer		1200m	600m	(0:11.72)	(0:11.64)	(0:11.99)	(0:11.95)	(0:11.57)	(0:11.63)		
6	21	MINTO'S POWER	21	63.6	0:11.56	1:22.65 [6]	1:11.09 [4]	0:59.42 [4]	0:47.23 [6]	0:35.28 [6]	0:23.66 [6]	0:35.28	+6
		Matthew Palmer		600m	Overall	(0:11.56)	(0:11.67)	(0:12.19)	(0:11.95)	(0:11.62)	(0:11.68)		
7	14	VICTORY ROLL	14	63.3	0:11.57	1:22.83 [7]	1:10.88 [8]	0:59.11 [8]	0:47.13 [9]	0:35.19 [8]	0:23.58 [8]	0:35.19	+3
		Michael Cahill		600m	400m	(0:11.95)	(0:11.77)	(0:11.98)	(0:11.94)	(0:11.61)	(0:11.57)		
8	6	GLENRAY'S MATE	6	64.5	0:11.55	1:22.86 [8]	1:10.64 [10]	0:58.84 [10]	0:46.94 [10]	0:35.11 [10]	0:23.54 [10]	0:35.11	+8
		Brooke Ainsworth		600m	400m	(0:12.22)	(0:11.80)	(0:11.90)	(0:11.83)	(0:11.57)	(0:11.55)		
9	19	WHYTEEPEE	19	62.7	0:11.53	1:23.15 [9]	1:11.08 [9]	0:59.37 [9]	0:47.49 [7]	0:35.49 [9]	0:23.96 [7]	0:35.49	+0
		Jason Taylor		1000m	600m	(0:12.07)	(0:11.71)	(0:11.88)	(0:12.00)	(0:11.53)	(0:11.72)		
10	5	BOOSTER SHOT	5	65.1	0:11.70	1:23.26 [10]	1:11.42 [7]	0:59.59 [7]	0:47.59 [8]	0:35.70 [7]	0:24.00 [9]	0:35.70	+7
		Jai Williams		1200m	600m	(0:11.84)	(0:11.83)	(0:12.00)	(0:11.89)	(0:11.70)	(0:11.83)		

Scratched: Jungle Jet (#8), Serapus (#1), Holy Flash (#3), Nails And Pride (#11), Becamo (#4), Hostwin Erico (#7), Intrecciato (#15), Puzzle Designer (#17), Iknowicanfly (#22), Superzoom (#13), Stilettos (#20),

Report Created: Sat 16 March 2024 17:07 GMT+10 (Note: Timing is based on position data)

- [] Ranking at each section and finish
- -:--.-- No data available at this section
- NA No data available

DNF Did not finish

Saddle cloth number

SCN

**DNT** Did not track



Page 1/12



Race 8: THE KERWICK HOTEL REDBANK Maiden Handicap - 1350m

16 March 2024 - 16:45



### Track Rating: Good 4, Weather: Fine, Rail Position: True

Section Field		S				200m 0:11.73 (0:11.73)			Last 600m 0:34.80	
Rank	TAE	3 Horse/Jockey	Barrier	Top Speed [km/h]	Fastest Section		Margin			Distance Travelled [m]
1	2	CAPITAL CEE	2	63.0	0:11.37	0:11.73 [1]	1:21.29		0:34.80	
		Cody Collis		1200m	Overall	(0:11.73)				
2	9	ACES UP	9	63.4	0:11.47	0:11.77 [2]	0.46L		0:34.98	+4
		Noel Callow		1200m	Overall	(0:11.77)				
3	12	WHISKY TRAIN	12	64.0	0:11.48	0:11.90 [3]	0.27L		0:34.93	+4
		Casey Waddell		600m	400m	(0:11.90)				
4	10	LORIKEET	10	63.1	0:11.56	0:12.02 [4]	0.47L		0:35.32	-3
		Corey Bayliss		1200m	600m	(0:12.02)				
5	16	WORTHY'S GIRL	16	63.6	0:11.57	0:12.04 [5]	0.05L		0:35.24	+3
		Micheal Hellyer		1200m	600m	(0:12.04)				
6	21	MINTO'S POWER	21	63.6	0:11.56	0:11.98 [6]	0.11L		0:35.28	+6
		Matthew Palmer		600m	Overall	(0:11.98)				
7	14	VICTORY ROLL	14	63.3	0:11.57	0:12.01 [7]	0.18L		0:35.19	+3
		Michael Cahill		600m	400m	(0:12.01)				
8	6	GLENRAY'S MATE	6	64.5	0:11.55	0:11.99 [8]	0.03L		0:35.11	+8
		Brooke Ainsworth		600m	400m	(0:11.99)				
9	19	WHYTEEPEE	19	62.7	0:11.53	0:12.24 [9]	0.29L		0:35.49	+0
		Jason Taylor		1000m	600m	(0:12.24)				
10	5	BOOSTER SHOT	5	65.1	0:11.70	0:12.17 [10]	0.11L		0:35.70	+7
		Jai Williams		1200m	600m	(0:12.17)				

Scratched: Jungle Jet (#8), Serapus (#1), Holy Flash (#3), Nails And Pride (#11), Becamo (#4), Hostwin Erico (#7), Intrecciato (#15), Puzzle Designer (#17), Iknowicanfly (#22), Superzoom (#13), Stilettos (#20),

Report Created: Sat 16 March 2024 17:07 GMT+10 (Note: Timing is based on position data)

[] Ranking at each section and finish

-:--.-- No data available at this section

NA No data available

SCN Saddle cloth number DNF Did not finish

**DNT** Did not track

Page 2/12

Horse/Jockey Name	Capital Cee
Final Rank	1
Fastest Section Time (Section)	0:11.37 (Overall)
Top Speed [km/h] (Section)	63.0 (1200m)
Race State	Finished

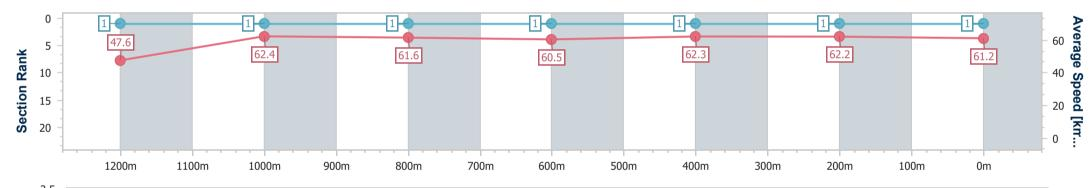


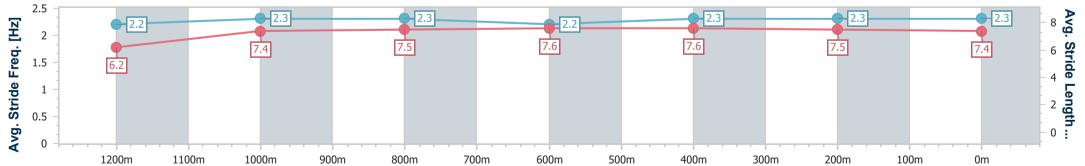
Race 8: THE KERWICK HOTEL REDBANK Maiden Handicap -1350m



16 March 2024 - 16:45 Track Rating: Good 4, Weather: Fine, Rail Position: True

Section	Overall	1200m	1000m	800m	600m	400m	200m			
Section Times	1:21.29 [1] (0:11.37)	1:09.92 [1] (0:11.53)	0:58.39 [1] (0:11.72)	0:46.67 [1] (0:11.87)	0:34.80 [1] (0:11.53)	0:23.27 [1] (0:11.54)	0:11.73 [1] (0:11.73)			
Average Speed [km/h]	47.6	62.4	61.6	60.5	62.3	62.2	61.2			
Top Speed [km/h]	60.9	63.0	62.6	61.4	62.7	62.7	62.7			
Avg. Dist. to Rail [m]	1.2	1.1	0.2	0.3	0.6	0.7	0.7			
Avg. Stride Freq. [Hz]	2.2	2.3	2.3	2.2	2.3	2.3	2.3			
Avg. Stride Length [m]	6.2	7.4	7.5	7.6	7.6	7.5	7.4			





Report Created: Sat 16 March 2024 17:07 GMT+10

[] Ranking at each section and finish

-:--- No data available at this section

NA No data available



Page 3/12

1	

Horse/Jockey Name	Aces Up
Final Rank	2
Fastest Section Time (Section)	0:11.47 (Overall)
Top Speed [km/h] (Section)	63.4 (1200m)
Race State	Finished

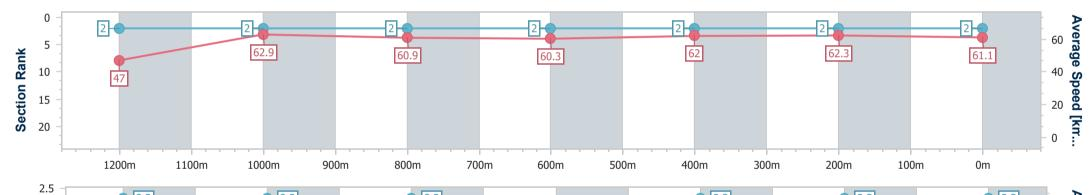


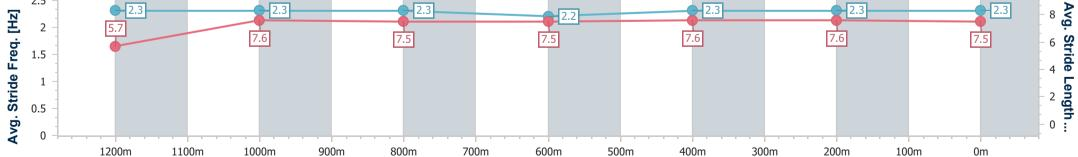
Race 8: THE KERWICK HOTEL REDBANK Maiden Handicap -1350m



16 March 2024 - 16:45 Track Rating: Good 4, Weather: Fine, Rail Position: True

Section	Overall	1200m	1000m	800m	600m	400m	200m
Section Times	1:21.75 [2] (0:11.47)	1:10.28 [2] (0:11.50)	0:58.78 [2] (0:11.85)	0:46.93 [2] (0:11.95)	0:34.98 [2] (0:11.66)	0:23.32 [2] (0:11.55)	0:11.77 [2] (0:11.77)
Average Speed [km/h]	47.0	62.9	60.9	60.3	62.0	62.3	61.1
Top Speed [km/h]	63.4	63.4	63.1	61.3	62.5	62.7	62.5
Avg. Dist. to Rail [m]	8.3	4.6	1.4	0.4	0.4	0.6	1.3
Avg. Stride Freq. [Hz]	2.3	2.3	2.3	2.2	2.3	2.3	2.3
Avg. Stride Length [m]	5.7	7.6	7.5	7.5	7.6	7.6	7.5





Report Created: Sat 16 March 2024 17:07 GMT+10

[] Ranking at each section and finish

-:--- No data available at this section

NA No data available



Page 4/12

Horse/Jockey Name	Whisky Train
Final Rank	3
Fastest Section Time (Section)	0:11.48 (400m)
Top Speed [km/h] (Section)	64.0 (600m)
Race State	Finished

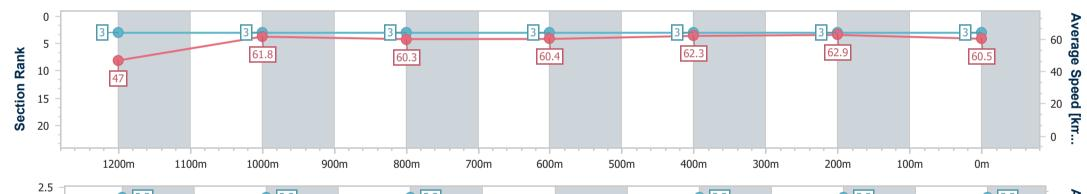


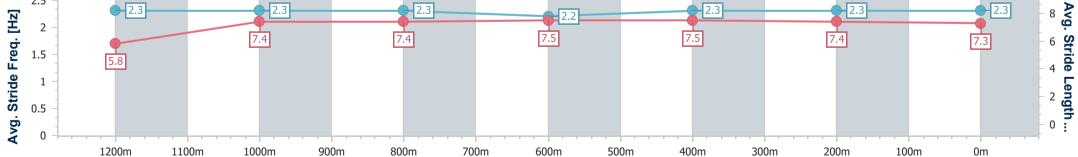
Race 8: THE KERWICK HOTEL REDBANK Maiden Handicap -1350m



16 March 2024 - 16:45 Track Rating: Good 4, Weather: Fine, Rail Position: True

Section	Overall	1200m	1000m	800m	600m	400m	200m			
Section Times	1:22.02 [3] (0:11.51)	1:10.51 [3] (0:11.64)	0:58.87 [3] (0:12.00)	0:46.87 [3] (0:11.94)	0:34.93 [3] (0:11.55)	0:23.38 [3] (0:11.48)	0:11.90 [3] (0:11.90)			
Average Speed [km/h]	47.0	61.8	60.3	60.4	62.3	62.9	60.5			
Top Speed [km/h]	60.5	62.8	61.0	61.8	64.0	64.0	62.2			
Avg. Dist. to Rail [m]	4.3	2.5	0.9	0.5	0.8	1.0	3.2			
Avg. Stride Freq. [Hz]	2.3	2.3	2.3	2.2	2.3	2.3	2.3			
Avg. Stride Length [m]	5.8	7.4	7.4	7.5	7.5	7.4	7.3			





Report Created: Sat 16 March 2024 17:07 GMT+10

[] Ranking at each section and finish

-:--- No data available at this section

NA No data available



Page 5/12

Horse/Jockey Name
Final Rank
Fastest Section Time (
Top Speed [km/h] (Sec
Race State

orse/Jockey Name	Lorikeet
nal Rank	4
stest Section Time (Section)	0:11.56 (600m)
op Speed [km/h] (Section)	63.1 (1200m)
ace State	Finished

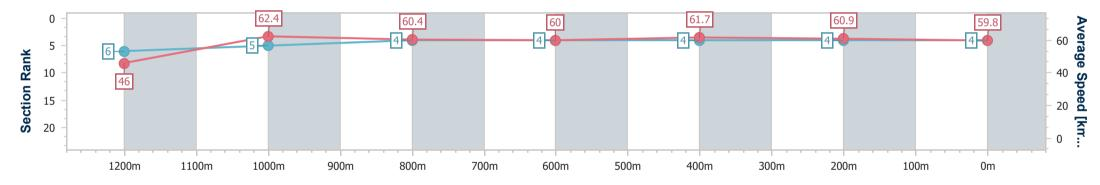


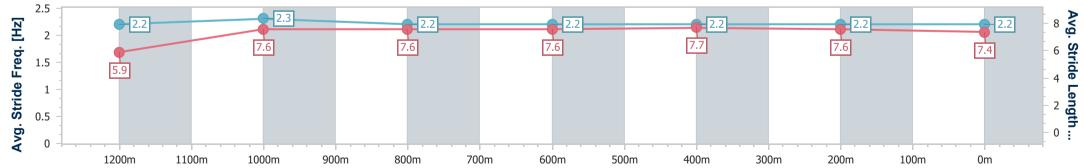
Race 8: THE KERWICK HOTEL REDBANK Maiden Handicap -1350m



16 March 2024 - 16:45 Track Rating: Good 4, Weather: Fine, Rail Position: True

Section	Overall	1200m	1000m	800m	600m	400m	200m			
Section Times	1:22.49 [4] (0:11.75)	1:10.74 [6] (0:11.58)	0:59.16 [5] (0:11.89)	0:47.27 [4] (0:11.95)	0:35.32 [4] (0:11.56)	0:23.76 [4] (0:11.74)	0:12.02 [4] (0:12.02)			
Average Speed [km/h]	46.0	62.4	60.4	60.0	61.7	60.9	59.8			
Top Speed [km/h]	60.4	63.1	62.1	61.4	62.4	61.8	60.9			
Avg. Dist. to Rail [m]	3.4	1.6	0.4	1.5	2.0	1.9	1.6			
Avg. Stride Freq. [Hz]	2.2	2.3	2.2	2.2	2.2	2.2	2.2			
Avg. Stride Length [m]	5.9	7.6	7.6	7.6	7.7	7.6	7.4			





Report Created: Sat 16 March 2024 17:07 GMT+10

[] Ranking at each section and finish

-:--- No data available at this section

NA No data available



Page 6/12

	Horse/Jockey Name	Wor
	Final Rank	5
	Fastest Section Time (Section)	0:11
	Top Speed [km/h] (Section)	63.6
	Race State	Finis

e/Jockey Name	Worthy's Girl
Rank	5
est Section Time (Section)	0:11.57 (600m)
Speed [km/h] (Section)	63.6 (1200m)
State	Finished

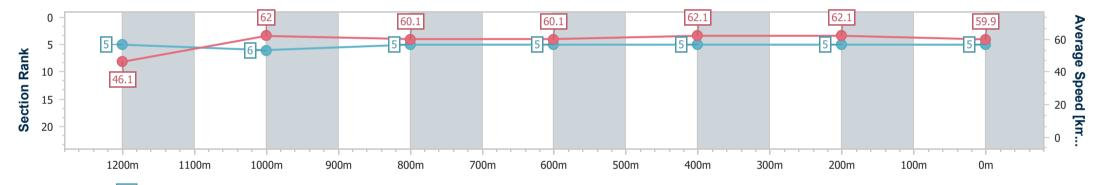


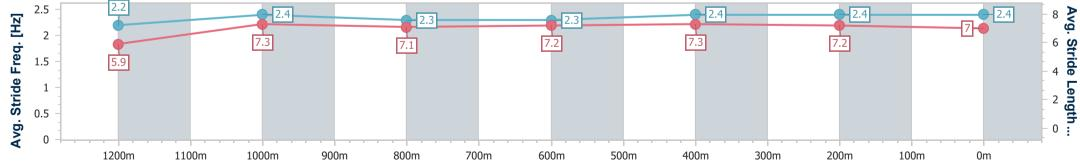
Race 8: THE KERWICK HOTEL REDBANK Maiden Handicap -1350m



16 March 2024 - 16:45 Track Rating: Good 4, Weather: Fine, Rail Position: True

Section	Overall	1200m	1000m	800m	600m	400m	200m
Section Times	1:22.54 [5] (0:11.72)	1:10.82 [5] (0:11.64)	0:59.18 [6] (0:11.99)	0:47.19 [5] (0:11.95)	0:35.24 [5] (0:11.57)	0:23.67 [5] (0:11.63)	0:12.04 [5] (0:12.04)
Average Speed [km/h]	46.1	62.0	60.1	60.1	62.1	62.1	59.9
Top Speed [km/h]	60.4	63.6	61.7	62.0	63.2	62.6	61.3
Avg. Dist. to Rail [m]	5.0	2.6	1.0	0.5	0.3	0.9	2.3
Avg. Stride Freq. [Hz]	2.2	2.4	2.3	2.3	2.4	2.4	2.4
Avg. Stride Length [m]	5.9	7.3	7.1	7.2	7.3	7.2	7.0





Report Created: Sat 16 March 2024 17:07 GMT+10

[] Ranking at each section and finish

No data available at this section  $\{a_i^*\}_{i=1,\dots,n-1}$ 

No data available NA



Page 7/12

	Horse/Jockey N
	Final Rank
	Fastest Section
	Top Speed [km/
	Race State

orse/Jockey Name	Minto's Power
nal Rank	6
stest Section Time (Section)	0:11.56 (Overall)
op Speed [km/h] (Section)	63.6 (600m)
ace State	Finished



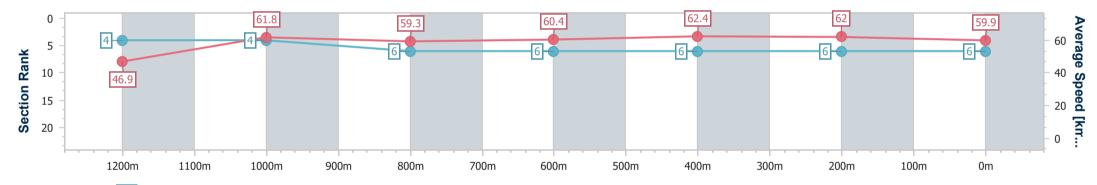
Race 8: THE KERWICK HOTEL REDBANK Maiden Handicap - 1350m

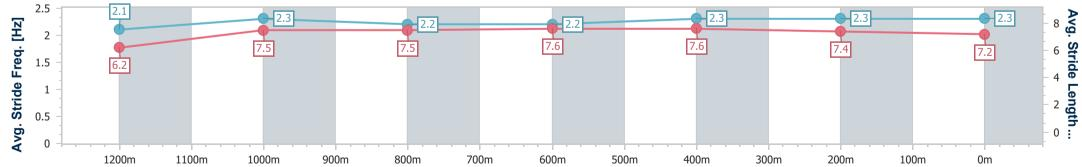


16 March 2024 - 16:45 Track Rating: Good 4, Weather: Fine, Rail Position: True

Section	Overall	1200m	1000m	800m	600m	400m	200m			
Section Times	1:22.65 [6] (0:11.56)	1:11.09 [4] (0:11.67)	0:59.42 [4] (0:12.19)	0:47.23 [6] (0:11.95)	0:35.28 [6] (0:11.62)	0:23.66 [6] (0:11.68)	0:11.98 [6] (0:11.98)			
Average Speed [km/h]	46.9	61.8	59.3	60.4	62.4	62.0	59.9			
Top Speed [km/h]	61.5	62.4	61.4	61.6	63.6	62.5	61.8			
Avg. Dist. to Rail [m]	7.4	4.4	2.1	0.8	1.1	1.9	3.8			
Avg. Stride Freq. [Hz]	2.1	2.3	2.2	2.2	2.3	2.3	2.3			
Avg. Stride Length [m]	6.2	7.5	7.5	7.6	7.6	7.4	7.2			

RACING





Report Created: Sat 16 March 2024 17:07 GMT+10

[] Ranking at each section and finish

-:--- No data available at this section

NA No data available



Page 8/12

Horse/Jockey Name	Victory Roll
Final Rank	7
Fastest Section Time (Section)	0:11.57 (400m)
Top Speed [km/h] (Section)	63.3 (600m)
Race State	Finished



Race 8: THE KERWICK HOTEL REDBANK Maiden Handicap -1350m

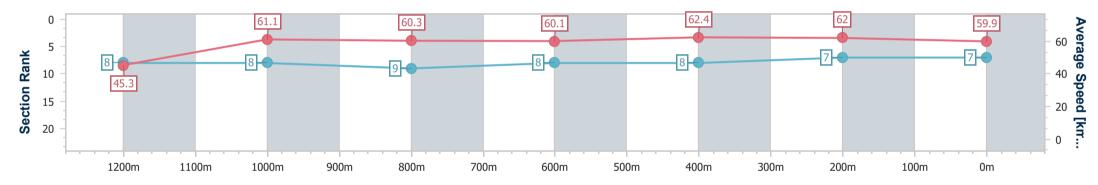


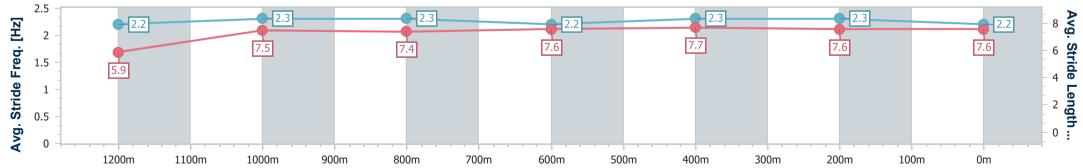
Page 9/12

data processed by

16 March 2024 - 16:45 Track Rating: Good 4, Weather: Fine, Rail Position: True

Section	Overall	1200m	1000m	800m	600m	400m	200m			
Section Times	1:22.83 [7] (0:11.95)	1:10.88 [8] (0:11.77)	0:59.11 [8] (0:11.98)	0:47.13 [9] (0:11.94)	0:35.19 [8] (0:11.61)	0:23.58 [8] (0:11.57)	0:12.01 [7] (0:12.01)			
Average Speed [km/h]	45.3	61.1	60.3	60.1	62.4	62.0	59.9			
Top Speed [km/h]	59.1	63.0	62.7	61.7	63.3	62.5	62.3			
Avg. Dist. to Rail [m]	7.2	1.9	0.9	0.4	0.6	0.7	2.8			
Avg. Stride Freq. [Hz]	2.2	2.3	2.3	2.2	2.3	2.3	2.2			
Avg. Stride Length [m]	5.9	7.5	7.4	7.6	7.7	7.6	7.6			





Report Created: Sat 16 March 2024 17:07 GMT+10

[] Ranking at each section and finish

-:--- No data available at this section

NA No data available

	Horse/Jockey Name	G
	Final Rank	8
	Fastest Section Time (Section)	0
	Top Speed [km/h] (Section)	6
	Race State	F

se/Jockey Name	Glenray's Mate
al Rank	8
test Section Time (Section)	0:11.55 (400m)
Speed [km/h] (Section)	64.5 (600m)
e State	Finished

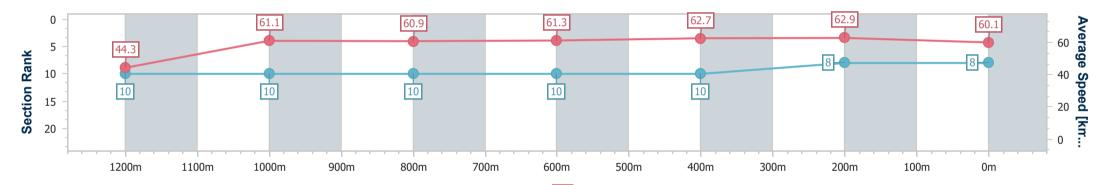


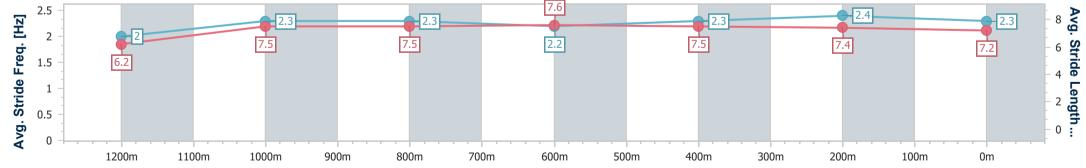
Race 8: THE KERWICK HOTEL REDBANK Maiden Handicap -1350m



16 March 2024 - 16:45 Track Rating: Good 4, Weather: Fine, Rail Position: True

Section	Overall	1200m	1000m	800m	600m	400m	200m			
Section Times	1:22.86 [8] (0:12.22)	1:10.64 [10] (0:11.80)	0:58.84 [10] (0:11.90)	0:46.94 [10] (0:11.83)	0:35.11 [10] (0:11.57)	0:23.54 [10] (0:11.55)	0:11.99 [8] (0:11.99)			
Average Speed [km/h]	44.3	61.1	60.9	61.3	62.7	62.9	60.1			
Top Speed [km/h]	59.3	63.1	63.4	62.4	64.5	64.1	61.5			
Avg. Dist. to Rail [m]	6.0	2.6	2.2	1.5	2.2	2.8	5.8			
Avg. Stride Freq. [Hz]	2.0	2.3	2.3	2.2	2.3	2.4	2.3			
Avg. Stride Length [m]	6.2	7.5	7.5	7.6	7.5	7.4	7.2			





Report Created: Sat 16 March 2024 17:07 GMT+10

[] Ranking at each section and finish

No data available at this section -0----

No data available NA

data processed by

Page 10/12

Horse/Jockey Name	Whyteepee
Final Rank	9
Fastest Section Time (Section)	0:11.53 (600m)
Top Speed [km/h] (Section)	62.7 (1000m)
Race State	Finished



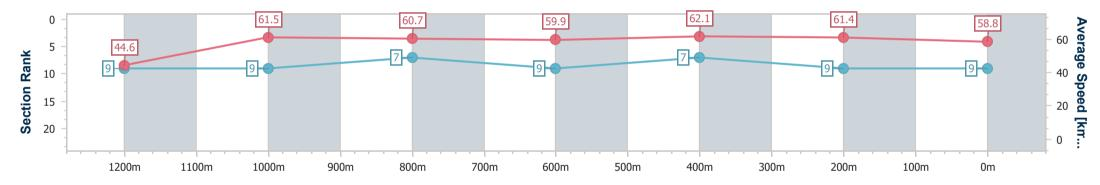
Race 8: THE KERWICK HOTEL REDBANK Maiden Handicap -1350m

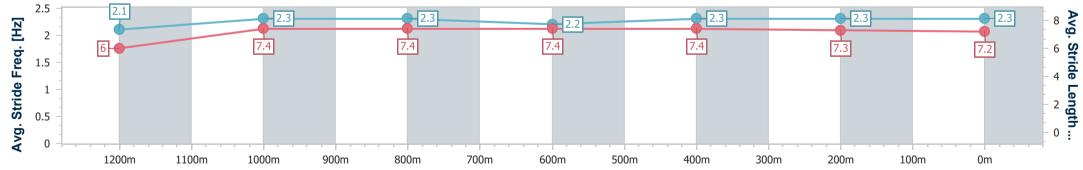


16 March 2024 - 16:45 Track Rating: Good 4, Weather: Fine, Rail Position: True

Section	Overall	1200m	1000m	800m	600m	400m	200m
Section Times	1:23.15 [9] (0:12.07)	1:11.08 [9] (0:11.71)	0:59.37 [9] (0:11.88)	0:47.49 [7] (0:12.00)	0:35.49 [9] (0:11.53)	0:23.96 [7] (0:11.72)	0:12.24 [9] (0:12.24)
Average Speed [km/h]	44.6	61.5	60.7	59.9	62.1	61.4	58.8
Top Speed [km/h]	59.9	62.6	62.7	61.2	62.7	62.5	61.0
Avg. Dist. to Rail [m]	3.5	0.9	0.2	0.4	0.5	0.6	0.3
Avg. Stride Freq. [Hz]	2.1	2.3	2.3	2.2	2.3	2.3	2.3
Avg. Stride Length [m]	6.0	7.4	7.4	7.4	7.4	7.3	7.2

RACING





Report Created: Sat 16 March 2024 17:07 GMT+10

[] Ranking at each section and finish

No data available at this section  $\{a_i^*\}_{i=1,\dots,n-1}$ 

No data available NA



Page 11/12

Horse/Jockey Name	Booster Shot
Final Rank	10
Fastest Section Time (Section)	0:11.70 (600m)
Top Speed [km/h] (Section)	65.1 (1200m)
Race State	Finished

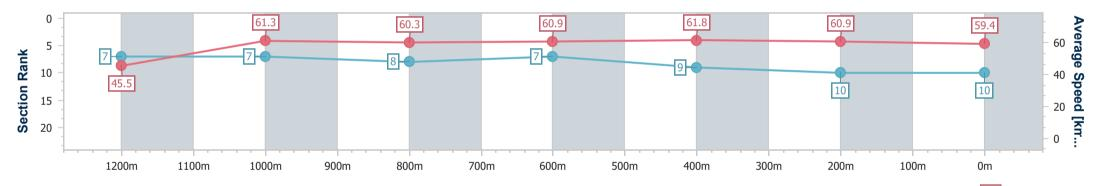


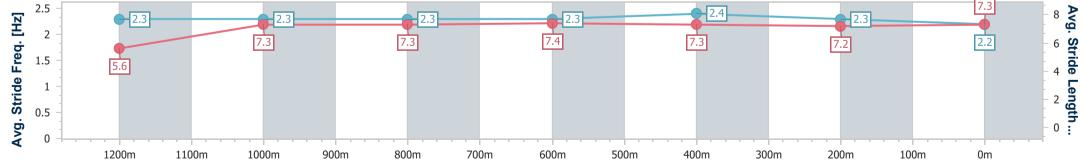
Race 8: THE KERWICK HOTEL REDBANK Maiden Handicap -1350m



16 March 2024 - 16:45 Track Rating: Good 4, Weather: Fine, Rail Position: True

Section	Overall	1200m	1000m	800m	600m	400m	200m			
Section Times	1:23.26 [10] (0:11.84)	1:11.42 [7] (0:11.83)	0:59.59 [7] (0:12.00)	0:47.59 [8] (0:11.89)	0:35.70 [7] (0:11.70)	0:24.00 [9] (0:11.83)	0:12.17 [10] (0:12.17)			
Average Speed [km/h]	45.5	61.3	60.3	60.9	61.8	60.9	59.4			
Top Speed [km/h]	59.9	65.1	65.1	61.7	62.4	62.2	60.7			
Avg. Dist. to Rail [m]	10.0	3.7	2.1	1.3	1.2	1.3	2.0			
Avg. Stride Freq. [Hz]	2.3	2.3	2.3	2.3	2.4	2.3	2.2			
Avg. Stride Length [m]	5.6	7.3	7.3	7.4	7.3	7.2	7.3			





Report Created: Sat 16 March 2024 17:07 GMT+10

[] Ranking at each section and finish

-:--- No data available at this section

NA No data available



Page 12/12