

Ipswich QLD Professional Race 5: COMMERCIAL HOTEL REDBANK BENCHMARK 62 Handicap -800m 16 March 2024 - 14:58



Track Rating: Good 4, Weather: Fine, Rail Position: True

Sectio Field		5				Overall 0:45.02 (0:13.24)	600m 0:31.78 (0:10.24)	400m 0:21.54 (0:10.73)	200m 0:10.81 (0:10.81)		Last 600m 0:31.78	
Rank	TAE	B Horse/Jockey	Barrier	Top Speed [km/h]	Fastest Section					Margin		Distance Travelled [m]
1	2	SHALAA'S MOMENT	2	72.1	0:10.38	0:45.02 [1]	0:31.61 [5]	0:21.23 [5]	0:10.70 [2]	0:45.02	0:31.61	
		Emily Lang		600m	600m	(0:13.41)	(0:10.38)	(0:10.53)	(0:10.70)			
2	9	CURRY LEGEND	9	71.2	0:10.24	0:45.72 [2]	0:32.48 [1]	0:22.24 [1]	0:11.51 [1]	0.7L	0:32.48	-1
		Jai Williams		600m	600m	(0:13.24)	(0:10.24)	(0:10.73)	(0:11.51)			
3	6	EMILEE'S EMPIRE	6	70.8	0:10.36	0:45.82 [3]	0:32.48 [2]	0:22.12 [4]	0:11.29 [5]	0.1L	0:32.48	-2
		Sophie Wilcock		600m	600m	(0:13.34)	(0:10.36)	(0:10.83)	(0:11.29)			
4	1	BECAUSE THE NIGHT	1	72.0	0:10.16	0:45.89 [4]	0:32.50 [4]	0:22.34 [2]	0:11.53 [3]	0.07L	0:32.50	+0
		Noel Callow		Overall	600m	(0:13.39)	(0:10.16)	(0:10.81)	(0:11.53)			
5	3	MISSION RIDGE	3	70.9	0:10.41	0:45.93 [5]	0:32.45 [6]	0:22.04 [6]	0:11.35 [6]	0.04L	0:32.45	+4
		Brodie Loy		600m	600m	(0:13.48)	(0:10.41)	(0:10.69)	(0:11.35)			
6	5	FLYING RUPERT	5	71.9	0:10.29	0:45.95 [6]	0:32.57 [3]	0:22.28 [3]	0:11.56 [4]	0.02L	0:32.57	+1
		Georgina Cartwright		600m	600m	(0:13.38)	(0:10.29)	(0:10.72)	(0:11.56)			

Scratched: Copper Sunset (#4), Invincibilus (#7), Balalaika Bird (#8)

Report Created: Sat 16 March 2024 15:28 GMT+10 (Note: Timing is based on position data)

[] Ranking at each section and finish

No data available at this section -0-----

No data available NA

SCN Saddle cloth number DNF Did not finish

DNT

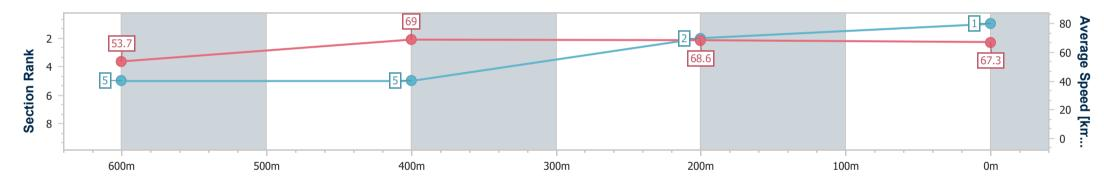
Did not track

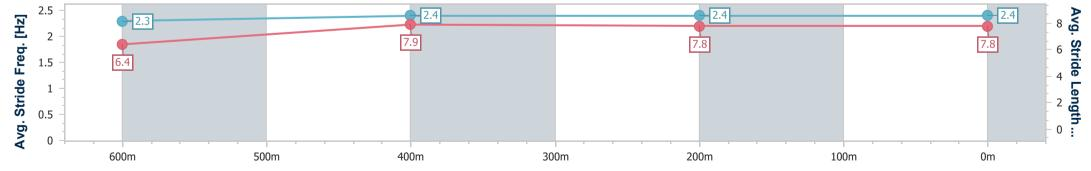


Page 1/7

Horse/Jockey Name	Shalaa's Moment			
Final Rank	1	0	Ipswich QLD Professional	Ipswichturfclub
Fastest Section Time (Section)	0:10.38 (600m)	DACING	Race 5: COMMERCIAL HOTEL REDBANK BENCHMARK 62 Handicap - 800m	
Top Speed [km/h] (Section)	72.1 (600m)		16 March 2024 - 14:58	ipswichtunciub
Race State	Finished		Track Rating: Good 4, Weather: Fine, Rail Position: True	

Section	Overall	600m	400m	200m				
Section Times	0:45.02 [1] (0:13.41)	0:31.61 [5] (0:10.38)	0:21.23 [5] (0:10.53)	0:10.70 [2] (0:10.70)				
Average Speed [km/h]	53.7	69.0	68.6	67.3				
Top Speed [km/h]	72.1	72.1	70.0	69.9				
Avg. Dist. to Rail [m]	3.7	0.9	1.6	4.5				
Avg. Stride Freq. [Hz]	2.3	2.4	2.4	2.4				
Avg. Stride Length [m]	6.4	7.9	7.8	7.8				





[] Ranking at each section and finish

-:--- No data available at this section

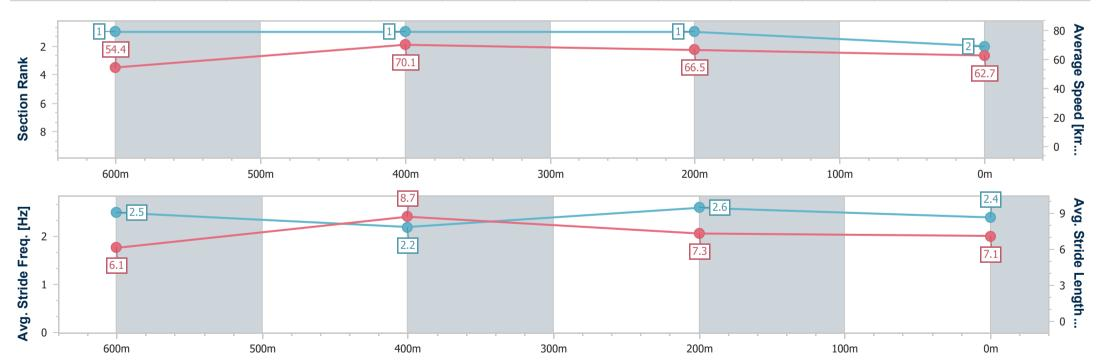
NA No data available



Page 2/7

Horse/Jockey Name	Curry Legend					
Final Rank	2	0	Ipswich QLD Professional			
Fastest Section Time (Section)	0:10.24 (600m)	RACING	Race 5: COMMERCIAL HOTEL REDBANK BENCHMARK 62 Handicap - 800m	Ipswichturfclub		
Top Speed [km/h] (Section)	71.2 (600m)	QUEENSLAND	16 March 2024 - 14:58	ipswichtunciub		
Race State	Finished		Track Rating: Good 4, Weather: Fine, Rail Position: True			

Section	Overall	600m	400m	200m					
Section Times	0:45.72 [2] (0:13.24)	0:32.48 [1] (0:10.24)	0:22.24 [1] (0:10.73)	0:11.51 [1] (0:11.51)					
Average Speed [km/h]	54.4	70.1	66.5	62.7					
Top Speed [km/h]	70.6	71.2	67.9	65.2					
Avg. Dist. to Rail [m]	5.6	1.4	1.4	1.8					
Avg. Stride Freq. [Hz]	2.5	2.2	2.6	2.4					
Avg. Stride Length [m]	6.1	8.7	7.3	7.1					



[] Ranking at each section and finish

-:--.- No data available at this section

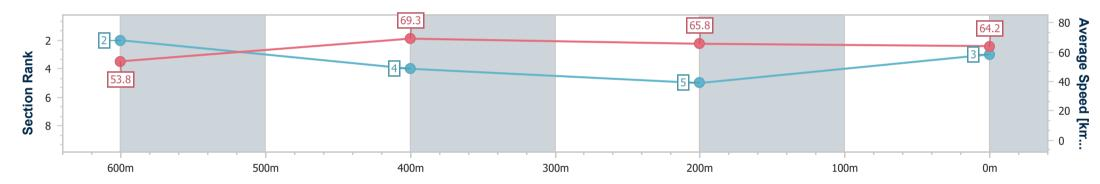
NA No data available

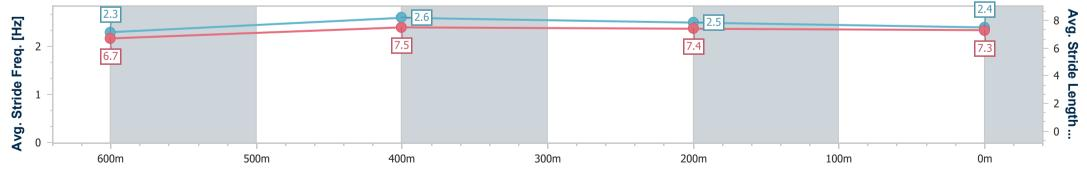


Page 3/7

Horse/Jockey Name	Emilee's Empire						
Final Rank	3	0	Ipswich QLD Professional				
Fastest Section Time (Section)	0:10.36 (600m)	RACING	Race 5: COMMERCIAL HOTEL REDBANK BENCHMARK 62 Handicap - 800m	lpswichturfclub			
Top Speed [km/h] (Section)	70.8 (600m)	QUEENSLAND	16 March 2024 - 14:58				
Race State Finished			Track Rating: Good 4, Weather: Fine, Rail Position: True				

Section	Overall	600m	400m	200m				
Section Times	0:45.82 [3] (0:13.34)	0:32.48 [2] (0:10.36)	0:22.12 [4] (0:10.83)	0:11.29 [5] (0:11.29)				
Average Speed [km/h]	53.8	69.3	65.8	64.2				
Top Speed [km/h]	70.2	70.8	66.6	66.3				
Avg. Dist. to Rail [m]	2.9	1.5	1.4	1.3				
Avg. Stride Freq. [Hz]	2.3	2.6	2.5	2.4				
Avg. Stride Length [m]	6.7	7.5	7.4	7.3				





[] Ranking at each section and finish

-:--.- No data available at this section

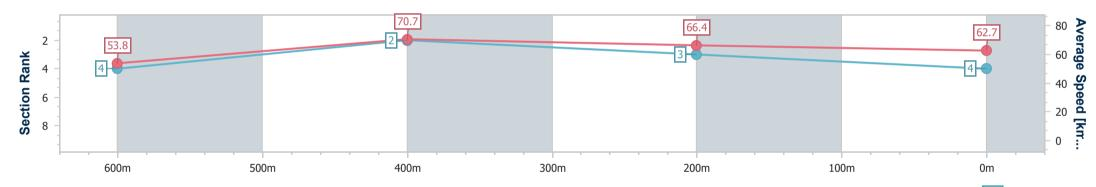
NA No data available

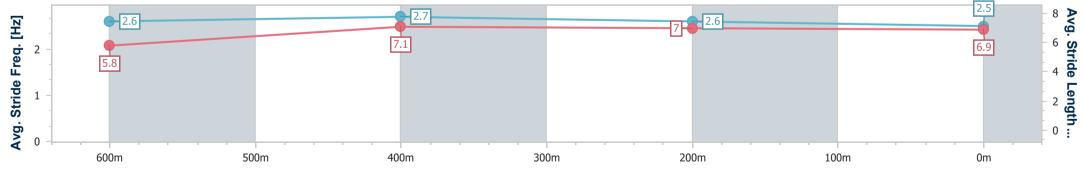


Page 4/7

Horse/Jockey Name	Because The Night			
Final Rank	4	0	Ipswich QLD Professional	
Fastest Section Time (Section)	0:10.16 (600m)	RACING	Race 5: COMMERCIAL HOTEL REDBANK BENCHMARK 62 Handicap - 800m	Ipswichturfclub
Top Speed [km/h] (Section)	72.0 (Overall)	QUEENSLAND	16 March 2024 - 14:58	ipswichtunciub
Race State	Finished		Track Rating: Good 4, Weather: Fine, Rail Position: True	
			•	

Section	Overall	600m	400m	200m				
Section Times	0:45.89 [4] (0:13.39)	0:32.50 [4] (0:10.16)	0:22.34 [2] (0:10.81)	0:11.53 [3] (0:11.53)				
Average Speed [km/h]	53.8	70.7	66.4	62.7				
Top Speed [km/h]	72.0	72.0	68.3	65.6				
Avg. Dist. to Rail [m]	5.3	1.4	0.3	0.8				
Avg. Stride Freq. [Hz]	2.6	2.7	2.6	2.5				
Avg. Stride Length [m]	5.8	7.1	7.0	6.9				





[] Ranking at each section and finish

-:--.- No data available at this section

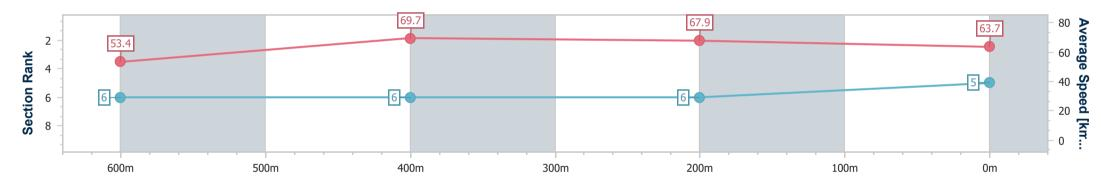
NA No data available

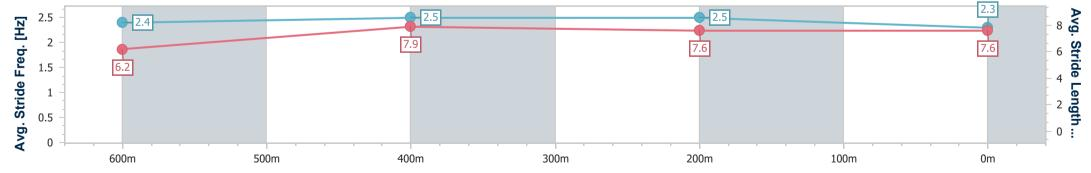


Page 5/7

Horse/Jockey Name	Mission Ridge			
Final Rank	5	0	Ipswich QLD Professional	
Fastest Section Time (Section)	0:10.41 (600m)	RACING	Race 5: COMMERCIAL HOTEL REDBANK BENCHMARK 62 Handicap - 800m	Ipswichturfclub
Top Speed [km/h] (Section)	70.9 (600m)	QUEENSLAND	16 March 2024 - 14:58	ipswichtunetub
Race State	Finished		Track Rating: Good 4, Weather: Fine, Rail Position: True	

Section	Overall	600m	400m	200m				
Section Times	0:45.93 [5] (0:13.48)	0:32.45 [6] (0:10.41)	0:22.04 [6] (0:10.69)	0:11.35 [6] (0:11.35)				
Average Speed [km/h]	53.4	69.7	67.9	63.7				
Top Speed [km/h]	70.1	70.9	69.2	65.8				
Avg. Dist. to Rail [m]	8.3	3.2	2.4	4.5				
Avg. Stride Freq. [Hz]	2.4	2.5	2.5	2.3				
Avg. Stride Length [m]	6.2	7.9	7.6	7.6				





Report Created: Sat 16 March 2024 15:28 GMT+10

[] Ranking at each section and finish

-:--.- No data available at this section

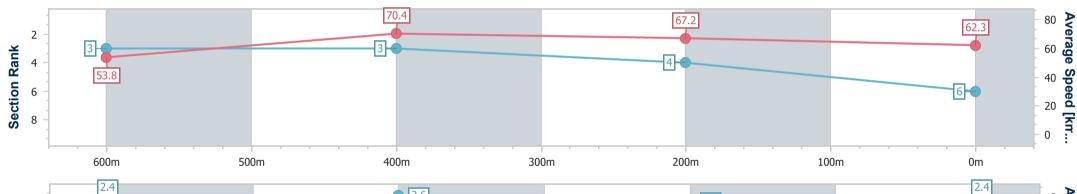
NA No data available

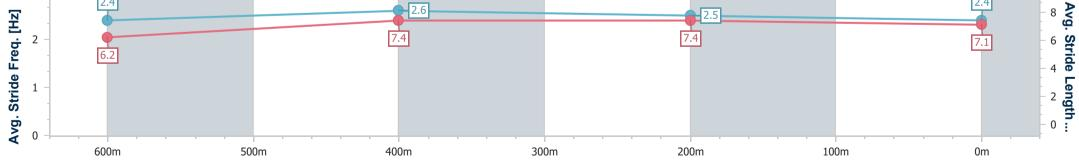


Page 6/7

Horse/Jockey Name	Flying Rupert					
Final Rank	6	0	Ipswich QLD Professional			
Fastest Section Time (Section)	0:10.29 (600m)	RACING	Race 5: COMMERCIAL HOTEL REDBANK BENCHMARK 62 Handicap - 800m	Ipswichturfclub		
Top Speed [km/h] (Section)	71.9 (600m)	QUEENSLAND	16 March 2024 - 14:58	ipswichtunciub		
Race State	Finished		Track Rating: Good 4, Weather: Fine, Rail Position: True			

Section	Overall	600m	400m	200m					
Section Times	0:45.95 [6] (0:13.38)	0:32.57 [3] (0:10.29)	0:22.28 [3] (0:10.72)	0:11.56 [4] (0:11.56)					
Average Speed [km/h]	53.8	70.4	67.2	62.3					
Top Speed [km/h]	71.4	71.9	68.5	65.8					
Avg. Dist. to Rail [m]	7.1	2.1	0.8	1.5					
Avg. Stride Freq. [Hz]	2.4	2.6	2.5	2.4					
Avg. Stride Length [m]	6.2	7.4	7.4	7.1					





[] Ranking at each section and finish

-:--.- No data available at this section

NA No data available



Page 7/7