

## Race 5: GREAT NORTHERN Class 3 Plate - 1050m

16 March 2024 - 15:37



## Track Rating: Soft 5, Weather: Showers, Rail Position: +6m

Sectio Field		S				Overall 0:59.98 (0:04.48)	1000m 0:55.50 (0:10.96)	800m 0:44.54 (0:10.93)	600m 0:33.61 (0:10.96)	400m 0:22.65 (0:11.06)	200m 0:11.59 (0:11.59)		Last 600m 0:33.61	
Rank	TAE	3 Horse/Jockey	Barrier	Top Speed [km/h]	Fastest Section							Margin		Distance Travelled [m]
1	5	DOUBTING EYE	5	68.2	0:04.62	0:59.98 [1]	0:55.36 [5]	0:44.09 [4]	0:33.15 [4]	0:22.42 [4]	0:11.59 [1]	0:59.98	0:33.15	
		Warwick Satherley		600m	Overall	(0:04.62)	(0:11.27)	(0:10.94)	(0:10.73)	(0:10.83)	(0:11.59)			
2	3	MAXIMUM ALTITUDE	3	68.4	0:04.48	1:00.63 [2]	0:56.15 [1]	0:45.16 [2]	0:34.26 [1]	0:23.30 [1]	0:12.04 [2]	0.65L	0:34.26	-5
		Chris McIver		1000m	Overall	(0:04.48)	(0:10.99)	(0:10.90)	(0:10.96)	(0:11.26)	(0:12.04)			
3	7	SUNDARA	7	68.6	0:04.60	1:00.66 [3]	0:56.06 [4]	0:44.11 [6]	0:33.03 [6]	0:22.37 [6]	0:11.50 [6]	0.03L	0:33.03	-7
		Justin Stanley		600m	Overall	(0:04.60)	(0:11.95)	(0:11.08)	(0:10.66)	(0:10.87)	(0:11.50)			
4	1	ADAMAS PRINCE	1	67.6	0:04.55	1:00.98 [4]	0:56.43 [2]	0:45.45 [3]	0:34.41 [3]	0:23.44 [3]	0:11.98 [4]	0.32L	0:34.41	-6
		Nicole Seymour		1000m	Overall	(0:04.55)	(0:10.98)	(0:11.04)	(0:10.97)	(0:11.46)	(0:11.98)			
5	8	SWEET FANTASY	8	68.5	0:04.82	1:01.11 [5]	0:56.29 [6]	0:45.08 [5]	0:34.20 [5]	0:23.30 [5]	0:11.97 [5]	0.13L	0:34.20	-6
		Tasha Chambers		800m	Overall	(0:04.82)	(0:11.21)	(0:10.88)	(0:10.90)	(0:11.33)	(0:11.97)			
6	4	MR TANGLES	4	70.7	0:04.55	1:01.12 [6]	0:56.57 [3]	0:45.68 [1]	0:34.57 [2]	0:23.65 [2]	0:12.36 [3]	0.01L	0:34.57	+0
		Adam Sewell		1000m	Overall	(0:04.55)	(0:10.89)	(0:11.11)	(0:10.92)	(0:11.29)	(0:12.36)			

Scratched: Nano Star (#6), Craiglea Laki (#9), Bold Hunter (#2), Sweet Jina (#10)

Report Created: Wed 27 March 2024 16:55 GMT+1 (Note: Timing is based on position data)

[] Ranking at each section and finish

-:--- No data available at this section

NA No data available

SCN Saddle cloth number DNF Did not finish

**DNT** Did not track



Page 1/7

Horse/Jockey Name	Doubting Eye
Final Rank	1
Fastest Section Time (Section)	0:04.62 (Overall)
Top Speed [km/h] (Section)	68.2 (600m)
Race State	Finished

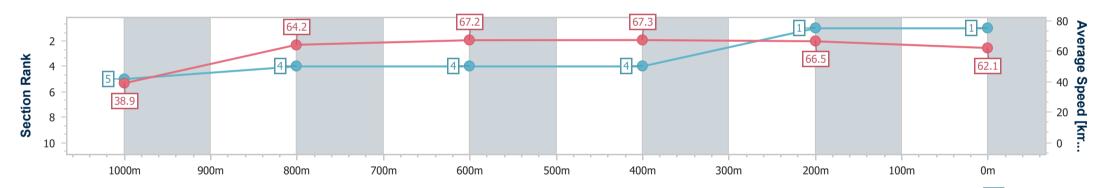
Race 5: GREAT NORTHERN Class 3 Plate - 1050m

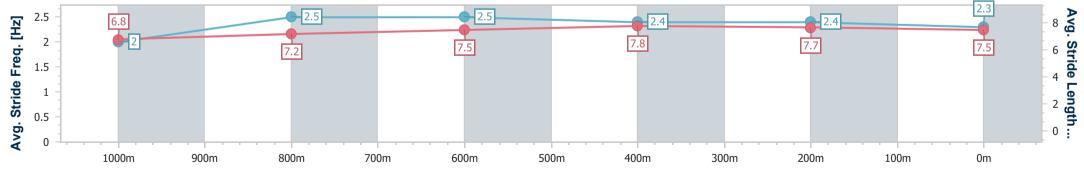


16 March 2024 - 15:37 Track Rating: Soft 5, Weather: Showers, Rail Position: +6m

Section	Overall	1000m	800m	600m	400m	200m			
Section Times	0:59.98 [1] (0:04.62)	0:55.36 [5] (0:11.27)	0:44.09 [4] (0:10.94)	0:33.15 [4] (0:10.73)	0:22.42 [4] (0:10.83)	0:11.59 [1] (0:11.59)			
Average Speed [km/h]	38.9	64.2	67.2	67.3	66.5	62.1			
Top Speed [km/h]	56.9	67.7	68.0	68.2	67.9	65.2			
Avg. Dist. to Rail [m]	6.3	1.6	2.7	3.8	3.9	4.4			
Avg. Stride Freq. [Hz]	2.0	2.5	2.5	2.4	2.4	2.3			
Avg. Stride Length [m]	6.8	7.2	7.5	7.8	7.7	7.5			

RACING





Report Created: Wed 27 March 2024 16:55 GMT+10

[] Ranking at each section and finish

-:--- No data available at this section

NA No data available



Page 2/7

Но
Fir
Fa
То
Ra

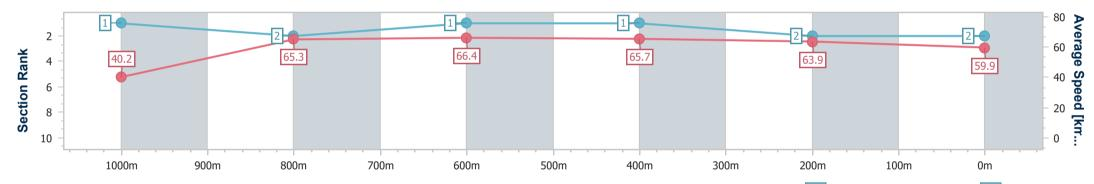
lorse/Jockey Name	Maximum Altitude		
inal Rank	2	$\cap$	
astest Section Time (Section)	0:04.48 (Overall)	Ũ	
op Speed [km/h] (Section)	68.4 (1000m)	RACING	
ace State	Finished	QUEENSLAND	

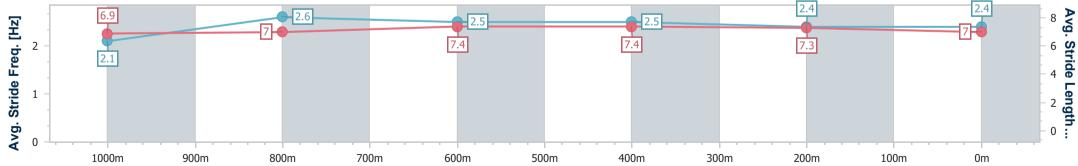
Race 5: GREAT NORTHERN Class 3 Plate - 1050m 16 March 2024 - 15:37



Track Rating: Soft 5, Weather: Showers, Rail Position: +6m

Section	Overall	1000m	800m	600m	400m	200m				
Section Times	1:00.63 [2] (0:04.48)	0:56.15 [1] (0:10.99)	0:45.16 [2] (0:10.90)	0:34.26 [1] (0:10.96)	0:23.30 [1] (0:11.26)	0:12.04 [2] (0:12.04)				
Average Speed [km/h]	40.2	65.3	66.4	65.7	63.9	59.9				
Top Speed [km/h]	56.9	68.4	67.9	66.4	65.6	62.8				
Avg. Dist. to Rail [m]	1.2	0.9	0.7	1.9	2.2	2.5				
Avg. Stride Freq. [Hz]	2.1	2.6	2.5	2.5	2.4	2.4				
Avg. Stride Length [m]	6.9	7.0	7.4	7.4	7.3	7.0				





Report Created: Wed 27 March 2024 16:55 GMT+10

[] Ranking at each section and finish

-:--- No data available at this section

NA No data available



Page 3/7

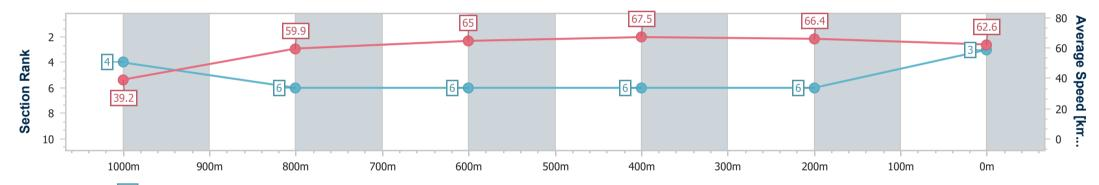
Horse/Jockey Name	Sundara	
Final Rank	3	
Fastest Section Time (Section)	0:04.60 (Overall)	Ũ
Top Speed [km/h] (Section)	68.6 (600m)	RACING
Race State	Finished	QUEENSLAND

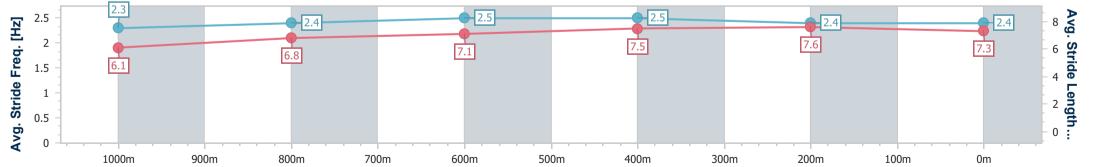
Race 5: GREAT NORTHERN Class 3 Plate - 1050m



16 March 2024 - 15:37 Track Rating: Soft 5, Weather: Showers, Rail Position: +6m

	Section	Overall	1000m	800m	600m	400m	200m
	Section Times	1:00.66 [3] (0:04.60)	0:56.06 [4] (0:11.95)	0:44.11 [6] (0:11.08)	0:33.03 [6] (0:10.66)	0:22.37 [6] (0:10.87)	0:11.50 [6] (0:11.50)
4	Average Speed [km/h]	39.2	59.9	65.0	67.5	66.4	62.6
	Top Speed [km/h]	54.4	63.5	66.3	68.6	68.1	65.2
	Avg. Dist. to Rail [m]	2.8	0.9	0.4	1.0	2.3	5.9
	Avg. Stride Freq. [Hz]	2.3	2.4	2.5	2.5	2.4	2.4
	Avg. Stride Length [m]	6.1	6.8	7.1	7.5	7.6	7.3





Report Created: Wed 27 March 2024 16:55 GMT+10

[] Ranking at each section and finish

-:--- No data available at this section

NA No data available



Page 4/7

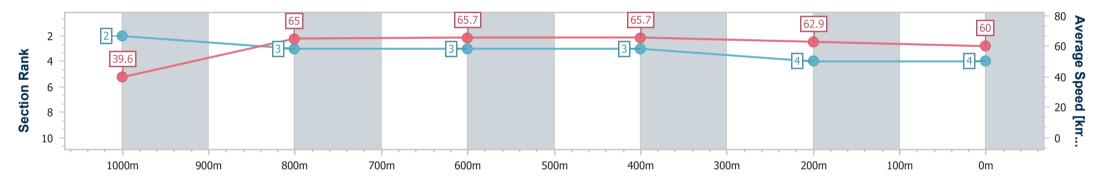
Horse/Jockey Name	Adamas Prince	
Final Rank	4	
Fastest Section Time (Section)	0:04.55 (Overall)	Ú
Top Speed [km/h] (Section)	67.6 (1000m)	RACING
Race State	Finished	QUEENSLAND

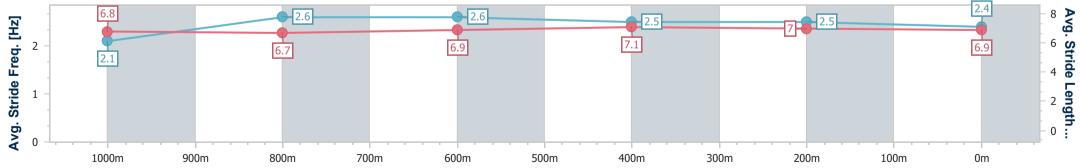
Race 5: GREAT NORTHERN Class 3 Plate - 1050m 16 March 2024 - 15:37



Track Rating: Soft 5, Weather: Showers, Rail Position: +6m

Section	Overall	1000m	800m	600m	400m	200m				
Section Times	1:00.98 [4] (0:04.55)	0:56.43 [2] (0:10.98)	0:45.45 [3] (0:11.04)	0:34.41 [3] (0:10.97)	0:23.44 [3] (0:11.46)	0:11.98 [4] (0:11.98)				
Average Speed [km/h]	39.6	65.0	65.7	65.7	62.9	60.0				
Top Speed [km/h]	56.2	67.6	67.5	66.6	65.2	62.7				
Avg. Dist. to Rail [m]	3.3	1.4	1.3	2.6	1.8	1.8				
Avg. Stride Freq. [Hz]	2.1	2.6	2.6	2.5	2.5	2.4				
Avg. Stride Length [m]	6.8	6.7	6.9	7.1	7.0	6.9				





Report Created: Wed 27 March 2024 16:55 GMT+10

[] Ranking at each section and finish

-:--- No data available at this section

NA No data available



Page 5/7

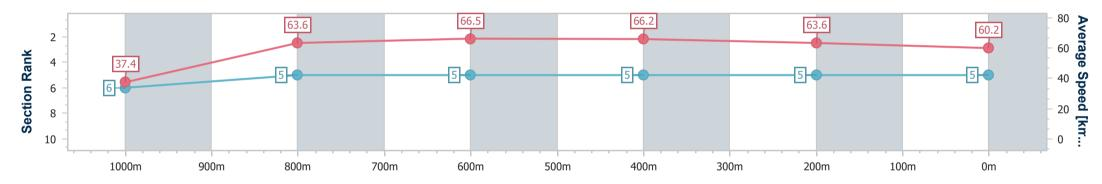
Horse/Jockey Name	Sweet Fantasy	
Final Rank	5	
Fastest Section Time (Section)	0:04.82 (Overall)	Ú
Top Speed [km/h] (Section)	68.5 (800m)	RACING
Race State	Finished	QUEENSLAND

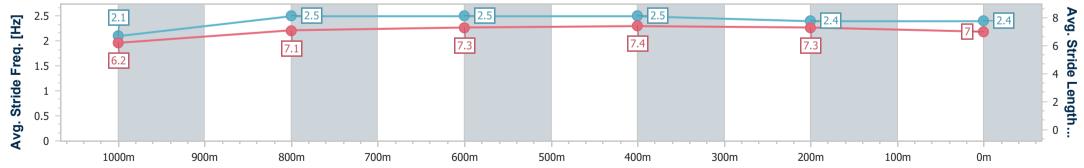
Race 5: GREAT NORTHERN Class 3 Plate - 1050m



16 March 2024 - 15:37 Track Rating: Soft 5, Weather: Showers, Rail Position: +6m

Section	Overall	1000m	800m	600m	400m	200m				
Section Times	1:01.11 [5] (0:04.82)	0:56.29 [6] (0:11.21)	0:45.08 [5] (0:10.88)	0:34.20 [5] (0:10.90)	0:23.30 [5] (0:11.33)	0:11.97 [5] (0:11.97)				
Average Speed [km/h]	37.4	63.6	66.5	66.2	63.6	60.2				
Top Speed [km/h]	57.5	67.8	68.5	67.4	64.5	62.9				
Avg. Dist. to Rail [m]	1.9	1.5	1.1	1.1	1.0	3.7				
Avg. Stride Freq. [Hz]	2.1	2.5	2.5	2.5	2.4	2.4				
Avg. Stride Length [m]	6.2	7.1	7.3	7.4	7.3	7.0				





Report Created: Wed 27 March 2024 16:55 GMT+10

[] Ranking at each section and finish

-:--- No data available at this section

NA No data available



Page 6/7

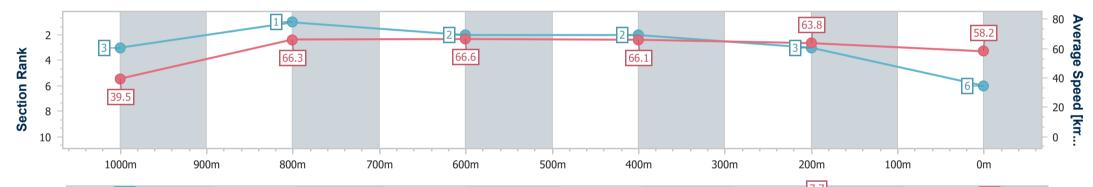
Horse/Jockey Name	Mr Tangles	
Final Rank	6	
Fastest Section Time (Section)	0:04.55 (Overall)	Ú
Top Speed [km/h] (Section)	70.7 (1000m)	RACING
Race State	Finished	QUEENSLAND

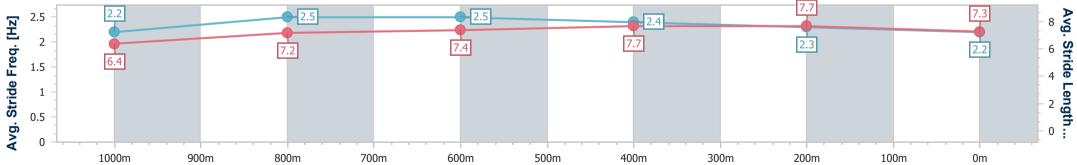
Race 5: GREAT NORTHERN Class 3 Plate - 1050m 16 March 2024 - 15:37



Track Rating: Soft 5, Weather: Showers, Rail Position: +6m

Section	Overall	1000m	800m	600m	400m	200m			
Section Times	1:01.12 [6] (0:04.55)	0:56.57 [3] (0:10.89)	0:45.68 [1] (0:11.11)	0:34.57 [2] (0:10.92)	0:23.65 [2] (0:11.29)	0:12.36 [3] (0:12.36)			
Average Speed [km/h]	39.5	66.3	66.6	66.1	63.8	58.2			
Top Speed [km/h]	58.4	70.7	70.6	67.7	65.9	60.6			
Avg. Dist. to Rail [m]	4.8	1.0	3.6	3.0	2.7	2.2			
Avg. Stride Freq. [Hz]	2.2	2.5	2.5	2.4	2.3	2.2			
Avg. Stride Length [m]	6.4	7.2	7.4	7.7	7.7	7.3			





Report Created: Wed 27 March 2024 16:55 GMT+10

[] Ranking at each section and finish

-:--- No data available at this section

NA No data available



Page 7/7