

Race 1: Great Northern Maiden Plate - 1200m

26 March 2024 - 13:45



Track Rating: Heavy 8, Weather: Showers, Rail Position: +8m

Section Field		5				Overall 1:12.98 (0:13.57)	1000m 0:59.41 (0:12.67)	800m 0:46.74 (0:12.62)	600m 0:34.12 (0:11.32)	400m 0:22.80 (0:10.98)	200m 0:11.82 (0:11.82)		Last 600m 0:34.12	
Rank	TAE	3 Horse/Jockey	Barrier	Top Speed [km/h]	Fastest Section							Margin		Distance Travelled [m]
1	5	JENNI SWENESEE	5	67.0	0:10.98	1:12.98 [1]	0:59.41 [1]	0:46.74 [1]	0:34.12 [1]	0:22.80 [1]	0:11.82 [1]	1:12.98	0:34.12	
		Justin Huxtable		600m	400m	(0:13.57)	(0:12.67)	(0:12.62)	(0:11.32)	(0:10.98)	(0:11.82)			
2	4	TOUR DE FIELD	4	65.9	0:11.21	1:13.42 [2]	0:59.52 [3]	0:46.96 [3]	0:34.37 [4]	0:22.88 [3]	0:11.67 [3]	2.61L	0:34.37	+3
		Justin Stanley		400m	400m	(0:13.90)	(0:12.56)	(0:12.59)	(0:11.49)	(0:11.21)	(0:11.67)			
3	3	MASONRY MAN	3	67.1	0:11.19	1:13.49 [3]	0:59.73 [2]	0:47.09 [2]	0:34.62 [2]	0:23.21 [2]	0:12.02 [2]	3.04L	0:34.62	+3
		Emily Lang		600m	400m	(0:13.76)	(0:12.64)	(0:12.47)	(0:11.41)	(0:11.19)	(0:12.02)			
4	1	FRESH START	1	63.9	0:11.65	1:14.92 [4]	1:00.83 [4]	0:48.43 [4]	0:35.90 [3]	0:24.24 [4]	0:12.59 [4]	11.43L	0:35.90	+4
		Tasha Chambers		400m	400m	(0:14.09)	(0:12.40)	(0:12.53)	(0:11.66)	(0:11.65)	(0:12.59)			

Scratched: Make Mine Diamonds (#6), Perfect Oak (#7), Juke Box Jimmy (#2)

Report Created: Wed 27 March 2024 15:00 GMT+1 (Note: Timing is based on position data)

- [] Ranking at each section and finish
- -:--- No data available at this section

NA No data available

SCN Saddle cloth number **DNF** Did not finish

DNT Did not track



Page 1/5

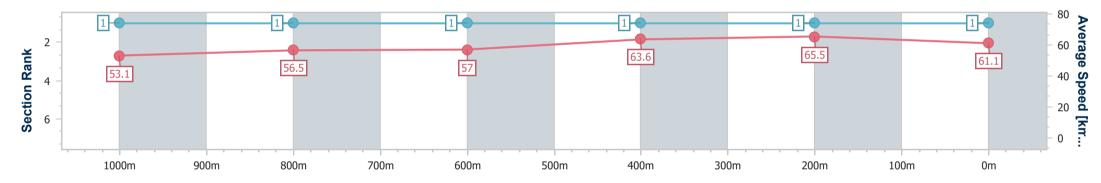
Horse/Jockey Name	Jenni Swenesee
Final Rank	1
Fastest Section Time (Section)	0:10.98 (400m)
Top Speed [km/h] (Section)	67.0 (600m)
Race State	Finished

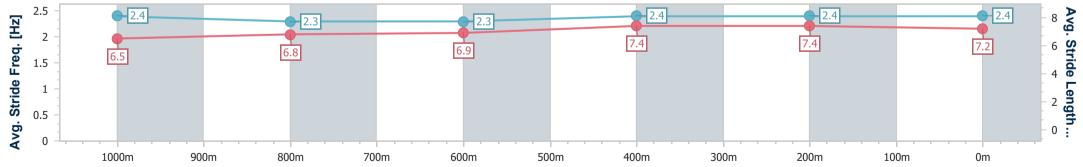
Race 1: Great Northern Maiden Plate - 1200m



26 March 2024 - 13:45 Track Rating: Heavy 8, Weather: Showers, Rail Position: +8m

Section	Overall	1000m	800m	600m	400m	200m
Section Times	1:12.98 [1] (0:13.57)	0:59.41 [1] (0:12.67)	0:46.74 [1] (0:12.62)	0:34.12 [1] (0:11.32)	0:22.80 [1] (0:10.98)	0:11.82 [1] (0:11.82)
Average Speed [km/h]	53.1	56.5	57.0	63.6	65.5	61.1
Top Speed [km/h]	60.6	58.5	58.6	67.0	66.7	64.6
Avg. Dist. to Rail [m]	3.4	1.2	0.9	2.2	2.6	3.6
Avg. Stride Freq. [Hz]	2.4	2.3	2.3	2.4	2.4	2.4
Avg. Stride Length [m]	6.5	6.8	6.9	7.4	7.4	7.2





Report Created: Wed 27 March 2024 15:00 GMT+10

[] Ranking at each section and finish

-:--- No data available at this section

NA No data available



Page 2/5

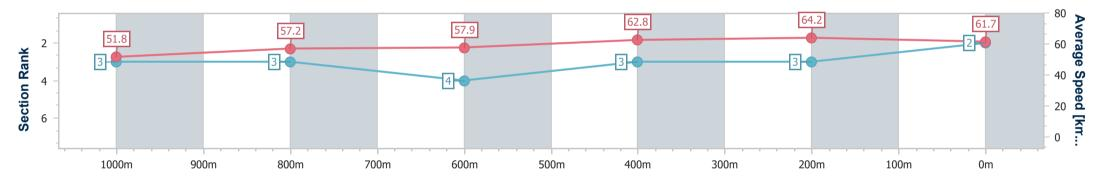
Horse/Jockey Name	Tour De Field	
Final Rank	2	
Fastest Section Time (Section)	0:11.21 (400m)	Ũ
Top Speed [km/h] (Section)	65.9 (400m)	RACING
Race State	Finished	QUEENSLAND

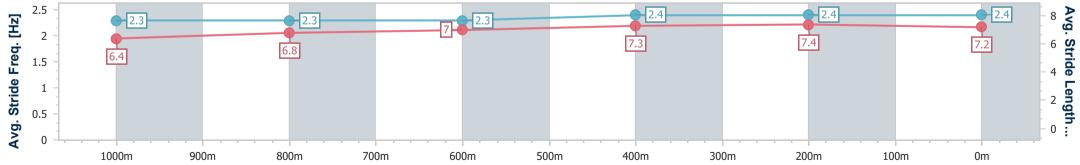
Race 1: Great Northern Maiden Plate - 1200m 26 March 2024 - 13:45



Track Rating: Heavy 8, Weather: Showers, Rail Position: +8m

Section	Overall	1000m	800m	600m	400m	200m				
Section Times	1:13.42 [2] (0:13.90)	0:59.52 [3] (0:12.56)	0:46.96 [3] (0:12.59)	0:34.37 [4] (0:11.49)	0:22.88 [3] (0:11.21)	0:11.67 [3] (0:11.67)				
Average Speed [km/h]	51.8	57.2	57.9	62.8	64.2	61.7				
Top Speed [km/h]	60.3	60.3	60.7	65.6	65.9	63.8				
Avg. Dist. to Rail [m]	2.3	0.4	1.5	2.5	3.3	3.8				
Avg. Stride Freq. [Hz]	2.3	2.3	2.3	2.4	2.4	2.4				
Avg. Stride Length [m]	6.4	6.8	7.0	7.3	7.4	7.2				





Report Created: Wed 27 March 2024 15:00 GMT+10

[] Ranking at each section and finish

-:--- No data available at this section

NA No data available



Page 3/5

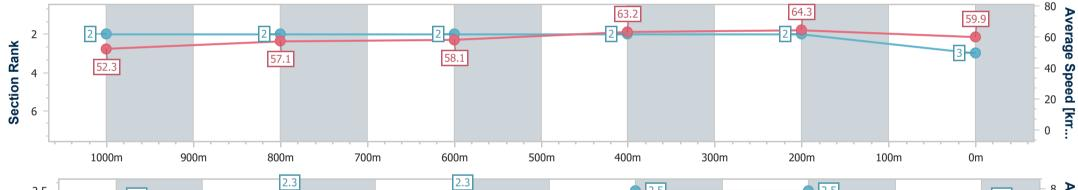
Horse/Jockey Name	Masonry Man				
Final Rank	3				
Fastest Section Time (Section)	0:11.19 (400m)				
Top Speed [km/h] (Section)	67.1 (600m)	RACING			
Race State	Finished	QUEENSLAND	Т		

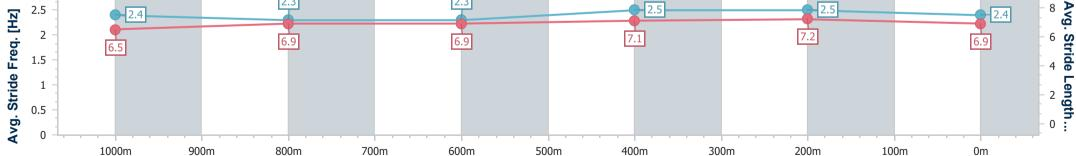
Race 1: Great Northern Maiden Plate - 1200m 26 March 2024 - 13:45



Track Rating: Heavy 8, Weather: Showers, Rail Position: +8m

Section	Overall	1000m	800m	600m	400m	200m
Section Times	1:13.49 [3] (0:13.76)	0:59.73 [2] (0:12.64)	0:47.09 [2] (0:12.47)	0:34.62 [2] (0:11.41)	0:23.21 [2] (0:11.19)	0:12.02 [2] (0:12.02)
Average Speed [km/h]	52.3	57.1	58.1	63.2	64.3	59.9
Top Speed [km/h]	59.3	59.2	61.4	67.1	66.0	62.3
Avg. Dist. to Rail [m]	1.3	0.3	1.0	2.7	4.3	5.0
Avg. Stride Freq. [Hz]	2.4	2.3	2.3	2.5	2.5	2.4
Avg. Stride Length [m]	6.5	6.9	6.9	7.1	7.2	6.9





Report Created: Wed 27 March 2024 15:00 GMT+10

[] Ranking at each section and finish

-:--- No data available at this section

NA No data available



Page 4/5

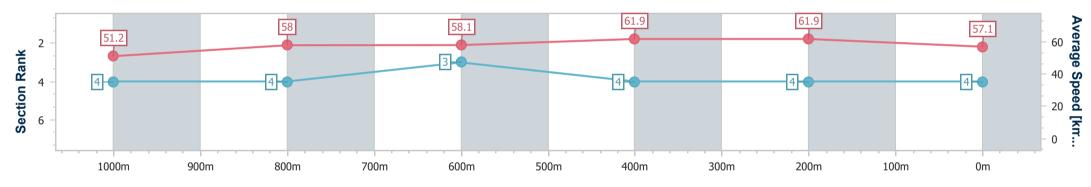
Horse/Jockey Name	Fresh Start	
Final Rank	4	\cap
Fastest Section Time (Section)	0:11.65 (400m)	Ú
Top Speed [km/h] (Section)	63.9 (400m)	RACING
Race State	Finished	QUEENSLAND

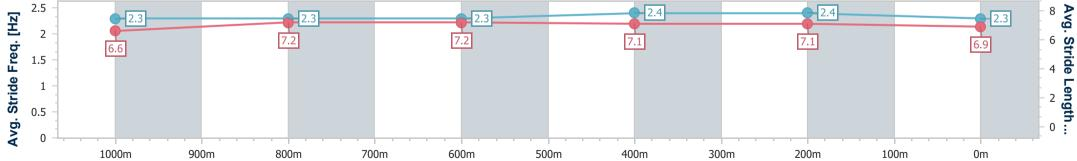
Race 1: Great Northern Maiden Plate - 1200m 26 March 2024 - 13:45



Track Rating: Heavy 8, Weather: Showers, Rail Position: +8m

Section	Overall	1000m	800m	600m	400m	200m				
Section Times	1:14.92 [4] (0:14.09)	1:00.83 [4] (0:12.40)	0:48.43 [4] (0:12.53)	0:35.90 [3] (0:11.66)	0:24.24 [4] (0:11.65)	0:12.59 [4] (0:12.59)				
Average Speed [km/h]	51.2	58.0	58.1	61.9	61.9	57.1				
Top Speed [km/h]	61.5	61.1	60.1	62.9	63.9	59.3				
Avg. Dist. to Rail [m]	2.0	0.3	1.6	3.4	3.9	3.8				
Avg. Stride Freq. [Hz]	2.3	2.3	2.3	2.4	2.4	2.3				
Avg. Stride Length [m]	6.6	7.2	7.2	7.1	7.1	6.9				





Report Created: Wed 27 March 2024 15:00 GMT+10

[] Ranking at each section and finish

-:--- No data available at this section

NA No data available



Page 5/5





Track Rating: Heavy 8, Weather: Showers, Rail Position: +8m

Section Field		5				Overall 1:25.30 (0:13.36)	1200m 1:11.94 (0:11.97)	1000m 0:59.97 (0:12.06)	800m 0:47.91 (0:12.36)	600m 0:35.55 (0:11.48)	400m 0:24.07 (0:11.56)	Last 600m 0:35.55	
Rank	TAE	3 Horse/Jockey	Barrier	Top Speed [km/h]	Fastest Section								Distance Travelled [m]
1	2	AWOL	2	64.8	0:11.47	1:25.30 [1]	1:11.94 [1]	0:59.97 [1]	0:47.91 [1]	0:35.54 [2]	0:24.07 [1]	0:35.54	
		Emily Lang		400m	600m	(0:13.36)	(0:11.97)	(0:12.06)	(0:12.37)	(0:11.47)	(0:11.56)		
2	4	DOLLAR DOLLAR	4	64.0	0:11.44	1:25.39 [2]	1:11.80 [3]	0:59.67 [4]	0:47.59 [3]	0:35.36 [3]	0:23.91 [4]	0:35.36	-3
		Ashley Butler		400m	400m	(0:13.59)	(0:12.13)	(0:12.08)	(0:12.23)	(0:11.45)	(0:11.44)		
3	6	STARHATTAN	6	64.9	0:11.37	1:25.40 [3]	1:11.80 [4]	0:59.77 [3]	0:47.55 [4]	0:35.36 [4]	0:23.99 [3]	0:35.36	+5
		Melea Castle		400m	600m	(0:13.60)	(0:12.03)	(0:12.22)	(0:12.19)	(0:11.37)	(0:11.55)		
4	5	KOTABHARU	5	64.3	0:11.37	1:25.44 [4]	1:11.62 [5]	0:59.50 [5]	0:47.45 [5]	0:35.25 [5]	0:23.88 [5]	0:35.25	-1
		Les Tilley		600m	600m	(0:13.82)	(0:12.12)	(0:12.05)	(0:12.20)	(0:11.37)	(0:11.55)		
5	7	TOP SPY	7	65.6	0:11.37	1:25.87 [5]	1:11.98 [6]	0:59.82 [6]	0:47.78 [6]	0:35.59 [6]	0:24.22 [6]	0:35.59	+1
		Justin Huxtable		400m	600m	(0:13.89)	(0:12.16)	(0:12.04)	(0:12.19)	(0:11.37)	(0:11.60)		
6	1	FIGHTING COMMANDO	1	64.1	0:11.53	1:25.94 [6]	1:12.58 [2]	1:00.59 [2]	0:48.47 [2]	0:36.19 [1]	0:24.66 [2]	0:36.19	+2
		Yvette Lewis		400m	600m	(0:13.36)	(0:11.99)	(0:12.12)	(0:12.28)	(0:11.53)	(0:11.73)		

Scratched: Antagoniser (#3)

Report Created: Wed 27 March 2024 15:04 GMT+1 (Note: Timing is based on position data)

- [] Ranking at each section and finish
- -:--- No data available at this section

NA No data available

SCN Saddle cloth number DNF Did not finish

NF Did not innisi

DNT Did not track



Page 1/8





Track Rating: Heavy 8, Weather: Showers, Rail Position: +8m

Section Field		5				200m 0:12.51 (0:12.51)			Last 600m 0:35.55	
Rank	TAE	B Horse/Jockey	Barrier	Top Speed [km/h]	Fastest Section		Margin			Distance Travelled [m]
1	2	AWOL	2	64.8	0:11.47	0:12.51 [1]	1:25.30		0:35.54	
		Emily Lang		400m	600m	(0:12.51)				
2	4	DOLLAR DOLLAR	4	64.0	0:11.44	0:12.47 [2]	0.54L		0:35.36	-3
		Ashley Butler		400m	400m	(0:12.47)				
3	6	STARHATTAN	6	64.9	0:11.37	0:12.44 [3]	0.57L		0:35.36	+5
		Melea Castle		400m	600m	(0:12.44)				
4	5	KOTABHARU	5	64.3	0:11.37	0:12.33 [5]	0.8L		0:35.25	-1
		Les Tilley		600m	600m	(0:12.33)				
5	7	TOP SPY	7	65.6	0:11.37	0:12.62 [6]	3.34L		0:35.59	+1
		Justin Huxtable		400m	600m	(0:12.62)				
6	1	FIGHTING COMMANDO	1	64.1	0:11.53	0:12.93 [4]	3.74L		0:36.19	+2
		Yvette Lewis		400m	600m	(0:12.93)				

Scratched: Antagoniser (#3)

Report Created: Wed 27 March 2024 15:04 GMT+1 (Note: Timing is based on position data)

- [] Ranking at each section and finish
- No data available at this section -0-----

NA No data available SCN Saddle cloth number DNF Did not finish

DNT

Did not track



Page 2/8

Horse/Jockey Name	Awol	
Final Rank	1	
Fastest Section Time (Section)	0:11.47 (600m)	Ũ
Top Speed [km/h] (Section)	64.8 (400m)	RACING
Race State	Finished	QUEENSLAND

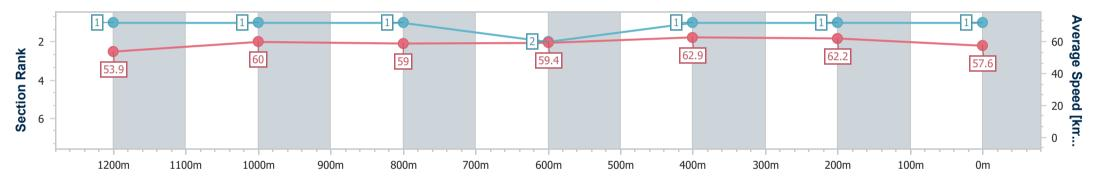


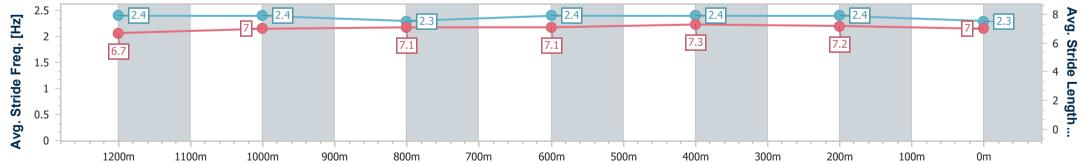
Page 3/8

Track Rating: Heavy 8, Weather: Showers, Rail Position: +8m

data processed by

Section	Overall	1200m	1000m	800m	600m	400m	200m
Section Times	1:25.30 [1] (0:13.36)	1:11.94 [1] (0:11.97)	0:59.97 [1] (0:12.06)	0:47.91 [1] (0:12.37)	0:35.54 [2] (0:11.47)	0:24.07 [1] (0:11.56)	0:12.51 [1] (0:12.51)
Average Speed [km/h]	53.9	60.0	59.0	59.4	62.9	62.2	57.6
Top Speed [km/h]	63.8	61.7	60.2	61.7	64.4	64.8	60.5
Avg. Dist. to Rail [m]	1.8	2.7	2.0	2.5	3.2	2.4	3.9
Avg. Stride Freq. [Hz]	2.4	2.4	2.3	2.4	2.4	2.4	2.3
Avg. Stride Length [m]	6.7	7.0	7.1	7.1	7.3	7.2	7.0





Report Created: Wed 27 March 2024 15:04 GMT+10

[] Ranking at each section and finish

-:--- No data available at this section

|--|

Horse/Jockey Name	Dollar Dollar	
Final Rank	2	
Fastest Section Time (Section)	0:11.44 (400m)	Ũ
Top Speed [km/h] (Section)	64.0 (400m)	RACING
Race State	Finished	QUEENSLAND

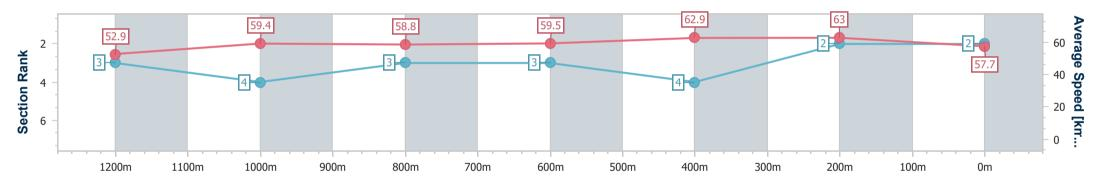


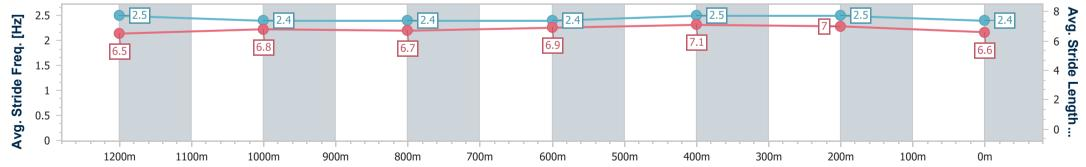
Page 4/8

data processed by

Track Rating: Heavy 8, Weather: Showers, Rail Position: +8m

Section	Overall	1200m	1000m	800m	600m	400m	200m		
Section Times	1:25.39 [2] (0:13.59)	1:11.80 [3] (0:12.13)	0:59.67 [4] (0:12.08)	0:47.59 [3] (0:12.23)	0:35.36 [3] (0:11.45)	0:23.91 [4] (0:11.44)	0:12.47 [2] (0:12.47)		
Average Speed [km/h]	52.9	59.4	58.8	59.5	62.9	63.0	57.7		
Top Speed [km/h]	60.9	61.1	59.8	60.7	63.7	64.0	60.1		
Avg. Dist. to Rail [m]	1.3	1.8	2.1	1.6	3.2	4.1	4.9		
Avg. Stride Freq. [Hz]	2.5	2.4	2.4	2.4	2.5	2.5	2.4		
Avg. Stride Length [m]	6.5	6.8	6.7	6.9	7.1	7.0	6.6		





Report Created: Wed 27 March 2024 15:04 GMT+10

[] Ranking at each section and finish

-:--- No data available at this section

T

Horse/Jockey Name	Starhattan	
Final Rank	3	
Fastest Section Time (Section)	0:11.37 (600m)	Ũ
Top Speed [km/h] (Section)	64.9 (400m)	RACING
Race State	Finished	QUEENSLAND

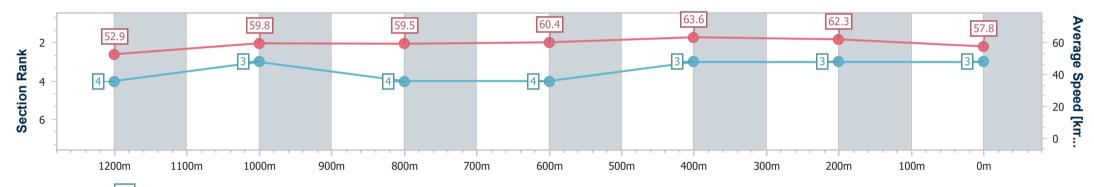


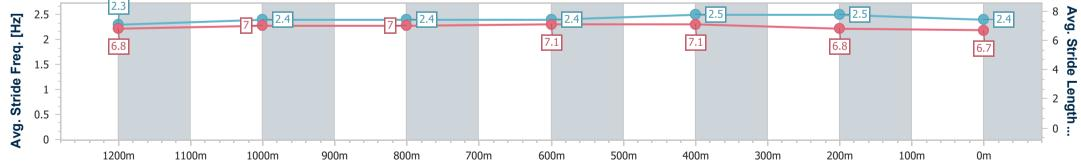
Page 5/8

data processed by

Track Rating: Heavy 8, Weather: Showers, Rail Position: +8m

Section	Overall	1200m	1000m	800m	600m	400m	200m
Section Times	1:25.40 [3] (0:13.60)	1:11.80 [4] (0:12.03)	0:59.77 [3] (0:12.22)	0:47.55 [4] (0:12.19)	0:35.36 [4] (0:11.37)	0:23.99 [3] (0:11.55)	0:12.44 [3] (0:12.44)
Average Speed [km/h]	52.9	59.8	59.5	60.4	63.6	62.3	57.8
Top Speed [km/h]	61.1	61.0	60.6	62.3	64.7	64.9	61.4
Avg. Dist. to Rail [m]	0.8	0.5	1.2	3.1	4.8	5.5	6.6
Avg. Stride Freq. [Hz]	2.3	2.4	2.4	2.4	2.5	2.5	2.4
Avg. Stride Length [m]	6.8	7.0	7.0	7.1	7.1	6.8	6.7





Report Created: Wed 27 March 2024 15:04 GMT+10

[] Ranking at each section and finish

-:--- No data available at this section

Horse/Jockey Name	Kotabharu	
Final Rank	4	
Fastest Section Time (Section)	0:11.37 (600m)	Ũ
Top Speed [km/h] (Section)	64.3 (600m)	RACING
Race State	Finished	QUEENSLAND

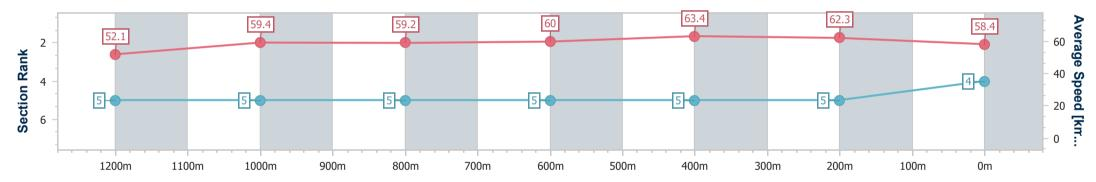


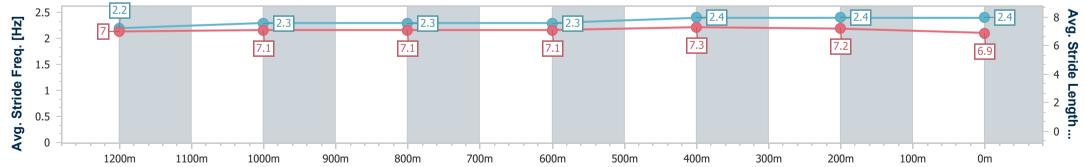
Page 6/8

data processed by

Track Rating: Heavy 8, Weather: Showers, Rail Position: +8m

Section	Overall	1200m	1000m	800m	600m	400m	200m
Section Times	1:25.44 [4] (0:13.82)	1:11.62 [5] (0:12.12)	0:59.50 [5] (0:12.05)	0:47.45 [5] (0:12.20)	0:35.25 [5] (0:11.37)	0:23.88 [5] (0:11.55)	0:12.33 [5] (0:12.33)
Average Speed [km/h]	52.1	59.4	59.2	60.0	63.4	62.3	58.4
Top Speed [km/h]	61.6	60.3	60.6	63.3	64.3	64.3	60.6
Avg. Dist. to Rail [m]	1.6	2.1	1.4	1.8	3.0	3.0	1.5
Avg. Stride Freq. [Hz]	2.2	2.3	2.3	2.3	2.4	2.4	2.4
Avg. Stride Length [m]	7.0	7.1	7.1	7.1	7.3	7.2	6.9





Report Created: Wed 27 March 2024 15:04 GMT+10

[] Ranking at each section and finish

-:--- No data available at this section

T

Horse/Jockey Name	Тор Ѕру	
Final Rank	5	
Fastest Section Time (Section)	0:11.37 (600m)	Ũ
Top Speed [km/h] (Section)	65.6 (400m)	RACING
Race State	Finished	QUEENSLAND

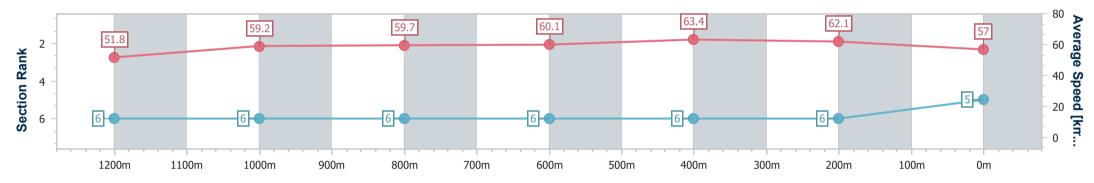


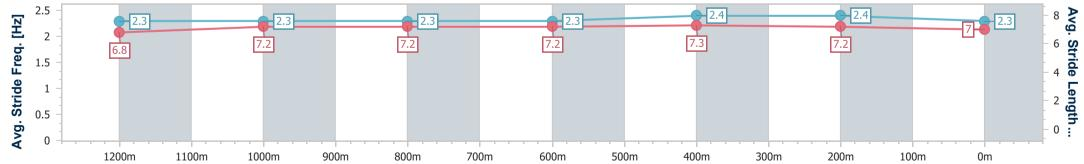
Page 7/8

data processed by

Track Rating: Heavy 8, Weather: Showers, Rail Position: +8m

Section	Overall	1200m	1000m	800m	600m	400m	200m
Section Times	1:25.87 [5] (0:13.89)	1:11.98 [6] (0:12.16)	0:59.82 [6] (0:12.04)	0:47.78 [6] (0:12.19)	0:35.59 [6] (0:11.37)	0:24.22 [6] (0:11.60)	0:12.62 [6] (0:12.62)
Average Speed [km/h]	51.8	59.2	59.7	60.1	63.4	62.1	57.0
Top Speed [km/h]	60.8	60.4	60.9	62.3	65.6	65.6	58.7
Avg. Dist. to Rail [m]	1.7	0.5	0.5	2.0	3.8	5.7	5.8
Avg. Stride Freq. [Hz]	2.3	2.3	2.3	2.3	2.4	2.4	2.3
Avg. Stride Length [m]	6.8	7.2	7.2	7.2	7.3	7.2	7.0





Report Created: Wed 27 March 2024 15:04 GMT+10

[] Ranking at each section and finish

-:--- No data available at this section

Horse/Jockey Name	Fighting Commando	
Final Rank	6	
Fastest Section Time (Section)	0:11.53 (600m)	Ũ
Top Speed [km/h] (Section)	64.1 (400m)	RACING
Race State	Finished	QUEENSLAND

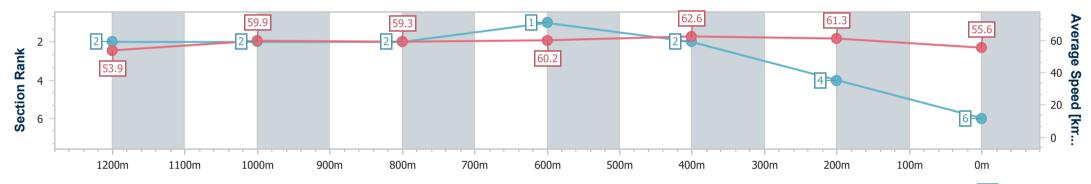


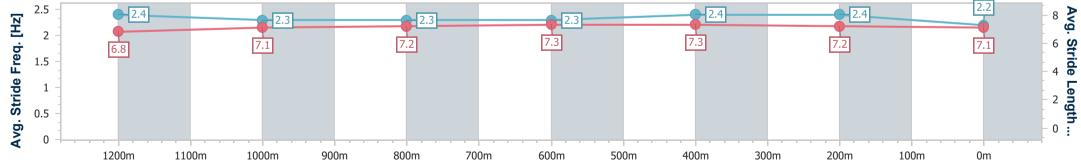
Page 8/8

data processed by

Track Rating: Heavy 8, Weather: Showers, Rail Position: +8m

Section	Overall	1200m	1000m	800m	600m	400m	200m
Section Times	1:25.94 [6] (0:13.36)	1:12.58 [2] (0:11.99)	1:00.59 [2] (0:12.12)	0:48.47 [2] (0:12.28)	0:36.19 [1] (0:11.53)	0:24.66 [2] (0:11.73)	0:12.93 [4] (0:12.93)
Average Speed [km/h]	53.9	59.9	59.3	60.2	62.6	61.3	55.6
Top Speed [km/h]	61.9	60.7	60.2	61.7	64.0	64.1	60.1
Avg. Dist. to Rail [m]	3.1	1.9	1.3	3.4	3.1	3.2	5.3
Avg. Stride Freq. [Hz]	2.4	2.3	2.3	2.3	2.4	2.4	2.2
Avg. Stride Length [m]	6.8	7.1	7.2	7.3	7.3	7.2	7.1





Report Created: Wed 27 March 2024 15:04 GMT+10

[] Ranking at each section and finish

-:--- No data available at this section



Race 3: A Days Graze Catering BM65 Handicap - 1600m

26 March 2024 - 14:56



Track Rating: Heavy 8, Weather: Showers, Rail Position: +8m

Section Field		5				Overall 1:39.40 (0:12.89)	1400m 1:26.51 (0:12.55)	1200m 1:13.96 (0:12.31)	1000m 1:01.65 (0:12.78)	800m 0:48.87 (0:12.44)	600m 0:36.43 (0:11.59)	400m 0:24.84 (0:12.04)	Last 600m 0:36.43	
Rank	TAE	B Horse/Jockey	Barrier	Top Speed [km/h]	Fastest Section									Distance Travelled [m]
1	2	DEVIL KICK	2	64.8	0:11.48	1:39.40 [1]	1:25.81 [4]	1:13.54 [4]	1:01.06 [4]	0:48.68 [4]	0:36.06 [4]	0:24.58 [4]	0:36.06	
		Yvette Lewis		600m	600m	(0:13.59)	(0:12.27)	(0:12.48)	(0:12.38)	(0:12.62)	(0:11.48)	(0:11.92)		
2	1	CLASS OF ROYALTY	1	64.1	0:11.54	1:39.65 [2]	1:26.42 [2]	1:14.03 [2]	1:01.50 [3]	0:48.97 [3]	0:36.44 [3]	0:24.90 [2]	0:36.44	+7
		Emily Lang		600m	600m	(0:13.23)	(0:12.39)	(0:12.53)	(0:12.53)	(0:12.53)	(0:11.54)	(0:11.87)		
3	5	POET'S DAY	5	64.4	0:11.59	1:39.71 [3]	1:26.82 [1]	1:14.27 [1]	1:01.96 [1]	0:49.18 [1]	0:36.74 [1]	0:25.15 [1]	0:36.74	+1
		Chris Whiteley		600m	600m	(0:12.89)	(0:12.55)	(0:12.31)	(0:12.78)	(0:12.44)	(0:11.59)	(0:12.04)		
4	4	MAJESTICS REQUEST	4	63.6	0:11.56	1:39.90 [4]	1:25.88 [6]	1:13.75 [6]	1:01.23 [6]	0:48.69 [6]	0:36.17 [6]	0:24.61 [6]	0:36.17	+0
		Ashley Butler		600m	600m	(0:14.02)	(0:12.13)	(0:12.52)	(0:12.54)	(0:12.52)	(0:11.56)	(0:11.82)		
5	6	ROY'S ROAD	6	63.4	0:11.68	1:39.90 [5]	1:26.48 [3]	1:14.23 [3]	1:01.96 [2]	0:49.37 [2]	0:36.78 [2]	0:25.10 [3]	0:36.78	+1
		Les Tilley		600m	600m	(0:13.42)	(0:12.25)	(0:12.27)	(0:12.59)	(0:12.59)	(0:11.68)	(0:11.99)		
6	3	SRINI	3	63.5	0:11.55	1:40.85 [6]	1:27.09 [5]	1:14.82 [5]	1:02.49 [5]	0:49.93 [5]	0:37.44 [5]	0:25.89 [5]	0:37.44	+5
		Justin Huxtable		600m	600m	(0:13.76)	(0:12.27)	(0:12.33)	(0:12.56)	(0:12.49)	(0:11.55)	(0:12.10)		

Scratched: Enterprise Phoenix (#7), Lenny Rocket (#8)

Report Created: Wed 27 March 2024 15:21 GMT+1 (Note: Timing is based on position data)

- [] Ranking at each section and finish
- -:--- No data available at this section

NA No data available

SCN Saddle cloth number DNF Did not finish

DNT Did not track



Page 1/8



Race 3: A Days Graze Catering BM65 Handicap - 1600m

26 March 2024 - 14:56



Track Rating: Heavy 8, Weather: Showers, Rail Position: +8m

Section Field		i				200m 0:12.80 (0:12.80)			Last 600m 0:36.43	
Rank	TAB	Horse/Jockey	Barrier	Top Speed [km/h]	Fastest Section		Margin			Distance Travelled [m]
1	2	DEVIL KICK	2	64.8	0:11.48	0:12.66 [3]	1:39.40		0:36.06	
		Yvette Lewis		600m	600m	(0:12.66)				
2	1	CLASS OF ROYALTY	1	64.1	0:11.54	0:13.03 [2]	1.46L		0:36.44	+7
		Emily Lang		600m	600m	(0:13.03)				
3	5	POET'S DAY	5	64.4	0:11.59	0:13.11 [1]	1.78L		0:36.74	+1
		Chris Whiteley		600m	600m	(0:13.11)				
4	4	MAJESTICS REQUEST	4	63.6	0:11.56	0:12.79 [6]	2.89L		0:36.17	+0
		Ashley Butler		600m	600m	(0:12.79)				
5	6	ROY'S ROAD	6	63.4	0:11.68	0:13.11 [4]	2.93L		0:36.78	+1
		Les Tilley		600m	600m	(0:13.11)				
6	3	SRINI	3	63.5	0:11.55	0:13.79 [5]	8.49L		0:37.44	+5
		Justin Huxtable		600m	600m	(0:13.79)				

Scratched: Enterprise Phoenix (#7), Lenny Rocket (#8)

Report Created: Wed 27 March 2024 15:21 GMT+1 (Note: Timing is based on position data)

- [] Ranking at each section and finish
- -:--- No data available at this section

NA No data available

SCN Saddle cloth number DNF Did not finish

DNT Did not track



Page 2/8

Horse/Jockey NameDevil KickFinal Rank1Fastest Section Time (Section)0:11.48 (600m)Top Speed [km/h] (Section)64.8 (600m)Race StateFinished

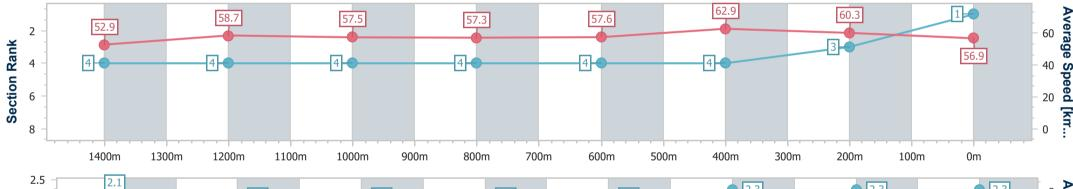
Rockhampton QLD Professional

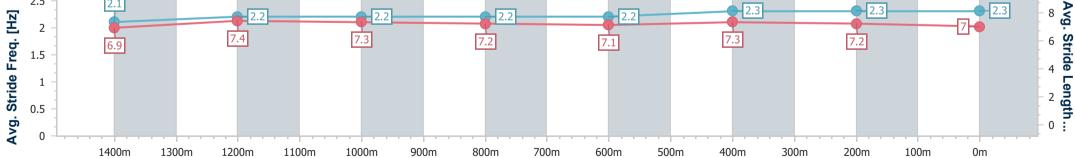
Race 3: A Days Graze Catering BM65 Handicap - 1600m



26 March 2024 - 14:56 Track Rating: Heavy 8, Weather: Showers, Rail Position: +8m

	Section	Overall	1400m	1200m	1000m	800m	600m	400m	200m		
	Section Times	1:39.40 [1] (0:13.59)	1:25.81 [4] (0:12.27)	1:13.54 [4] (0:12.48)	1:01.06 [4] (0:12.38)	0:48.68 [4] (0:12.62)	0:36.06 [4] (0:11.48)	0:24.58 [4] (0:11.92)	0:12.66 [3] (0:12.66)		
A	verage Speed [km/h]	52.9	58.7	57.5	57.3	57.6	62.9	60.3	56.9		
	Top Speed [km/h]	60.2	60.4	58.5	58.0	60.2	64.8	62.9	60.3		
	Avg. Dist. to Rail [m]	1.4	2.8	2.7	2.4	1.5	1.8	2.9	5.5		
	Avg. Stride Freq. [Hz]	2.1	2.2	2.2	2.2	2.2	2.3	2.3	2.3		
A	vg. Stride Length [m]	6.9	7.4	7.3	7.2	7.1	7.3	7.2	7.0		





Report Created: Wed 27 March 2024 15:21 GMT+10

[] Ranking at each section and finish

-:--- No data available at this section

NA No data available



Page 3/8

1	

Horse/Jockey NameClass Of RoyaltyFinal Rank2Fastest Section Time (Section)0:11.54 (600m)Top Speed [km/h] (Section)64.1 (600m)Race StateFinished

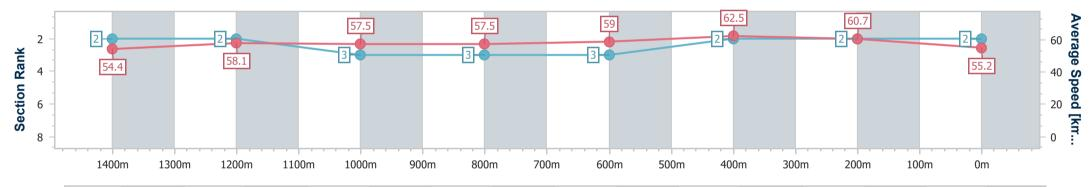
Rockhampton QLD Professional

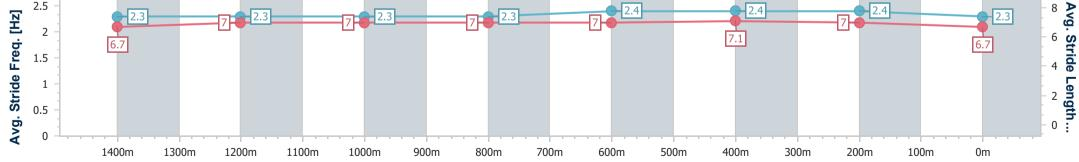
Race 3: A Days Graze Catering BM65 Handicap - 1600m



26 March 2024 - 14:56 Track Rating: Heavy 8, Weather: Showers, Rail Position: +8m

Section	Overall	1400m	1200m	1000m	800m	600m	400m	200m			
Section Times	1:39.65 [2] (0:13.23)	1:26.42 [2] (0:12.39)	1:14.03 [2] (0:12.53)	1:01.50 [3] (0:12.53)	0:48.97 [3] (0:12.53)	0:36.44 [3] (0:11.54)	0:24.90 [2] (0:11.87)	0:13.03 [2] (0:13.03)			
Average Speed [km/h]	54.4	58.1	57.5	57.5	59.0	62.5	60.7	55.2			
Top Speed [km/h]	60.2	59.8	58.5	58.7	61.9	64.1	63.5	57.7			
Avg. Dist. to Rail [m]	0.7	0.2	0.3	0.6	3.3	6.4	6.9	7.7			
Avg. Stride Freq. [Hz]	2.3	2.3	2.3	2.3	2.4	2.4	2.4	2.3			
Avg. Stride Length [m]	6.7	7.0	7.0	7.0	7.0	7.1	7.0	6.7			





Report Created: Wed 27 March 2024 15:21 GMT+10

[] Ranking at each section and finish

-:--- No data available at this section

NA No data available



Page 4/8

Horse/Jockey NamePoet's DayFinal Rank3Fastest Section Time (Section)0:11.59 (600m)Top Speed [km/h] (Section)64.4 (600m)Race StateFinished

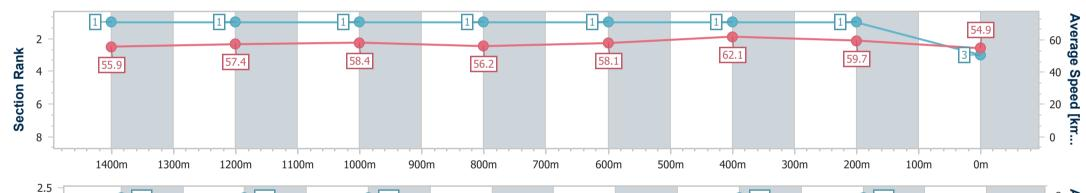
Rockhampton QLD Professional

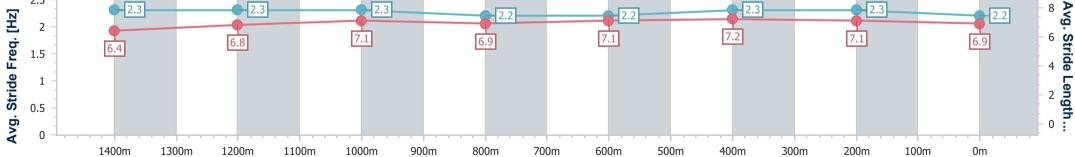
Race 3: A Days Graze Catering BM65 Handicap - 1600m



26 March 2024 - 14:56 Track Rating: Heavy 8, Weather: Showers, Rail Position: +8m

Section	Overall	1400m	1200m	1000m	800m	600m	400m	200m			
Section Times	es 1:39.71 [3] 1:26.82 (0:12.89) (0:12.5		1:14.27 [1] (0:12.31)	1:01.96 [1] (0:12.78)	0:49.18 [1] (0:12.44)	0:36.74 [1] (0:11.59)	0:25.15 [1] (0:12.04)	0:13.11 [1] (0:13.11)			
Average Speed [km/h]	55.9	57.4	58.4	56.2	58.1	62.1	59.7	54.9			
Top Speed [km/h]	62.0	59.3	59.8	57.8	62.0	64.4	62.3	56.7			
Avg. Dist. to Rail [m]	1.9	1.1	1.0	1.2	1.4	1.0	1.5	1.9			
Avg. Stride Freq. [Hz]	2.3	2.3	2.3	2.2	2.2	2.3	2.3	2.2			
Avg. Stride Length [m]	6.4	6.8	7.1	6.9	7.1	7.2	7.1	6.9			





Report Created: Wed 27 March 2024 15:21 GMT+10

[] Ranking at each section and finish

-:--- No data available at this section

NA No data available



Page 5/8

<u> </u>	

Horse/Jockey NameMajestics RequestFinal Rank4Fastest Section Time (Section)0:11.56 (600m)Top Speed [km/h] (Section)63.6 (600m)Race StateFinished

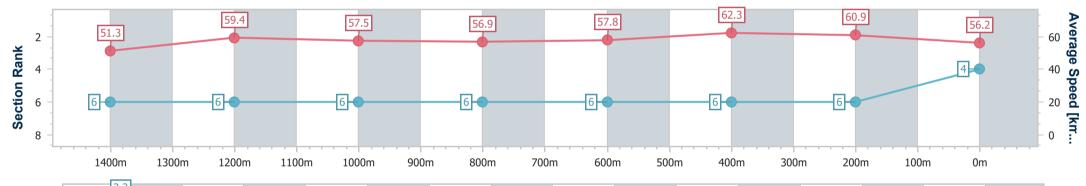
Rockhampton QLD Professional

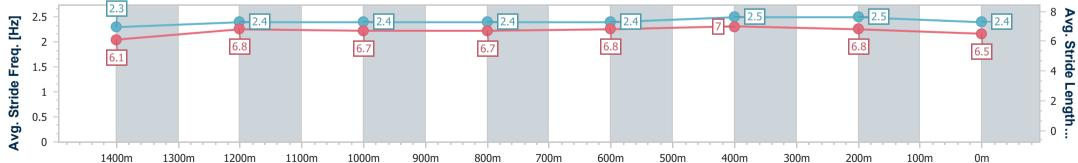
Race 3: A Days Graze Catering BM65 Handicap - 1600m



26 March 2024 - 14:56 Track Rating: Heavy 8, Weather: Showers, Rail Position: +8m

Section	Overall	1400m	1200m	1000m	800m	600m	400m	200m			
Section Times	1:39.90 [4] (0:14.02)	1:25.88 [6] (0:12.13)	1:13.75 [6] (0:12.52)	1:01.23 [6] (0:12.54)	0:48.69 [6] (0:12.52)	0:36.17 [6] (0:11.56)	0:24.61 [6] (0:11.82)	0:12.79 [6] (0:12.79)			
Average Speed [km/h]	51.3	59.4	57.5	56.9	57.8	62.3	60.9	56.2			
Top Speed [km/h]	58.8	61.6	58.7	58.2	60.0	63.6	62.5	58.8			
Avg. Dist. to Rail [m]	3.0	1.0	0.8	1.1	1.4	4.8	8.7	10.0			
Avg. Stride Freq. [Hz]	2.3	2.4	2.4	2.4	2.4	2.5	2.5	2.4			
Avg. Stride Length [m]	6.1	6.8	6.7	6.7	6.8	7.0	6.8	6.5			





Report Created: Wed 27 March 2024 15:21 GMT+10

[] Ranking at each section and finish

-:--- No data available at this section

NA No data available



Page 6/8

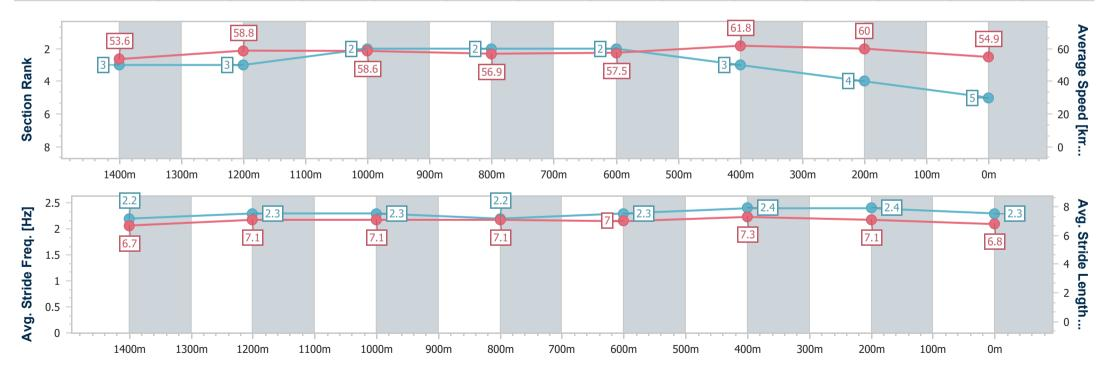
Horse/Jockey Name	Roy's Road	
Final Rank	5	
Fastest Section Time (Section)	0:11.68 (600m)	Ũ
Top Speed [km/h] (Section)	63.4 (600m)	RACING
Race State	Finished	QUEENSLAND

Race 3: A Days Graze Catering BM65 Handicap - 1600m



26 March 2024 - 14:56 Track Rating: Heavy 8, Weather: Showers, Rail Position: +8m

Section	Overall	1400m	1200m	1000m	800m	600m	400m	200m			
Section Times	1:39.90 [5] (0:13.42)	1:26.48 [3] (0:12.25)	1:14.23 [3] (0:12.27)	1:01.96 [2] (0:12.59)	0:49.37 [2] (0:12.59)	0:36.78 [2] (0:11.68)	0:25.10 [3] (0:11.99)	0:13.11 [4] (0:13.11)			
Average Speed [km/h]	53.6	58.8	58.6	56.9	57.5	61.8	60.0	54.9			
Top Speed [km/h]	60.3	60.2	59.9	58.9	59.8	63.4	62.8	57.4			
Avg. Dist. to Rail [m]	1.3	0.8	0.5	0.7	0.6	2.6	4.1	5.7			
Avg. Stride Freq. [Hz]	2.2	2.3	2.3	2.2	2.3	2.4	2.4	2.3			
Avg. Stride Length [m]	6.7	7.1	7.1	7.1	7.0	7.3	7.1	6.8			



Report Created: Wed 27 March 2024 15:21 GMT+10

[] Ranking at each section and finish

-:--- No data available at this section

NA No data available



Page 7/8

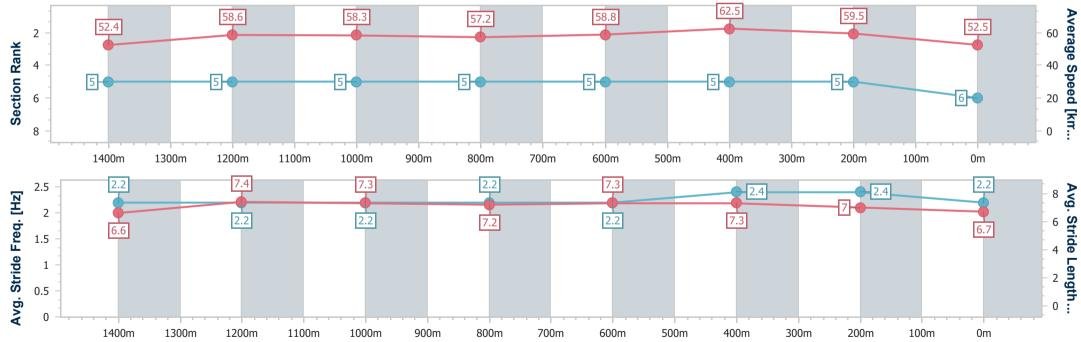
Horse/Jockey Name	Srini	
Final Rank	6	
Fastest Section Time (Section)	0:11.55 (600m)	Ũ
Top Speed [km/h] (Section)	63.5 (600m)	RACING
Race State	Finished	QUEENSLAND

Race 3: A Days Graze Catering BM65 Handicap - 1600m



26 March 2024 - 14:56 Track Rating: Heavy 8, Weather: Showers, Rail Position: +8m

Section	Overall	1400m	1200m	1000m	800m	600m	400m	200m			
Section Times	1:40.85 [6] (0:13.76)	1:27.09 [5] (0:12.27)	1:14.82 [5] (0:12.33)	1:02.49 [5] (0:12.56)	0:49.93 [5] (0:12.49)	0:37.44 [5] (0:11.55)	0:25.89 [5] (0:12.10)	0:13.79 [5] (0:13.79)			
Average Speed [km/h]	52.4	58.6	58.3	57.2	58.8	62.5	59.5	52.5			
Top Speed [km/h]	59.9	60.3	59.5	58.1	62.8	63.5	62.3	56.3			
Avg. Dist. to Rail [m]	1.1	1.1	1.1	0.9	2.5	5.2	6.2	7.0			
Avg. Stride Freq. [Hz]	2.2	2.2	2.2	2.2	2.2	2.4	2.4	2.2			
Avg. Stride Length [m]	6.6	7.4	7.3	7.2	7.3	7.3	7.0	6.7			



Report Created: Wed 27 March 2024 15:21 GMT+10

[] Ranking at each section and finish

-:--- No data available at this section

NA No data available



Page 8/8



Race 4: TAB BM60 Handicap - 1050m

26 March 2024 - 15:36



Track Rating: Heavy 8, Weather: Showers, Rail Position: +8m

Section Field						Overall 1:02.25 (0:04.33)	1000m 0:57.92 (0:11.51)	800m 0:46.41 (0:11.33)	600m 0:35.08 (0:11.14)	400m 0:23.94 (0:11.41)	200m 0:12.53 (0:12.53)		Last 600m 0:35.08	
Rank	TAB	Horse/Jockey	Barrier	Top Speed [km/h]	Fastest Section							Margin		Distance Travelled [m]
1	5	BENCOOLEN	5	67.2	0:04.38	1:02.25 [1]	0:57.87 [4]	0:46.20 [4]	0:34.80 [3]	0:23.81 [3]	0:12.53 [1]	1:02.25	0:34.80	
		Ashley Butler		400m	Overall	(0:04.38)	(0:11.67)	(0:11.40)	(0:10.99)	(0:11.28)	(0:12.53)			
2	2	FAY FAYE	2	66.9	0:04.36	1:02.65 [2]	0:58.29 [2]	0:46.78 [2]	0:35.26 [2]	0:24.23 [2]	0:12.78 [3]	2.33L	0:35.26	+5
		Yvette Lewis		600m	Overall	(0:04.36)	(0:11.51)	(0:11.52)	(0:11.03)	(0:11.45)	(0:12.78)			
3	8	LOVE MY LOUIS	8	66.1	0:04.33	1:02.92 [3]	0:58.59 [1]	0:47.08 [1]	0:35.75 [1]	0:24.61 [1]	0:13.08 [2]	3.9L	0:35.75	-4
		Melea Castle		600m	Overall	(0:04.33)	(0:11.51)	(0:11.33)	(0:11.14)	(0:11.53)	(0:13.08)			
4	6	FIGHT IN THE DOG	6	66.7	0:04.56	1:03.03 [4]	0:58.47 [5]	0:46.78 [5]	0:35.26 [5]	0:24.34 [5]	0:12.83 [5]	4.56L	0:35.26	+0
		Tasha Chambers		600m	Overall	(0:04.56)	(0:11.69)	(0:11.52)	(0:10.92)	(0:11.51)	(0:12.83)			
5	1	BOSTON CITY	1	66.6	0:04.38	1:03.38 [5]	0:59.00 [3]	0:47.40 [3]	0:35.74 [4]	0:24.72 [4]	0:13.03 [6]	6.61L	0:35.74	+6
		Justin Stanley		600m	Overall	(0:04.38)	(0:11.60)	(0:11.66)	(0:11.02)	(0:11.69)	(0:13.03)			
6	4	SANTORINI SUMMER	4	67.6	0:04.73	1:03.72 [6]	0:58.99 [7]	0:47.46 [6]	0:35.94 [6]	0:25.00 [6]	0:13.53 [4]	8.59L	0:35.94	+4
		Justin Huxtable		600m	Overall	(0:04.73)	(0:11.53)	(0:11.52)	(0:10.94)	(0:11.47)	(0:13.53)			
7	7	BLUE JACKET	7	66.1	0:04.70	1:04.03 [7]	0:59.33 [6]	0:47.62 [7]	0:35.93 [7]	0:24.85 [7]	0:13.16 [7]	10.44L	0:35.93	+5
		Les Tilley		600m	Overall	(0:04.70)	(0:11.71)	(0:11.69)	(0:11.08)	(0:11.69)	(0:13.16)			

Scratched: Mr Brose (#3)

Report Created: Wed 27 March 2024 15:30 GMT+1 (Note: Timing is based on position data)

- [] Ranking at each section and finish
- -:--- No data available at this section

NA No data available

SCN Saddle cloth number DNF Did not finish

INF Did not linis

DNT Did not track



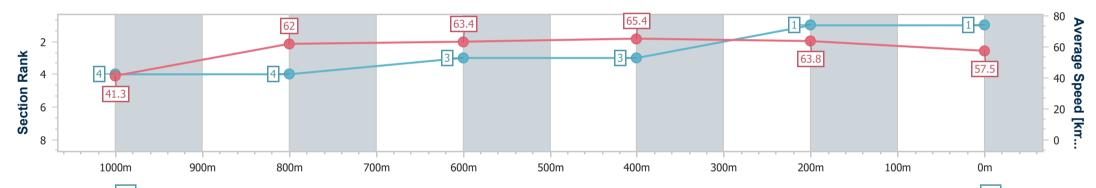
Page 1/8

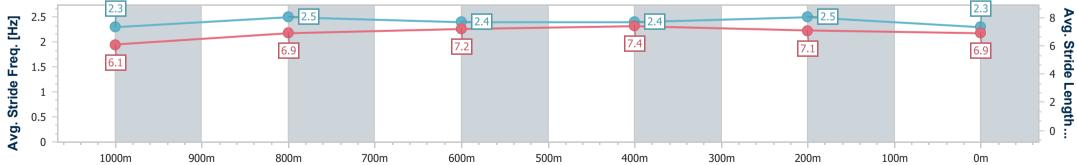
Horse/Jockey Name	Bencoolen		
Final Rank	1		Rockhampton QLD Professional
Fastest Section Time (Section)	0:04.38 (Overall)		Race 4: TAB BM60 Handicap - 1050m
Top Speed [km/h] (Section)	67.2 (400m)	RACING	26 March 2024 - 15:36
Race State	Finished	QUEENSLAND	Track Rating: Heavy 8, Weather: Showers, Rail Positic



ition: +8m

Section	Overall	1000m	800m	600m	400m	200m			
Section Times	1:02.25 [1] (0:04.38)	0:57.87 [4] (0:11.67)	0:46.20 [4] (0:11.40)	0:34.80 [3] (0:10.99)	0:23.81 [3] (0:11.28)	0:12.53 [1] (0:12.53)			
Average Speed [km/h]	41.3	62.0	63.4	65.4	63.8	57.5			
Top Speed [km/h]	57.8	63.2	64.5	66.6	67.2	60.4			
Avg. Dist. to Rail [m]	5.7	0.9	0.8	0.7	2.9	2.6			
Avg. Stride Freq. [Hz]	2.3	2.5	2.4	2.4	2.5	2.3			
Avg. Stride Length [m]	6.1	6.9	7.2	7.4	7.1	6.9			





Report Created: Wed 27 March 2024 15:30 GMT+10

Ranking at each section and finish 11

No data available at this section ------

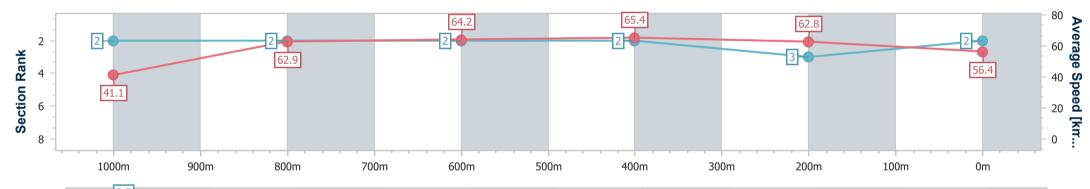
No data available NA

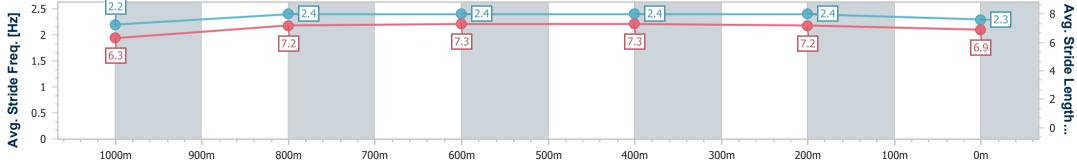


Page 2/8

	Horse/Jockey Name	Fay Faye			
	Final Rank	2		Rockhampton QLD Professional	
	Fastest Section Time (Section)	0:04.36 (Overall)	Ŭ	Race 4: TAB BM60 Handicap - 1050m	
	Top Speed [km/h] (Section)	66.9 (600m)		26 March 2024 - 15:36	Callaghan Park
	Race State	Finished	QUEENSLAND	Track Rating: Heavy 8, Weather: Showers, Rail Position: +8m	ROCKHAMPTON JOCKEY CLUB 555

Section	Overall	1000m	800m	600m	400m	200m			
Section Times	1:02.65 [2] (0:04.36)	0:58.29 [2] (0:11.51)	0:46.78 [2] (0:11.52)	0:35.26 [2] (0:11.03)	0:24.23 [2] (0:11.45)	0:12.78 [3] (0:12.78)			
Average Speed [km/h]	41.1	62.9	64.2	65.4	62.8	56.4			
Top Speed [km/h]	59.2	65.3	66.0	66.9	65.9	60.1			
Avg. Dist. to Rail [m]	3.8	1.0	3.4	4.3	5.6	6.0			
Avg. Stride Freq. [Hz]	2.2	2.4	2.4	2.4	2.4	2.3			
Avg. Stride Length [m]	6.3	7.2	7.3	7.3	7.2	6.9			





Page 3/8

data processed by

Report Created: Wed 27 March 2024 15:30 GMT+10

[] Ranking at each section and finish

-:--.- No data available at this section

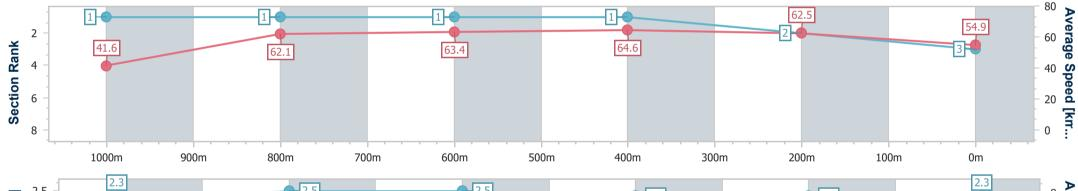
Horse/Jockey Name	Love My Louis		
Final Rank	3		
Fastest Section Time (Section)	0:04.33 (Overall)	U U	
Top Speed [km/h] (Section)	66.1 (600m)	RACING	
Race State	Finished	QUEENSLAND	Track

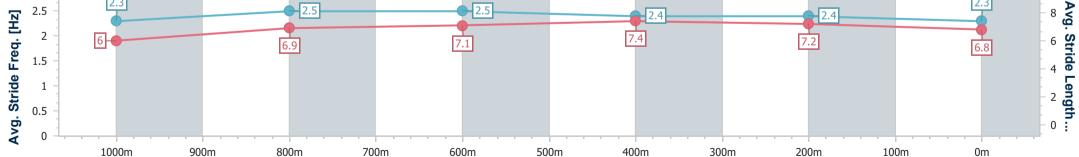
Race 4: TAB BM60 Handicap - 1050m 26 March 2024 - 15:36



Track Rating: Heavy 8, Weather: Showers, Rail Position: +8m

Section	Overall	1000m	800m	600m	400m	200m				
Section Times	1:02.92 [3] (0:04.33)	0:58.59 [1] (0:11.51)	0:47.08 [1] (0:11.33)	0:35.75 [1] (0:11.14)	0:24.61 [1] (0:11.53)	0:13.08 [2] (0:13.08)				
Average Speed [km/h]	41.6	62.1	63.4	64.6	62.5	54.9				
Top Speed [km/h]	56.5	64.1	64.4	66.1	65.1	59.5				
Avg. Dist. to Rail [m]	3.1	1.1	0.5	0.3	0.3	0.6				
Avg. Stride Freq. [Hz]	2.3	2.5	2.5	2.4	2.4	2.3				
Avg. Stride Length [m]	6.0	6.9	7.1	7.4	7.2	6.8				





Report Created: Wed 27 March 2024 15:30 GMT+10

[] Ranking at each section and finish

-:--- No data available at this section

NA No data available



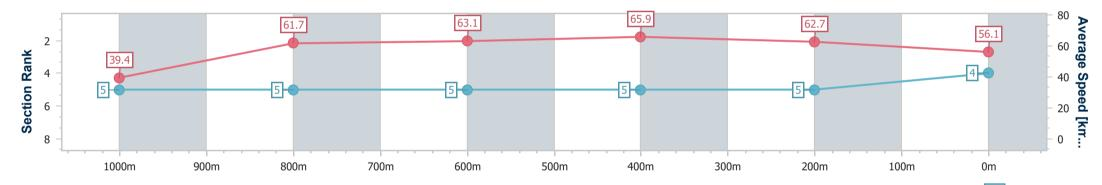
Page 4/8

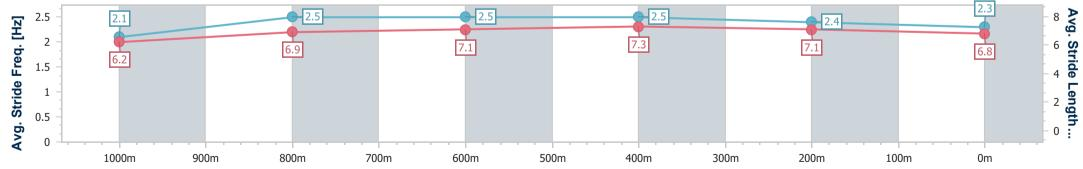
Horse/Jockey Name	Fight In The Dog		
Final Rank	4	\sim	Rockhampton QLD Professional
Fastest Section Time (Section)	0:04.56 (Overall)		Race 4: TAB BM60 Handicap - 1050m
Top Speed [km/h] (Section)	66.7 (600m)	RACING	26 March 2024 - 15:36
Race State	Finished	QUEENSLAND	Track Rating: Heavy 8, Weather: Showers, Rail Position: +



+8m

Section	Overall	1000m	800m	600m	400m	200m				
Section Times	1:03.03 [4] (0:04.56)	0:58.47 [5] (0:11.69)	0:46.78 [5] (0:11.52)	0:35.26 [5] (0:10.92)	0:24.34 [5] (0:11.51)	0:12.83 [5] (0:12.83)				
Average Speed [km/h]	39.4	61.7	63.1	65.9	62.7	56.1				
Top Speed [km/h]	55.0	63.8	65.7	66.7	66.0	59.3				
Avg. Dist. to Rail [m]	1.6	0.9	1.7	0.7	2.8	3.7				
Avg. Stride Freq. [Hz]	2.1	2.5	2.5	2.5	2.4	2.3				
Avg. Stride Length [m]	6.2	6.9	7.1	7.3	7.1	6.8				





Report Created: Wed 27 March 2024 15:30 GMT+10

Ranking at each section and finish 11

No data available at this section ------

No data available NA



Page 5/8

	Horse/Jockey Name	Boston City		
	Final Rank	5	\sim	Rockhampton QLD Profes
	Fastest Section Time (Section)	0:04.38 (Overall)		Race 4: TAB BM60 Handicap -
	Top Speed [km/h] (Section)	66.6 (600m)	RACING	26 March 2024 - 15:36
	Race State	Finished	QUEENSLAND	Track Rating: Heavy 8, Weather: Showers, F

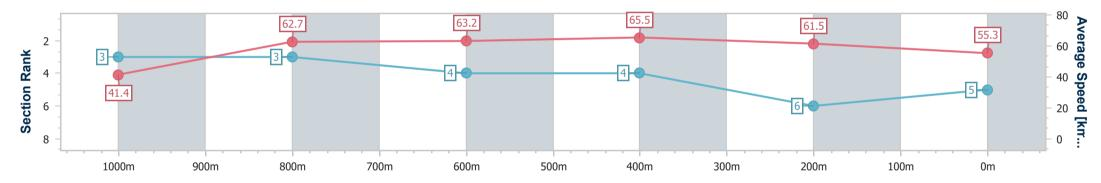
mpton QLD Professional

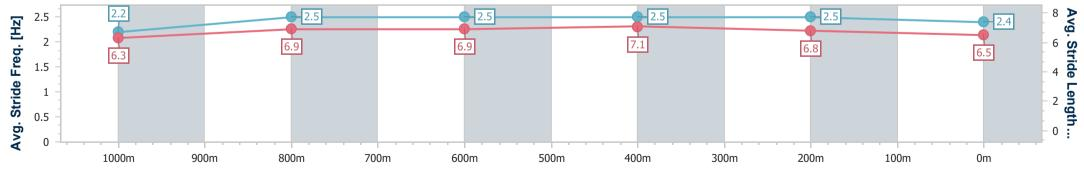
AB BM60 Handicap - 1050m



8, Weather: Showers, Rail Position: +8m

Section	Overall	1000m	800m	600m	400m	200m				
Section Times	1:03.38 [5] (0:04.38)	0:59.00 [3] (0:11.60)	0:47.40 [3] (0:11.66)	0:35.74 [4] (0:11.02)	0:24.72 [4] (0:11.69)	0:13.03 [6] (0:13.03)				
Average Speed [km/h]	41.4	62.7	63.2	65.5	61.5	55.3				
Top Speed [km/h]	57.3	65.5	64.3	66.6	65.3	58.2				
Avg. Dist. to Rail [m]	7.7	2.5	3.1	4.9	6.2	6.9				
Avg. Stride Freq. [Hz]	2.2	2.5	2.5	2.5	2.5	2.4				
Avg. Stride Length [m]	6.3	6.9	6.9	7.1	6.8	6.5				





Report Created: Wed 27 March 2024 15:30 GMT+10

Ranking at each section and finish 11

No data available at this section -0----

No data available NA



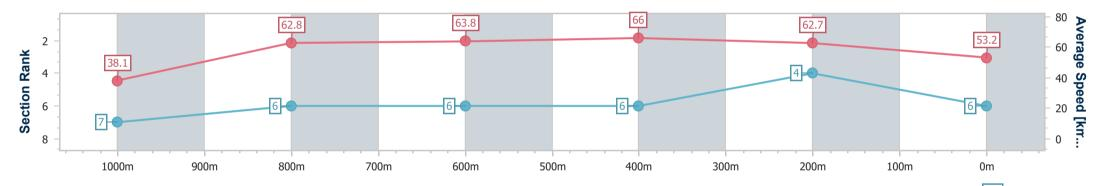
Page 6/8

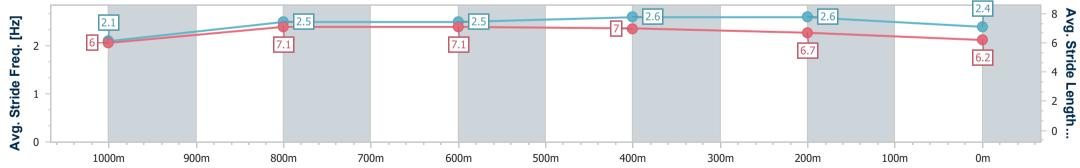
Horse/Jockey Name	Santorini Summer		
Final Rank	6		Rockhampton QLD Professional
Fastest Section Time (Section)	0:04.73 (Overall)	Ú	Race 4: TAB BM60 Handicap - 1050m
Top Speed [km/h] (Section)	67.6 (600m)	RACING	26 March 2024 - 15:36
Race State	Finished	QUEENSLAND	Track Rating: Heavy 8, Weather: Showers, Rail Positi



r: Showers, Rail Position: +8m

Section	Overall	1000m	800m	600m	400m	200m			
Section Times	1:03.72 [6] (0:04.73)	0:58.99 [7] (0:11.53)	0:47.46 [6] (0:11.52)	0:35.94 [6] (0:10.94)	0:25.00 [6] (0:11.47)	0:13.53 [4] (0:13.53)			
Average Speed [km/h]	38.1	62.8	63.8	66.0	62.7	53.2			
Top Speed [km/h]	55.2	64.9	65.9	67.6	65.9	60.1			
Avg. Dist. to Rail [m]	4.7	1.1	2.5	5.7	7.1	8.2			
Avg. Stride Freq. [Hz]	2.1	2.5	2.5	2.6	2.6	2.4			
Avg. Stride Length [m]	6.0	7.1	7.1	7.0	6.7	6.2			





Report Created: Wed 27 March 2024 15:30 GMT+10

Ranking at each section and finish 11

No data available at this section -0----

NA No data available



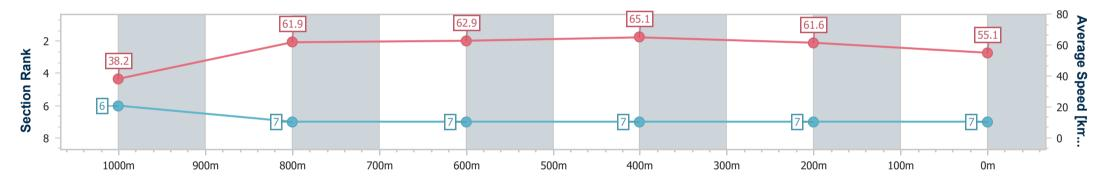
Page 7/8

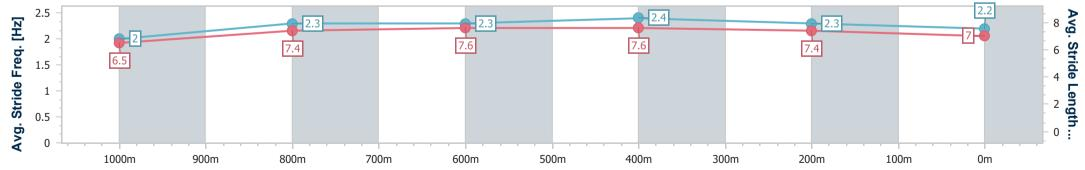
Horse/Jockey Name	Blue Jacket		
Final Rank	7	\sim	Rockhampton QLD Professional
Fastest Section Time (Section)	0:04.70 (Overall)		Race 4: TAB BM60 Handicap - 1050m
Top Speed [km/h] (Section)	66.1 (600m)	RACING	26 March 2024 - 15:36
Race State	Finished	QUEENSLAND	Track Rating: Heavy 8, Weather: Showers, Rail Posit



owers, Rail Position: +8m

Section	Overall	1000m	800m	600m	400m	200m			
Section Times	1:04.03 [7] (0:04.70)	0:59.33 [6] (0:11.71)	0:47.62 [7] (0:11.69)	0:35.93 [7] (0:11.08)	0:24.85 [7] (0:11.69)	0:13.16 [7] (0:13.16)			
Average Speed [km/h]	38.2	61.9	62.9	65.1	61.6	55.1			
Top Speed [km/h]	54.5	63.7	64.4	66.1	65.1	58.1			
Avg. Dist. to Rail [m]	5.4	1.4	2.8	4.3	5.7	5.6			
Avg. Stride Freq. [Hz]	2.0	2.3	2.3	2.4	2.3	2.2			
Avg. Stride Length [m]	6.5	7.4	7.6	7.6	7.4	7.0			





Report Created: Wed 27 March 2024 15:30 GMT+10

Ranking at each section and finish 11

No data available at this section -0----

NA No data available



Page 8/8





Track Rating: Heavy 8, Weather: Showers, Rail Position: +8m

Section Field		5				Overall 1:02.58 (0:04.45)	1000m 0:58.13 (0:11.54)	800m 0:46.59 (0:11.84)	600m 0:34.75 (0:11.15)	400m 0:23.60 (0:11.15)	200m 0:12.45 (0:12.45)		Last 600m 0:34.75	
Rank	TAE	3 Horse/Jockey	Barrier	Top Speed [km/h]	Fastest Section							Margin		Distance Travelled [m]
1	3	DESERT KOBY	3	66.7	0:04.45	1:02.58 [1]	0:58.13 [1]	0:46.59 [1]	0:34.75 [1]	0:23.60 [1]	0:12.45 [1]	1:02.58	0:34.75	
		Justin Huxtable		400m	Overall	(0:04.45)	(0:11.54)	(0:11.84)	(0:11.15)	(0:11.15)	(0:12.45)			
2	8	SHEZAPEARLER	8	67.1	0:04.56	1:02.81 [2]	0:58.25 [2]	0:46.53 [3]	0:34.93 [2]	0:23.76 [3]	0:12.21 [3]	1.4L	0:34.93	+1
		Emily Lang		600m	Overall	(0:04.56)	(0:11.72)	(0:11.60)	(0:11.17)	(0:11.55)	(0:12.21)			
3	4	ROBUST BOY	4	66.3	0:05.10	1:02.82 [3]	0:57.72 [5]	0:45.82 [5]	0:34.35 [5]	0:23.36 [4]	0:12.07 [4]	1.47L	0:34.35	-3
		Jackson Murphy		400m	Overall	(0:05.10)	(0:11.90)	(0:11.47)	(0:10.99)	(0:11.29)	(0:12.07)			
4	5	PARA PARK CHANCE	5	66.3	0:04.58	1:02.88 [4]	0:58.30 [3]	0:46.87 [2]	0:35.00 [3]	0:23.90 [2]	0:12.43 [2]	1.79L	0:35.00	+1
		Adam Sewell		600m	Overall	(0:04.58)	(0:11.43)	(0:11.87)	(0:11.10)	(0:11.47)	(0:12.43)			
5	9	HEDON'TWANTME	9	65.8	0:04.64	1:04.08 [5]	0:59.44 [4]	0:47.76 [4]	0:35.78 [4]	0:24.59 [5]	0:13.03 [5]	8.86L	0:35.78	-2
		Colin Lennon		600m	Overall	(0:04.64)	(0:11.68)	(0:11.98)	(0:11.19)	(0:11.56)	(0:13.03)			

Scratched: Divine Sienna (#6), Whitsunday Session (#7), Risky Investment (#2), Shadowen (#1)

Report Created: Wed 27 March 2024 15:34 GMT+1 (Note: Timing is based on position data)

- [] Ranking at each section and finish
- -:--- No data available at this section

NA No data available

SCN Saddle cloth number DNF Did not finish

DNT Did not track



Page 1/6

Horse/Jockey Name	Desert Koby	
Final Rank	1	\sim
Fastest Section Time (Section)	0:04.45 (Overall)	Ú
Top Speed [km/h] (Section)	66.7 (400m)	RACING
Race State	Finished	QUEENSLAND



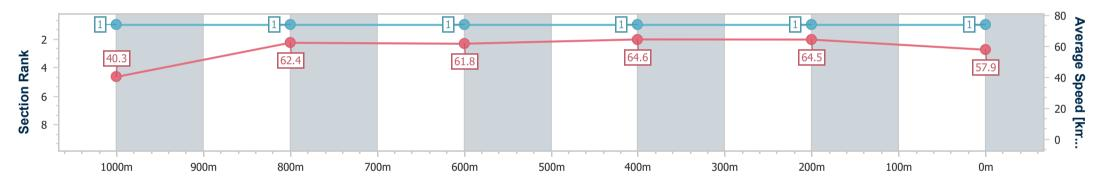
Page 2/6

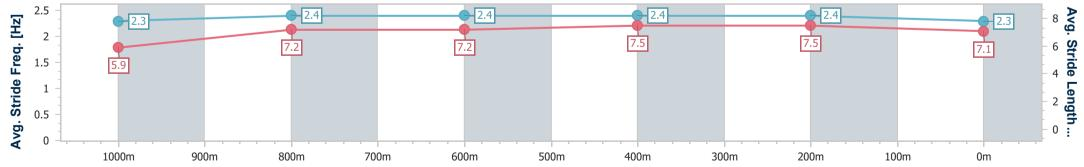
TRIPLESDATA

Track Rating: Heavy 8, Weather: Showers, Rail Position: +8m

data processed by

Section	Overall	1000m	800m	600m	400m	200m			
Section Times	1:02.58 [1] (0:04.45)	0:58.13 [1] (0:11.54)	0:46.59 [1] (0:11.84)	0:34.75 [1] (0:11.15)	0:23.60 [1] (0:11.15)	0:12.45 [1] (0:12.45)			
Average Speed [km/h]	40.3	62.4	61.8	64.6	64.5	57.9			
Top Speed [km/h]	59.5	63.4	62.9	66.5	66.7	61.5			
Avg. Dist. to Rail [m]	5.9	0.8	2.0	2.1	2.9	3.8			
Avg. Stride Freq. [Hz]	2.3	2.4	2.4	2.4	2.4	2.3			
Avg. Stride Length [m]	5.9	7.2	7.2	7.5	7.5	7.1			





Report Created: Wed 27 March 2024 15:34 GMT+10

[] Ranking at each section and finish

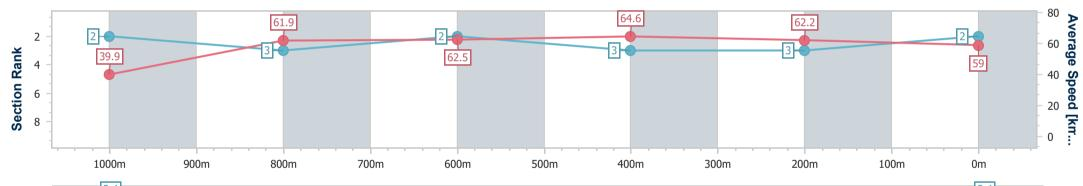
-:--- No data available at this section

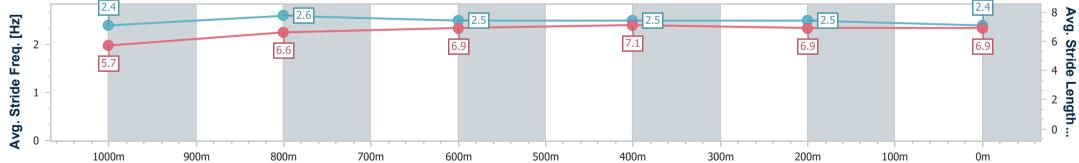
Horse/Jockey Name	Shezapearler	
Final Rank	2	
Fastest Section Time (Section)	0:04.56 (Overall)	Ũ
Top Speed [km/h] (Section)	67.1 (600m)	RACING
Race State	Finished	QUEENSLAND



Track Rating: Heavy 8, Weather: Showers, Rail Position: +8m

Section	Overall	1000m	800m	600m	400m	200m				
Section Times	1:02.81 [2] (0:04.56)	0:58.25 [2] (0:11.72)	0:46.53 [3] (0:11.60)	0:34.93 [2] (0:11.17)	0:23.76 [3] (0:11.55)	0:12.21 [3] (0:12.21)				
Average Speed [km/h]	39.9	61.9	62.5	64.6	62.2	59.0				
Top Speed [km/h]	58.1	63.0	65.4	67.1	65.5	61.1				
Avg. Dist. to Rail [m]	5.1	1.9	0.8	2.9	4.0	4.1				
Avg. Stride Freq. [Hz]	2.4	2.6	2.5	2.5	2.5	2.4				
Avg. Stride Length [m]	5.7	6.6	6.9	7.1	6.9	6.9				





Report Created: Wed 27 March 2024 15:34 GMT+10

[] Ranking at each section and finish

-:--- No data available at this section

NA No data available



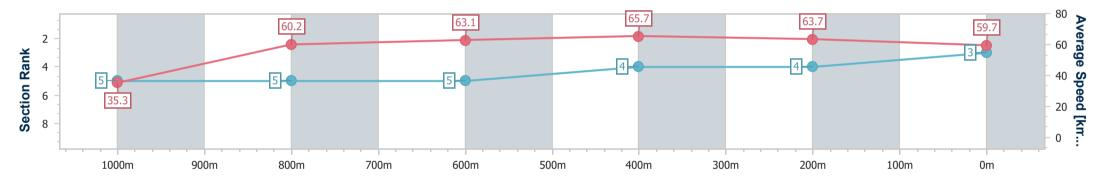
Page 3/6

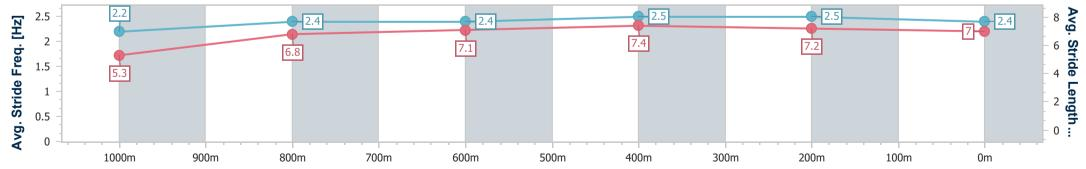
Horse/Jockey Name	Robust Boy	
Final Rank	3	
Fastest Section Time (Section)	0:05.10 (Overall)	Ú
Top Speed [km/h] (Section)	66.3 (400m)	RACING
Race State	Finished	QUEENSLAND



Track Rating: Heavy 8, Weather: Showers, Rail Position: +8m

Section	Overall	1000m	800m	600m	400m	200m				
Section Times	1:02.82 [3] (0:05.10)	0:57.72 [5] (0:11.90)	0:45.82 [5] (0:11.47)	0:34.35 [5] (0:10.99)	0:23.36 [4] (0:11.29)	0:12.07 [4] (0:12.07)				
Average Speed [km/h]	35.3	60.2	63.1	65.7	63.7	59.7				
Top Speed [km/h]	53.5	63.3	64.7	66.2	66.3	61.6				
Avg. Dist. to Rail [m]	4.4	1.0	1.0	2.5	5.6	6.8				
Avg. Stride Freq. [Hz]	2.2	2.4	2.4	2.5	2.5	2.4				
Avg. Stride Length [m]	5.3	6.8	7.1	7.4	7.2	7.0				





Report Created: Wed 27 March 2024 15:34 GMT+10

[] Ranking at each section and finish

-:--- No data available at this section

NA No data available



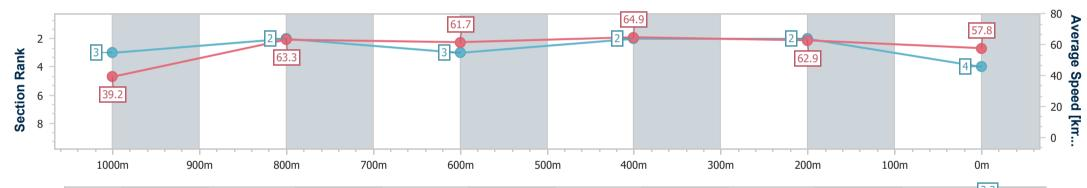
Page 4/6

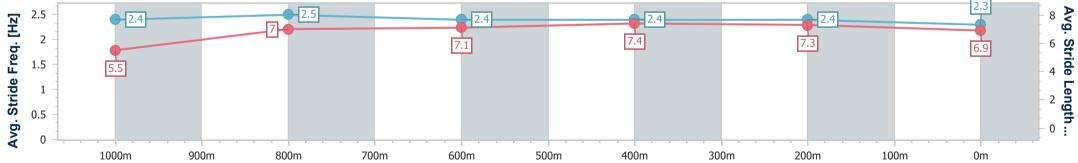
Horse/Jockey Name	Para Park Chance
Final Rank	4
Fastest Section Time (Section)	0:04.58 (Overall)
Top Speed [km/h] (Section)	66.3 (600m)
Race State	Finished



Track Rating: Heavy 8, Weather: Showers, Rail Position: +8m

Section	Overall	1000m	800m	600m	400m	200m				
Section Times	1:02.88 [4] (0:04.58)	0:58.30 [3] (0:11.43)	0:46.87 [2] (0:11.87)	0:35.00 [3] (0:11.10)	0:23.90 [2] (0:11.47)	0:12.43 [2] (0:12.43)				
Average Speed [km/h]	39.2	63.3	61.7	64.9	62.9	57.8				
Top Speed [km/h]	56.4	64.6	63.7	66.3	65.6	60.1				
Avg. Dist. to Rail [m]	4.1	0.9	2.2	3.0	3.7	3.6				
Avg. Stride Freq. [Hz]	2.4	2.5	2.4	2.4	2.4	2.3				
Avg. Stride Length [m]	5.5	7.0	7.1	7.4	7.3	6.9				





Report Created: Wed 27 March 2024 15:34 GMT+10

[] Ranking at each section and finish

-:--- No data available at this section

NA No data available



Page 5/6

|--|

Horse/Jockey Name	Hedon'twantme	
Final Rank	5	
Fastest Section Time (Section)	0:04.64 (Overall)	Ũ
Top Speed [km/h] (Section)	65.8 (600m)	RACING
Race State	Finished	QUEENSLAND



Page 6/6

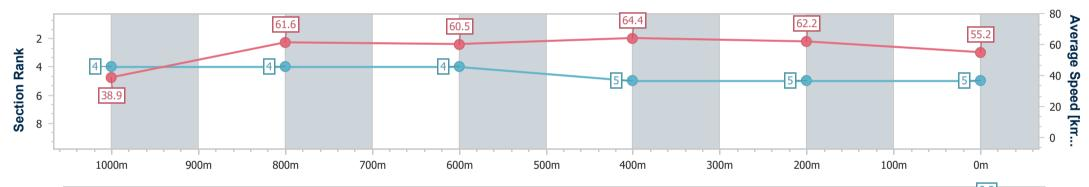
TRIPLESDATA

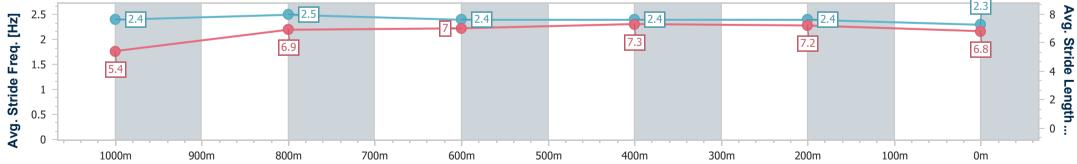
Track Rating: Heavy 8, Weather: Showers, Rail Position: +8m

data processed by

(1)

Section	Overall	1000m	800m	600m	400m	200m				
Section Times	1:04.08 [5] (0:04.64)	0:59.44 [4] (0:11.68)	0:47.76 [4] (0:11.98)	0:35.78 [4] (0:11.19)	0:24.59 [5] (0:11.56)	0:13.03 [5] (0:13.03)				
Average Speed [km/h]	38.9	61.6	60.5	64.4	62.2	55.2				
Top Speed [km/h]	57.7	63.1	60.9	65.8	64.6	58.6				
Avg. Dist. to Rail [m]	2.4	0.5	0.8	0.7	1.7	1.9				
Avg. Stride Freq. [Hz]	2.4	2.5	2.4	2.4	2.4	2.3				
Avg. Stride Length [m]	5.4	6.9	7.0	7.3	7.2	6.8				





Report Created: Wed 27 March 2024 15:34 GMT+10

[] Ranking at each section and finish

-:--- No data available at this section



Race 6: Save The Date Rocky Cup July 13 Maiden Handicap - 1500m

26 March 2024 - 16:53



Track Rating: Heavy 8, Weather: Showers, Rail Position: +8m

Sectio Field		s				Overall 1:32.75 (0:07.72)	1400m 1:25.03 (0:10.94)	1200m 1:14.09 (0:11.47)	1000m 1:02.62 (0:12.34)	800m 0:50.28 (0:12.82)	600m 0:37.46 (0:12.27)	400m 0:25.19 (0:12.48)	Last 600m 0:37.46	
Rank	TAE	B Horse/Jockey	Barrier	Top Speed [km/h]	Fastest Section									Distance Travelled [m]
1	8	YOUNG HENRY	8	65.3	0:07.72	1:32.75 [1]	1:25.03 [1]	1:13.83 [3]	1:02.30 [3]	0:49.93 [3]	0:37.10 [3]	0:24.94 [3]	0:37.10	
		Adam Sewell		1400m	Overall	(0:07.72)	(0:11.20)	(0:11.53)	(0:12.37)	(0:12.83)	(0:12.16)	(0:12.23)		
2	1	ISLE EIGHT	1	65.2	0:08.01	1:33.02 [2]	1:25.01 [6]	1:13.77 [5]	1:02.12 [5]	0:49.79 [5]	0:37.13 [5]	0:25.10 [4]	0:37.13	-3
		Yvette Lewis		1400m	Overall	(0:08.01)	(0:11.24)	(0:11.65)	(0:12.33)	(0:12.66)	(0:12.03)	(0:12.21)		
3	7	BANKONAJET	7	64.0	0:08.49	1:33.76 [3]	1:25.27 [9]	1:13.87 [9]	1:02.36 [9]	0:50.29 [7]	0:37.60 [7]	0:25.48 [7]	0:37.60	+2
		Tasha Chambers		1400m	Overall	(0:08.49)	(0:11.40)	(0:11.51)	(0:12.07)	(0:12.69)	(0:12.12)	(0:12.40)		
4	10	SUPER ROOSTER	10	68.4	0:07.76	1:33.84 [4]	1:26.08 [2]	1:15.14 [2]	1:03.61 [2]	0:51.18 [2]	0:38.38 [2]	0:26.24 [2]	0:38.38	+0
		Melea Castle		1400m	Overall	(0:07.76)	(0:10.94)	(0:11.53)	(0:12.43)	(0:12.80)	(0:12.14)	(0:12.52)		
5	9	READY TO GROOVE	9	63.5	0:08.22	1:34.49 [5]	1:26.27 [8]	1:14.82 [8]	1:03.14 [8]	0:50.66 [9]	0:38.07 [9]	0:25.96 [9]	0:38.07	+0
		Justin Stanley		1400m	Overall	(0:08.22)	(0:11.45)	(0:11.68)	(0:12.48)	(0:12.59)	(0:12.11)	(0:12.23)		
6	4	FRESH POWDER	4	65.9	0:07.91	1:34.66 [6]	1:26.75 [5]	1:15.63 [4]	1:04.07 [4]	0:51.60 [4]	0:38.78 [4]	0:26.53 [6]	0:38.78	+1
		Jackson Murphy		1400m	Overall	(0:07.91)	(0:11.12)	(0:11.56)	(0:12.47)	(0:12.82)	(0:12.25)	(0:12.58)		
7	5	NAVILLUS HELLFIRE	5	65.1	0:08.16	1:34.80 [7]	1:26.64 [7]	1:15.26 [7]	1:03.72 [7]	0:51.50 [6]	0:38.85 [6]	0:26.71 [5]	0:38.85	-1
		Les Tilley		1400m	Overall	(0:08.16)	(0:11.38)	(0:11.54)	(0:12.22)	(0:12.65)	(0:12.14)	(0:12.64)		
8	6	TIME TO GET READY	6	63.5	0:07.86	1:34.84 [8]	1:26.98 [4]	1:15.52 [6]	1:03.76 [6]	0:51.32 [8]	0:38.64 [8]	0:26.40 [8]	0:38.64	+0
		Chris Whiteley		1400m	Overall	(0:07.86)	(0:11.46)	(0:11.76)	(0:12.44)	(0:12.68)	(0:12.24)	(0:12.60)		
9	3	MASTER RICH	3	68.2	0:07.85	1:34.85 [9]	1:27.00 [3]	1:16.19 [1]	1:04.72 [1]	0:52.38 [1]	0:39.56 [1]	0:27.29 [1]	0:39.56	-2
		Ashley Butler		1400m	Overall	(0:07.85)	(0:10.81)	(0:11.47)	(0:12.34)	(0:12.82)	(0:12.27)	(0:12.87)		

Scratched: Masonry Man (#2)

Report Created: Wed 27 March 2024 15:38 GMT+1 (Note: Timing is based on position data)

- [] Ranking at each section and finish
- -:--- No data available at this section

- SCN Saddle cloth number DNF Did not finish
 - NT Did not treat
- **DNT** Did not track





Rockhampton QLD Professional

Race 6: Save The Date Rocky Cup July 13 Maiden Handicap - 1500m

26 March 2024 - 16:53



Track Rating: Heavy 8, Weather: Showers, Rail Position: +8m

Sectio Field		5				200m 0:12.71 (0:12.71)			Last 600m 0:37.46	
Rank	TAE	B Horse/Jockey	Barrier	Top Speed [km/h]	Fastest Section		Margin			Distance Travelled [m]
1	8	YOUNG HENRY	8	65.3	0:07.72	0:12.71 [1]	1:32.75		0:37.10	
		Adam Sewell		1400m	Overall	(0:12.71)				
2	1	ISLE EIGHT	1	65.2	0:08.01	0:12.89 [3]	1.58L		0:37.13	-3
		Yvette Lewis		1400m	Overall	(0:12.89)				
3	7	BANKONAJET	7	64.0	0:08.49	0:13.08 [5]	5.9L		0:37.60	+2
		Tasha Chambers		1400m	Overall	(0:13.08)				
4	10	SUPER ROOSTER	10	68.4	0:07.76	0:13.72 [2]	6.4L		0:38.38	+0
		Melea Castle		1400m	Overall	(0:13.72)				
5	9	READY TO GROOVE	9	63.5	0:08.22	0:13.73 [8]	10.22L		0:38.07	+0
		Justin Stanley		1400m	Overall	(0:13.73)				
6	4	FRESH POWDER	4	65.9	0:07.91	0:13.95 [6]	11.19L		0:38.78	+1
		Jackson Murphy		1400m	Overall	(0:13.95)				
7	5	NAVILLUS HELLFIRE	5	65.1	0:08.16	0:14.07 [7]	12L		0:38.85	-1
		Les Tilley		1400m	Overall	(0:14.07)				
8	6	TIME TO GET READY	6	63.5	0:07.86	0:13.80 [9]	12.25L		0:38.64	+0
		Chris Whiteley		1400m	Overall	(0:13.80)				
9	3	MASTER RICH	3	68.2	0:07.85	0:14.42 [4]	12.3L		0:39.56	-2
		Ashley Butler		1400m	Overall	(0:14.42)				

Scratched: Masonry Man (#2)

Report Created: Wed 27 March 2024 15:38 GMT+1 (Note: Timing is based on position data)

- [] Ranking at each section and finish
- No data available at this section -0-----

No data available NA

SCN Saddle cloth number DNF Did not finish

DNT

Did not track



Page 2/11

Horse/Jockey Name	Young Henry	
Final Rank	1	
Fastest Section Time (Section)	0:07.72 (Overall)	
Top Speed [km/h] (Section)	65.3 (1400m)	F
Race State	Finished	G



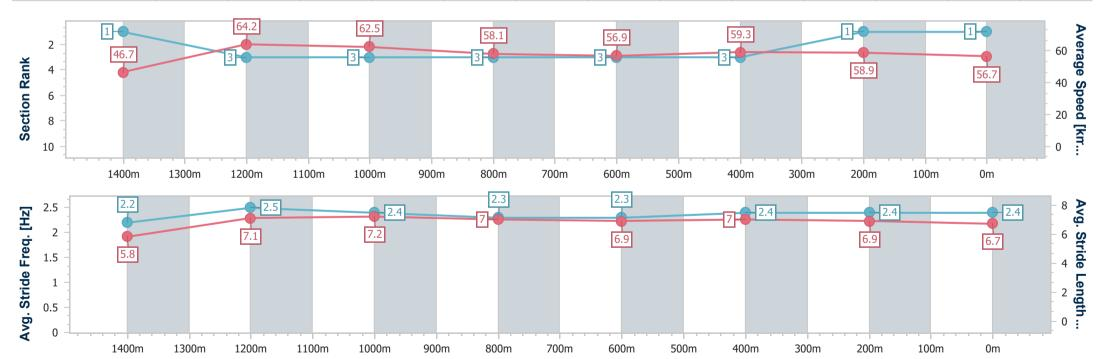
Page 3/11

data processed by

Track Rating: Heavy 8, Weather: Showers, Rail Position: +8m

Section	Overall	1400m	1200m	1000m	800m	600m	400m	200m			
Section Times	1:32.75 [1] (0:07.72)	1:25.03 [1] (0:11.20)	1:13.83 [3] (0:11.53)	1:02.30 [3] (0:12.37)	0:49.93 [3] (0:12.83)	0:37.10 [3] (0:12.16)	0:24.94 [3] (0:12.23)	0:12.71 [1] (0:12.71)			
Average Speed [km/h]	46.7	64.2	62.5	58.1	56.9	59.3	58.9	56.7			
Top Speed [km/h]	62.1	65.3	65.3	61.5	58.1	60.2	60.6	58.0			
Avg. Dist. to Rail [m]	4.0	0.9	0.8	0.5	1.8	2.5	5.4	6.0			
Avg. Stride Freq. [Hz]	2.2	2.5	2.4	2.3	2.3	2.4	2.4	2.4			
Avg. Stride Length [m]	5.8	7.1	7.2	7.0	6.9	7.0	6.9	6.7			

ACING



Report Created: Wed 27 March 2024 15:38 GMT+10

[] Ranking at each section and finish

-:--- No data available at this section

1	

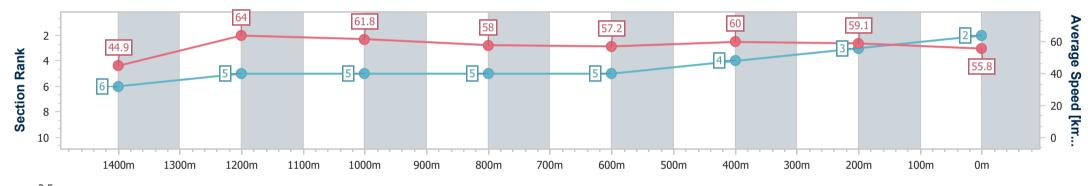
Horse/Jockey NameIsle EightFinal Rank2Fastest Section Time (Section)0:08.01 (Overall)Top Speed [km/h] (Section)65.2 (1400m)Race StateFinished

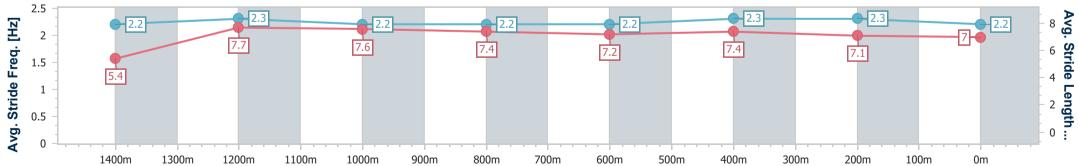
Rockhampton QLD Professional Race 6: Save The Date Rocky Cup July 13 Maiden Handicap 1500m 26 March 2024 - 16:53



Track Rating: Heavy 8, Weather: Showers, Rail Position: +8m

	Section	Overall	1400m	1200m	1000m	800m	600m	400m	200m
	Section Times	1:33.02 [2] (0:08.01)	1:25.01 [6] (0:11.24)	1:13.77 [5] (0:11.65)	1:02.12 [5] (0:12.33)	0:49.79 [5] (0:12.66)	0:37.13 [5] (0:12.03)	0:25.10 [4] (0:12.21)	0:12.89 [3] (0:12.89)
ŀ	Average Speed [km/h]	44.9	64.0	61.8	58.0	57.2	60.0	59.1	55.8
	Top Speed [km/h]	62.5	65.2	63.6	61.8	57.8	61.2	61.0	57.5
	Avg. Dist. to Rail [m]	1.4	1.6	0.8	1.0	1.2	3.1	6.9	8.0
	Avg. Stride Freq. [Hz]	2.2	2.3	2.2	2.2	2.2	2.3	2.3	2.2
A	vg. Stride Length [m]	5.4	7.7	7.6	7.4	7.2	7.4	7.1	7.0





Report Created: Wed 27 March 2024 15:38 GMT+10

[] Ranking at each section and finish

-:--- No data available at this section

NA No data available



Page 4/11

1	

Horse/Jockey NameBankonajetFinal Rank3Fastest Section Time (Section)0:08.49 (Overall)Top Speed [km/h] (Section)64.0 (1400m)Race StateFinished

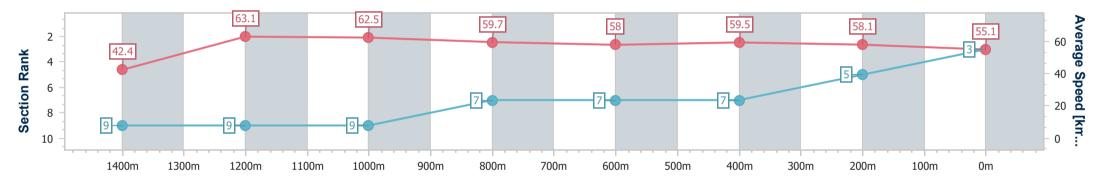


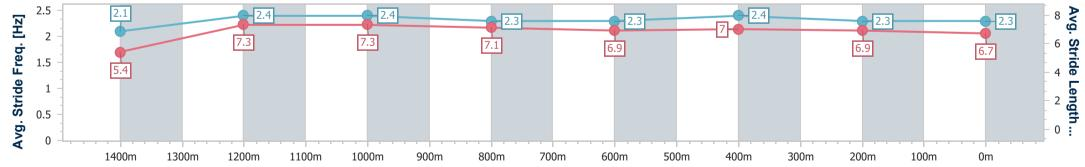
Rockhampton QLD Professional Race 6: Save The Date Rocky Cup July 13 Maiden Handicap -1500m 26 March 2024 - 16:53



Track Rating: Heavy 8, Weather: Showers, Rail Position: +8m

Section	Overall	1400m	1200m	1000m	800m	600m	400m	200m	
Section Times	1:33.76 [3] (0:08.49)	1:25.27 [9] (0:11.40)	1:13.87 [9] (0:11.51)	1:02.36 [9] (0:12.07)	0:50.29 [7] (0:12.69)	0:37.60 [7] (0:12.12)	0:25.48 [7] (0:12.40)	0:13.08 [5] (0:13.08)	
Average Speed [km/h]	42.4	63.1	62.5	59.7	58.0	59.5	58.1	55.1	
Top Speed [km/h]	63.3	64.0	63.7	63.0	58.7	60.1	58.8	58.0	
Avg. Dist. to Rail [m]	4.8	0.5	0.8	0.5	2.9	5.8	10.3	9.4	
Avg. Stride Freq. [Hz]	2.1	2.4	2.4	2.3	2.3	2.4	2.3	2.3	
Avg. Stride Length [m]	5.4	7.3	7.3	7.1	6.9	7.0	6.9	6.7	





Report Created: Wed 27 March 2024 15:38 GMT+10

[] Ranking at each section and finish

-:--.- No data available at this section

NA No data available



Page 5/11

Horse/Jockey NameSuper RoosterFinal Rank4Fastest Section Time (Section)0:07.76 (Overall)Top Speed [km/h] (Section)68.4 (1400m)Race StateFinished

Rockhampton QLD Professional Race 6: Save The Date Rocky Cup July 13 Maiden Handicap 1500m 26 March 2024 - 16:53

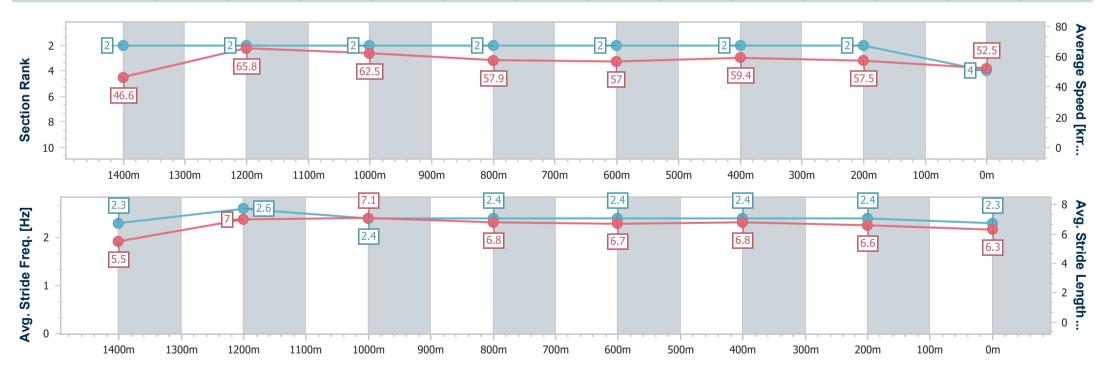


Page 6/11

Track Rating: Heavy 8, Weather: Showers, Rail Position: +8m

data processed by

Section	Overall	1400m	1200m	1000m	800m	600m	400m	200m			
Section Times	1:33.84 [4] (0:07.76)	1:26.08 [2] (0:10.94)	1:15.14 [2] (0:11.53)	1:03.61 [2] (0:12.43)	0:51.18 [2] (0:12.80)	0:38.38 [2] (0:12.14)	0:26.24 [2] (0:12.52)	0:13.72 [2] (0:13.72)			
Average Speed [km/h]	46.6	65.8	62.5	57.9	57.0	59.4	57.5	52.5			
Top Speed [km/h]	62.6	68.4	64.2	60.0	58.4	60.7	59.9	55.2			
Avg. Dist. to Rail [m]	7.6	3.6	0.2	0.3	1.8	3.0	4.2	5.2			
Avg. Stride Freq. [Hz]	2.3	2.6	2.4	2.4	2.4	2.4	2.4	2.3			
Avg. Stride Length [m]	5.5	7.0	7.1	6.8	6.7	6.8	6.6	6.3			



Report Created: Wed 27 March 2024 15:38 GMT+10

[] Ranking at each section and finish

-:--- No data available at this section

T

Horse/Jockey Name	Ready To Groove	
Final Rank	5	
Fastest Section Time (Section)	0:08.22 (Overall)	Ũ
Top Speed [km/h] (Section)	63.5 (1400m)	RACING
Race State	Finished	QUEENSLAND

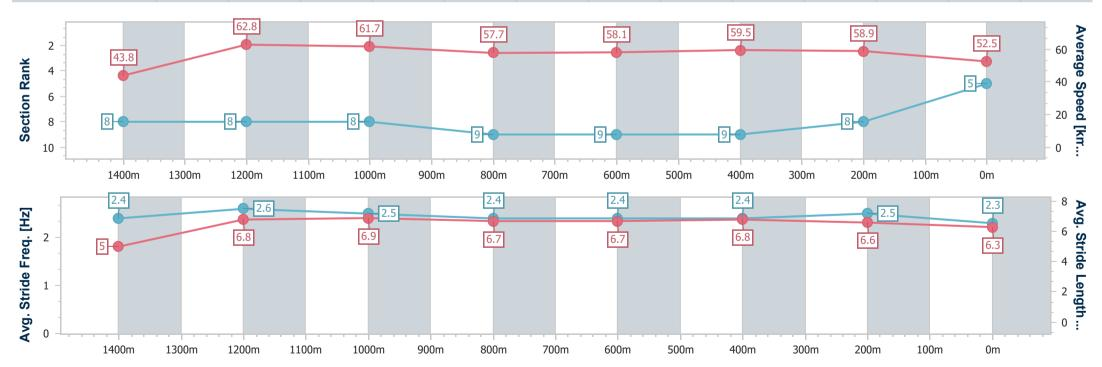


Page 7/11

data processed by

Track Rating: Heavy 8, Weather: Showers, Rail Position: +8m

Section	Overall	1400m	1200m	1000m	800m	600m	400m	200m			
Section Times	1:34.49 [5] (0:08.22)	1:26.27 [8] (0:11.45)	1:14.82 [8] (0:11.68)	1:03.14 [8] (0:12.48)	0:50.66 [9] (0:12.59)	0:38.07 [9] (0:12.11)	0:25.96 [9] (0:12.23)	0:13.73 [8] (0:13.73)			
Average Speed [km/h]	43.8	62.8	61.7	57.7	58.1	59.5	58.9	52.5			
Top Speed [km/h]	61.5	63.5	62.6	61.4	59.9	61.7	61.6	55.7			
Avg. Dist. to Rail [m]	1.5	1.1	0.8	0.4	2.0	4.3	5.3	6.0			
Avg. Stride Freq. [Hz]	2.4	2.6	2.5	2.4	2.4	2.4	2.5	2.3			
Avg. Stride Length [m]	5.0	6.8	6.9	6.7	6.7	6.8	6.6	6.3			



Report Created: Wed 27 March 2024 15:38 GMT+10

[] Ranking at each section and finish

-:--- No data available at this section

1	

Horse/Jockey NameFresh PowderFinal Rank6Fastest Section Time (Section)0:07.91 (Overall)Top Speed [km/h] (Section)65.9 (1400m)Race StateFinished

Rockhampton QLD Professional Race 6: Save The Date Rocky Cup July 13 Maiden Handicap 1500m 26 March 2024 - 16:53



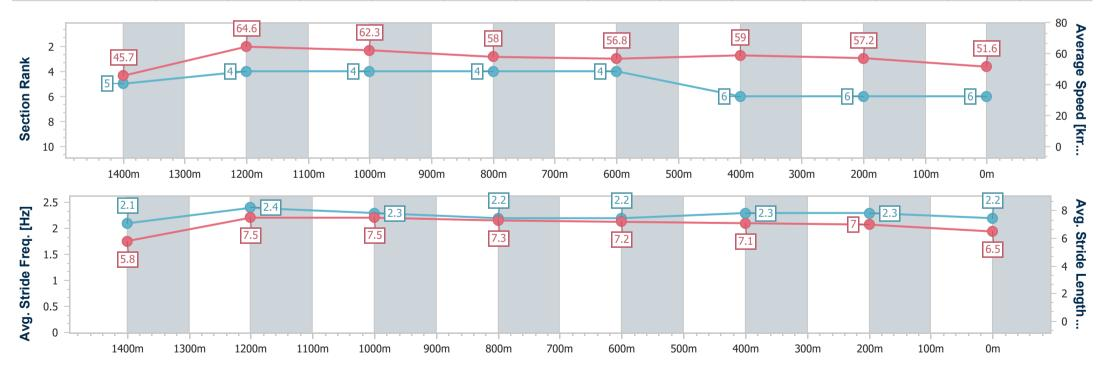
Page 8/11

TRIPLESDATA

Track Rating: Heavy 8, Weather: Showers, Rail Position: +8m

data processed by

Section	Overall	1400m	1200m	1000m	800m	600m	400m	200m			
Section Times	1:34.66 [6] (0:07.91)	1:26.75 [5] (0:11.12)	1:15.63 [4] (0:11.56)	1:04.07 [4] (0:12.47)	0:51.60 [4] (0:12.82)	0:38.78 [4] (0:12.25)	0:26.53 [6] (0:12.58)	0:13.95 [6] (0:13.95)			
Average Speed [km/h]	45.7	64.6	62.3	58.0	56.8	59.0	57.2	51.6			
Top Speed [km/h]	63.5	65.9	63.8	60.7	57.7	60.1	58.9	54.4			
Avg. Dist. to Rail [m]	5.0	1.6	0.6	0.5	1.8	4.9	8.0	8.1			
Avg. Stride Freq. [Hz]	2.1	2.4	2.3	2.2	2.2	2.3	2.3	2.2			
Avg. Stride Length [m]	5.8	7.5	7.5	7.3	7.2	7.1	7.0	6.5			



Report Created: Wed 27 March 2024 15:38 GMT+10

[] Ranking at each section and finish

-:--- No data available at this section

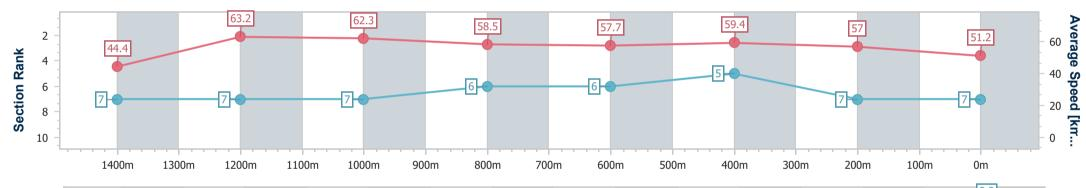
Horse/Jockey Name	Navillus Hellfire	
Final Rank	7	
Fastest Section Time (Section)	0:08.16 (Overall)	
Top Speed [km/h] (Section)	65.1 (1400m)	R
Race State	Finished	QL

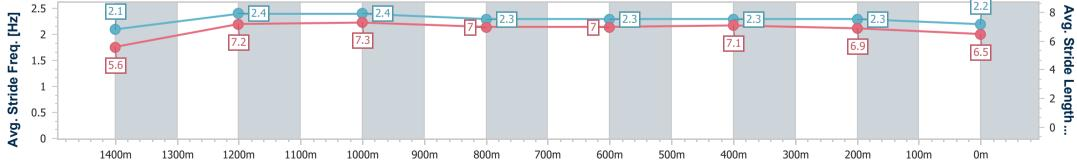


Track Rating: Heavy 8, Weather: Showers, Rail Position: +8m

Section	Overall	1400m	1200m	1000m	800m	600m	400m	200m			
Section Times	1:34.80 [7] (0:08.16)	1:26.64 [7] (0:11.38)	1:15.26 [7] (0:11.54)	1:03.72 [7] (0:12.22)	0:51.50 [6] (0:12.65)	0:38.85 [6] (0:12.14)	0:26.71 [5] (0:12.64)	0:14.07 [7] (0:14.07)			
Average Speed [km/h]	44.4	63.2	62.3	58.5	57.7	59.4	57.0	51.2			
Top Speed [km/h]	62.5	65.1	64.0	62.2	58.7	60.4	59.1	54.5			
Avg. Dist. to Rail [m]	6.1	0.6	0.6	1.0	1.8	4.2	8.0	8.3			
Avg. Stride Freq. [Hz]	2.1	2.4	2.4	2.3	2.3	2.3	2.3	2.2			
Avg. Stride Length [m]	5.6	7.2	7.3	7.0	7.0	7.1	6.9	6.5			

ACING





Report Created: Wed 27 March 2024 15:38 GMT+10

[] Ranking at each section and finish

-:--- No data available at this section

NA No data available



Page 9/11

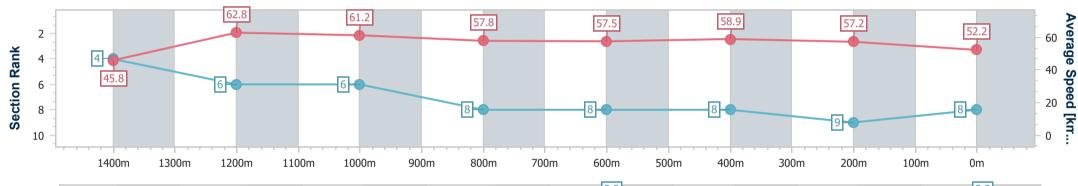
Horse/Jockey NameTime To Get ReadyFinal Rank8Fastest Section Time (Section)0:07.86 (Overall)Top Speed [km/h] (Section)63.5 (1400m)Race StateFinished

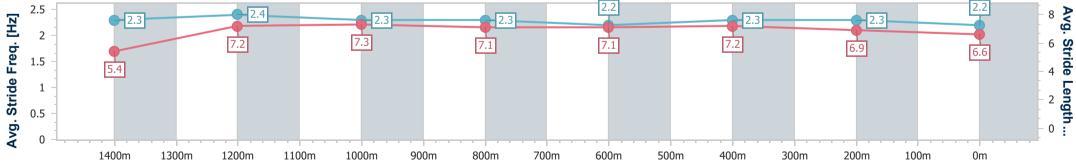
Rockhampton QLD Professional Race 6: Save The Date Rocky Cup July 13 Maiden Handicap 1500m 26 March 2024 - 16:53



Track Rating: Heavy 8, Weather: Showers, Rail Position: +8m

Section	Overall	1400m	1200m	1000m	800m	600m	400m	200m			
Section Times	1:34.84 [8] (0:07.86)	1:26.98 [4] (0:11.46)	1:15.52 [6] (0:11.76)	1:03.76 [6] (0:12.44)	0:51.32 [8] (0:12.68)	0:38.64 [8] (0:12.24)	0:26.40 [8] (0:12.60)	0:13.80 [9] (0:13.80)			
Average Speed [km/h]	45.8	62.8	61.2	57.8	57.5	58.9	57.2	52.2			
Top Speed [km/h]	61.5	63.5	61.9	60.7	58.0	59.6	59.4	54.5			
Avg. Dist. to Rail [m]	1.2	0.8	0.7	0.3	1.6	2.8	3.9	4.7			
Avg. Stride Freq. [Hz]	2.3	2.4	2.3	2.3	2.2	2.3	2.3	2.2			
Avg. Stride Length [m]	5.4	7.2	7.3	7.1	7.1	7.2	6.9	6.6			





Report Created: Wed 27 March 2024 15:38 GMT+10

[] Ranking at each section and finish

-:--- No data available at this section

NA No data available



Page 10/11

1	

Horse/Jockey Name	Master Rich	
Final Rank	9	
Fastest Section Time (Section)	0:07.85 (Overall)	Ũ
Top Speed [km/h] (Section)	68.2 (1400m)	RACING
Race State	Finished	QUEENSLAND

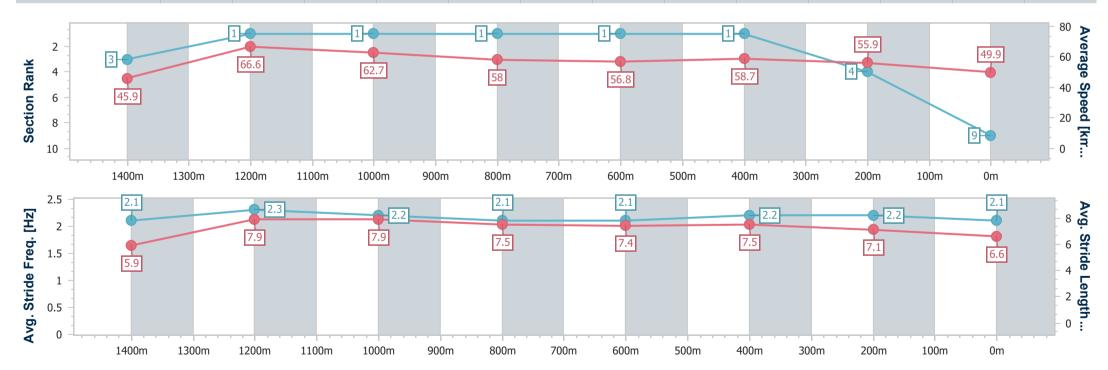


Page 11/11

data processed by

Track Rating: Heavy 8, Weather: Showers, Rail Position: +8m

Section	Overall	1400m	1200m	1000m	800m	600m	400m	200m			
Section Times	1:34.85 [9] (0:07.85)	1:27.00 [3] (0:10.81)	1:16.19 [1] (0:11.47)	1:04.72 [1] (0:12.34)	0:52.38 [1] (0:12.82)	0:39.56 [1] (0:12.27)	0:27.29 [1] (0:12.87)	0:14.42 [4] (0:14.42)			
Average Speed [km/h]	45.9	66.6	62.7	58.0	56.8	58.7	55.9	49.9			
Top Speed [km/h]	64.5	68.2	65.2	60.6	58.0	59.4	59.0	52.5			
Avg. Dist. to Rail [m]	6.5	2.4	0.9	1.0	1.3	2.1	2.4	2.7			
Avg. Stride Freq. [Hz]	2.1	2.3	2.2	2.1	2.1	2.2	2.2	2.1			
Avg. Stride Length [m]	5.9	7.9	7.9	7.5	7.4	7.5	7.1	6.6			



Report Created: Wed 27 March 2024 15:38 GMT+10

[] Ranking at each section and finish

-:--- No data available at this section





Track Rating: Heavy 8, Weather: Showers, Rail Position: +8m

Section Field		s				Overall 1:26.22 (0:12.83)	1200m 1:13.39 (0:11.33)	1000m 1:02.06 (0:11.99)	800m 0:50.07 (0:12.61)	600m 0:37.46 (0:12.09)	400m 0:25.37 (0:12.41)	Last 600m 0:37.46	
Rank	TA	B Horse/Jockey	Barrier	· Top Speed [km/h]	Fastest Section								Distance Travelled [m]
1	7	THE LAST SAGA	7	63.5	0:11.55	1:26.22 [1]	1:12.80 [7]	1:01.25 [7]	0:49.42 [6]	0:36.90 [6]	0:24.79 [7]	0:36.90	
		Jackson Murphy		Overall	1200m	(0:13.42)	(0:11.55)	(0:11.83)	(0:12.52)	(0:12.11)	(0:12.09)		
2	4	WHATJEUDOIN'	4	62.5	0:11.54	1:26.39 [2]	1:12.93 [8]	1:01.39 [8]	0:49.45 [8]	0:36.80 [8]	0:24.81 [8]	0:36.80	-1
		Melea Castle		1200m	1200m	(0:13.46)	(0:11.54)	(0:11.94)	(0:12.65)	(0:11.99)	(0:12.02)		
3	9	AZURE DE LAGO	9	64.1	0:11.47	1:26.64 [3]	1:13.75 [2]	1:02.28 [2]	0:50.25 [2]	0:37.74 [2]	0:25.71 [2]	0:37.74	+3
		Chris Whiteley		Overall	1200m	(0:12.89)	(0:11.47)	(0:12.03)	(0:12.51)	(0:12.03)	(0:12.40)		
4	5	FLAMENCO ROSE	5	64.5	0:11.35	1:26.76 [4]	1:13.60 [5]	1:02.25 [4]	0:50.30 [4]	0:37.81 [3]	0:25.76 [3]	0:37.81	-3
		Les Tilley		Overall	1200m	(0:13.16)	(0:11.35)	(0:11.95)	(0:12.49)	(0:12.05)	(0:12.26)		
5	3	LYNRIC LASS	3	65.1	0:11.33	1:27.08 [5]	1:14.25 [1]	1:02.92 [1]	0:50.93 [1]	0:38.32 [1]	0:26.23 [1]	0:38.32	-1
		Yvette Lewis		1200m	1200m	(0:12.83)	(0:11.33)	(0:11.99)	(0:12.61)	(0:12.09)	(0:12.55)		
6	1	SOFTEN IT UP	1	63.7	0:11.48	1:27.17 [6]	1:14.11 [3]	1:02.63 [5]	0:50.67 [5]	0:38.16 [5]	0:26.06 [4]	0:38.16	+2
		Justin Huxtable		Overall	1200m	(0:13.06)	(0:11.48)	(0:11.96)	(0:12.51)	(0:12.10)	(0:12.51)		
7	8	MOONSCAPE	8	63.4	0:11.55	1:27.53 [7]	1:14.35 [6]	1:02.80 [6]	0:50.70 [7]	0:38.19 [7]	0:26.15 [6]	0:38.19	+3
		Tasha Chambers		Overall	1200m	(0:13.18)	(0:11.55)	(0:12.10)	(0:12.51)	(0:12.04)	(0:12.47)		
8	10	RUFFIN' IT	10	64.5	0:11.38	1:28.32 [8]	1:15.24 [4]	1:03.86 [3]	0:51.89 [3]	0:39.34 [4]	0:27.03 [5]	0:39.34	+6
		Colin Lennon		1200m	1200m	(0:13.08)	(0:11.38)	(0:11.97)	(0:12.55)	(0:12.31)	(0:12.70)		

Scratched: Gilbert's Gold (#2), Divine Hunter (#6)

Report Created: Wed 27 March 2024 15:41 GMT+1 (Note: Timing is based on position data)

- [] Ranking at each section and finish
- -:--- No data available at this section

NA No data available

SCN Saddle cloth number

DNF Did not finish

DNT Did not track



Page 1/10





Track Rating: Heavy 8, Weather: Showers, Rail Position: +8m

Sectio Field		5				200m 0:12.96 (0:12.96)			Last 600m 0:37.46	
Rank	TAE	B Horse/Jockey	Barrier	Top Speed [km/h]	Fastest Section		Margin			Distance Travelled [m]
1	7	THE LAST SAGA	7	63.5	0:11.55	0:12.70 [4]	1:26.22		0:36.90	
		Jackson Murphy		Overall	1200m	(0:12.70)				
2	4	WHATJEUDOIN'	4	62.5	0:11.54	0:12.79 [5]	0.97L		0:36.80	-1
		Melea Castle		1200m	1200m	(0:12.79)				
3	9	AZURE DE LAGO	9	64.1	0:11.47	0:13.31 [2]	2.43L		0:37.74	+3
		Chris Whiteley		Overall	1200m	(0:13.31)				
4	5	FLAMENCO ROSE	5	64.5	0:11.35	0:13.50 [1]	3.16L		0:37.81	-3
		Les Tilley		Overall	1200m	(0:13.50)				
5	3	LYNRIC LASS	3	65.1	0:11.33	0:13.68 [3]	5.06L		0:38.32	-1
		Yvette Lewis		1200m	1200m	(0:13.68)				
6	1	SOFTEN IT UP	1	63.7	0:11.48	0:13.55 [6]	5.58L		0:38.16	+2
		Justin Huxtable		Overall	1200m	(0:13.55)				
7	8	MOONSCAPE	8	63.4	0:11.55	0:13.68 [7]	7.7L		0:38.19	+3
		Tasha Chambers		Overall	1200m	(0:13.68)				
8	10	RUFFIN' IT	10	64.5	0:11.38	0:14.33 [8]	12.3L		0:39.34	+6
		Colin Lennon		1200m	1200m	(0:14.33)				

Scratched: Gilbert's Gold (#2), Divine Hunter (#6)

Report Created: Wed 27 March 2024 15:41 GMT+1 (Note: Timing is based on position data)

- [] Ranking at each section and finish
- -:--- No data available at this section

NA No data available

SCN Saddle cloth number DNF Did not finish

DNT Did not track



Page 2/10

Horse/Jockey Name
Final Rank
Fastest Section Time (Se
Top Speed [km/h] (Section
Race State

rse/Jockey Name	The Last Saga	
nal Rank	1	
stest Section Time (Section)	0:11.55 (1200m)	Ũ
p Speed [km/h] (Section)	63.5 (Overall)	RACING
ce State	Finished	QUEENSLAND

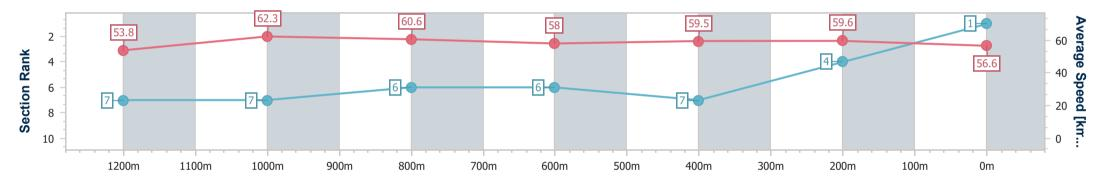


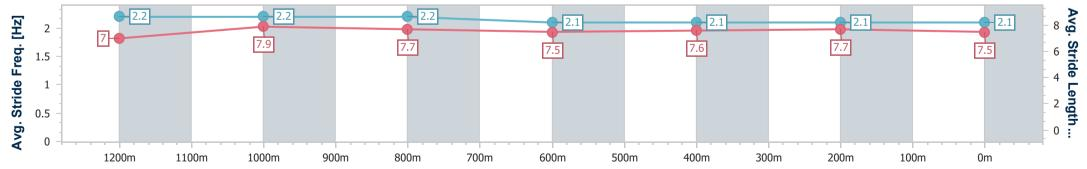
Page 3/10

Track Rating: Heavy 8, Weather: Showers, Rail Position: +8m

data processed by

Section	Overall	1200m	1000m	800m	600m	400m	200m
Section Times	1:26.22 [1] (0:13.42)	1:12.80 [7] (0:11.55)	1:01.25 [7] (0:11.83)	0:49.42 [6] (0:12.52)	0:36.90 [6] (0:12.11)	0:24.79 [7] (0:12.09)	0:12.70 [4] (0:12.70)
Average Speed [km/h]	53.8	62.3	60.6	58.0	59.5	59.6	56.6
Top Speed [km/h]	63.5	63.0	62.1	59.0	60.1	60.4	59.0
Avg. Dist. to Rail [m]	5.3	0.4	0.6	1.3	5.7	8.3	8.9
Avg. Stride Freq. [Hz]	2.2	2.2	2.2	2.1	2.1	2.1	2.1
Avg. Stride Length [m]	7.0	7.9	7.7	7.5	7.6	7.7	7.5





Report Created: Wed 27 March 2024 15:41 GMT+10

[] Ranking at each section and finish

-:--- No data available at this section

1	

Horse/Jockey Name	Whatjeudoin'	
Final Rank	2	
Fastest Section Time (Section)	0:11.54 (1200m)	Ũ
Top Speed [km/h] (Section)	62.5 (1200m)	RACING
Race State	Finished	QUEENSLAND

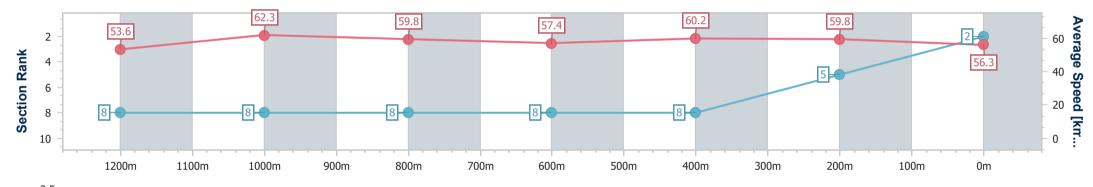


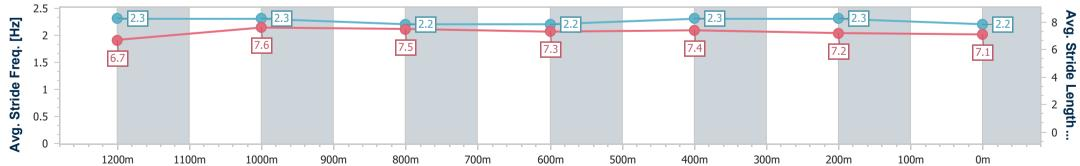
Page 4/10

data processed by

Track Rating: Heavy 8, Weather: Showers, Rail Position: +8m

Section	Overall	1200m	1000m	800m	600m	400m	200m
Section Times	1:26.39 [2] (0:13.46)	1:12.93 [8] (0:11.54)	1:01.39 [8] (0:11.94)	0:49.45 [8] (0:12.65)	0:36.80 [8] (0:11.99)	0:24.81 [8] (0:12.02)	0:12.79 [5] (0:12.79)
Average Speed [km/h]	53.6	62.3	59.8	57.4	60.2	59.8	56.3
Top Speed [km/h]	62.1	62.5	62.3	59.1	61.3	61.2	58.0
Avg. Dist. to Rail [m]	3.4	1.5	1.3	1.2	3.9	7.5	8.4
Avg. Stride Freq. [Hz]	2.3	2.3	2.2	2.2	2.3	2.3	2.2
Avg. Stride Length [m]	6.7	7.6	7.5	7.3	7.4	7.2	7.1





Report Created: Wed 27 March 2024 15:41 GMT+10

[] Ranking at each section and finish

-:--- No data available at this section

<u> </u>	

Horse/Jockey Name	Azure De Lago	
Final Rank	3	
Fastest Section Time (Section)	0:11.47 (1200m)	Ũ
Top Speed [km/h] (Section)	64.1 (Overall)	RACING
Race State	Finished	QUEENSLAND

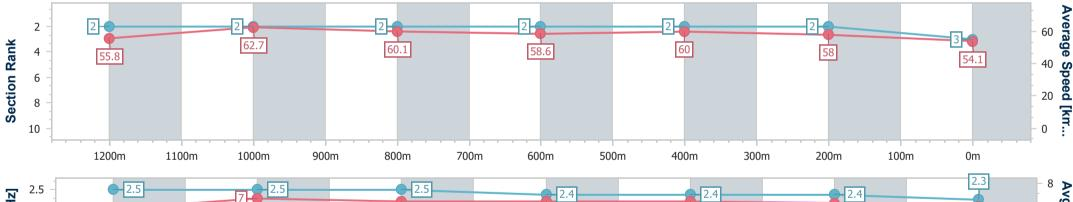


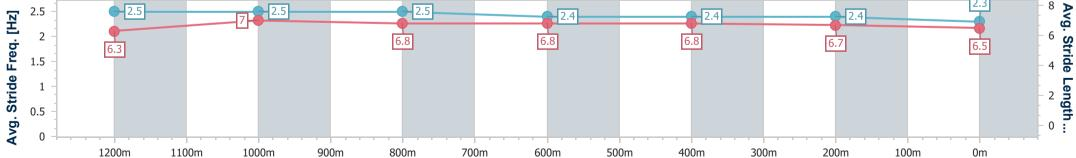
Page 5/10

Track Rating: Heavy 8, Weather: Showers, Rail Position: +8m

data processed by

Section	Overall	1200m	1000m	800m	600m	400m	200m	
Section Times	1:26.64 [3] (0:12.89)	1:13.75 [2] (0:11.47)	1:02.28 [2] (0:12.03)	0:50.25 [2] (0:12.51)	0:37.74 [2] (0:12.03)	0:25.71 [2] (0:12.40)	0:13.31 [2] (0:13.31)	
Average Speed [km/	n] 55.8	62.7	60.1	58.6	60.0	58.0	54.1	
Top Speed [km/h]	64.1	63.9	62.8	60.0	60.6	60.8	56.7	
Avg. Dist. to Rail [m	1.2	0.3	0.4	2.5	2.6	3.5	4.7	
Avg. Stride Freq. [Hz] 2.5	2.5	2.5	2.4	2.4	2.4	2.3	
Avg. Stride Length [r	n] 6.3	7.0	6.8	6.8	6.8	6.7	6.5	





Report Created: Wed 27 March 2024 15:41 GMT+10

[] Ranking at each section and finish

-:--- No data available at this section

Horse/Jockey Name	Flamenco Rose	
Final Rank	4	
Fastest Section Time (Section)	0:11.35 (1200m)	Ũ
Top Speed [km/h] (Section)	64.5 (Overall)	RACING
Race State	Finished	QUEENSLAND

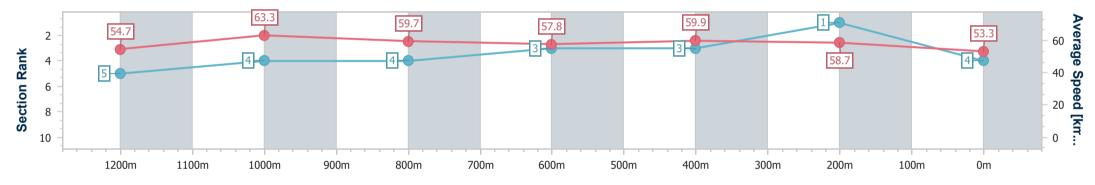


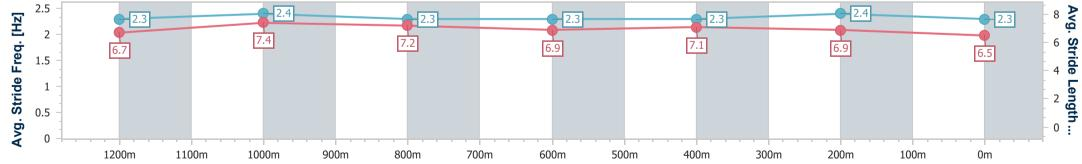
Page 6/10

Track Rating: Heavy 8, Weather: Showers, Rail Position: +8m

data processed by

Section	Overall	1200m	1000m	800m	600m	400m	200m
Section Times	1:26.76 [4] (0:13.16)	1:13.60 [5] (0:11.35)	1:02.25 [4] (0:11.95)	0:50.30 [4] (0:12.49)	0:37.81 [3] (0:12.05)	0:25.76 [3] (0:12.26)	0:13.50 [1] (0:13.50)
Average Speed [km/h]	54.7	63.3	59.7	57.8	59.9	58.7	53.3
Top Speed [km/h]	64.5	64.5	62.2	59.0	60.7	60.8	56.0
Avg. Dist. to Rail [m]	1.9	1.6	1.5	0.6	1.2	3.3	4.9
Avg. Stride Freq. [Hz]	2.3	2.4	2.3	2.3	2.3	2.4	2.3
Avg. Stride Length [m]	6.7	7.4	7.2	6.9	7.1	6.9	6.5





Report Created: Wed 27 March 2024 15:41 GMT+10

[] Ranking at each section and finish

-:--- No data available at this section

Horse/Jockey Name	Lynric Lass	
Final Rank	5	
Fastest Section Time (Section)	0:11.33 (1200m)	Ũ
Top Speed [km/h] (Section)	65.1 (1200m)	RACING
Race State	Finished	QUEENSLAND

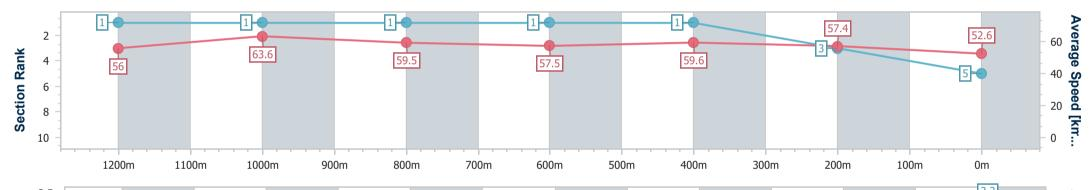


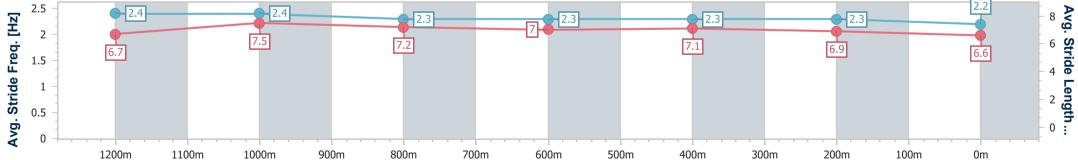
Page 7/10

Track Rating: Heavy 8, Weather: Showers, Rail Position: +8m

data processed by

Section	Overall	1200m	1000m	800m	600m	400m	200m
Section Times	1:27.08 [5] (0:12.83)	1:14.25 [1] (0:11.33)	1:02.92 [1] (0:11.99)	0:50.93 [1] (0:12.61)	0:38.32 [1] (0:12.09)	0:26.23 [1] (0:12.55)	0:13.68 [3] (0:13.68)
Average Speed [km/h]	56.0	63.6	59.5	57.5	59.6	57.4	52.6
Top Speed [km/h]	64.9	65.1	61.8	58.3	60.5	59.3	55.4
Avg. Dist. to Rail [m]	1.2	1.5	1.4	1.3	2.2	2.3	2.6
Avg. Stride Freq. [Hz]	2.4	2.4	2.3	2.3	2.3	2.3	2.2
Avg. Stride Length [m]	6.7	7.5	7.2	7.0	7.1	6.9	6.6





Report Created: Wed 27 March 2024 15:41 GMT+10

[] Ranking at each section and finish

-:--- No data available at this section

1	

Horse/Jockey Name	Soften It Up	
Final Rank	6	
Fastest Section Time (Section)	0:11.48 (1200m)	Ũ
Top Speed [km/h] (Section)	63.7 (Overall)	RACING
Race State	Finished	QUEENSLAND

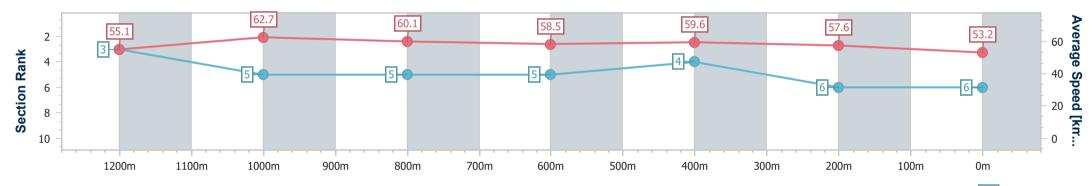


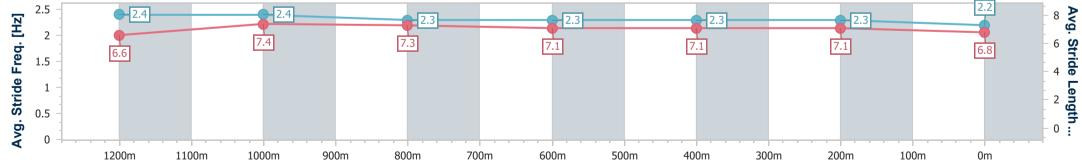
Page 8/10

data processed by

Track Rating: Heavy 8, Weather: Showers, Rail Position: +8m

Section	Overall	1200m	1000m	800m	600m	400m	200m
Section Times	1:27.17 [6] (0:13.06)	1:14.11 [3] (0:11.48)	1:02.63 [5] (0:11.96)	0:50.67 [5] (0:12.51)	0:38.16 [5] (0:12.10)	0:26.06 [4] (0:12.51)	0:13.55 [6] (0:13.55)
Average Speed [km/h]	55.1	62.7	60.1	58.5	59.6	57.6	53.2
Top Speed [km/h]	63.7	63.2	61.9	59.2	60.6	59.2	55.6
Avg. Dist. to Rail [m]	3.8	0.3	0.6	2.0	3.5	4.9	4.9
Avg. Stride Freq. [Hz]	2.4	2.4	2.3	2.3	2.3	2.3	2.2
Avg. Stride Length [m]	6.6	7.4	7.3	7.1	7.1	7.1	6.8





Report Created: Wed 27 March 2024 15:41 GMT+10

[] Ranking at each section and finish

-:--- No data available at this section

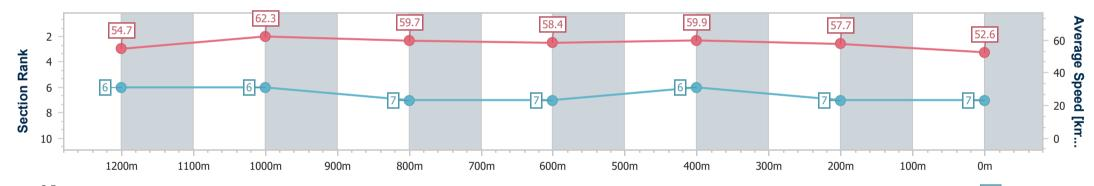
1	

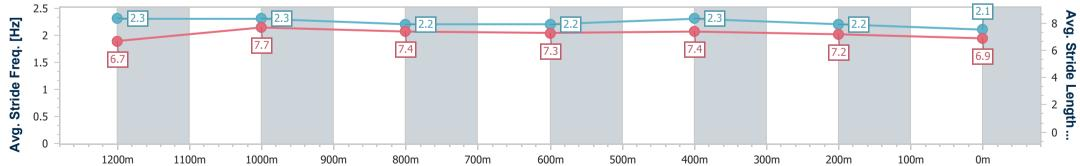
Horse/Jockey Name	Moonscape	
Final Rank	7	
Fastest Section Time (Section)	0:11.55 (1200m)	Ũ
Top Speed [km/h] (Section)	63.4 (Overall)	RACING
Race State	Finished	QUEENSLAND



Track Rating: Heavy 8, Weather: Showers, Rail Position: +8m

Section	Overall	1200m	1000m	800m	600m	400m	200m
Section Times	1:27.53 [7] (0:13.18)	1:14.35 [6] (0:11.55)	1:02.80 [6] (0:12.10)	0:50.70 [7] (0:12.51)	0:38.19 [7] (0:12.04)	0:26.15 [6] (0:12.47)	0:13.68 [7] (0:13.68)
Average Speed [km/h]	54.7	62.3	59.7	58.4	59.9	57.7	52.6
Top Speed [km/h]	63.4	63.3	61.1	59.3	60.8	59.9	55.5
Avg. Dist. to Rail [m]	2.5	0.2	0.5	2.0	3.9	5.0	4.9
Avg. Stride Freq. [Hz]	2.3	2.3	2.2	2.2	2.3	2.2	2.1
Avg. Stride Length [m]	6.7	7.7	7.4	7.3	7.4	7.2	6.9





Report Created: Wed 27 March 2024 15:41 GMT+10

[] Ranking at each section and finish

-:--- No data available at this section

NA No data available

Page 9/10

Horse/Jockey Name	Ruffin' It	
Final Rank	8	
Fastest Section Time (Section)	0:11.38 (1200m)	Ũ
Top Speed [km/h] (Section)	64.5 (1200m)	RACING
Race State	Finished	QUEENSLAND

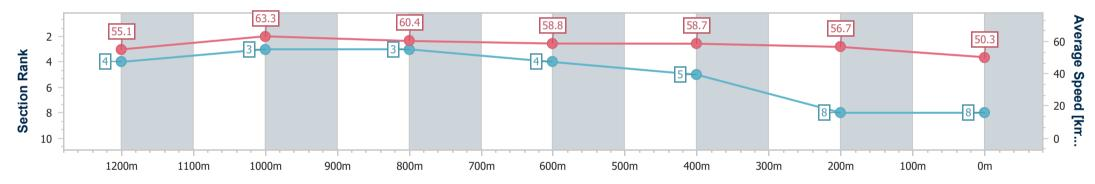


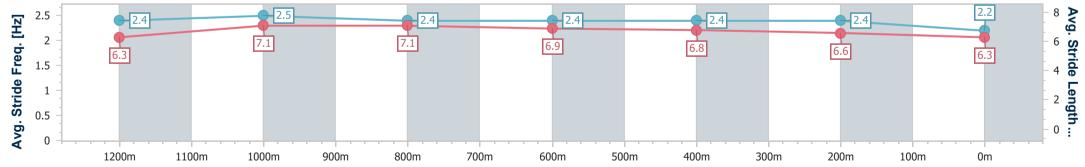
Page 10/10

data processed by

Track Rating: Heavy 8, Weather: Showers, Rail Position: +8m

Section	Overall	1200m	1000m	800m	600m	400m	200m			
Section Times	1:28.32 [8] (0:13.08)	1:15.24 [4] (0:11.38)	1:03.86 [3] (0:11.97)	0:51.89 [3] (0:12.55)	0:39.34 [4] (0:12.31)	0:27.03 [5] (0:12.70)	0:14.33 [8] (0:14.33)			
Average Speed [km/h]	55.1	63.3	60.4	58.8	58.7	56.7	50.3			
Top Speed [km/h]	64.1	64.5	62.7	59.5	59.5	58.2	54.7			
Avg. Dist. to Rail [m]	5.1	1.3	0.7	3.1	5.5	6.8	5.6			
Avg. Stride Freq. [Hz]	2.4	2.5	2.4	2.4	2.4	2.4	2.2			
Avg. Stride Length [m]	6.3	7.1	7.1	6.9	6.8	6.6	6.3			





Report Created: Wed 27 March 2024 15:41 GMT+10

[] Ranking at each section and finish

-:--- No data available at this section