

Race 7: BECOME A BRC MEMBER Class 2 Plate - 1350m





Track Rating: Good 4, Weather: Fine, Rail Position: +8m

Section Field		5				Overall 1:20.09 (0:11.23)	1200m 1:08.86 (0:11.25)	1000m 0:57.61 (0:11.77)	800m 0:45.84 (0:11.70)	600m 0:34.14 (0:11.35)	400m 0:22.79 (0:11.13)	Last 600m 0:34.14	
Rank	TAB	B Horse/Jockey	Barrier	Top Speed [km/h]	Fastest Section								Distance Travelled [m]
1	12	MISS JOELENE	12	68.2	0:10.83	1:20.09 [1]	1:08.44 [6]	0:56.92 [6]	0:45.18 [6]	0:33.44 [7]	0:22.27 [6]	0:33.44	
		James Orman		400m	400m	(0:11.65)	(0:11.52)	(0:11.74)	(0:11.74)	(0:11.17)	(0:10.83)		
2	13	VENTURER	13	66.6	0:11.13	1:20.22 [2]	1:08.91 [2]	0:57.74 [1]	0:45.97 [1]	0:34.27 [1]	0:22.88 [2]	0:34.27	-1
		Angela Jones		1200m	400m	(0:11.31)	(0:11.17)	(0:11.77)	(0:11.70)	(0:11.39)	(0:11.13)		
3	4	TIP OF THE SPEAR	4	65.5	0:11.13	1:20.34 [3]	1:09.11 [1]	0:57.70 [2]	0:45.92 [2]	0:34.20 [2]	0:23.04 [1]	0:34.20	-1
		Cejay Graham		400m	400m	(0:11.23)	(0:11.41)	(0:11.78)	(0:11.72)	(0:11.16)	(0:11.13)		
4	10	VEANDECHANCE	10	67.5	0:10.89	1:20.57 [4]	1:08.72 [8]	0:57.11 [9]	0:45.44 [9]	0:33.85 [8]	0:22.71 [8]	0:33.85	+0
		Martin Harley		400m	400m	(0:11.85)	(0:11.61)	(0:11.67)	(0:11.59)	(0:11.14)	(0:10.89)		
5	7	BRAVELY	7	65.8	0:11.09	1:20.66 [5]	1:09.21 [5]	0:57.86 [3]	0:46.08 [3]	0:34.34 [5]	0:23.02 [5]	0:34.34	+3
		Ryan Maloney		400m	400m	(0:11.45)	(0:11.35)	(0:11.78)	(0:11.74)	(0:11.32)	(0:11.09)		
6	1	HOUSTON ROCKET	1	67.4	0:10.84	1:20.71 [6]	1:08.64 [11]	0:56.99 [11]	0:45.27 [11]	0:33.78 [10]	0:22.61 [10]	0:33.78	-2
		Kyle Wilson-Taylor		400m	400m	(0:12.07)	(0:11.65)	(0:11.72)	(0:11.49)	(0:11.17)	(0:10.84)		
7	9	HARMONY REIGNS	9	66.4	0:11.03	1:20.81 [7]	1:08.79 [10]	0:57.20 [10]	0:45.53 [10]	0:33.87 [11]	0:22.67 [11]	0:33.87	+3
		Sean Cormack		400m	400m	(0:12.02)	(0:11.59)	(0:11.67)	(0:11.66)	(0:11.20)	(0:11.03)		
8	5	VALANTINO ROC	5	66.8	0:11.01	1:20.81 [8]	1:09.12 [7]	0:57.56 [7]	0:45.90 [7]	0:34.25 [6]	0:22.98 [7]	0:34.25	-2
		Marnu Potgieter		400m	400m	(0:11.69)	(0:11.56)	(0:11.66)	(0:11.65)	(0:11.27)	(0:11.01)		
9	3	TANGO FAME	3	67.3	0:10.97	1:20.82 [9]	1:08.97 [9]	0:57.46 [8]	0:45.71 [8]	0:34.08 [9]	0:22.78 [9]	0:34.08	+5
		Jake Bayliss		400m	400m	(0:11.85)	(0:11.51)	(0:11.75)	(0:11.63)	(0:11.30)	(0:10.97)		
10	2	SKYLON	2	65.8	0:11.18	1:20.97 [10]	1:09.53 [4]	0:57.87 [5]	0:46.28 [5]	0:34.66 [4]	0:23.48 [3]	0:34.66	+2
		Tahlia Fenlon		600m	600m	(0:11.44)	(0:11.66)	(0:11.59)	(0:11.62)	(0:11.18)	(0:11.18)		

Scratched: Vintage Choice (#6), Touch Of Gracie (#15), Doyle (#11), Denied (#8), In Barcelona (#14)

Report Created: Thu 4 April 2024 12:06 GMT+10 (Note: Timing is based on position data)

[] Ranking at each section and finish .:-..- No data available at this section

No data available

NA

SCN Saddle cloth number
DNF Did not finish

DNT Did not track



Page 1/16



Race 7: BECOME A BRC MEMBER Class 2 Plate - 1350m



03 April 2024 - 15:25

Track Rating: Good 4, Weather: Fine, Rail Position: +8m

Section Field	on Times					Overall 1:20.09 (0:11.23)	1200m 1:08.86 (0:11.25)	1000m 0:57.61 (0:11.77)	800m 0:45.84 (0:11.70)	600m 0:34.14 (0:11.35)	400m 0:22.79 (0:11.13)	Last 600m 0:34.14	
Rank	TAB	Horse/Jockey	Barrier	Top Speed [km/h]	Fastest Section								Distance Travelled [m]
11	16	NEGATION	16	66.9	0:10.91	1:21.20 [11]	1:08.85 [12]	0:57.29 [12]	0:45.63 [12]	0:34.03 [12]	0:22.90 [12]	0:34.03	+3
		Bailey Wheeler		400m	400m	(0:12.35)	(0:11.56)	(0:11.66)	(0:11.60)	(0:11.13)	(0:10.91)		
12	17	BETTER STRINGS	17	64.1	0:11.37	1:21.75 [12]	1:10.32 [3]	0:58.80 [4]	0:47.11 [4]	0:35.51 [3]	0:24.14 [4]	0:35.51	-2
		Casey Waddell		600m	600m	(0:11.43)	(0:11.52)	(0:11.69)	(0:11.60)	(0:11.37)	(0:11.57)		

Scratched: Vintage Choice (#6), Touch Of Gracie (#15), Doyle (#11), Denied (#8), In Barcelona (#14)



Page 2/16

NA

(Note: Timing is based on position data)



Race 7: BECOME A BRC MEMBER Class 2 Plate - 1350m



03 April 2024 - 15:25

Track Rating: Good 4, Weather: Fine, Rail Position: +8m

 Section
 200m
 Last 600m

 Field Times
 0:11.66 (0:11.66)
 0:34.14

Rank TAB Horse/Jockey Barrier [km/h] Top Speed [km/h] Fastest Section Margin 1 12 MISS JOELENE 12 68.2 0:10.83 0:11.44 [3] 1:20.09 2 13 VENTURER 13 66.6 0:11.13 0:11.75 [2] 0.13L Angela Jones 1200m 400m (0:11.75) 0.11.24 3 4 TIP OF THE SPEAR Cejay Graham 4 65.5 0:11.13 0:11.91 [1] 0.12L Cejay Graham 400m 400m 400m (0:11.91) 0.23L Martin Harley 400m 400m (0:11.82) 5 7 BRAVELY 7 65.8 0:11.09 0:11.93 [5] 0.09L Ryan Maloney 400m 400m (0:11.97) 0.05L Kyle Wilson-Taylor 400m 400m (0:11.77) 0.05L Kyle Wilson-Taylor 400m 400m (0:11.64 [10] 0.1L Sean Cormack 400m 400m (0:11.97) 0.1 <		
James Orman		Distance Travelled [m]
2 13 VENTURER 13 66.6 0:11.13 0:11.75 [2] 0.13L Angela Jones 1200m 400m (0:11.75) 3 4 TIP OF THE SPEAR (Cejay Graham) 4 65.5 0:11.13 0:11.91 [1] 0.12L 4 10 VEANDECHANCE (Martin Harley) 10 67.5 0:10.89 0:11.82 [6] 0.23L 5 7 BRAVELY 7 65.8 0:11.09 0:11.93 [5] 0.09L 8 Fyan Maloney 400m 400m (0:11.93) 0.09L 6 HOUSTON ROCKET (Kyle Wilson-Taylor) 400m 400m 0:11.77 [8] 0.05L 7 Yellon (Wilson-Taylor) 400m 400m (0:11.77) 0.1L 8 Sean Cormack 400m 400m (0:11.64 [10] 0.1L 8 VALANTINO ROC (Marnu Potgieter) 5 66.8 0:11.01 0:11.97 [7] 0L 9 3 TANGO FAME (Marnu Potgieter) 3 67.3 0:10.97 0:11.81 [9] 0.01L Jake Bayliss 400m 400m (0:11.81) 0.01L	0:33.4	1
Angela Jones 1200m 400m (0:11.75) 3 4 TIP OF THE SPEAR		
3 4 TIP OF THE SPEAR Cejay Graham 4 65.5 0:11.13 0:11.91 [1] 0.12L 4 10 VEANDECHANCE Martin Harley 10 67.5 0:10.89 0:11.82 [6] 0.23L Martin Harley 400m 400m (0:11.82) 0.09L 5 7 BRAVELY 7 65.8 0:11.09 0:11.93 [5] 0.09L Ryan Maloney 400m 400m (0:11.93) 0.05L Kyle Wilson-Taylor 400m 400m (0:11.77) 7 9 HARMONY REIGNS 9 66.4 0:11.03 0:11.64 [10] 0.1L Sean Cormack 400m 400m (0:11.97) 0L Marnu Potgieter 400m 400m (0:11.97) 9 3 TANGO FAME 3 67.3 0:10.97 0:11.81 [9] 0.01L Jake Bayliss 400m 400m (0:11.81)	0:34.2	7 -1
Cejay Graham 400m 400m (0:11.91) 4 10 VEANDECHANCE Martin Harley 10 67.5 0:10.89 0:11.82 [6] 0.23L Martin Harley 400m 400m (0:11.82) 5 7 BRAVELY 7 65.8 0:11.09 0:11.93 [5] 0.09L Ryan Maloney 400m 400m (0:11.93) 0.05L Kyle Wilson-Rocket Kyle Wilson-Taylor 400m 400m (0:11.77) 7 9 HARMONY REIGNS 9 66.4 0:11.03 0:11.64 [10] 0.1L Sean Cormack 400m 400m (0:11.97) 0L Marnu Potgieter 400m 400m (0:11.97) 9 3 TANGO FAME 3 67.3 0:10.97 0:11.81 [9] 0.01L Jake Bayliss 400m 400m (0:11.81)		
4 10 VEANDECHANCE Martin Harley 10 67.5 0:10.89 0:11.82 [6] 0.23L 5 7 BRAVELY 7 65.8 0:11.09 0:11.93 [5] 0.09L Ryan Maloney 400m 400m (0:11.93) 0.05L Kyle Wilson-Taylor 400m 400m (0:11.77) 7 9 HARMONY REIGNS 9 66.4 0:11.03 0:11.64 [10] 0.1L Sean Cormack 400m 400m (0:11.97) 0L Marnu Potgieter 400m 400m (0:11.97) 9 3 TANGO FAME 3 67.3 0:10.97 0:11.81 [9] 0.01L Jake Bayliss 400m 400m (0:11.81)	0:34.2	0 -1
Martin Harley 400m 400m (0:11.82) 5 7 BRAVELY 7 65.8 0:11.09 0:11.93 [5] 0.09L Ryan Maloney 400m 400m 400m 0:11.93) 0.05L Kyle Wilson-Taylor 400m 400m 0:11.77 [8] 0.05L Kyle Wilson-Taylor 400m 400m 0:11.64 [10] 0.1L Sean Cormack 400m 400m (0:11.64) 0:11.64 [10] 8 5 VALANTINO ROC 5 66.8 0:11.01 0:11.97 [7] 0L Marnu Potgieter 400m 400m (0:11.81 [9] 0.01L Jake Bayliss 400m 400m (0:11.81)		
5 7 BRAVELY 7 65.8 0:11.09 0:11.93 [5] 0.09L Ryan Maloney 400m 400m 400m (0:11.93) 0.05L Kyle Wilson-Taylor 400m 400m (0:11.77) 0.05L Kyle Wilson-Taylor 400m 400m (0:11.64 [10] 0.1L Sean Cormack 400m 400m (0:11.64 [10] 0.1L Sean Cormack 400m 400m (0:11.97 [7] 0L Marnu Potgieter 400m 400m (0:11.97) 9 3 TANGO FAME 3 67.3 0:10.97 0:11.81 [9] 0.01L Jake Bayliss 400m 400m (0:11.81) 0.01L 0.01L	0:33.8	5 +0
Ryan Maloney 400m 400m (0:11.93) 6 1 HOUSTON ROCKET Kyle Wilson-Taylor 1 67.4 0:10.84 0:11.77 [8] 0.05L 0.05L 7 9 HARMONY REIGNS 9 66.4 0:11.03 0:11.64 [10] 0.1L 0.1L Sean Cormack 400m 400m (0:11.64) 400m (0:11.64) 8 5 VALANTINO ROC 5 66.8 0:11.01 0:11.97 [7] 0L Marnu Potgieter 400m 400m (0:11.97) 9 3 TANGO FAME 3 67.3 0:10.97 0:11.81 [9] 0.01L Jake Bayliss 400m 400m (0:11.81)		
6 1 HOUSTON ROCKET Kyle Wilson-Taylor 400m 400m (0:11.77 [8] 0.05L Kyle Wilson-Taylor 400m 400m (0:11.77) HARMONY REIGNS 9 66.4 0:11.03 0:11.64 [10] 0.1L Sean Cormack 400m 400m (0:11.64) 8 5 VALANTINO ROC 5 66.8 0:11.01 0:11.97 [7] 0L Marnu Potgieter 400m 400m (0:11.97) 9 3 TANGO FAME 3 67.3 0:10.97 0:11.81 [9] 0.01L Jake Bayliss 400m 400m (0:11.81)	0:34.3	4 +3
Kyle Wilson-Taylor 400m 400m 400m (0:11.77) 7 9 HARMONY REIGNS 9 66.4 0:11.03 0:11.64 [10] 0.1L Sean Cormack 400m 400m (0:11.64) 8 5 VALANTINO ROC Marnu Potgieter 5 66.8 0:11.01 0:11.97 [7] 0L Marnu Potgieter 400m 400m (0:11.97) 9 3 TANGO FAME Jake Bayliss 3 67.3 0:10.97 0:11.81 [9] 0.01L Jake Bayliss 400m 400m (0:11.81)		
7 9 HARMONY REIGNS 9 66.4 0:11.03 0:11.64 [10] 0.1L Sean Cormack 400m 400m (0:11.64) 8 5 VALANTINO ROC 5 66.8 0:11.01 0:11.97 [7] 0L Marnu Potgieter 400m 400m (0:11.97) 9 3 TANGO FAME 3 67.3 0:10.97 0:11.81 [9] 0.01L Jake Bayliss 400m 400m (0:11.81)	0:33.7	8 -2
Sean Cormack 400m 400m (0:11.64) 8 5 VALANTINO ROC Marnu Potgieter 5 66.8 0:11.01 0:11.97 [7] 0L 9 3 TANGO FAME TANGO FAME TANGO FAME ADMINISTRATION ADMINISTRATIO		
8 5 VALANTINO ROC Marnu Potgieter 5 66.8 0:11.01 0:11.97 [7] 0L 9 3 TANGO FAME Jake Bayliss 3 67.3 0:10.97 0:11.81 [9] 0.01L Jake Bayliss 400m 400m (0:11.81)	0:33.8	7 +3
Marnu Potgieter 400m 400m (0:11.97) 9 3 TANGO FAME 3 67.3 0:10.97 0:11.81 [9] 0.01L Jake Bayliss 400m 400m (0:11.81)		
9 3 TANGO FAME 3 67.3 0:10.97 0:11.81 [9] 0.01L Jake Bayliss 400m 400m (0:11.81)	0:34.2	5 -2
Jake Bayliss 400m 400m (0:11.81)		
	0:34.0	8 +5
0.0000		
10 2 SKYLON 2 65.8 0:11.18 0:12.30 [4] 0.15L	0:34.6	6 +2
Tahlia Fenlon 600m 600m (0:12.30)		

Scratched: Vintage Choice (#6), Touch Of Gracie (#15), Doyle (#11), Denied (#8), In Barcelona (#14)

Report Created: Thu 4 April 2024 12:06 GMT+10 (Note: Timing is based on position data)

[] Ranking at each section and finish .:-..- No data available at this section

NA

No data available at this section. No data available

SCN Saddle cloth number
DNF Did not finish
DNT Did not track



Page 3/16



Race 7: BECOME A BRC MEMBER Class 2 Plate - 1350m



03 April 2024 - 15:25

Track Rating: Good 4, Weather: Fine, Rail Position: +8m

 Section
 200m
 Last 600m

 Field Times
 0:11.66 (0:11.66)
 0:34.14

						(0111100)			
Rank	TAB	3 Horse/Jockey	Barrier	Top Speed [km/h]	Fastest Section		Margin		Distance Travelled [m]
11	16	NEGATION	16	66.9	0:10.91	0:11.99 [12]	0.23L	0:34.03	+3
		Bailey Wheeler		400m	400m	(0:11.99)			
12	17	BETTER STRINGS	17	64.1	0:11.37	0:12.57 [11]	0.55L	0:35.51	-2
		Casey Waddell		600m	600m	(0:12.57)			

Scratched: Vintage Choice (#6), Touch Of Gracie (#15), Doyle (#11), Denied (#8), In Barcelona (#14)

Report Created: Thu 4 April 2024 12:06 GMT+10 (Note: Timing is based on position data)

Ranking at each section and finish No data available at this section

No data available

[]

NA

SCN Saddle cloth number
DNF Did not finish
DNT Did not track



Page 4/16



Horse/Jockey Name	Miss Joelene
Final Rank	1
Fastest Section Time (Section)	0:10.83 (400m)
Top Speed [km/h] (Section)	68.2 (400m)
Race State	Finished



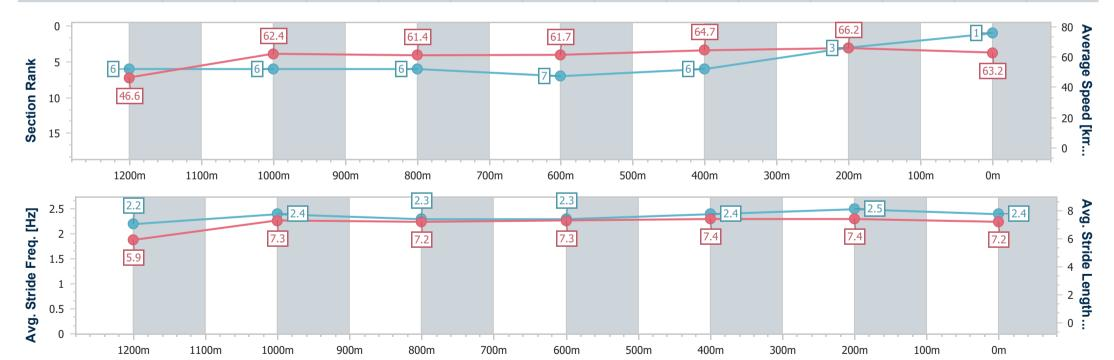
Race 7: BECOME A BRC MEMBER Class 2 Plate - 1350m



03 April 2024 - 15:25

Track Rating: Good 4, Weather: Fine, Rail Position: +8m

	Section	Overall	1200m	1000m	800m	600m	400m	200m			
	Section Times	1:20.09 [1] (0:11.65)	1:08.44 [6] (0:11.52)	0:56.92 [6] (0:11.74)	0:45.18 [6] (0:11.74)	0:33.44 [7] (0:11.17)	0:22.27 [6] (0:10.83)	0:11.44 [3] (0:11.44)			
A	verage Speed [km/h]	46.6	62.4	61.4	61.7	64.7	66.2	63.2			
	Top Speed [km/h]	62.7	63.1	63.0	63.5	65.9	68.2	66.3			
-	Avg. Dist. to Rail [m]	5.8	0.5	0.6	0.7	0.8	1.3	2.4			
A	Avg. Stride Freq. [Hz]	2.2	2.4	2.3	2.3	2.4	2.5	2.4			
A	vg. Stride Length [m]	5.9	7.3	7.2	7.3	7.4	7.4	7.2			



Report Created: Thu 4 April 2024 12:06 GMT+10

[] Ranking at each section and finish

-:--- No data available at this section

NA No data available



Page 5/16



Horse/Jockey Name Venturer 2 **Final Rank Fastest Section Time (Section)** 0:11.13 (400m) Top Speed [km/h] (Section) 66.6 (1200m) Race State Finished



Doomben QLD Professional

Race 7: BECOME A BRC MEMBER Class 2 Plate - 1350m

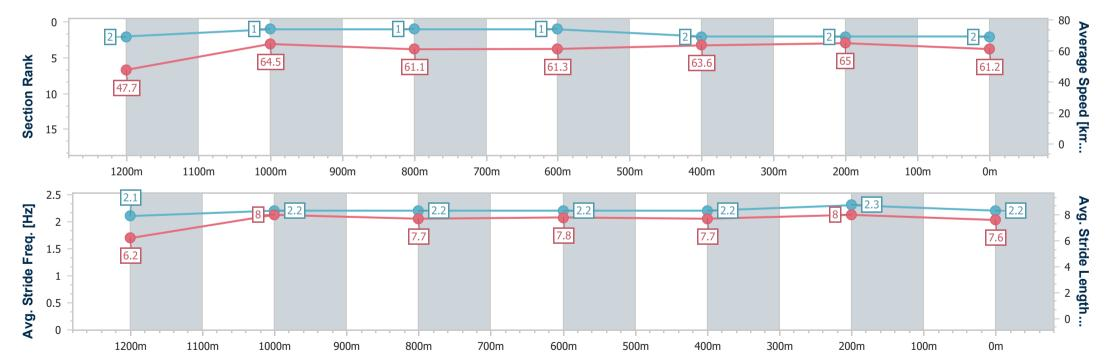


03 April 2024 - 15:25

Track Rating: Good 4, Weather: Fine, Rail Position: +8m

BRISBANE RACING CLUB

Section	Overall	1200m	1000m	800m	600m	400m	200m			
Section Times	1:20.22 [2] (0:11.31)	1:08.91 [2] (0:11.17)	0:57.74 [1] (0:11.77)	0:45.97 [1] (0:11.70)	0:34.27 [1] (0:11.39)	0:22.88 [2] (0:11.13)	0:11.75 [2] (0:11.75)			
Average Speed [km/h]	47.7	64.5	61.1	61.3	63.6	65.0	61.2			
Top Speed [km/h]	65.4	66.6	64.4	62.9	64.8	65.5	64.4			
Avg. Dist. to Rail [m]	5.5	0.9	0.7	0.5	1.1	1.8	0.9			
Avg. Stride Freq. [Hz]	2.1	2.2	2.2	2.2	2.2	2.3	2.2			
Avg. Stride Length [m]	6.2	8.0	7.7	7.8	7.7	8.0	7.6			



Report Created: Thu 4 April 2024 12:06 GMT+10

[] Ranking at each section and finish

No data available at this section -0----

No data available NA



Page 6/16



Horse/Jockey Name Final Rank Fastest Section Time (Section) Top Speed [km/h] (Section) Race State Tip Of The Spear 0:11.13 (400m) 65.5 (400m) Finished



Doomben QLD Professional

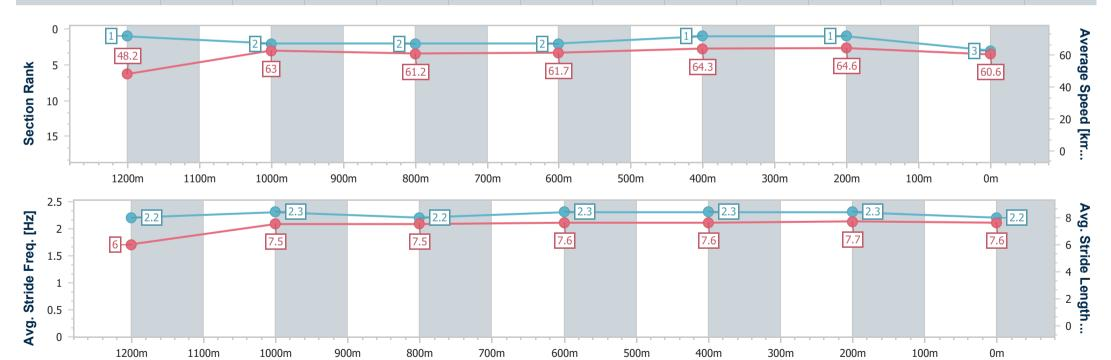
Race 7: BECOME A BRC MEMBER Class 2 Plate - 1350m



03 April 2024 - 15:25

Track Rating: Good 4, Weather: Fine, Rail Position: +8m

Section	Overall	1200m	1000m	800m	600m	400m	200m
Section Times	1:20.34 [3] (0:11.23)	1:09.11 [1] (0:11.41)	0:57.70 [2] (0:11.78)	0:45.92 [2] (0:11.72)	0:34.20 [2] (0:11.16)	0:23.04 [1] (0:11.13)	0:11.91 [1] (0:11.91)
Average Speed [km/h]	48.2	63.0	61.2	61.7	64.3	64.6	60.6
Top Speed [km/h]	65.2	65.1	62.8	62.8	65.0	65.5	63.4
Avg. Dist. to Rail [m]	1.3	0.2	0.4	0.6	0.4	0.6	1.0
Avg. Stride Freq. [Hz]	2.2	2.3	2.2	2.3	2.3	2.3	2.2
Avg. Stride Length [m]	6.0	7.5	7.5	7.6	7.6	7.7	7.6



Report Created: Thu 4 April 2024 12:06 GMT+10

[] Ranking at each section and finish

-:--- No data available at this section

NA No data available





Horse/Jockey Name	Veandechance
Final Rank	4
Fastest Section Time (Section)	0:10.89 (400m)
Top Speed [km/h] (Section)	67.5 (400m)
Race State	Finished



Race 7: BECOME A BRC MEMBER Class 2 Plate - 1350m

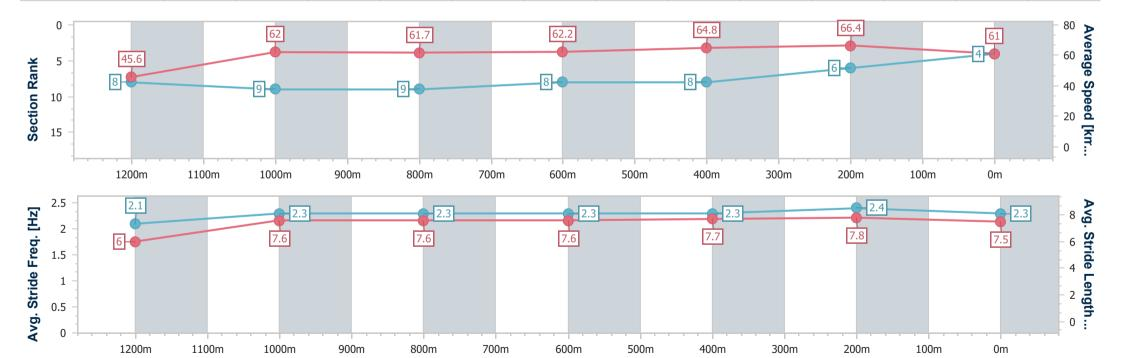


RACING CLUB

03 April 2024 - 15:25

Track Rating: Good 4, Weather: Fine, Rail Position: +8m

Section	Overall	1200m	1000m	800m	600m	400m	200m
Section Times	1:20.57 [4] (0:11.85)	1:08.72 [8] (0:11.61)	0:57.11 [9] (0:11.67)	0:45.44 [9] (0:11.59)	0:33.85 [8] (0:11.14)	0:22.71 [8] (0:10.89)	0:11.82 [6] (0:11.82)
Average Speed [km/h]	45.6	62.0	61.7	62.2	64.8	66.4	61.0
Top Speed [km/h]	61.3	63.3	62.8	64.3	65.9	67.5	65.2
Avg. Dist. to Rail [m]	3.1	0.1	0.2	0.6	0.7	3.6	5.1
Avg. Stride Freq. [Hz]	2.1	2.3	2.3	2.3	2.3	2.4	2.3
Avg. Stride Length [m]	6.0	7.6	7.6	7.6	7.7	7.8	7.5



Report Created: Thu 4 April 2024 12:06 GMT+10

[] Ranking at each section and finish

-:--- No data available at this section

NA No data available



Page 8/16



Race State

Horse/Jockey Name Bravely Final Rank 5 Fastest Section Time (Section) 0:11.09 (400m) Top Speed [km/h] (Section) 65.8 (400m)

Finished



Doomben QLD Professional

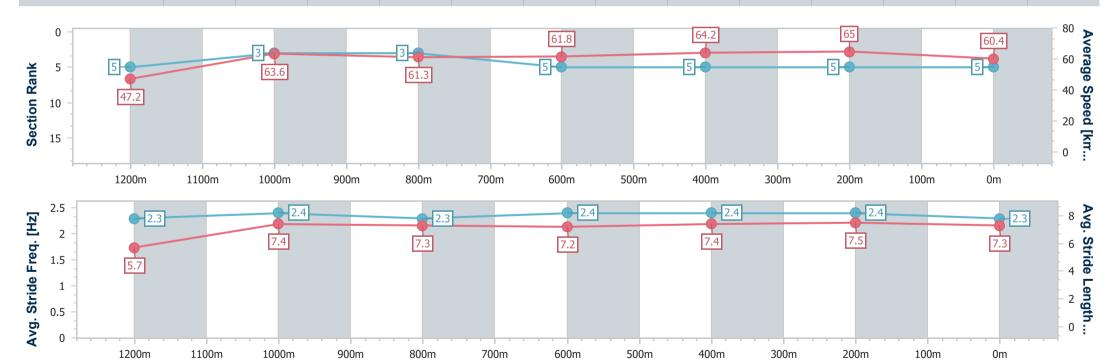
Race 7: BECOME A BRC MEMBER Class 2 Plate - 1350m



03 April 2024 - 15:25

Track Rating: Good 4, Weather: Fine, Rail Position: +8m

Section	Overall	1200m	1000m	800m	600m	400m	200m
Section Times	1:20.66 [5] (0:11.45)	1:09.21 [5] (0:11.35)	0:57.86 [3] (0:11.78)	0:46.08 [3] (0:11.74)	0:34.34 [5] (0:11.32)	0:23.02 [5] (0:11.09)	0:11.93 [5] (0:11.93)
Average Speed [km/h]	47.2	63.6	61.3	61.8	64.2	65.0	60.4
Top Speed [km/h]	63.4	64.3	61.9	64.3	65.7	65.8	64.9
Avg. Dist. to Rail [m]	2.5	0.4	1.1	1.5	1.6	1.6	1.5
Avg. Stride Freq. [Hz]	2.3	2.4	2.3	2.4	2.4	2.4	2.3
Avg. Stride Length [m]	5.7	7.4	7.3	7.2	7.4	7.5	7.3



Report Created: Thu 4 April 2024 12:06 GMT+10

[] Ranking at each section and finish

-:--- No data available at this section

NA No data available



Page 9/16



Horse/Jockey Name Final Rank Fastest Section Time (Section) Top Speed [km/h] (Section) Race State Houston Rocket 6 0:10.84 (400m) Finished



Doomben QLD Professional

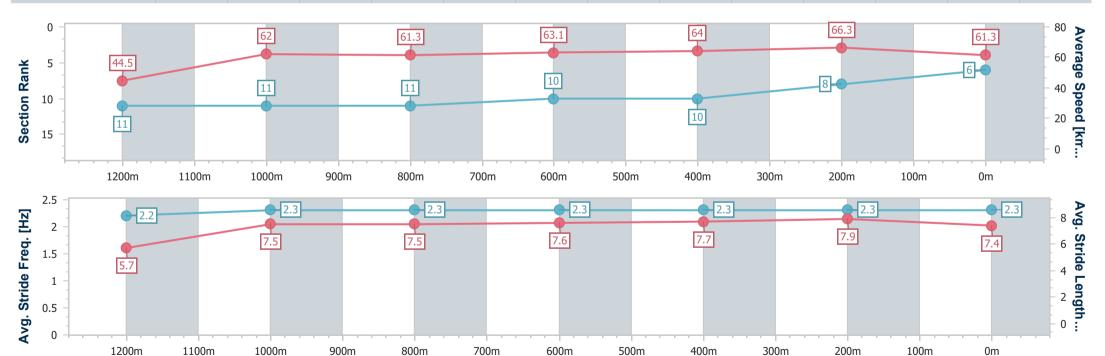
Race 7: BECOME A BRC MEMBER Class 2 Plate - 1350m



03 April 2024 - 15:25

Track Rating: Good 4, Weather: Fine, Rail Position: +8m

Section	Overall	1200m	1000m	800m	600m	400m	200m	
Section Times	1:20.71 [6] (0:12.07)	1:08.64 [11] (0:11.65)	0:56.99 [11] (0:11.72)	0:45.27 [11] (0:11.49)	0:33.78 [10] (0:11.17)	0:22.61 [10] (0:10.84)	0:11.77 [8] (0:11.77)	
Average Speed [km/h]	44.5	62.0	61.3	63.1	64.0	66.3	61.3	
Top Speed [km/h]	61.5	62.3	62.1	65.9	65.6	67.4	64.7	
Avg. Dist. to Rail [m]	5.3	0.4	0.6	0.4	0.5	0.6	1.4	
Avg. Stride Freq. [Hz]	2.2	2.3	2.3	2.3	2.3	2.3	2.3	
Avg. Stride Length [m]	5.7	7.5	7.5	7.6	7.7	7.9	7.4	



Report Created: Thu 4 April 2024 12:06 GMT+10

[] Ranking at each section and finish

-:--- No data available at this section

NA No data available



Page 10/16



Horse/Jockey Name	Harmony Reigns
Final Rank	7
Fastest Section Time (Section)	0:11.03 (400m)
Top Speed [km/h] (Section)	66.4 (400m)
Race State	Finished



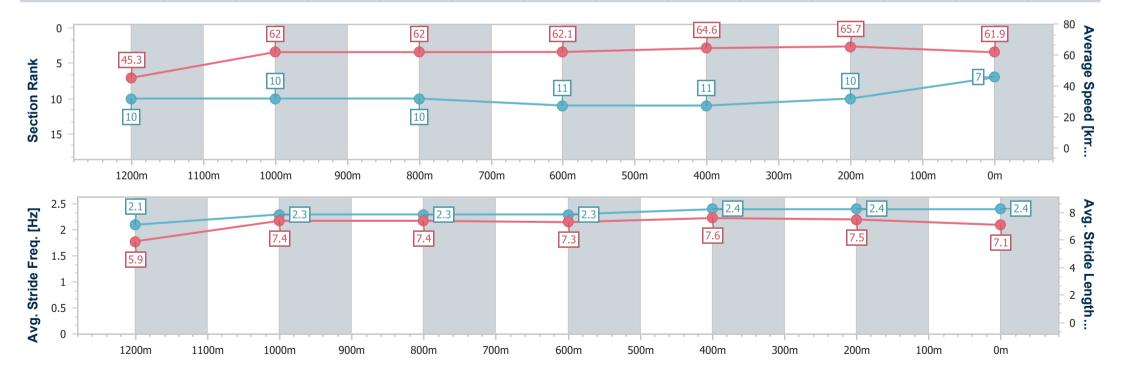
Race 7: BECOME A BRC MEMBER Class 2 Plate - 1350m



03 April 2024 - 15:25

Track Rating: Good 4, Weather: Fine, Rail Position: +8m

	Section	Overall	1200m	1000m	800m	600m	400m	200m			
S	ection Times	1:20.81 [7] (0:12.02)	1:08.79 [10] (0:11.59)	0:57.20 [10] (0:11.67)	0:45.53 [10] (0:11.66)	0:33.87 [11] (0:11.20)	0:22.67 [11] (0:11.03)	0:11.64 [10] (0:11.64)			
Avera	age Speed [km/h]	45.3	62.0	62.0	62.1	64.6	65.7	61.9			
Тор	p Speed [km/h]	60.6	62.3	62.9	65.1	66.0	66.4	64.6			
Avg.	Dist. to Rail [m]	6.9	1.4	1.6	1.4	0.8	5.6	9.2			
Avg.	Stride Freq. [Hz]	2.1	2.3	2.3	2.3	2.4	2.4	2.4			
Avg. S	Stride Length [m]	5.9	7.4	7.4	7.3	7.6	7.5	7.1			



Report Created: Thu 4 April 2024 12:06 GMT+10

[] Ranking at each section and finish

-:--- No data available at this section

NA No data available



Page 11/16



Avg. Stride Length [m]

Horse/Jockey Name	Valantino Roc
Final Rank	8
Fastest Section Time (Section)	0:11.01 (400m)
Top Speed [km/h] (Section)	66.8 (400m)
Race State	Finished

8.1

8.1

6.5



8.0

Doomben QLD Professional

Race 7: BECOME A BRC MEMBER Class 2 Plate - 1350m



RACING CLUB

03 April 2024 - 15:25

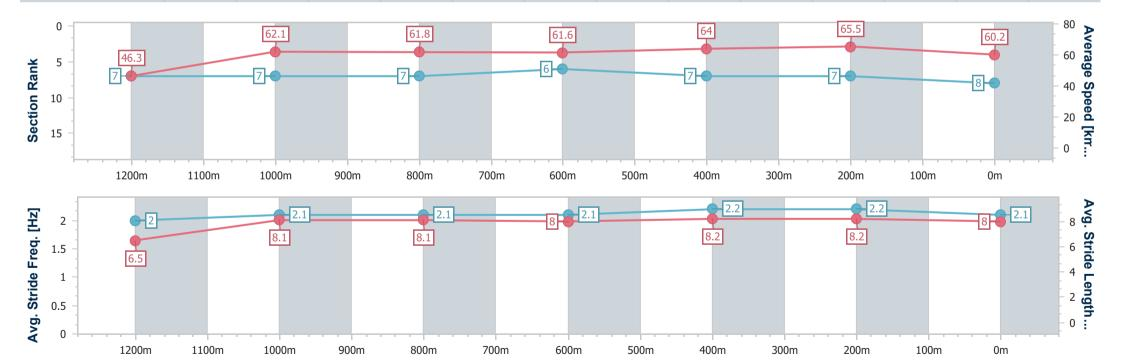
Track Rating: Good 4, Weather: Fine, Rail Position: +8m

Section	Overall	1200m	1000m	800m	600m	400m	200m
Section Times	1:20.81 [8] (0:11.69)	1:09.12 [7] (0:11.56)	0:57.56 [7] (0:11.66)	0:45.90 [7] (0:11.65)	0:34.25 [6] (0:11.27)	0:22.98 [7] (0:11.01)	0:11.97 [7] (0:11.97)
Average Speed [km/h]	46.3	62.1	61.8	61.6	64.0	65.5	60.2
Top Speed [km/h]	62.4	63.6	63.0	63.3	65.5	66.8	63.9
Avg. Dist. to Rail [m]	2.8	0.6	0.3	0.5	0.2	3.0	5.4
Avg. Stride Freq. [Hz]	2.0	2.1	2.1	2.1	2.2	2.2	2.1

8.2

8.2

8.0



Report Created: Thu 4 April 2024 12:06 GMT+10

[] Ranking at each section and finish

-:--- No data available at this section

NA No data available



Page 12/16



Horse/Jockey Name Tango Fame **Final Rank** 9 **Fastest Section Time (Section)** 0:10.97 (400m) Top Speed [km/h] (Section) 67.3 (400m) Race State Finished



Doomben QLD Professional

Race 7: BECOME A BRC MEMBER Class 2 Plate - 1350m

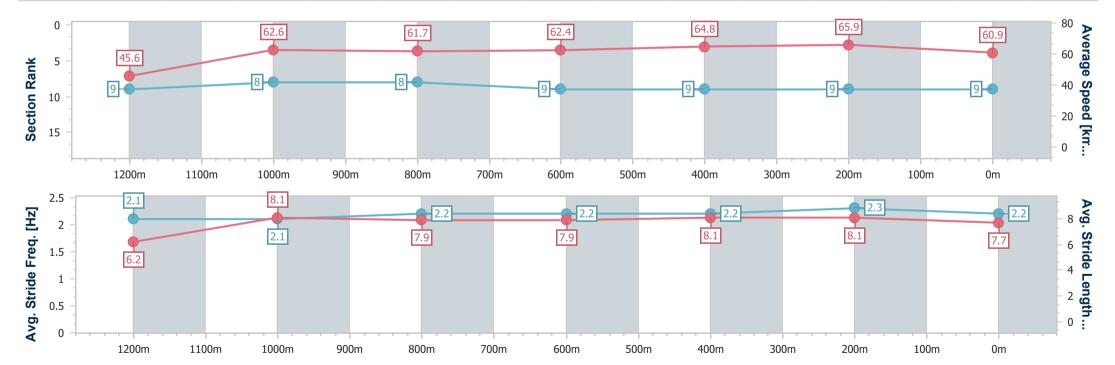


03 April 2024 - 15:25

Track Rating: Good 4, Weather: Fine, Rail Position: +8m

BRISBANE RACING CLUB

Section	Overall	1200m	1000m	800m	600m	400m	200m
Section Times	1:20.82 [9] (0:11.85)	1:08.97 [9] (0:11.51)	0:57.46 [8] (0:11.75)	0:45.71 [8] (0:11.63)	0:34.08 [9] (0:11.30)	0:22.78 [9] (0:10.97)	0:11.81 [9] (0:11.81)
Average Speed [km/h]	45.6	62.6	61.7	62.4	64.8	65.9	60.9
Top Speed [km/h]	62.9	62.9	62.6	65.1	66.6	67.3	64.8
Avg. Dist. to Rail [m]	4.7	0.9	1.4	1.9	2.7	4.9	6.0
Avg. Stride Freq. [Hz]	2.1	2.1	2.2	2.2	2.2	2.3	2.2
Avg. Stride Length [m]	6.2	8.1	7.9	7.9	8.1	8.1	7.7



Report Created: Thu 4 April 2024 12:06 GMT+10

[] Ranking at each section and finish

No data available at this section -0----

NA No data available



Page 13/16



Horse/Jockey Name Final Rank Fastest Section Time (Section) Top Speed [km/h] (Section) Race State Skylon 0:11.18 (600m) Finished



Doomben QLD Professional

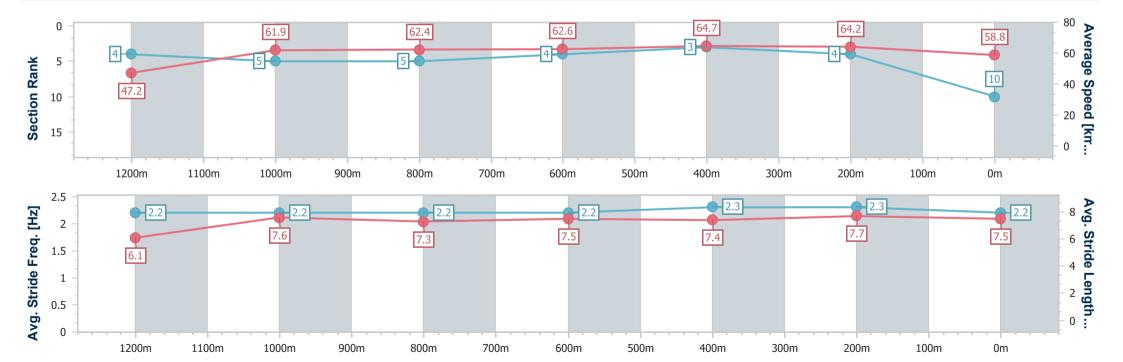
Race 7: BECOME A BRC MEMBER Class 2 Plate - 1350m



03 April 2024 - 15:25

Track Rating: Good 4, Weather: Fine, Rail Position: +8m

Section	Overall	1200m	1000m	800m	600m	400m	200m			
Section Times	1:20.97 [10] (0:11.44)	1:09.53 [4] (0:11.66)	0:57.87 [5] (0:11.59)	0:46.28 [5] (0:11.62)	0:34.66 [4] (0:11.18)	0:23.48 [3] (0:11.18)	0:12.30 [4] (0:12.30)			
Average Speed [km/h]	47.2	61.9	62.4	62.6	64.7	64.2	58.8			
Top Speed [km/h]	61.1	63.4	63.5	64.0	65.8	65.6	62.6			
Avg. Dist. to Rail [m]	3.3	1.3	1.6	1.6	0.9	0.4	1.3			
Avg. Stride Freq. [Hz]	2.2	2.2	2.2	2.2	2.3	2.3	2.2			
Avg. Stride Length [m]	6.1	7.6	7.3	7.5	7.4	7.7	7.5			



Report Created: Thu 4 April 2024 12:06 GMT+10

[] Ranking at each section and finish

-:--.- No data available at this section

NA No data available



Page 14/16



Horse/Jockey Name	Negation
Final Rank	11
Fastest Section Time (Section)	0:10.91 (400m)
Top Speed [km/h] (Section)	66.9 (400m)
Race State	Finished



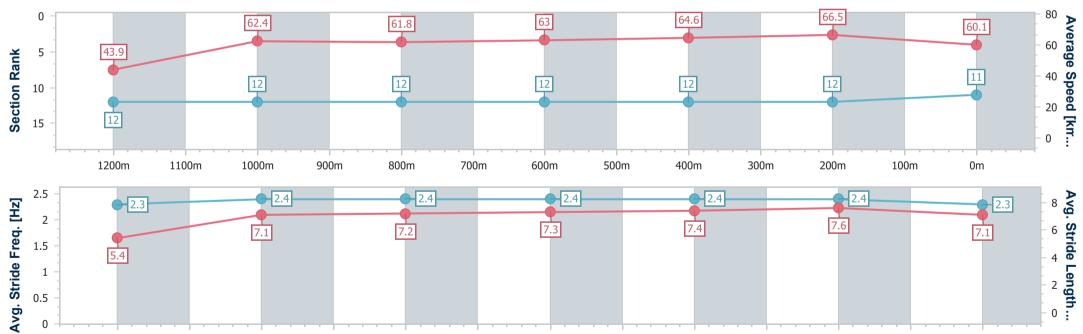
Race 7: BECOME A BRC MEMBER Class 2 Plate - 1350m



Track

03 April 2024 - 15:25	BRISBA
k Rating: Good 4, Weather: Fine, Rail Position: +8m	RACING

Section	Overall	1200m	1000m	800m	600m	400m	200m			
Section Times	1:21.20 [11] (0:12.35)	1:08.85 [12] (0:11.56)	0:57.29 [12] (0:11.66)	0:45.63 [12] (0:11.60)	0:34.03 [12] (0:11.13)	0:22.90 [12] (0:10.91)	0:11.99 [12] (0:11.99)			
Average Speed [km/h]	43.9	62.4	61.8	63.0	64.6	66.5	60.1			
Top Speed [km/h]	60.2	63.5	63.4	66.5	66.6	66.9	65.3			
Avg. Dist. to Rail [m]	7.2	0.8	1.1	2.1	0.6	2.7	1.8			
Avg. Stride Freq. [Hz]	2.3	2.4	2.4	2.4	2.4	2.4	2.3			
Avg. Stride Length [m]	5.4	7.1	7.2	7.3	7.4	7.6	7.1			



600m

500m

400m

300m

Report Created: Thu 4 April 2024 12:06 GMT+10

1100m

1000m

800m

900m

700m

1200m

Ranking at each section and finish []

No data available at this section -:----

NA No data available

0



0m

100m

200m

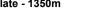


Horse/Jockey Name Final Rank 12 Fastest Section Time (Section) Top Speed [km/h] (Section) Race State Better Strings 0:11.37 (600m) 64.1 (600m) Finished



Doomben QLD Professional

Race 7: BECOME A BRC MEMBER Class 2 Plate - 1350m

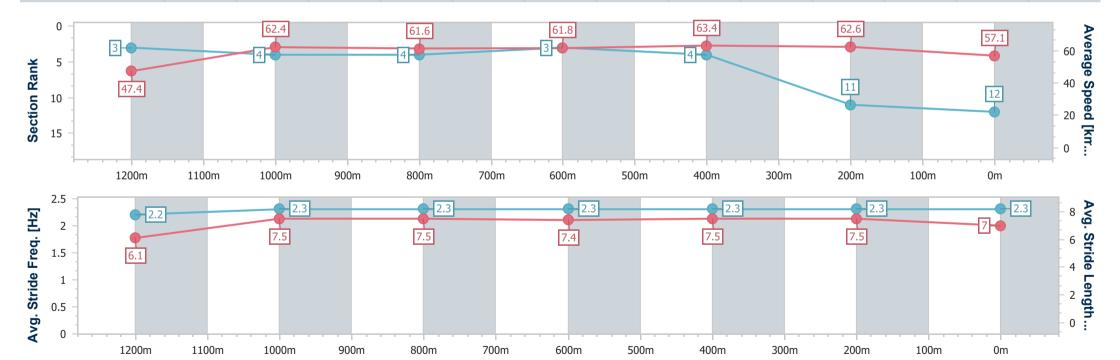


 $\frac{B\ R\ I\ S\ B\ A\ N\ E}{R\ A\ C\ I\ N\ G\ C\ L\ U\ B}$

03 April 2024 - 15:25

Track Rating: Good 4, Weather: Fine, Rail Position: +8m

Section	Overall	1200m	1000m	800m	600m	400m	200m	
Section Times	1:21.75 [12] (0:11.43)	1:10.32 [3] (0:11.52)	0:58.80 [4] (0:11.69)	0:47.11 [4] (0:11.60)	0:35.51 [3] (0:11.37)	0:24.14 [4] (0:11.57)	0:12.57 [11] (0:12.57)	
Average Speed [km/h]	47.4	62.4	61.6	61.8	63.4	62.6	57.1	
Top Speed [km/h]	62.7	63.3	62.7	63.3	64.1	63.7	59.7	
Avg. Dist. to Rail [m]	0.8	0.6	0.7	0.5	0.9	1.0	0.3	
Avg. Stride Freq. [Hz]	2.2	2.3	2.3	2.3	2.3	2.3	2.3	
Avg. Stride Length [m]	6.1	7.5	7.5	7.4	7.5	7.5	7.0	



Report Created: Thu 4 April 2024 12:06 GMT+10

[] Ranking at each section and finish

-:--- No data available at this section

NA No data available



Page 16/16