

Race 1: BECOME A BRC MEMBER BENCHMARK 70 Handicap - 1000m

RACING CLUB

06 April 2024 - 11:36

Track Rating: Soft 6, Weather: Overcast, Rail Position: +4.5m

Section Field						Overall 0:58.54	800m 0:45.55	600m 0:34.95	400m 0:23.97	200m 0:12.63		Last 600m 0:34.95	
rieiu	ımes	•				(0:12.99)	(0:10.60)	(0:10.98)	(0:11.34)	(0:12.63)		0.34.95	
Rank	TAE	3 Horse/Jockey	Barrier	Top Speed [km/h]	Fastest Section						Margin		Distance Travelled [m]
1	9	SHALAA'S MOMENT	9	68.8	0:10.68	0:58.54 [1]	0:44.55 [12]	0:33.87 [10]	0:23.02 [9]	0:12.08 [4]	0:58.54	0:33.87	
		Cejay Graham		800m	800m	(0:13.99)	(0:10.68)	(0:10.85)	(0:10.94)	(0:12.08)			
2	3	HIDDEN WEALTH	3	67.8	0:11.03	0:58.77 [2]	0:45.11 [9]	0:34.08 [11]	0:22.97 [11]	0:11.94 [8]	0.23L	0:34.08	+5
		James Orman		800m	800m	(0:13.66)	(0:11.03)	(0:11.11)	(0:11.03)	(0:11.94)			
3	11	XTRA GEAR	11	69.5	0:10.60	0:58.77 [3]	0:45.78 [1]	0:35.18 [1]	0:24.20 [1]	0:12.86 [1]	0L	0:35.18	-3
		Robbie Dolan		Overall	800m	(0:12.99)	(0:10.60)	(0:10.98)	(0:11.34)	(0:12.86)			
4	5	TIKKA READY	5	70.5	0:10.59	0:59.21 [4]	0:45.92 [4]	0:35.33 [3]	0:24.29 [4]	0:12.83 [3]	0.44L	0:35.33	-4
		Yvette Lewis		Overall	800m	(0:13.29)	(0:10.59)	(0:11.04)	(0:11.46)	(0:12.83)			
5	13	ORLABENT	13	70.5	0:10.58	0:59.33 [5]	0:45.92 [6]	0:35.34 [5]	0:24.22 [6]	0:12.78 [6]	0.12L	0:35.34	+1
		Andrew Mallyon		800m	800m	(0:13.41)	(0:10.58)	(0:11.12)	(0:11.44)	(0:12.78)			
6	12	RADIANT REMI	12	69.2	0:10.93	0:59.34 [6]	0:45.89 [8]	0:34.96 [9]	0:23.76 [10]	0:12.35 [10]	0.01L	0:34.96	+3
		Angela Jones		Overall	800m	(0:13.45)	(0:10.93)	(0:11.20)	(0:11.41)	(0:12.35)			
7	15	CAMPAI	15	70.4	0:10.64	0:59.34 [7]	0:46.34 [2]	0:35.70 [2]	0:24.62 [2]	0:13.16 [2]	0L	0:35.70	+2
		Tahlia Fenlon		Overall	800m	(0:13.00)	(0:10.64)	(0:11.08)	(0:11.46)	(0:13.16)			
8	6	SILVER ON RED	6	68.9	0:10.81	0:59.68 [8]	0:45.76 [11]	0:34.95 [12]	0:23.86 [12]	0:12.65 [12]	0.34L	0:34.95	+3
		Bailey Wheeler		800m	800m	(0:13.92)	(0:10.81)	(0:11.09)	(0:11.21)	(0:12.65)			
9	2	DEVASTATING	2	69.9	0:10.63	0:59.74 [9]	0:46.44 [5]	0:35.81 [4]	0:24.84 [3]	0:13.21 [5]	0.06L	0:35.81	-2
		Vlad Duric		Overall	800m	(0:13.30)	(0:10.63)	(0:10.97)	(0:11.63)	(0:13.21)			
10	1	DASHING GEE GEE	1	70.6	0:10.78	0:59.79 [10]	0:46.51 [3]	0:35.73 [6]	0:24.72 [5]	0:13.06 [7]	0.05L	0:35.73	+3
		Jim Byrne		Overall	800m	(0:13.28)	(0:10.78)	(0:11.01)	(0:11.66)	(0:13.06)			

Scratched: It's Gerry (#18), Heartoni (#7), All Stashed Up (#14), Flag Hall (#10), Redzoust (#16), Waterworld (#17), Liberty Steps (#19), On Hold (#20)

Report Created: Sat 6 April 2024 12:18 GMT+10

(Note: Timing is based on position data)

[] Ranking at each section and finish No data available at this section

No data available

NA

DNT

SCN Saddle cloth number DNF Did not finish Did not track





Race 1: BECOME A BRC MEMBER BENCHMARK 70 Handicap - 1000m

RACING CLUB

06 April 2024 - 11:36

Track Rating: Soft 6, Weather: Overcast, Rail Position: +4.5m

Section Field		S				Overall 0:58.54 (0:12.99)	800m 0:45.55 (0:10.60)	600m 0:34.95 (0:10.98)	400m 0:23.97 (0:11.34)	200m 0:12.63 (0:12.63)		Last 600m 0:34.95	
Rank	TAE	3 Horse/Jockey	Barrier	Top Speed [km/h]	Fastest Section						Margin		Distance Travelled [m]
11	4	KAT CHINNA	4	68.6	0:10.88	0:59.93 [11]	0:46.48 [7]	0:35.60 [8]	0:24.45 [8]	0:12.90 [11]	0.14L	0:35.60	+5
		Damien Thornton		800m	800m	(0:13.45)	(0:10.88)	(0:11.15)	(0:11.55)	(0:12.90)			
12	8	ISLAND MAGIC	8	69.3	0:10.64	1:00.00 [12]	0:46.33 [10]	0:35.69 [7]	0:24.54 [7]	0:13.10 [9]	0.07L	0:35.69	-4
		Ryan Maloney		800m	800m	(0:13.67)	(0:10.64)	(0:11.15)	(0:11.44)	(0:13.10)			

Scratched: It's Gerry (#18), Heartoni (#7), All Stashed Up (#14), Flag Hall (#10), Redzoust (#16), Waterworld (#17), Liberty Steps (#19), On Hold (#20)

Report Created: Sat 6 April 2024 12:18 GMT+10

[] Ranking at each section and finish No data available at this section

NA

No data available

SCN Saddle cloth number DNF Did not finish DNT Did not track

(Note: Timing is based on position data)





Horse/Jockey Name	Shalaa's Moment						
Final Rank	1						
Fastest Section Time (Section)	0:10.68 (800m)						
Top Speed [km/h] (Section)	68.8 (800m)						
Race State	Finished						

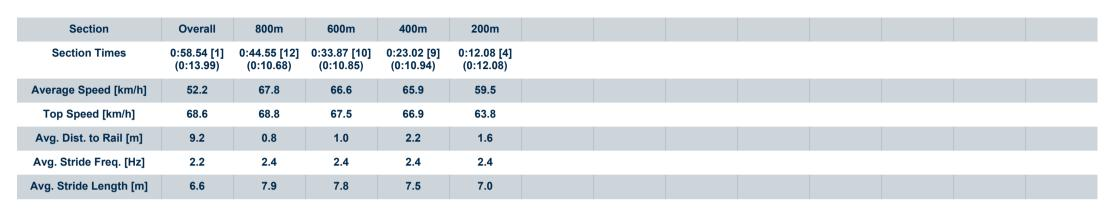


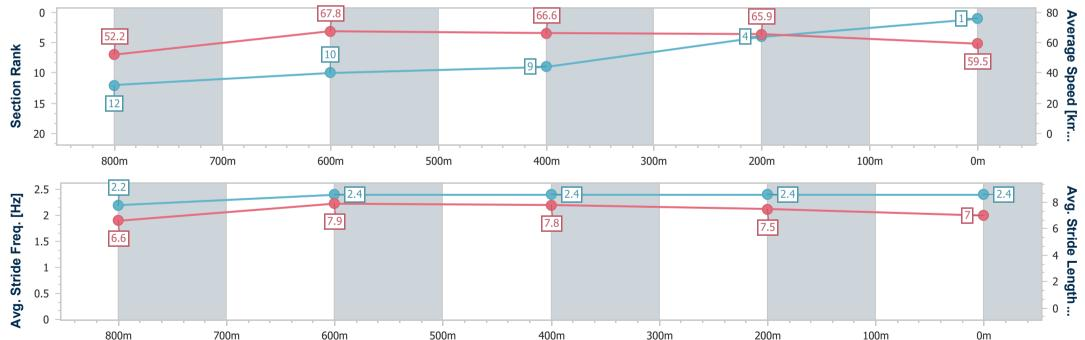
Race 1: BECOME A BRC MEMBER BENCHMARK 70 Handicap -1000m

BRISBANE RACING CLUB

06 April 2024 - 11:36

Track Rating: Soft 6, Weather: Overcast, Rail Position: +4.5m





400m

300m

200m

Report Created: Sat 6 April 2024 12:18 GMT+10

700m

600m

500m

[] Ranking at each section and finish

No data available at this section

800m

NA No data available



0m



Horse/Jockey Name	Hidden Wealth					
Final Rank	2					
Fastest Section Time (Section)	0:11.03 (800m)					
Top Speed [km/h] (Section)	67.8 (800m)					
Race State	Finished					



Race 1: BECOME A BRC MEMBER BENCHMARK 70 Handicap - 1000m

11:36 BRISBANE
RACING CLUB

06 April 2024 - 11:36

Track Rating: Soft 6, Weather: Overcast, Rail Position: +4.5m

Section	Overall	800m	600m	400m	200m								
Section Times	0:58.77 [2] (0:13.66)	0:45.11 [9] (0:11.03)	0:34.08 [11] (0:11.11)	0:22.97 [11] (0:11.03)	0:11.94 [8] (0:11.94)								
Average Speed [km/h]	53.3	66.7	66.1	65.4	60.1								
Top Speed [km/h]	67.7	67.8	67.7	67.3	64.2								
Avg. Dist. to Rail [m]	6.7	5.0	3.6	5.3	6.5								
Avg. Stride Freq. [Hz]	2.4	2.5	2.4	2.5	2.4								
Avg. Stride Length [m]	6.3	7.6	7.6	7.2	6.8								
0	70	00m	66.7 11 600m	50		66.1 11 400m	30	00m	8 8 200m	100	Om	60.1 Om	Average Speed [km
2.5 2.4			7.6			7.6			7.2			6.8	Avg. Stride Length

400m

300m

200m

Report Created: Sat 6 April 2024 12:18 GMT+10

700m

600m

500m

[] Ranking at each section and finish

-:--- No data available at this section

800m

NA No data available



0m

100m

Page 4/14



Horse/Jockey Name	Xtra Gear						
Final Rank	3						
Fastest Section Time (Section)	0:10.60 (800m)						
Top Speed [km/h] (Section)	69.5 (Overall)						
Race State	Finished						



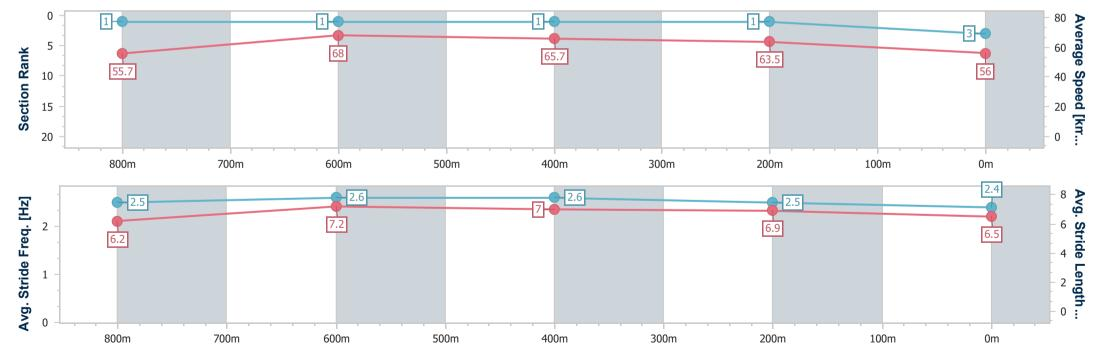
Race 1: BECOME A BRC MEMBER BENCHMARK 70 Handicap - 1000m

BRISBANE
RACING CLUB

06 April 2024 - 11:36

Track Rating: Soft 6, Weather: Overcast, Rail Position: +4.5m

Section	Overall	800m	600m	400m	200m
Section Times	0:58.77 [3] (0:12.99)	0:45.78 [1] (0:10.60)	0:35.18 [1] (0:10.98)	0:24.20 [1] (0:11.34)	0:12.86 [1] (0:12.86)
Average Speed [km/h]	55.7	68.0	65.7	63.5	56.0
Top Speed [km/h]	69.5	69.5	66.8	65.6	59.9
Avg. Dist. to Rail [m]	1.2	0.9	0.9	1.0	1.9
Avg. Stride Freq. [Hz]	2.5	2.6	2.6	2.5	2.4
Avg. Stride Length [m]	6.2	7.2	7.0	6.9	6.5



Report Created: Sat 6 April 2024 12:18 GMT+10

[] Ranking at each section and finish

-:--- No data available at this section

NA No data available



Page 5/14



Horse/Jockey Name	Tikka Ready						
Final Rank	4						
Fastest Section Time (Section)	0:10.59 (800m)						
Top Speed [km/h] (Section)	70.5 (Overall)						
Race State	Finished						



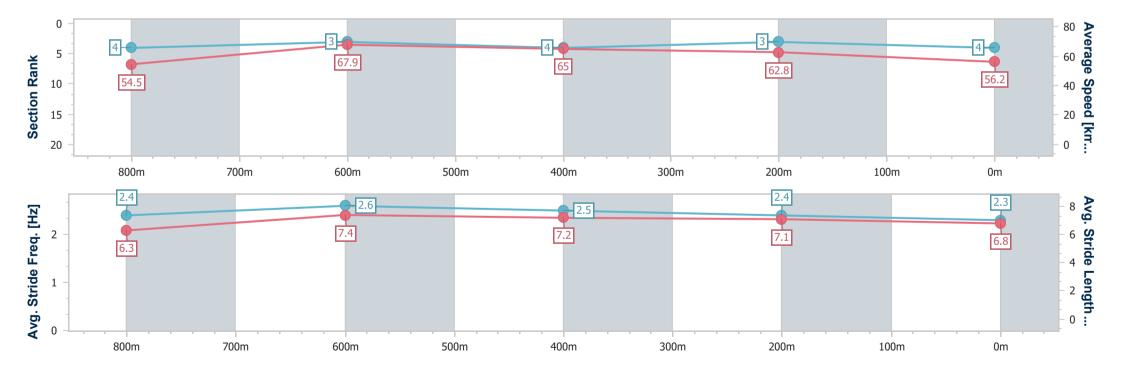
Race 1: BECOME A BRC MEMBER BENCHMARK 70 Handicap - 1000m

BRISBANE RACING CLUB

06 April 2024 - 11:36

Track Rating: Soft 6, Weather: Overcast, Rail Position: +4.5m

Section	Overall	800m	600m	400m	200m			
Section Times	0:59.21 [4] (0:13.29)	0:45.92 [4] (0:10.59)	0:35.33 [3] (0:11.04)	0:24.29 [4] (0:11.46)	0:12.83 [3] (0:12.83)			
Average Speed [km/h]	54.5	67.9	65.0	62.8	56.2			
Top Speed [km/h]	70.5	70.2	66.0	64.8	59.8			
Avg. Dist. to Rail [m]	3.9	0.3	0.8	3.3	4.9			
Avg. Stride Freq. [Hz]	2.4	2.6	2.5	2.4	2.3			
Avg. Stride Length [m]	6.3	7.4	7.2	7.1	6.8			



Report Created: Sat 6 April 2024 12:18 GMT+10

[] Ranking at each section and finish

-:--- No data available at this section

NA No data available



Page 6/14



Horse/Jockey Name	Orlabent					
Final Rank	5					
Fastest Section Time (Section)	0:10.58 (800m)					
Top Speed [km/h] (Section)	70.5 (800m)					
Race State	Finished					



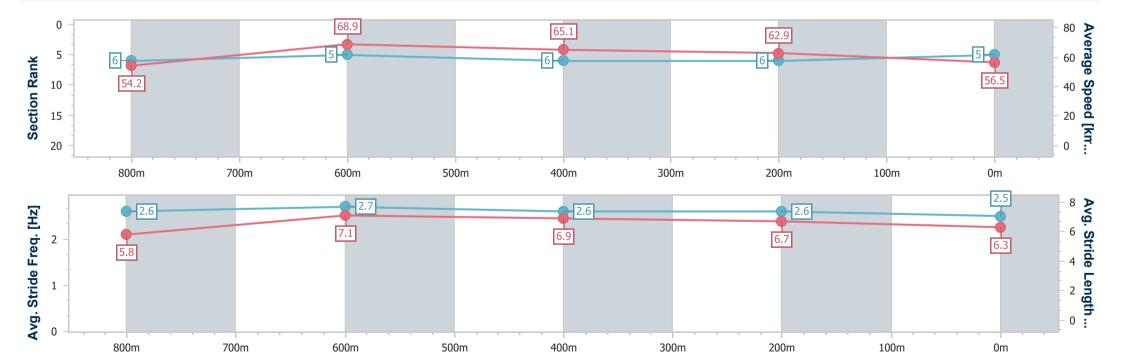
Race 1: BECOME A BRC MEMBER BENCHMARK 70 Handicap -1000m

BRISBANE RACING CLUB

06 April 2024 - 11:36

Track Rating: Soft 6, Weather: Overcast, Rail Position: +4.5m

Section	Overall	800m	600m	400m	200m			
Section Times	0:59.33 [5] (0:13.41)	0:45.92 [6] (0:10.58)	0:35.34 [5] (0:11.12)	0:24.22 [6] (0:11.44)	0:12.78 [6] (0:12.78)			
Average Speed [km/h]	54.2	68.9	65.1	62.9	56.5			
Top Speed [km/h]	70.3	70.5	66.8	64.5	61.5			
Avg. Dist. to Rail [m]	3.9	2.8	1.4	3.5	4.2			
Avg. Stride Freq. [Hz]	2.6	2.7	2.6	2.6	2.5			
Avg. Stride Length [m]	5.8	7.1	6.9	6.7	6.3			



Report Created: Sat 6 April 2024 12:18 GMT+10

Ranking at each section and finish []

No data available at this section

No data available NA



Page 7/14



Horse/Jockey Name	Radiant Remi						
Final Rank	6						
Fastest Section Time (Section)	0:10.93 (800m)						
Top Speed [km/h] (Section)	69.2 (Overall)						
Race State	Finished						



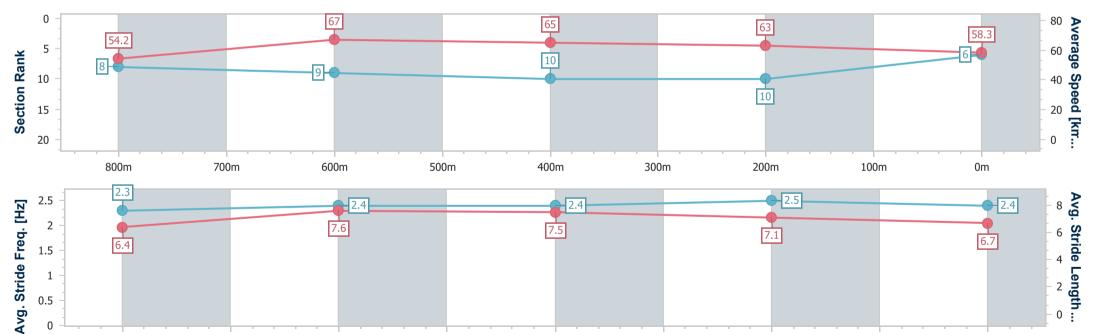
Race 1: BECOME A BRC MEMBER BENCHMARK 70 Handicap - 1000m



06 April 2024 - 11:36

Track Rating: Soft 6, Weather: Overcast, Rail Position: +4.5m

Section	Overall	800m	600m	400m	200m			
Section Times	0:59.34 [6] (0:13.45)	0:45.89 [8] (0:10.93)	0:34.96 [9] (0:11.20)	0:23.76 [10] (0:11.41)	0:12.35 [10] (0:12.35)			
Average Speed [km/h]	54.2	67.0	65.0	63.0	58.3			
Top Speed [km/h]	69.2	68.1	66.3	65.4	61.5			
Avg. Dist. to Rail [m]	4.6	4.4	2.2	6.0	7.7			
Avg. Stride Freq. [Hz]	2.3	2.4	2.4	2.5	2.4			
Avg. Stride Length [m]	6.4	7.6	7.5	7.1	6.7			



400m

300m

200m

Report Created: Sat 6 April 2024 12:18 GMT+10

700m

600m

500m

[] Ranking at each section and finish

-:--- No data available at this section

800m

NA No data available



0m

100m



Horse/Jockey Name	Campai
Final Rank	7
Fastest Section Time (Section)	0:10.64 (800m)
Top Speed [km/h] (Section)	70.4 (Overall)
Race State	Finished



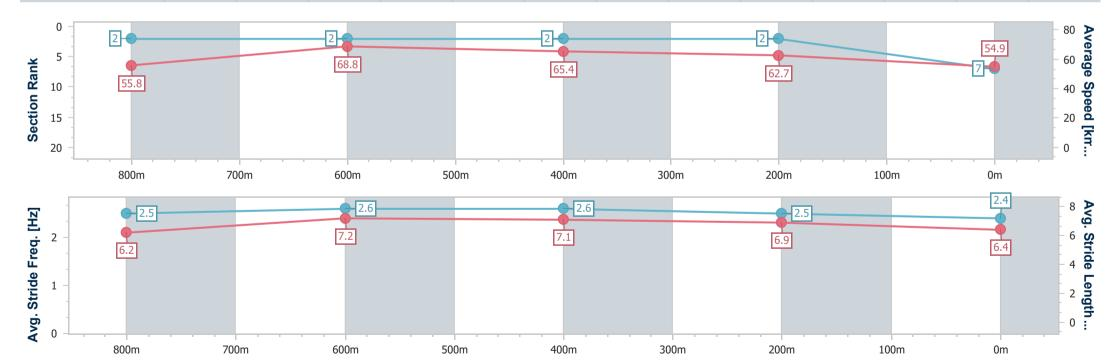
Race 1: BECOME A BRC MEMBER BENCHMARK 70 Handicap - 1000m

BRISBANE RACING CLUB

06 April 2024 - 11:36

Track Rating: Soft 6, Weather: Overcast, Rail Position: +4.5m

Section	Overall	800m	600m	400m	200m			
Section Times	0:59.34 [7] (0:13.00)	0:46.34 [2] (0:10.64)	0:35.70 [2] (0:11.08)	0:24.62 [2] (0:11.46)	0:13.16 [2] (0:13.16)			
Average Speed [km/h]	55.8	68.8	65.4	62.7	54.9			
Top Speed [km/h]	70.4	70.3	66.4	64.2	59.2			
Avg. Dist. to Rail [m]	4.6	3.3	1.4	1.5	3.1			
Avg. Stride Freq. [Hz]	2.5	2.6	2.6	2.5	2.4			
Avg. Stride Length [m]	6.2	7.2	7.1	6.9	6.4			



Report Created: Sat 6 April 2024 12:18 GMT+10

[] Ranking at each section and finish

-:--- No data available at this section

NA No data available



Page 9/14



Horse/Jockey Name	Silver On Red
Final Rank	8
Fastest Section Time (Section)	0:10.81 (800m)
Top Speed [km/h] (Section)	68.9 (800m)
Race State	Finished



Race 1: BECOME A BRC MEMBER BENCHMARK 70 Handicap -1000m

BRISBANE RACING CLUB

06 April 2024 - 11:36

Track Rating: Soft 6, Weather: Overcast, Rail Position: +4.5m

Section	Overall	800m	600m	400m	200m							
Section Times	0:59.68 [8] (0:13.92)	0:45.76 [11] (0:10.81)	0:34.95 [12] (0:11.09)	0:23.86 [12] (0:11.21)	0:12.65 [12] (0:12.65)							
Average Speed [km/h]	52.5	67.6	65.6	64.1	57.0							
Top Speed [km/h]	67.2	68.9	67.2	67.0	62.0					'		
Avg. Dist. to Rail [m]	8.8	3.4	1.8	3.9	5.7							
Avg. Stride Freq. [Hz]	2.2	2.5	2.4	2.4	2.3							
Avg. Stride Length [m]	6.6	7.7	7.6	7.4	6.9							
Section Rank 10 15 20			67.6			65.6			12		57	80 Average Speed [km
800m 2.5 2.7 1.5 0.5 0.5 0.5		00m	600m		00m	400m	300n	n 20	7.4	100m	0m 2.3 6.9	Avg. Stride Length

400m

300m

200m

Report Created: Sat 6 April 2024 12:18 GMT+10

700m

600m

500m

Ranking at each section and finish []

No data available at this section

800m

No data available NA



0m

100m



Horse/Jockey Name	Devastating
Final Rank	9
Fastest Section Time (Section)	0:10.63 (800m)
Top Speed [km/h] (Section)	69.9 (Overall)
Race State	Finished



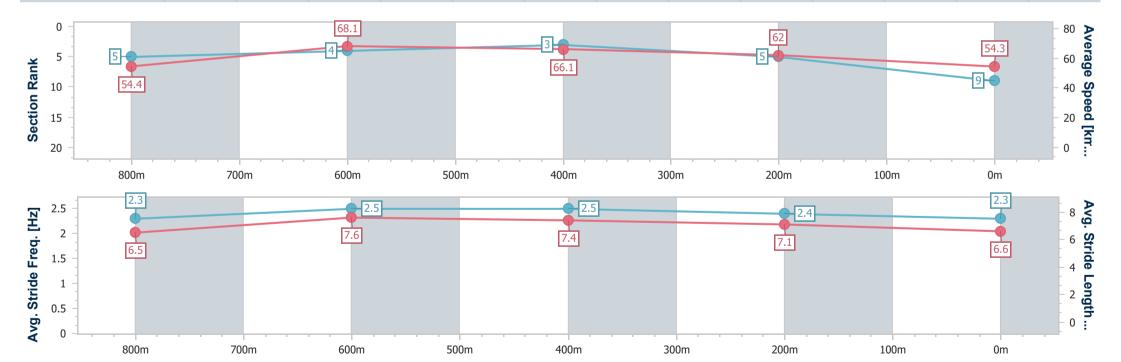
Race 1: BECOME A BRC MEMBER BENCHMARK 70 Handicap - 1000m



06 April 2024 - 11:36

Track Rating: Soft 6, Weather: Overcast, Rail Position: +4.5m

Section	Overall	800m	600m	400m	200m			
Section Times	0:59.74 [9] (0:13.30)	0:46.44 [5] (0:10.63)	0:35.81 [4] (0:10.97)	0:24.84 [3] (0:11.63)	0:13.21 [5] (0:13.21)			
Average Speed [km/h]	54.4	68.1	66.1	62.0	54.3			
Top Speed [km/h]	69.9	68.8	67.5	64.6	59.1			
Avg. Dist. to Rail [m]	1.6	2.3	0.9	1.9	3.7			
Avg. Stride Freq. [Hz]	2.3	2.5	2.5	2.4	2.3			
Avg. Stride Length [m]	6.5	7.6	7.4	7.1	6.6			



Report Created: Sat 6 April 2024 12:18 GMT+10

[] Ranking at each section and finish

-:--- No data available at this section

NA No data available



Page 11/14



Horse/Jockey Name	Dashing Gee Gee
Final Rank	10
Fastest Section Time (Section)	0:10.78 (800m)
Top Speed [km/h] (Section)	70.6 (Overall)
Race State	Finished



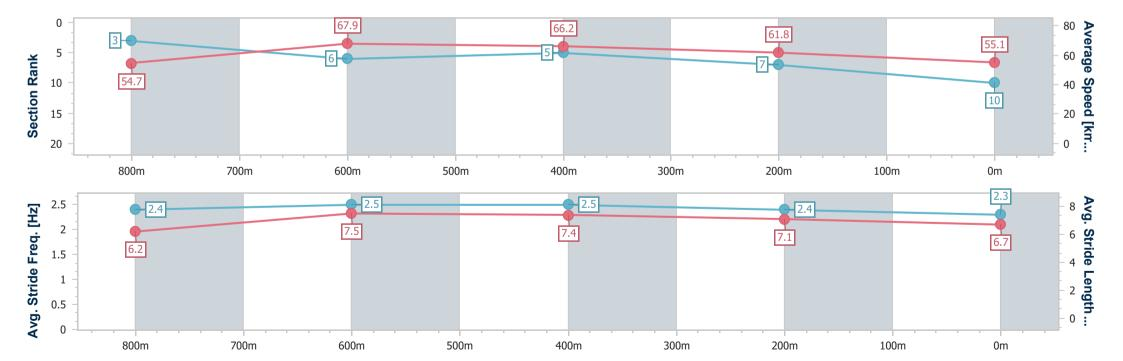
Race 1: BECOME A BRC MEMBER BENCHMARK 70 Handicap - 1000m

BRISBANE RACING CLUB

06 April 2024 - 11:36

Track Rating: Soft 6, Weather: Overcast, Rail Position: +4.5m

Section	Overall	800m	600m	400m	200m	
Section Times	0:59.79 [10] (0:13.28)	0:46.51 [3] (0:10.78)	0:35.73 [6] (0:11.01)	0:24.72 [5] (0:11.66)	0:13.06 [7] (0:13.06)	
Average Speed [km/h]	54.7	67.9	66.2	61.8	55.1	
Top Speed [km/h]	70.6	69.7	67.5	64.4	59.2	
Avg. Dist. to Rail [m]	4.0	3.7	2.7	5.2	6.3	
Avg. Stride Freq. [Hz]	2.4	2.5	2.5	2.4	2.3	
Avg. Stride Length [m]	6.2	7.5	7.4	7.1	6.7	



Report Created: Sat 6 April 2024 12:18 GMT+10

[] Ranking at each section and finish

-:--- No data available at this section

NA No data available



Page 12/14



Horse/Jockey Name	Kat Chinna
Final Rank	11
Fastest Section Time (Section)	0:10.88 (800m)
Top Speed [km/h] (Section)	68.6 (800m)
Race State	Finished



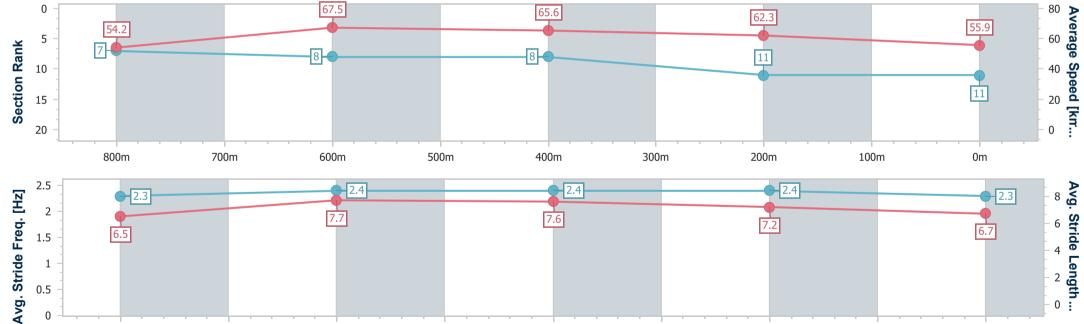
Race 1: BECOME A BRC MEMBER BENCHMARK 70 Handicap -1000m



06 April 2024 - 11:36

Track Rating: Soft 6, Weather: Overcast, Rail Position: +4.5m

Section	Overall	800m	600m	400m	200m				
Section Times	0:59.93 [11] (0:13.45)	0:46.48 [7] (0:10.88)	0:35.60 [8] (0:11.15)	0:24.45 [8] (0:11.55)	0:12.90 [11] (0:12.90)				
Average Speed [km/h]	54.2	67.5	65.6	62.3	55.9				
Top Speed [km/h]	68.6	68.6	67.2	66.3	58.8				
Avg. Dist. to Rail [m]	8.0	4.1	3.0	7.5	10.5				
Avg. Stride Freq. [Hz]	2.3	2.4	2.4	2.4	2.3				
Avg. Stride Length [m]	6.5	7.7	7.6	7.2	6.7				



400m

300m

200m

Report Created: Sat 6 April 2024 12:18 GMT+10

700m

600m

500m

800m

Ranking at each section and finish []

No data available at this section

No data available NA

0



0m

100m



Horse/Jockey Name	Island Magic
Final Rank	12
Fastest Section Time (Section)	0:10.64 (800m)
Top Speed [km/h] (Section)	69.3 (800m)
Race State	Finished



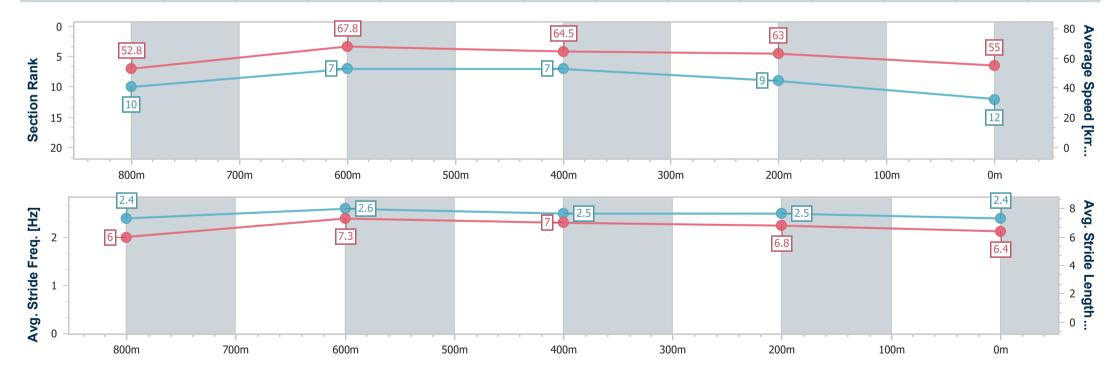
Race 1: BECOME A BRC MEMBER BENCHMARK 70 Handicap - 1000m



06 April 2024 - 11:36

Track Rating: Soft 6, Weather: Overcast, Rail Position: +4.5m

Section	Overall	800m	600m	400m	200m
Section Times	1:00.00 [12] (0:13.67)	0:46.33 [10] (0:10.64)	0:35.69 [7] (0:11.15)	0:24.54 [7] (0:11.44)	0:13.10 [9] (0:13.10)
Average Speed [km/h]	52.8	67.8	64.5	63.0	55.0
Top Speed [km/h]	68.6	69.3	65.2	65.1	59.8
Avg. Dist. to Rail [m]	2.5	0.3	0.5	1.7	3.4
Avg. Stride Freq. [Hz]	2.4	2.6	2.5	2.5	2.4
Avg. Stride Length [m]	6.0	7.3	7.0	6.8	6.4



Report Created: Sat 6 April 2024 12:18 GMT+10

[] Ranking at each section and finish

-:--- No data available at this section

NA No data available



Page 14/14



Race 2: STRADBROKE SEASON ON SALE NOW QTIS Two-Year-Old Handicap - 1200m

. 06 April 2024 - 12:15



Track Rating: Soft 6, Weather: Overcast, Rail Position: +4.5m

Sect Field	ion I Time	s				Overall 1:12.37 (0:13.39)	1000m 0:58.98 (0:11.10)	800m 0:47.88 (0:11.56)	600m 0:36.32 (0:12.02)	400m 0:24.30 (0:11.82)	200m 0:12.48 (0:12.48)		Last 600m 0:36.32	
Ran	k TA	B Horse/Jockey	Barrier	Top Speed [km/h]	Fastest Section							Margin		Distance Travelled [m]
1	1	GIN A TONIC	1	69.4	0:11.11	1:12.37 [1]	0:58.98 [1]	0:47.87 [2]	0:36.29 [2]	0:24.30 [1]	0:12.48 [1]	1:12.37	0:36.29	
		Michael Cahill		Overall	1000m	(0:13.39)	(0:11.11)	(0:11.58)	(0:11.99)	(0:11.82)	(0:12.48)			
2	14	RUN LUCY RUN	14	66.0	0:11.10	1:12.69 [2]	0:58.77 [8]	0:47.67 [7]	0:36.15 [5]	0:24.30 [3]	0:12.64 [2]	0.32L	0:36.15	-5
		Damien Thornton		1000m	1000m	(0:13.92)	(0:11.10)	(0:11.52)	(0:11.85)	(0:11.66)	(0:12.64)			
3	17	JEMOMA ALPILAGE	17	68.6	0:11.06	1:12.75 [3]	0:58.86 [7]	0:47.80 [6]	0:36.04 [7]	0:24.13 [8]	0:12.51 [4]	0.06L	0:36.04	+8
		Taylor Marshall		1000m	1000m	(0:13.89)	(0:11.06)	(0:11.76)	(0:11.91)	(0:11.62)	(0:12.51)			
4	2	ITALIAN RIVIERA	2	67.1	0:11.01	1:12.90 [4]	0:58.77 [10]	0:47.76 [9]	0:36.07 [10]	0:24.08 [11]	0:12.43 [7]	0.15L	0:36.07	+2
		Kyle Wilson-Taylor		1000m	1000m	(0:14.13)	(0:11.01)	(0:11.69)	(0:11.99)	(0:11.65)	(0:12.43)			
5	9	BOOMTOWN BOSS	9	68.1	0:11.04	1:13.00 [5]	0:59.40 [2]	0:48.36 [4]	0:36.57 [4]	0:24.58 [4]	0:12.82 [3]	0.1L	0:36.57	+2
		James Orman		Overall	1000m	(0:13.60)	(0:11.04)	(0:11.79)	(0:11.99)	(0:11.76)	(0:12.82)			
6	7	AGE OF AQUARIUS	7	67.3	0:11.15	1:13.24 [6]	0:59.06 [11]	0:47.91 [11]	0:36.29 [12]	0:24.40 [12]	0:12.67 [9]	0.24L	0:36.29	+3
		Jake Bayliss		1000m	1000m	(0:14.18)	(0:11.15)	(0:11.62)	(0:11.89)	(0:11.73)	(0:12.67)			
7	13	ELECTRIC BRAE	13	65.0	0:11.21	1:13.24 [7]	0:59.26 [9]	0:48.05 [10]	0:36.48 [9]	0:24.54 [10]	0:12.84 [6]	0L	0:36.48	-3
		Martin Harley		1000m	1000m	(0:13.98)	(0:11.21)	(0:11.57)	(0:11.94)	(0:11.70)	(0:12.84)			
8	5	I'M ZAC	5	69.4	0:10.86	1:13.48 [8]	0:59.85 [3]	0:48.99 [1]	0:37.43 [1]	0:25.38 [2]	0:13.24 [5]	0.24L	0:37.43	-1
		Kirk Matheson		1000m	1000m	(0:13.63)	(0:10.86)	(0:11.56)	(0:12.05)	(0:12.14)	(0:13.24)			
9	21	BENGAL DIAMOND	21	67.3	0:11.25	1:13.49 [9]	0:59.16 [14]	0:47.91 [13]	0:36.34 [13]	0:24.54 [13]	0:12.82 [11]	0.01L	0:36.34	+6
		Mark Du Plessis		1000m	1000m	(0:14.33)	(0:11.25)	(0:11.57)	(0:11.80)	(0:11.72)	(0:12.82)			
10	23	BLACK ASSASSIN	23	64.3	0:11.40	1:13.78 [10]	0:59.47 [13]	0:48.07 [14]	0:36.42 [14]	0:24.62 [14]	0:12.81 [14]	0.29L	0:36.42	-5
		Anthony Allen		1000m	1000m	(0:14.31)	(0:11.40)	(0:11.65)	(0:11.80)	(0:11.81)	(0:12.81)			

Scratched: Rothweiler (#22), Step Along (#4), Pareto (#10), Proclaimer (#18), Ally (#15), Flame Tree Star (#16), Alpha Bravo (#8), Bee Two (#20)

Report Created: Sat 6 April 2024 12:49 GMT+10 (Note: Timing is based on position data)

[] Ranking at each section and finish .:-..- No data available at this section

NA No data available

SCN Saddle cloth number
DNF Did not finish
DNT Did not track



Page 1/17



Race 2: STRADBROKE SEASON ON SALE NOW QTIS Two-Year-Old Handicap - 1200m

06 April 2024 - 12:15



Track Rating: Soft 6, Weather: Overcast, Rail Position: +4.5m

Sectio Field T		3				Overall 1:12.37 (0:13.39)	1000m 0:58.98 (0:11.10)	800m 0:47.88 (0:11.56)	600m 0:36.32 (0:12.02)	400m 0:24.30 (0:11.82)	200m 0:12.48 (0:12.48)		Last 600m 0:36.32	
Rank	TAB	B Horse/Jockey	Barrier	Top Speed [km/h]	Fastest Section							Margin		Distance Travelled [m]
11	19	ORIENTE	19	66.4	0:11.15	1:13.95 [11]	1:00.06 [6]	0:48.91 [8]	0:37.24 [8]	0:25.49 [5]	0:13.39 [8]	0.17L	0:37.24	+3
		Robbie Dolan		1000m	1000m	(0:13.89)	(0:11.15)	(0:11.67)	(0:11.75)	(0:12.10)	(0:13.39)			
12	12	TIME TO PROPHET	12	66.0	0:11.08	1:14.26 [12]	0:59.97 [12]	0:48.89 [12]	0:37.33 [11]	0:25.56 [9]	0:13.56 [12]	0.31L	0:37.33	-4
		Nikita Beriman		Overall	1000m	(0:14.29)	(0:11.08)	(0:11.56)	(0:11.77)	(0:12.00)	(0:13.56)			
13	6	ZELEZNY	6	67.4	0:10.97	1:14.27 [13]	1:00.63 [4]	0:49.66 [3]	0:37.93 [3]	0:25.79 [6]	0:13.56 [13]	0.01L	0:37.93	+4
		Angela Jones		1000m	1000m	(0:13.64)	(0:10.97)	(0:11.73)	(0:12.14)	(0:12.23)	(0:13.56)			
14	3	MISHANI ECLIPSE	3	67.9	0:11.18	1:14.44 [14]	1:00.72 [5]	0:49.54 [5]	0:37.85 [6]	0:25.89 [7]	0:13.78 [10]	0.17L	0:37.85	+2
		Samantha Collett		1000m	1000m	(0:13.72)	(0:11.18)	(0:11.69)	(0:11.96)	(0:12.11)	(0:13.78)			
15	11	SUSPICIOUS AL	11	64.3	0:11.45	1:14.58 [15]	1:00.15 [15]	0:48.70 [15]	0:37.17 [15]	0:25.39 [15]	0:13.38 [15]	0.14L	0:37.17	+3
		Cejay Graham		1000m	1000m	(0:14.43)	(0:11.45)	(0:11.53)	(0:11.78)	(0:12.01)	(0:13.38)			

Scratched: Rothweiler (#22), Step Along (#4), Pareto (#10), Proclaimer (#18), Ally (#15), Flame Tree Star (#16), Alpha Bravo (#8), Bee Two (#20)

Report Created: Sat 6 April 2024 12:49 GMT+10

[] Ranking at each section and finish .:-..- No data available at this section

No data available at this :
No data available

NA

SCN Saddle cloth number
DNF Did not finish
DNT Did not track

(Note: Timing is based on position data)





Horse/Jockey Name	Gin A Tonic
Final Rank	1
Fastest Section Time (Section)	0:11.11 (1000m)
Top Speed [km/h] (Section)	69.4 (Overall)
Race State	Finished



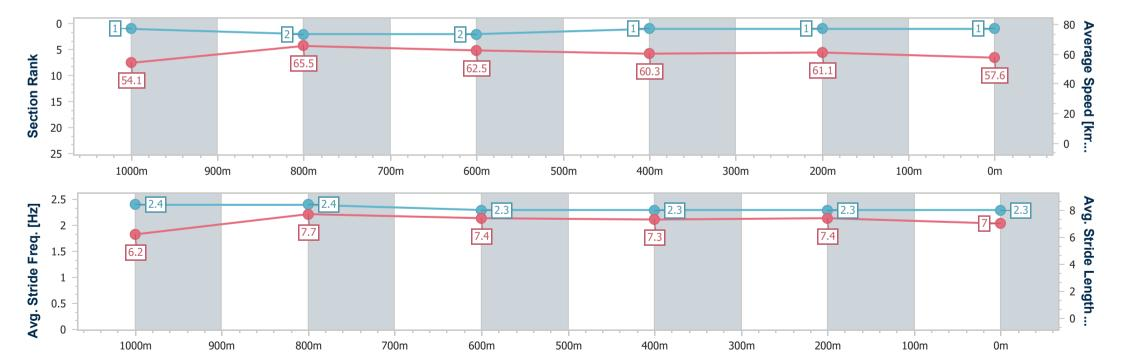
Race 2: STRADBROKE SEASON ON SALE NOW QTIS Two-Year -Old Handicap - 1200m

06 April 2024 - 12:15



Track Rating: Soft 6, Weather: Overcast, Rail Position: +4.5m

Section	Overall	1000m	800m	600m	400m	200m
Section Times	1:12.37 [1] (0:13.39)	0:58.98 [1] (0:11.11)	0:47.87 [2] (0:11.58)	0:36.29 [2] (0:11.99)	0:24.30 [1] (0:11.82)	0:12.48 [1] (0:12.48)
Average Speed [km/h]	54.1	65.5	62.5	60.3	61.1	57.6
Top Speed [km/h]	69.4	67.5	63.7	61.6	62.1	61.6
Avg. Dist. to Rail [m]	9.8	2.4	0.8	1.4	1.1	2.2
Avg. Stride Freq. [Hz]	2.4	2.4	2.3	2.3	2.3	2.3
Avg. Stride Length [m]	6.2	7.7	7.4	7.3	7.4	7.0



Report Created: Sat 6 April 2024 12:49 GMT+10

[] Ranking at each section and finish

-:--- No data available at this section

NA No data available



Page 3/17



Horse/Jockey Name	Run Lucy Run
Final Rank	2
Fastest Section Time (Section)	0:11.10 (1000m)
Top Speed [km/h] (Section)	66.0 (1000m)
Race State	Finished



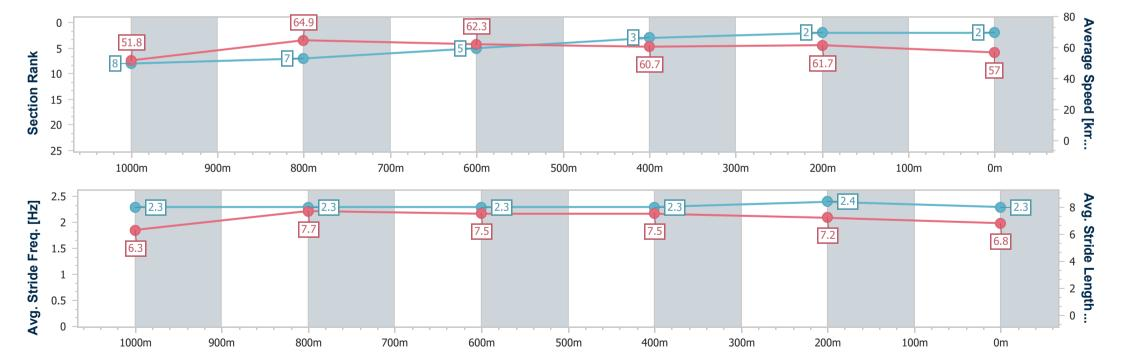
Race 2: STRADBROKE SEASON ON SALE NOW QTIS Two-Year -Old Handicap - 1200m

06 April 2024 - 12:15



Track Rating: Soft 6, Weather: Overcast, Rail Position: +4.5m

Section	Overall	1000m	800m	600m	400m	200m
Section Times	1:12.69 [2] (0:13.92)	0:58.77 [8] (0:11.10)	0:47.67 [7] (0:11.52)	0:36.15 [5] (0:11.85)	0:24.30 [3] (0:11.66)	0:12.64 [2] (0:12.64)
Average Speed [km/h]	51.8	64.9	62.3	60.7	61.7	57.0
Top Speed [km/h]	65.0	66.0	63.8	62.2	63.7	59.7
Avg. Dist. to Rail [m]	4.0	0.7	0.5	0.8	1.1	2.2
Avg. Stride Freq. [Hz]	2.3	2.3	2.3	2.3	2.4	2.3
Avg. Stride Length [m]	6.3	7.7	7.5	7.5	7.2	6.8



Report Created: Sat 6 April 2024 12:49 GMT+10

[] Ranking at each section and finish

-:--- No data available at this section

NA No data available



Page 4/17



Horse/Jockey Name	Jemoma Alpilage
Final Rank	3
Fastest Section Time (Section)	0:11.06 (1000m)
Top Speed [km/h] (Section)	68.6 (1000m)
Paca Stata	Finished



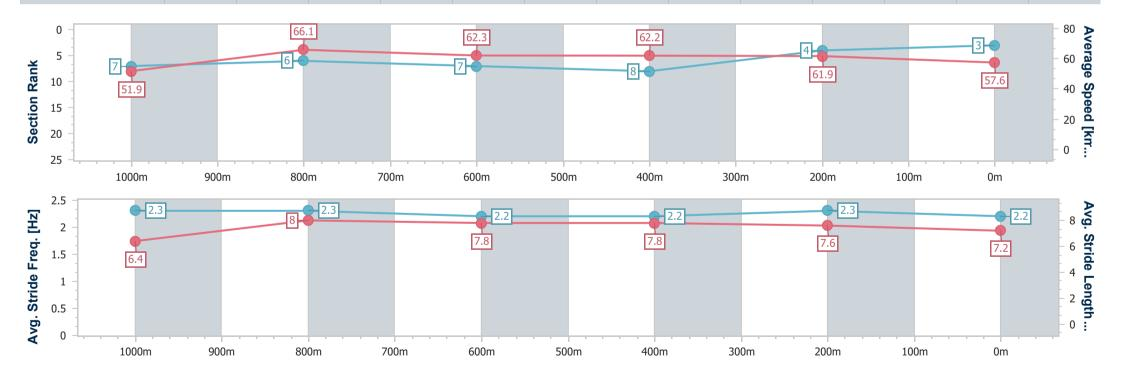
Race 2: STRADBROKE SEASON ON SALE NOW QTIS Two-Year -Old Handicap - 1200m

06 April 2024 - 12:15



Track Rating: Soft 6, Weather: Overcast, Rail Position: +4.5m

Section	Overall	1000m	800m	600m	400m	200m				
Section Times	1:12.75 [3] (0:13.89)	0:58.86 [7] (0:11.06)	0:47.80 [6] (0:11.76)	0:36.04 [7] (0:11.91)	0:24.13 [8] (0:11.62)	0:12.51 [4] (0:12.51)				
Average Speed [km/h]	51.9	66.1	62.3	62.2	61.9	57.6				
Top Speed [km/h]	66.9	68.6	64.3	62.8	63.6	60.3				
Avg. Dist. to Rail [m]	8.1	2.9	4.5	5.2	8.5	6.0				
Avg. Stride Freq. [Hz]	2.3	2.3	2.2	2.2	2.3	2.2				
Avg. Stride Length [m]	6.4	8.0	7.8	7.8	7.6	7.2				I



Report Created: Sat 6 April 2024 12:49 GMT+10

[] Ranking at each section and finish

-:--- No data available at this section

NA No data available



Page 5/17



Horse/Jockey Name	Italian Riviera
Final Rank	4
Fastest Section Time (Section)	0:11.01 (1000m)
Top Speed [km/h] (Section)	67.1 (1000m)
Race State	Finished



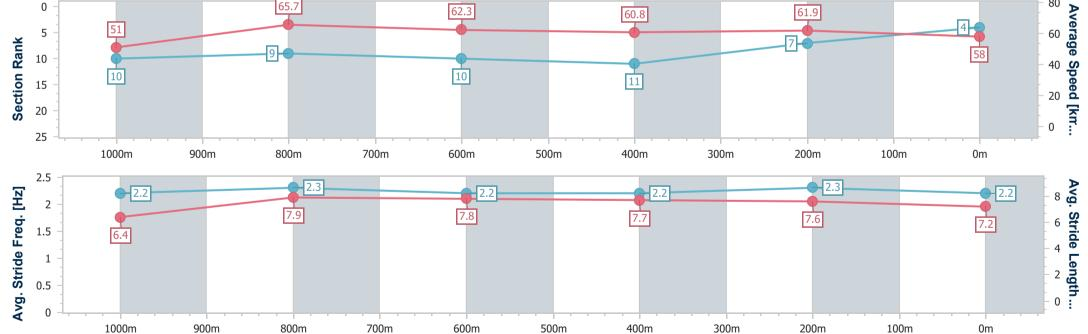
Race 2: STRADBROKE SEASON ON SALE NOW QTIS Two-Year -Old Handicap - 1200m

06 April 2024 - 12:15



Track Rating: Soft 6, Weather: Overcast, Rail Position: +4.5m

Section	Overall	1000m	800m	600m	400m	200m		
Section Times	1:12.90 [4] (0:14.13)	0:58.77 [10] (0:11.01)	0:47.76 [9] (0:11.69)	0:36.07 [10] (0:11.99)	0:24.08 [11] (0:11.65)	0:12.43 [7] (0:12.43)		
Average Speed [km/h]	51.0	65.7	62.3	60.8	61.9	58.0		
Top Speed [km/h]	65.7	67.1	63.8	62.9	62.8	61.1		
Avg. Dist. to Rail [m]	5.9	1.4	2.8	2.8	3.3	4.6		
Avg. Stride Freq. [Hz]	2.2	2.3	2.2	2.2	2.3	2.2		
Avg. Stride Length [m]	6.4	7.9	7.8	7.7	7.6	7.2		



Report Created: Sat 6 April 2024 12:49 GMT+10

[] Ranking at each section and finish

-:--- No data available at this section

NA No data available



Page 6/17



Horse/Jockey Name	Boomtown Boss
Final Rank	5
Fastest Section Time (Section)	0:11.04 (1000m)
Top Speed [km/h] (Section)	68.1 (Overall)
Race State	Finished



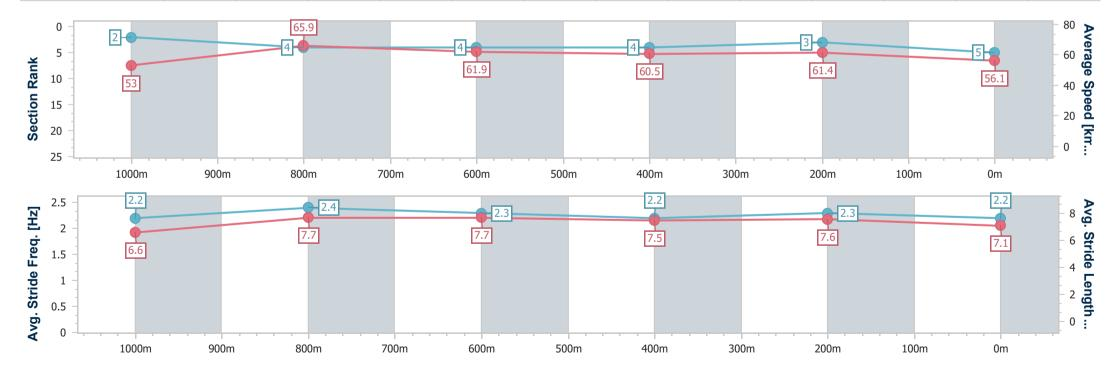
Race 2: STRADBROKE SEASON ON SALE NOW QTIS Two-Year -Old Handicap - 1200m

06 April 2024 - 12:15



Track Rating: Soft 6, Weather: Overcast, Rail Position: +4.5m

Section	Overall	1000m	800m	600m	400m	200m
Section Times	1:13.00 [5] (0:13.60)	0:59.40 [2] (0:11.04)	0:48.36 [4] (0:11.79)	0:36.57 [4] (0:11.99)	0:24.58 [4] (0:11.76)	0:12.82 [3] (0:12.82)
Average Speed [km/h]	53.0	65.9	61.9	60.5	61.4	56.1
Top Speed [km/h]	68.1	67.6	63.8	61.1	62.1	60.0
Avg. Dist. to Rail [m]	1.7	2.4	3.2	1.4	2.9	3.4
Avg. Stride Freq. [Hz]	2.2	2.4	2.3	2.2	2.3	2.2
Avg. Stride Length [m]	6.6	7.7	7.7	7.5	7.6	7.1



Report Created: Sat 6 April 2024 12:49 GMT+10

[] Ranking at each section and finish

-:--- No data available at this section

NA No data available



Page 7/17



Horse/Jockey Name	Age Of Aquarius
Final Rank	6
Fastest Section Time (Section)	0:11.15 (1000m)
Top Speed [km/h] (Section)	67.3 (1000m)
Race State	Finished



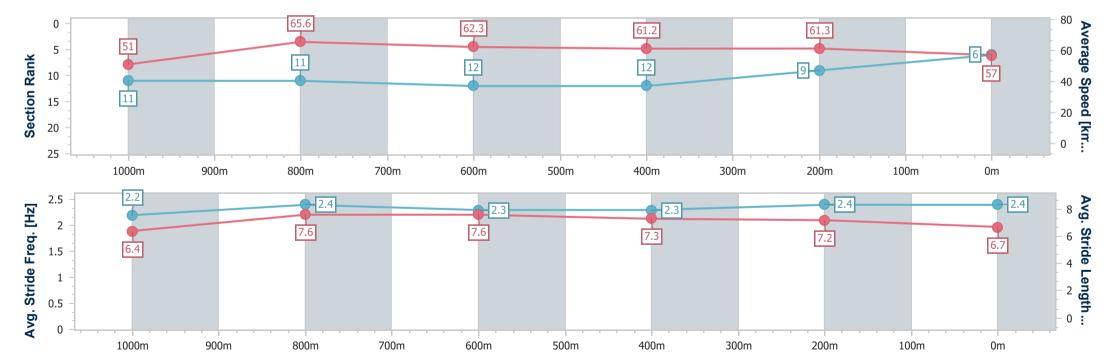
Race 2: STRADBROKE SEASON ON SALE NOW QTIS Two-Year -Old Handicap - 1200m

06 April 2024 - 12:15



Track Rating: Soft 6, Weather: Overcast, Rail Position: +4.5m

Section	Overall	1000m	800m	600m	400m	200m			
Section Times	1:13.24 [6] (0:14.18)	0:59.06 [11] (0:11.15)	0:47.91 [11] (0:11.62)	0:36.29 [12] (0:11.89)	0:24.40 [12] (0:11.73)	0:12.67 [9] (0:12.67)			
Average Speed [km/h]	51.0	65.6	62.3	61.2	61.3	57.0			
Top Speed [km/h]	65.2	67.3	64.5	63.8	63.5	59.5			
Avg. Dist. to Rail [m]	11.1	2.9	1.3	2.4	8.7	7.7			
Avg. Stride Freq. [Hz]	2.2	2.4	2.3	2.3	2.4	2.4			
Avg. Stride Length [m]	6.4	7.6	7.6	7.3	7.2	6.7			



Report Created: Sat 6 April 2024 12:49 GMT+10

[] Ranking at each section and finish

-:--- No data available at this section

NA No data available



Page 8/17



Horse/Jockey Name	Electric Brae
Final Rank	7
Fastest Section Time (Section)	0:11.21 (1000m)
Top Speed [km/h] (Section)	65.0 (1000m)
Raco Stato	Finished



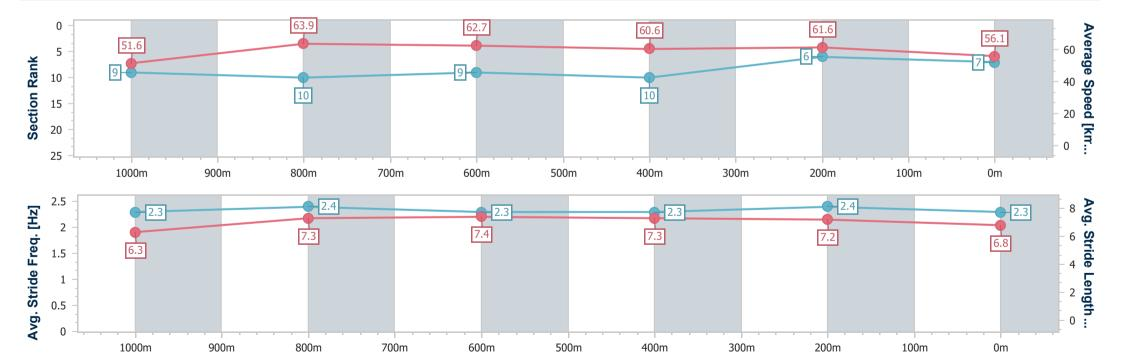
Race 2: STRADBROKE SEASON ON SALE NOW QTIS Two-Year -Old Handicap - 1200m

06 April 2024 - 12:15



Track Rating: Soft 6, Weather: Overcast, Rail Position: +4.5m

Section	Overall	1000m	800m	600m	400m	200m				
Section Times	1:13.24 [7] (0:13.98)	0:59.26 [9] (0:11.21)	0:48.05 [10] (0:11.57)	0:36.48 [9] (0:11.94)	0:24.54 [10] (0:11.70)	0:12.84 [6] (0:12.84)				
Average Speed [km/h]	51.6	63.9	62.7	60.6	61.6	56.1				
Top Speed [km/h]	64.8	65.0	63.2	62.5	63.0	59.5	·	·	·	
Avg. Dist. to Rail [m]	1.4	0.5	0.9	1.9	1.4	0.3				
Avg. Stride Freq. [Hz]	2.3	2.4	2.3	2.3	2.4	2.3				
Avg. Stride Length [m]	6.3	7.3	7.4	7.3	7.2	6.8				



Report Created: Sat 6 April 2024 12:49 GMT+10

[] Ranking at each section and finish

-:--- No data available at this section

NA No data available



Page 9/17



Horse/Jockey Name I'm Zac Final Rank 8 Fastest Section Time (Section) 0:10.86 (1000m) Top Speed [km/h] (Section) 69.4 (1000m) Race State Finished



Eagle Farm QLD Professional

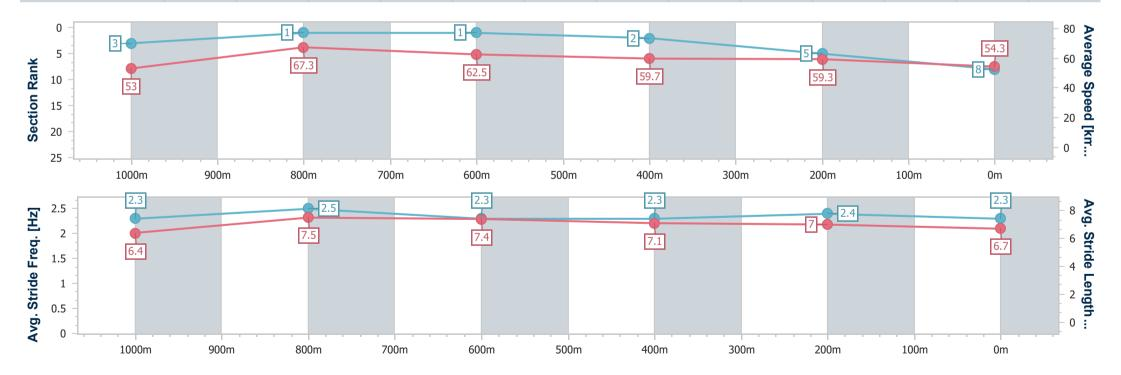
Race 2: STRADBROKE SEASON ON SALE NOW QTIS Two-Year -Old Handicap - 1200m

06 April 2024 - 12:15



Track Rating: Soft 6, Weather: Overcast, Rail Position: +4.5m

Section	Overall	1000m	800m	600m	400m	200m				
Section Times	1:13.48 [8] (0:13.63)	0:59.85 [3] (0:10.86)	0:48.99 [1] (0:11.56)	0:37.43 [1] (0:12.05)	0:25.38 [2] (0:12.14)	0:13.24 [5] (0:13.24)				
Average Speed [km/h]	53.0	67.3	62.5	59.7	59.3	54.3				
Top Speed [km/h]	67.8	69.4	64.7	60.9	60.7	57.1				
Avg. Dist. to Rail [m]	6.9	2.5	0.8	0.3	1.6	1.7				
Avg. Stride Freq. [Hz]	2.3	2.5	2.3	2.3	2.4	2.3				
Avg. Stride Length [m]	6.4	7.5	7.4	7.1	7.0	6.7				



Report Created: Sat 6 April 2024 12:49 GMT+10

[] Ranking at each section and finish

-:--- No data available at this section

NA No data available



Page 10/17



Horse/Jockey Name	Bengal Diamond
Final Rank	9
Fastest Section Time (Section)	0:11.25 (1000m)
Top Speed [km/h] (Section)	67.3 (1000m)
Race State	Finished



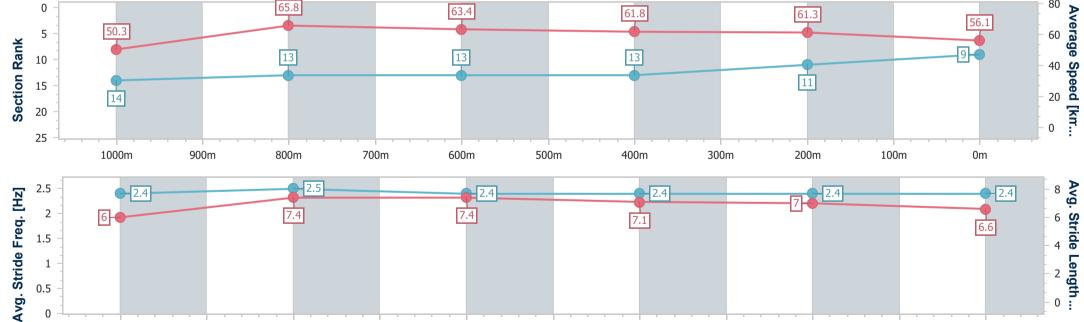
Race 2: STRADBROKE SEASON ON SALE NOW QTIS Two-Year -Old Handicap - 1200m

06 April 2024 - 12:15



Track Rating: Soft 6, Weather: Overcast, Rail Position: +4.5m

Section	Overall	1000m	800m	600m	400m	200m					
Section Times	1:13.49 [9] (0:14.33)	0:59.16 [14] (0:11.25)	0:47.91 [13] (0:11.57)	0:36.34 [13] (0:11.80)	0:24.54 [13] (0:11.72)	0:12.82 [11] (0:12.82)					
Average Speed [km/h]	50.3	65.8	63.4	61.8	61.3	56.1					
Top Speed [km/h]	64.4	67.3	65.1	64.0	64.2	58.9					
Avg. Dist. to Rail [m]	7.8	5.6	3.7	2.1	4.4	4.0					
Avg. Stride Freq. [Hz]	2.4	2.5	2.4	2.4	2.4	2.4					
Avg. Stride Length [m]	6.0	7.4	7.4	7.1	7.0	6.6					
5 - 50.3		65.	.8		63.4		61.8		61.3	56.1	



500m

400m

300m

200m

Report Created: Sat 6 April 2024 12:49 GMT+10

900m

800m

700m

600m

1000m

[] Ranking at each section and finish

-:--- No data available at this section

NA No data available



0m

100m



Horse/Jockey Name	Black Assassin
Final Rank	10
Fastest Section Time (Section)	0:11.40 (1000m)
Top Speed [km/h] (Section)	64.3 (1000m)
Race State	Finished



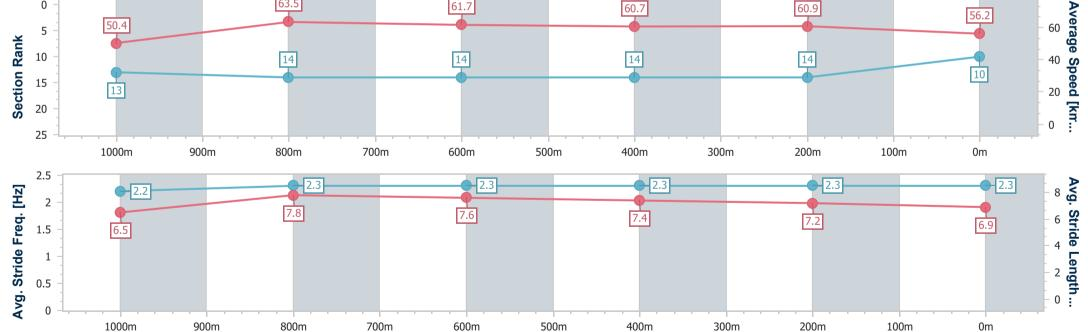
Race 2: STRADBROKE SEASON ON SALE NOW QTIS Two-Year -Old Handicap - 1200m

06 April 2024 - 12:15



Track Rating: Soft 6, Weather: Overcast, Rail Position: +4.5m

Section	Overall	1000m	800m	600m	400m	200m				
Section Times	1:13.78 [10] (0:14.31)	0:59.47 [13] (0:11.40)	0:48.07 [14] (0:11.65)	0:36.42 [14] (0:11.80)	0:24.62 [14] (0:11.81)	0:12.81 [14] (0:12.81)				
Average Speed [km/h]	50.4	63.5	61.7	60.7	60.9	56.2				
Top Speed [km/h]	63.4	64.3	64.1	63.7	64.3	59.4				
Avg. Dist. to Rail [m]	1.7	1.1	0.7	0.9	0.6	1.4				
Avg. Stride Freq. [Hz]	2.2	2.3	2.3	2.3	2.3	2.3				
Avg. Stride Length [m]	6.5	7.8	7.6	7.4	7.2	6.9				



Report Created: Sat 6 April 2024 12:49 GMT+10

[] Ranking at each section and finish

-:--- No data available at this section

NA No data available



Page 12/17



Horse/Jockey Name Oriente Final Rank 11 Fastest Section Time (Section) Top Speed [km/h] (Section) Race State Oriente 61.4 (1000m) Finished



Eagle Farm QLD Professional

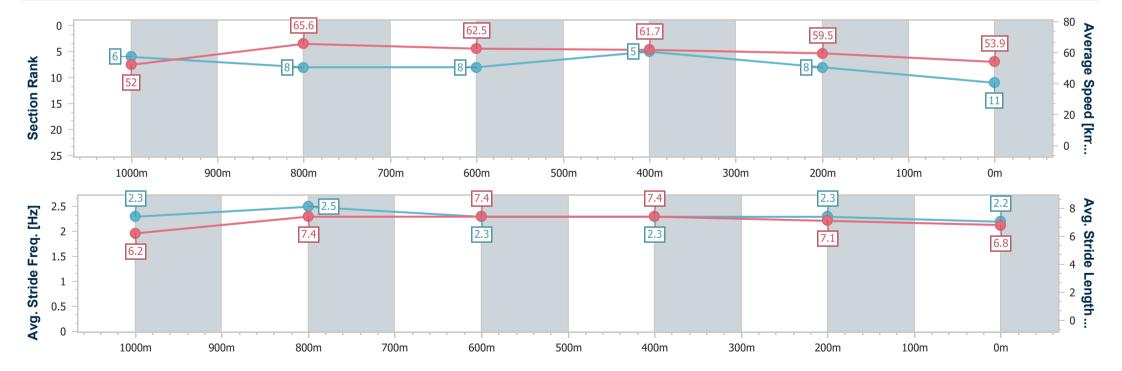
Race 2: STRADBROKE SEASON ON SALE NOW QTIS Two-Year -Old Handicap - 1200m

06 April 2024 - 12:15



Track Rating: Soft 6, Weather: Overcast, Rail Position: +4.5m

Section	Overall	1000m	800m	600m	400m	200m				
Section Times	1:13.95 [11] (0:13.89)	1:00.06 [6] (0:11.15)	0:48.91 [8] (0:11.67)	0:37.24 [8] (0:11.75)	0:25.49 [5] (0:12.10)	0:13.39 [8] (0:13.39)				
Average Speed [km/h]	52.0	65.6	62.5	61.7	59.5	53.9				
Top Speed [km/h]	66.0	66.4	64.8	62.9	60.7	57.0	·			
Avg. Dist. to Rail [m]	7.7	3.1	2.6	1.5	5.7	5.5				
Avg. Stride Freq. [Hz]	2.3	2.5	2.3	2.3	2.3	2.2				
Avg. Stride Length [m]	6.2	7.4	7.4	7.4	7.1	6.8				



Report Created: Sat 6 April 2024 12:49 GMT+10

[] Ranking at each section and finish

-:--- No data available at this section

NA No data available



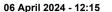
Page 13/17



Horse/Jockey Name	Time To Prophet
Final Rank	12
Fastest Section Time (Section)	0:11.08 (1000m)
Top Speed [km/h] (Section)	66.0 (Overall)
Race State	Finished



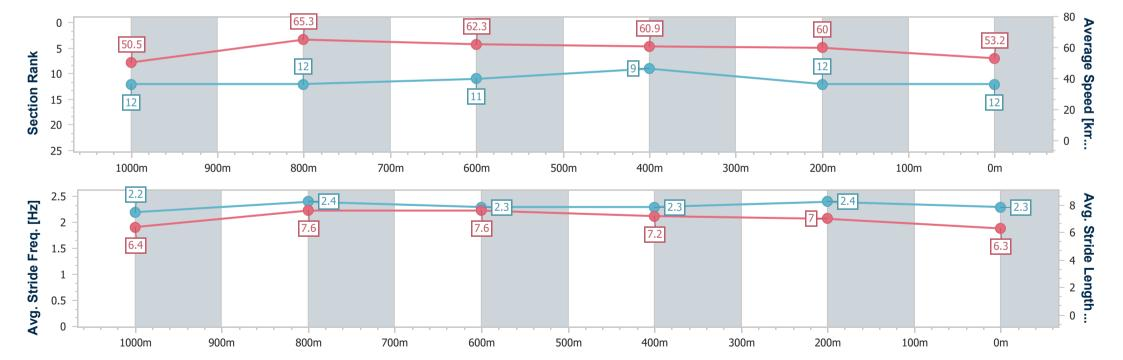
Race 2: STRADBROKE SEASON ON SALE NOW QTIS Two-Year -Old Handicap - 1200m





Track Rating: Soft 6, Weather: Overcast, Rail Position: +4.5m

Section	Overall	1000m	800m	600m	400m	200m			
Section Times	1:14.26 [12] (0:14.29)	0:59.97 [12] (0:11.08)	0:48.89 [12] (0:11.56)	0:37.33 [11] (0:11.77)	0:25.56 [9] (0:12.00)	0:13.56 [12] (0:13.56)			
Average Speed [km/h]	50.5	65.3	62.3	60.9	60.0	53.2			
Top Speed [km/h]	66.0	65.5	63.0	62.6	62.3	57.2			
Avg. Dist. to Rail [m]	5.2	0.7	0.3	0.6	0.4	0.3			
Avg. Stride Freq. [Hz]	2.2	2.4	2.3	2.3	2.4	2.3			
Avg. Stride Length [m]	6.4	7.6	7.6	7.2	7.0	6.3			



Report Created: Sat 6 April 2024 12:49 GMT+10

[] Ranking at each section and finish

-:--- No data available at this section

NA No data available



Page 14/17



Horse/Jockey Name	Zelezny
Final Rank	13
Fastest Section Time (Section)	0:10.97 (1000m)
Top Speed [km/h] (Section)	67.4 (1000m)
Race State	Finished



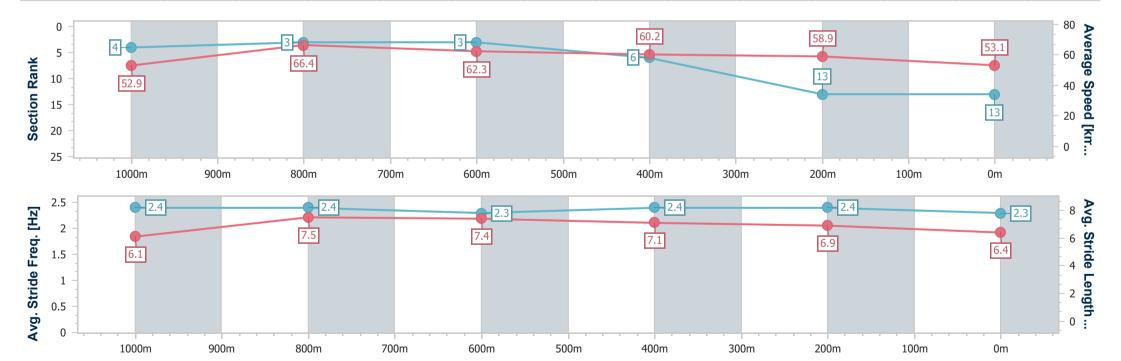
Race 2: STRADBROKE SEASON ON SALE NOW QTIS Two-Year -Old Handicap - 1200m

06 April 2024 - 12:15



Track Rating: Soft 6, Weather: Overcast, Rail Position: +4.5m

Section	Overall	1000m	800m	600m	400m	200m
Section Times	1:14.27 [13] (0:13.64)	1:00.63 [4] (0:10.97)	0:49.66 [3] (0:11.73)	0:37.93 [3] (0:12.14)	0:25.79 [6] (0:12.23)	0:13.56 [13] (0:13.56)
Average Speed [km/h]	52.9	66.4	62.3	60.2	58.9	53.1
Top Speed [km/h]	66.1	67.4	63.9	60.8	60.6	55.6
Avg. Dist. to Rail [m]	3.9	2.3	3.3	3.0	4.7	3.1
Avg. Stride Freq. [Hz]	2.4	2.4	2.3	2.4	2.4	2.3
Avg. Stride Length [m]	6.1	7.5	7.4	7.1	6.9	6.4



Report Created: Sat 6 April 2024 12:49 GMT+10

[] Ranking at each section and finish

-:--- No data available at this section

NA No data available



Page 15/17



Horse/Jockey Name	Mishani Eclipse
Final Rank	14
Fastest Section Time (Section)	0:11.18 (1000m)
Top Speed [km/h] (Section)	67.9 (1000m)
Pace State	Finished



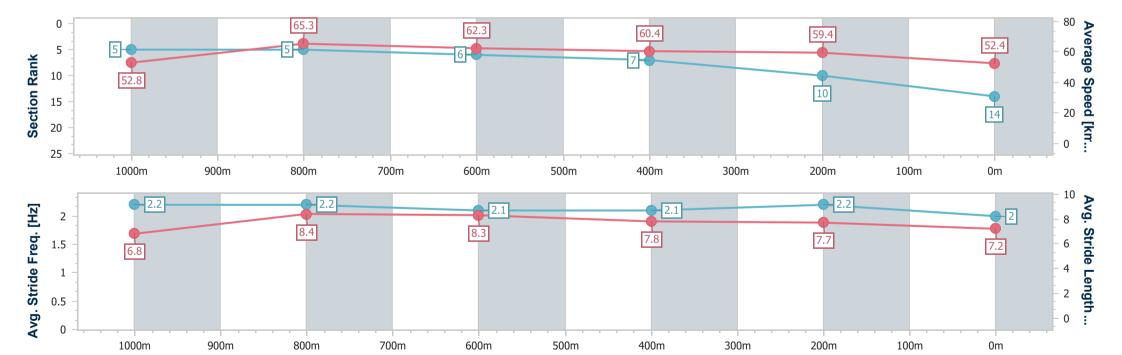
Race 2: STRADBROKE SEASON ON SALE NOW QTIS Two-Year -Old Handicap - 1200m

06 April 2024 - 12:15



Track Rating: Soft 6, Weather: Overcast, Rail Position: +4.5m

Section	Overall	1000m	800m	600m	400m	200m
Section Times	1:14.44 [14] (0:13.72)	1:00.72 [5] (0:11.18)	0:49.54 [5] (0:11.69)	0:37.85 [6] (0:11.96)	0:25.89 [7] (0:12.11)	0:13.78 [10] (0:13.78)
Average Speed [km/h]	52.8	65.3	62.3	60.4	59.4	52.4
Top Speed [km/h]	67.6	67.9	64.5	61.2	61.5	56.3
Avg. Dist. to Rail [m]	5.6	3.5	2.0	0.9	6.4	6.9
Avg. Stride Freq. [Hz]	2.2	2.2	2.1	2.1	2.2	2.0
Avg. Stride Length [m]	6.8	8.4	8.3	7.8	7.7	7.2



Report Created: Sat 6 April 2024 12:49 GMT+10

[] Ranking at each section and finish

-:--- No data available at this section

NA No data available



Page 16/17



Horse/Jockey Name	Suspicious Al
Final Rank	15
Fastest Section Time (Section)	0:11.45 (1000m)
Top Speed [km/h] (Section)	64.3 (1000m)
Race State	Finished



Race 2: STRADBROKE SEASON ON SALE NOW QTIS Two-Year -Old Handicap - 1200m

06 April 2024 - 12:15



Track Rating: Soft 6, Weather: Overcast, Rail Position: +4.5m

Section	Overall	1000m	800m	600m	400m	200m						
Section Times	1:14.58 [19 (0:14.43)		0:48.70 [15] (0:11.53)	0:37.17 [15] (0:11.78)	0:25.39 [15] (0:12.01)	0:13.38 [15] (0:13.38)						
Average Speed [k	m/h] 49.9	63.7	63.1	62.4	60.0	53.7						
Top Speed [km/	h] 62.2	64.3	63.8	62.9	62.7	57.1						
Avg. Dist. to Rail	[m] 2.8	2.0	2.7	3.6	8.6	8.9						
Avg. Stride Freq.	[Hz] 2.3	2.3	2.3	2.3	2.3	2.2						
Avg. Stride Length	[m] 6.2	7.7	7.6	7.4	7.1	6.7						
Section Rank 10 - 15 - 20 - 25 - 25	5.5 00m 900	n 800	5	700m	63.1 15 600m	500m	62.4 15 400m	300m	15 200m	100m	53.7 15	Average Speed [km
2.5 H 2	2.3		2.3	, 55111	2.3	30011	2.3	300111	2.3	100111	2.2	Avg. Stride Length

500m

400m

300m

200m

Report Created: Sat 6 April 2024 12:49 GMT+10

900m

800m

700m

600m

1000m

[] Ranking at each section and finish

-:--- No data available at this section

NA No data available



0m

100m



Race 3: LADBROKES RACING CLUB Class 3 Plate - 1820m





Track Rating: Soft 6, Weather: Overcast, Rail Position: +4.5m

Sectio Field 1	eld Times					Overall 1:52.23 (0:15.35)	1600m 1:36.88 (0:11.45)	1400m 1:25.43 (0:11.89)	1200m 1:13.54 (0:11.84)	1000m 1:01.70 (0:12.57)	800m 0:49.13 (0:12.31)	600m 0:36.82 (0:12.41)	Last 600m 0:36.82	
Rank	TAB	Horse/Jockey	Barrier	Top Speed [km/h]	Fastest Section									Distance Travelled [m]
1	8	CONNECTICUT	8	64.6	0:11.58	1:52.23 [1]	1:36.65 [5]	1:25.07 [4]	1:13.34 [3]	1:01.39 [3]	0:48.89 [3]	0:36.54 [3]	0:36.54	
		Kyle Wilson-Taylor		Overall	1600m	(0:15.58)	(0:11.58)	(0:11.73)	(0:11.95)	(0:12.50)	(0:12.35)	(0:12.13)		
2	11	MASCARET	11	63.9	0:11.63	1:52.24 [2]	1:36.32 [10]	1:24.69 [9]	1:12.72 [9]	1:00.87 [8]	0:48.27 [9]	0:35.85 [9]	0:35.85	-3
		Mark Du Plessis		600m	1600m	(0:15.92)	(0:11.63)	(0:11.97)	(0:11.85)	(0:12.60)	(0:12.42)	(0:11.65)		
3	12	SACRED FEELING	12	64.0	0:11.60	1:52.55 [3]	1:36.83 [9]	1:25.23 [7]	1:13.32 [7]	1:01.43 [7]	0:48.91 [6]	0:36.45 [6]	0:36.45	-4
		Ryan Maloney		Overall	1600m	(0:15.72)	(0:11.60)	(0:11.91)	(0:11.89)	(0:12.52)	(0:12.46)	(0:11.91)		
4	7	THESECONDATPORTSEA	7	63.4	0:11.60	1:52.98 [4]	1:37.27 [8]	1:25.67 [6]	1:13.59 [8]	1:01.59 [9]	0:49.08 [8]	0:36.63 [8]	0:36.63	-9
		Damien Thornton		Overall	1600m	(0:15.71)	(0:11.60)	(0:12.08)	(0:12.00)	(0:12.51)	(0:12.45)	(0:11.97)		
5	5	PORT MOURANT	5	64.1	0:11.64	1:53.56 [5]	1:37.62 [11]	1:25.98 [10]	1:13.94 [10]	1:01.90 [11]	0:49.44 [10]	0:36.98 [11]	0:36.98	-3
		Jim Byrne		Overall	1600m	(0:15.94)	(0:11.64)	(0:12.04)	(0:12.04)	(0:12.46)	(0:12.46)	(0:11.90)		
6	14	ADALISSA	14	63.5	0:11.74	1:53.69 [6]	1:38.06 [7]	1:26.32 [8]	1:14.54 [5]	1:02.69 [5]	0:50.18 [5]	0:37.78 [5]	0:37.78	+2
		Cejay Graham		Overall	1600m	(0:15.63)	(0:11.74)	(0:11.78)	(0:11.85)	(0:12.51)	(0:12.40)	(0:12.38)		
7	2	KOKONOTSU	2	65.2	0:11.83	1:53.71 [7]	1:38.12 [6]	1:26.12 [11]	1:13.94 [11]	1:02.09 [10]	0:49.57 [11]	0:37.27 [10]	0:37.27	+4
		James Orman		Overall	600m	(0:15.59)	(0:12.00)	(0:12.18)	(0:11.85)	(0:12.52)	(0:12.30)	(0:11.83)		
8	9	SIERRA DE GREDOS	9	63.6	0:11.53	1:54.70 [8]	1:39.31 [2]	1:27.78 [2]	1:15.74 [4]	1:03.82 [4]	0:51.24 [4]	0:38.87 [4]	0:38.87	-6
		Bailey Wheeler		1600m	1600m	(0:15.39)	(0:11.53)	(0:12.04)	(0:11.92)	(0:12.58)	(0:12.37)	(0:12.23)		
9	3	JETPACK VERDI	3	64.8	0:11.55	1:54.87 [9]	1:39.34 [4]	1:27.68 [5]	1:16.13 [2]	1:04.30 [2]	0:51.74 [2]	0:39.31 [2]	0:39.31	+4
		Vlad Duric		Overall	1400m	(0:15.53)	(0:11.66)	(0:11.55)	(0:11.83)	(0:12.56)	(0:12.43)	(0:12.50)		
10	13	CAVE DIVER	13	63.1	0:11.66	1:56.34 [10]	1:40.87 [3]	1:29.21 [3]	1:17.14 [6]	1:05.22 [6]	0:52.65 [7]	0:40.14 [7]	0:40.14	-8
		Andrew Mallyon		1600m	1600m	(0:15.47)	(0:11.66)	(0:12.07)	(0:11.92)	(0:12.57)	(0:12.51)	(0:12.34)		

Scratched: Classique Gal (#15), Willnotquit (#16), Showman (#6), Joe Mama (#4), Enterprise Lassie (#10), Papal Miss (#17)

Report Created: Sat 6 April 2024 13:06 GMT+10 (Note: Timing is based on position data)

[] Ranking at each section and finish

-:--.- No data available at this section

NA No data available

SCN Saddle cloth number
DNF Did not finish

DNT Did not finish



Page 1/15



Race 3: LADBROKES RACING CLUB Class 3 Plate - 1820m



06 April 2024 - 12:44

Track Rating: Soft 6, Weather: Overcast, Rail Position: +4.5m

Section Field Times							Overall 1:52.23 (0:15.35)	1600m 1:36.88 (0:11.45)	1400m 1:25.43 (0:11.89)	1200m 1:13.54 (0:11.84)	1000m 1:01.70 (0:12.57)	800m 0:49.13 (0:12.31)	600m 0:36.82 (0:12.41)	Last 600m 0:36.82	
R	ank	TAB	Horse/Jockey	Barrier	Top Speed [km/h]	Fastest Section									Distance Travelled [m]
	11	1	KERKORIAN	1	64.6	0:11.45	1:58.35 [11]	1:43.00 [1]	1:31.55 [1]	1:19.66 [1]	1:07.82 [1]	0:55.25 [1]	0:42.94 [1]	0:42.94	-6
			Jake Bayliss		1600m	1600m	(0:15.35)	(0:11.45)	(0:11.89)	(0:11.84)	(0:12.57)	(0:12.31)	(0:12.44)		

Scratched: Classique Gal (#15), Willnotquit (#16), Showman (#6), Joe Mama (#4), Enterprise Lassie (#10), Papal Miss (#17)



Page 2/15

(Note: Timing is based on position data)

DNT



Race 3: LADBROKES RACING CLUB Class 3 Plate - 1820m





Track Rating: Soft 6, Weather: Overcast, Rail Position: +4.5m

Section Field		ı				400m 0:24.41 (0:11.81)	200m 0:12.60 (0:12.60)		Last 600m 0:36.82	
Rank	TAB	Horse/Jockey	Barrier	Top Speed [km/h]	Fastest Section			Margin		Distance Travelled [m]
1	8	CONNECTICUT	8	64.6	0:11.58	0:24.41 [1]	0:12.60 [1]	1:52.23	0:36.54	
		Kyle Wilson-Taylor		Overall	1600m	(0:11.81)	(0:12.60)			
2	11	MASCARET	11	63.9	0:11.63	0:24.20 [4]	0:12.51 [2]	0.01L	0:35.85	-3
		Mark Du Plessis		600m	1600m	(0:11.69)	(0:12.51)			
3	12	SACRED FEELING	12	64.0	0:11.60	0:24.54 [3]	0:12.82 [3]	0.31L	0:36.45	-4
		Ryan Maloney		Overall	1600m	(0:11.72)	(0:12.82)			
4	7	THESECONDATPORTSEA	7	63.4	0:11.60	0:24.66 [9]	0:12.81 [4]	0.43L	0:36.63	-9
		Damien Thornton		Overall	1600m	(0:11.85)	(0:12.81)			
5	5	PORT MOURANT	5	64.1	0:11.64	0:25.08 [10]	0:13.21 [6]	0.58L	0:36.98	-3
		Jim Byrne		Overall	1600m	(0:11.87)	(0:13.21)			
6	14	ADALISSA	14	63.5	0:11.74	0:25.40 [8]	0:13.04 [7]	0.13L	0:37.78	+2
		Cejay Graham		Overall	1600m	(0:12.36)	(0:13.04)			
7	2	KOKONOTSU	2	65.2	0:11.83	0:25.44 [7]	0:13.37 [5]	0.02L	0:37.27	+4
		James Orman		Overall	600m	(0:12.07)	(0:13.37)			
8	9	SIERRA DE GREDOS	9	63.6	0:11.53	0:26.64 [5]	0:13.88 [9]	0.99L	0:38.87	-6
		Bailey Wheeler		1600m	1600m	(0:12.76)	(0:13.88)			
9	3	JETPACK VERDI	3	64.8	0:11.55	0:26.81 [6]	0:14.07 [8]	0.17L	0:39.31	+4
		Vlad Duric		Overall	1400m	(0:12.74)	(0:14.07)			
10	13	CAVE DIVER	13	63.1	0:11.66	0:27.80 [11]	0:14.97 [10]	1.47L	0:40.14	-8
		Andrew Mallyon		1600m	1600m	(0:12.83)	(0:14.97)			

Scratched: Classique Gal (#15), Willnotquit (#16), Showman (#6), Joe Mama (#4), Enterprise Lassie (#10), Papal Miss (#17)

Report Created: Sat 6 April 2024 13:06 GMT+10 (Note: Timing is based on position data)

[] Ranking at each section and finish .:-..- No data available at this section

NA

No data available at this s

No data available

SCN Saddle cloth number
DNF Did not finish
DNT Did not track



Page 3/15



Race 3: LADBROKES RACING CLUB Class 3 Plate - 1820m

06 April 2024 - 12:44



Track Rating: Soft 6, Weather: Overcast, Rail Position: +4.5m

Section			400m	200m	Last 600m	
Field Times			0:24.41 (0:11.81)	0:12.60 (0:12.60)	0:36.82	
Bank TAR Hamadia ka	Daniela Tan On and	F44	(0.11.01)	•		Distanc
Rank TAB Horse/Jockey	Barrier Top Speed	Fastest		Margin		Distanc

Rani	K I	AB Hor	se/Jockey	Barrier	[km/h]	Section Section			Margin		Travelled [m]
11		1 KEF	RKORIAN	1	64.6	0:11.45	0:30.50 [2]	0:16.97 [11]	2.01L	0:42.94	-6
		Jake	e Bavliss		1600m	1600m	(0:13.53)	(0:16.97)			

Scratched: Classique Gal (#15), Willnotquit (#16), Showman (#6), Joe Mama (#4), Enterprise Lassie (#10), Papal Miss (#17)

Report Created: Sat 6 April 2024 13:06 GMT+10 (Note: Timing is based on position data)

[] -:--.--NA

Ranking at each section and finish No data available at this section No data available SCN Saddle cloth number
DNF Did not finish
DNT Did not track





Horse/Jockey Name	Connecticut
Final Rank	1
Fastest Section Time (Section)	0:11.58 (1600m)
Top Speed [km/h] (Section)	64.6 (Overall)
Race State	Finished



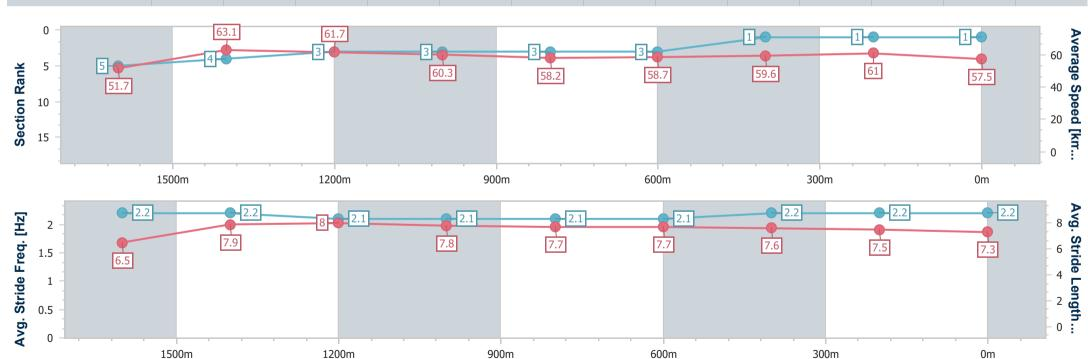
Race 3: LADBROKES RACING CLUB Class 3 Plate - 1820m



06 April 2024 - 12:44

Track Rating: Soft 6, Weather: Overcast, Rail Position: +4.5m

Section	Overall	1600m	1400m	1200m	1000m	800m	600m	400m	200m		
Section Times	1:52.23 [1] (0:15.58)	1:36.65 [5] (0:11.58)	1:25.07 [4] (0:11.73)	1:13.34 [3] (0:11.95)	1:01.39 [3] (0:12.50)	0:48.89 [3] (0:12.35)	0:36.54 [3] (0:12.13)	0:24.41 [1] (0:11.81)	0:12.60 [1] (0:12.60)		
Average Speed [km/h]	51.7	63.1	61.7	60.3	58.2	58.7	59.6	61.0	57.5		
Top Speed [km/h]	64.6	64.5	62.5	61.0	58.7	59.4	60.8	61.8	59.8		
Avg. Dist. to Rail [m]	6.7	3.8	3.1	3.2	1.8	1.5	1.8	3.7	5.0		
Avg. Stride Freq. [Hz]	2.2	2.2	2.1	2.1	2.1	2.1	2.2	2.2	2.2		
Avg. Stride Length [m]	6.5	7.9	8.0	7.8	7.7	7.7	7.6	7.5	7.3		



Report Created: Sat 6 April 2024 13:06 GMT+10

[] Ranking at each section and finish

No data available at this section

NA No data available

-0----



Page 5/15



Horse/Jockey Name	Mascaret
Final Rank	2
Fastest Section Time (Section)	0:11.63 (1600m)
Top Speed [km/h] (Section)	63.9 (600m)
Race State	Finished



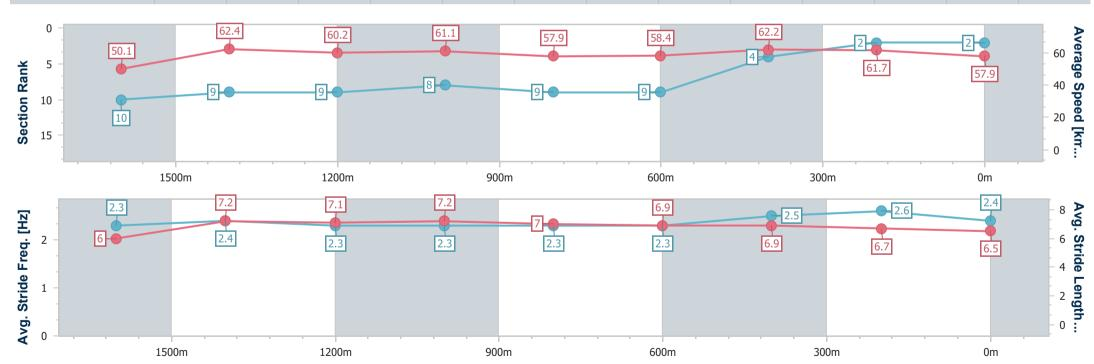
Race 3: LADBROKES RACING CLUB Class 3 Plate - 1820m



06 April 2024 - 12:44

Track Rating: Soft 6, Weather: Overcast, Rail Position: +4.5m

Section	Overall	1600m	1400m	1200m	1000m	800m	600m	400m	200m		
Section Times	1:52.24 [2] (0:15.92)	1:36.32 [10] (0:11.63)	1:24.69 [9] (0:11.97)	1:12.72 [9] (0:11.85)	1:00.87 [8] (0:12.60)	0:48.27 [9] (0:12.42)	0:35.85 [9] (0:11.65)	0:24.20 [4] (0:11.69)	0:12.51 [2] (0:12.51)		
Average Speed [km/h]	50.1	62.4	60.2	61.1	57.9	58.4	62.2	61.7	57.9		
Top Speed [km/h]	63.8	63.7	60.9	61.6	59.6	60.7	63.9	62.6	60.7		
Avg. Dist. to Rail [m]	5.1	2.5	4.4	4.0	2.8	1.3	1.7	5.1	7.7		
Avg. Stride Freq. [Hz]	2.3	2.4	2.3	2.3	2.3	2.3	2.5	2.6	2.4		
Avg. Stride Length [m]	6.0	7.2	7.1	7.2	7.0	6.9	6.9	6.7	6.5		



Report Created: Sat 6 April 2024 13:06 GMT+10

[] Ranking at each section and finish

No data available at this section

NA No data available

-:----



Page 6/15



Horse/Jockey Name Sacred Feeling Final Rank 3 Fastest Section Time (Section) Top Speed [km/h] (Section) 64.0 (Overall) Race State Finished



Eagle Farm QLD Professional

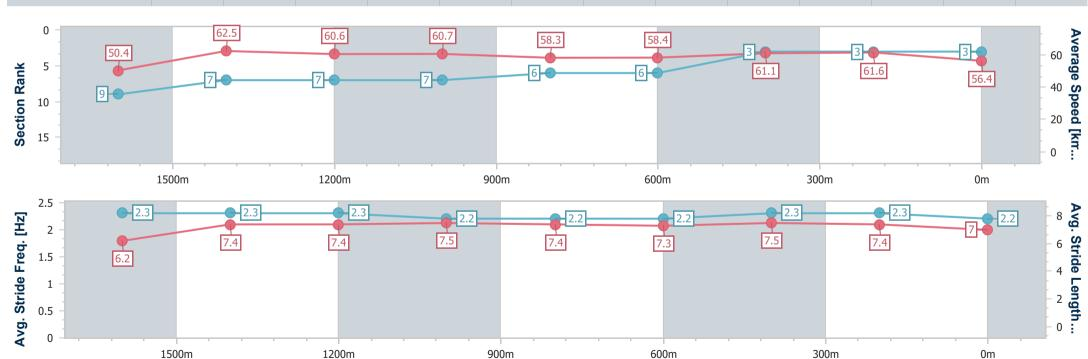
Race 3: LADBROKES RACING CLUB Class 3 Plate - 1820m



06 April 2024 - 12:44

Track Rating: Soft 6, Weather: Overcast, Rail Position: +4.5m

Section	Overall	1600m	1400m	1200m	1000m	800m	600m	400m	200m		
Section Times	1:52.55 [3] (0:15.72)	1:36.83 [9] (0:11.60)	1:25.23 [7] (0:11.91)	1:13.32 [7] (0:11.89)	1:01.43 [7] (0:12.52)	0:48.91 [6] (0:12.46)	0:36.45 [6] (0:11.91)	0:24.54 [3] (0:11.72)	0:12.82 [3] (0:12.82)		
Average Speed [km/h]	50.4	62.5	60.6	60.7	58.3	58.4	61.1	61.6	56.4		
Top Speed [km/h]	64.0	63.9	61.7	61.2	59.5	59.6	62.3	62.6	59.8		
Avg. Dist. to Rail [m]	2.9	1.9	2.8	3.3	2.2	2.6	2.2	4.8	6.0		
Avg. Stride Freq. [Hz]	2.3	2.3	2.3	2.2	2.2	2.2	2.3	2.3	2.2		
Avg. Stride Length [m]	6.2	7.4	7.4	7.5	7.4	7.3	7.5	7.4	7.0		



Report Created: Sat 6 April 2024 13:06 GMT+10

[] Ranking at each section and finish

-:--- No data available at this section **NA** No data available





Horse/Jockey Name	Thesecondatportsea
Final Rank	4
Fastest Section Time (Section)	0:11.60 (1600m)
Top Speed [km/h] (Section)	63.4 (Overall)
Race State	Finished



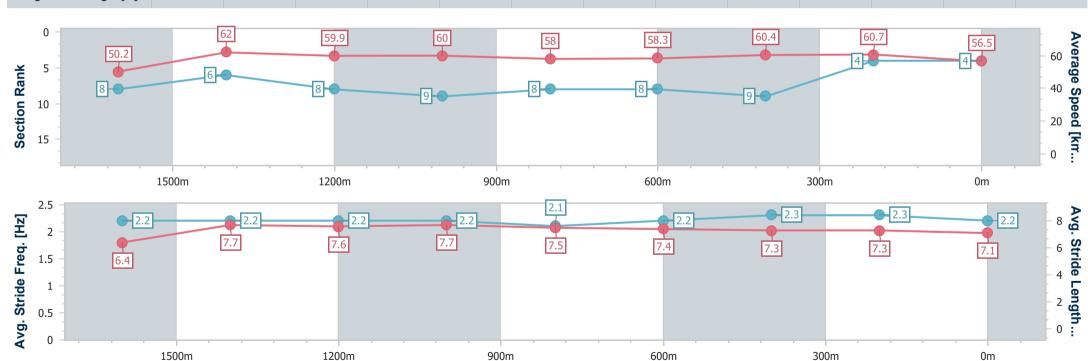
Race 3: LADBROKES RACING CLUB Class 3 Plate - 1820m



06 April 2024 - 12:44

Track Rating: Soft 6, Weather: Overcast, Rail Position: +4.5m

Section	Overall	1600m	1400m	1200m	1000m	800m	600m	400m	200m		
Section Times	1:52.98 [4] (0:15.71)	1:37.27 [8] (0:11.60)	1:25.67 [6] (0:12.08)	1:13.59 [8] (0:12.00)	1:01.59 [9] (0:12.51)	0:49.08 [8] (0:12.45)	0:36.63 [8] (0:11.97)	0:24.66 [9] (0:11.85)	0:12.81 [4] (0:12.81)		
Average Speed [km/h]	50.2	62.0	59.9	60.0	58.0	58.3	60.4	60.7	56.5		
Top Speed [km/h]	63.4	63.1	61.8	60.5	60.1	59.2	62.0	62.0	59.0		
Avg. Dist. to Rail [m]	2.2	0.4	1.6	2.3	1.7	1.3	1.5	4.2	4.7		
Avg. Stride Freq. [Hz]	2.2	2.2	2.2	2.2	2.1	2.2	2.3	2.3	2.2		
Avg. Stride Length [m]	6.4	7.7	7.6	7.7	7.5	7.4	7.3	7.3	7.1		



Report Created: Sat 6 April 2024 13:06 GMT+10

[] Ranking at each section and finish

-:--.- No data available at this section **NA** No data available





Horse/Jockey Name Port Mourant Final Rank 5 Fastest Section Time (Section) 0:11.64 (1600m) Top Speed [km/h] (Section) 64.1 (Overall) Race State Finished



Eagle Farm QLD Professional

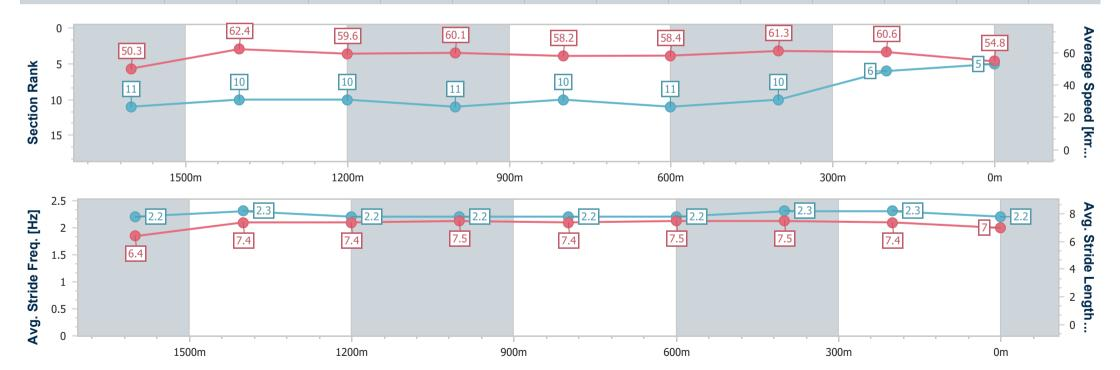
Race 3: LADBROKES RACING CLUB Class 3 Plate - 1820m



06 April 2024 - 12:44

Track Rating: Soft 6, Weather: Overcast, Rail Position: +4.5m

Section	Overall	1600m	1400m	1200m	1000m	800m	600m	400m	200m		
Section Times	1:53.56 [5] (0:15.94)	1:37.62 [11] (0:11.64)	1:25.98 [10] (0:12.04)	1:13.94 [10] (0:12.04)	1:01.90 [11] (0:12.46)	0:49.44 [10] (0:12.46)	0:36.98 [11] (0:11.90)	0:25.08 [10] (0:11.87)	0:13.21 [6] (0:13.21)		
Average Speed [km/h]	50.3	62.4	59.6	60.1	58.2	58.4	61.3	60.6	54.8		
Top Speed [km/h]	64.1	64.1	61.2	60.6	60.2	60.8	62.3	61.6	59.1		
Avg. Dist. to Rail [m]	4.5	1.8	1.9	2.4	2.1	1.6	2.7	7.2	7.5		
Avg. Stride Freq. [Hz]	2.2	2.3	2.2	2.2	2.2	2.2	2.3	2.3	2.2		
Avg. Stride Length [m]	6.4	7.4	7.4	7.5	7.4	7.5	7.5	7.4	7.0		



Report Created: Sat 6 April 2024 13:06 GMT+10

[] Ranking at each section and finish

-:--- No data available at this section **NA** No data available



Page 9/15



Horse/Jockey Name	Adalissa
Final Rank	6
Fastest Section Time (Section)	0:11.74 (1600m)
Top Speed [km/h] (Section)	63.5 (Overall)
Race State	Finished



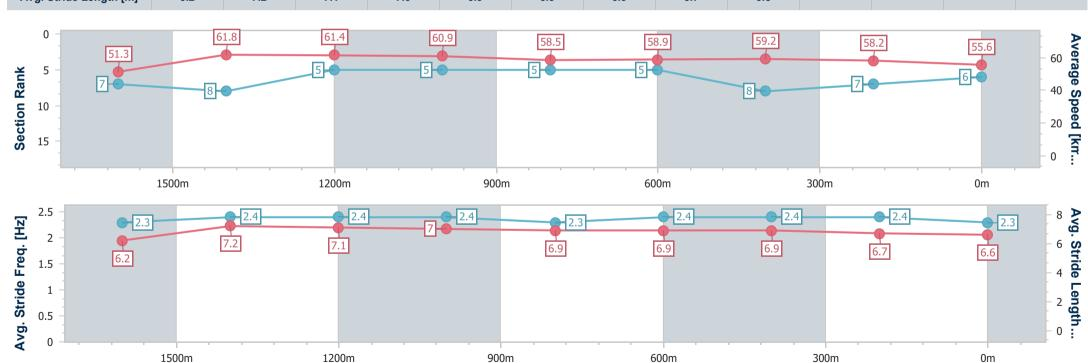
Race 3: LADBROKES RACING CLUB Class 3 Plate - 1820m



06 April 2024 - 12:44

Track Rating: Soft 6, Weather: Overcast, Rail Position: +4.5m

Section	Overall	1600m	1400m	1200m	1000m	800m	600m	400m	200m		
Section Times	1:53.69 [6] (0:15.63)	1:38.06 [7] (0:11.74)	1:26.32 [8] (0:11.78)	1:14.54 [5] (0:11.85)	1:02.69 [5] (0:12.51)	0:50.18 [5] (0:12.40)	0:37.78 [5] (0:12.38)	0:25.40 [8] (0:12.36)	0:13.04 [7] (0:13.04)		
Average Speed [km/h]	51.3	61.8	61.4	60.9	58.5	58.9	59.2	58.2	55.6		
Top Speed [km/h]	63.5	62.8	62.7	62.1	60.6	59.9	59.9	59.4	57.2		
Avg. Dist. to Rail [m]	4.1	3.0	3.4	4.2	3.3	3.1	3.4	5.0	4.2		
Avg. Stride Freq. [Hz]	2.3	2.4	2.4	2.4	2.3	2.4	2.4	2.4	2.3		
Avg. Stride Length [m]	6.2	7.2	7.1	7.0	6.9	6.9	6.9	6.7	6.6		



Report Created: Sat 6 April 2024 13:06 GMT+10

[] Ranking at each section and finish

-:--- No data available at this section

NA No data available



Page 10/15



Horse/Jockey Name	Kokonotsu
Final Rank	7
Fastest Section Time (Section)	0:11.83 (600m)
Top Speed [km/h] (Section)	65.2 (Overall)
Race State	Finished



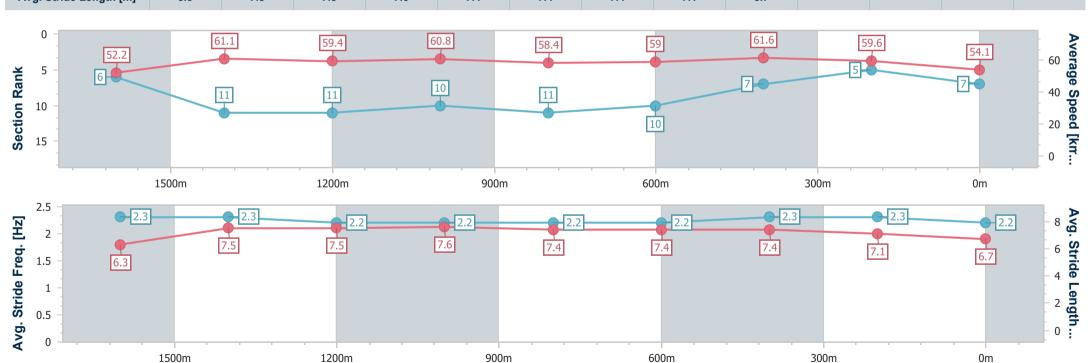
Race 3: LADBROKES RACING CLUB Class 3 Plate - 1820m



06 April 2024 - 12:44

Track Rating: Soft 6, Weather: Overcast, Rail Position: +4.5m

Section	Overall	1600m	1400m	1200m	1000m	800m	600m	400m	200m		
Section Times	1:53.71 [7] (0:15.59)	1:38.12 [6] (0:12.00)	1:26.12 [11] (0:12.18)	1:13.94 [11] (0:11.85)	1:02.09 [10] (0:12.52)	0:49.57 [11] (0:12.30)	0:37.27 [10] (0:11.83)	0:25.44 [7] (0:12.07)	0:13.37 [5] (0:13.37)		
Average Speed [km/h]	52.2	61.1	59.4	60.8	58.4	59.0	61.6	59.6	54.1		
Top Speed [km/h]	65.2	63.0	61.1	61.3	60.6	60.8	62.4	62.0	57.2		
Avg. Dist. to Rail [m]	9.1	4.8	3.3	3.4	2.7	1.8	2.6	6.1	5.5		
Avg. Stride Freq. [Hz]	2.3	2.3	2.2	2.2	2.2	2.2	2.3	2.3	2.2		
Avg. Stride Length [m]	6.3	7.5	7.5	7.6	7.4	7.4	7.4	7.1	6.7		



Report Created: Sat 6 April 2024 13:06 GMT+10

[] Ranking at each section and finish

-:--- No data available at this section **NA** No data available





Horse/Jockey Name Sierra De Gredos **Final Rank** 8 **Fastest Section Time (Section)** 0:11.53 (1600m) Top Speed [km/h] (Section) 63.6 (1600m) Race State Finished



Eagle Farm QLD Professional

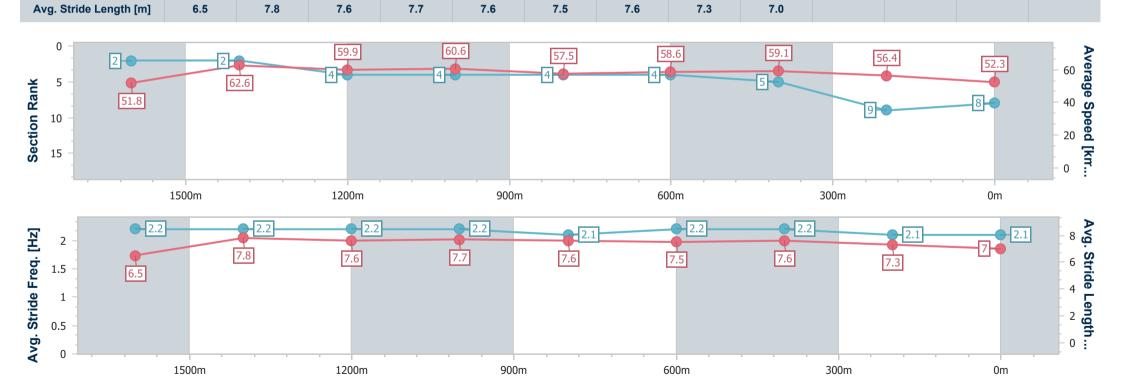
Race 3: LADBROKES RACING CLUB Class 3 Plate - 1820m



06 April 2024 - 12:44

Track Rating: Soft 6, Weather: Overcast, Rail Position: +4.5m

Section	Overall	1600m	1400m	1200m	1000m	800m	600m	400m	200m		
Section Times	1:54.70 [8] (0:15.39)	1:39.31 [2] (0:11.53)	1:27.78 [2] (0:12.04)	1:15.74 [4] (0:11.92)	1:03.82 [4] (0:12.58)	0:51.24 [4] (0:12.37)	0:38.87 [4] (0:12.23)	0:26.64 [5] (0:12.76)	0:13.88 [9] (0:13.88)		
Average Speed [km/h]	51.8	62.6	59.9	60.6	57.5	58.6	59.1	56.4	52.3		
Top Speed [km/h]	63.5	63.6	61.8	61.6	59.0	59.5	60.4	58.5	54.6		
Avg. Dist. to Rail [m]	2.4	1.5	2.2	2.5	1.3	0.8	1.6	3.4	3.3		
Avg. Stride Freq. [Hz]	2.2	2.2	2.2	2.2	2.1	2.2	2.2	2.1	2.1		



Report Created: Sat 6 April 2024 13:06 GMT+10

[] Ranking at each section and finish No data available at this section

NA No data available

-0----





Horse/Jockey Name Final Rank Fastest Section Time (Section) Top Speed [km/h] (Section) Race State Jetpack Verdi 9 0:11.55 (1400m) 64.8 (Overall) Finished



Eagle Farm QLD Professional

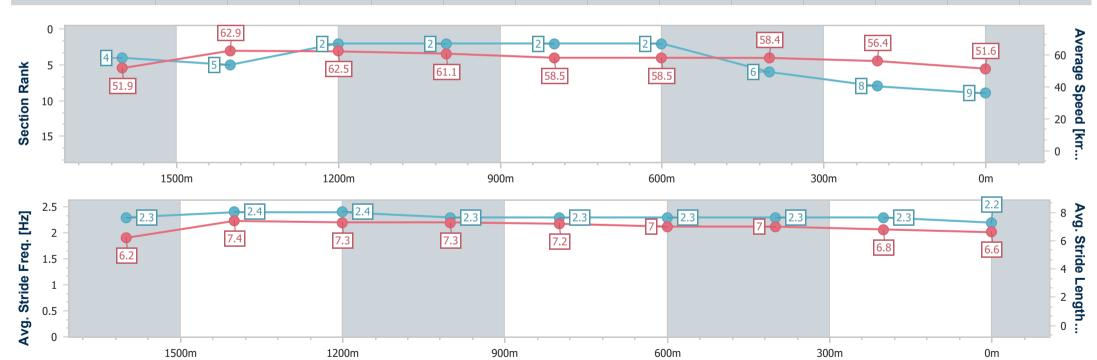
Race 3: LADBROKES RACING CLUB Class 3 Plate - 1820m



06 April 2024 - 12:44

Track Rating: Soft 6, Weather: Overcast, Rail Position: +4.5m

Section	Overall	1600m	1400m	1200m	1000m	800m	600m	400m	200m		
Section Times	1:54.87 [9] (0:15.53)	1:39.34 [4] (0:11.66)	1:27.68 [5] (0:11.55)	1:16.13 [2] (0:11.83)	1:04.30 [2] (0:12.56)	0:51.74 [2] (0:12.43)	0:39.31 [2] (0:12.50)	0:26.81 [6] (0:12.74)	0:14.07 [8] (0:14.07)		
Average Speed [km/h]	51.9	62.9	62.5	61.1	58.5	58.5	58.4	56.4	51.6		
Top Speed [km/h]	64.8	64.6	63.9	62.7	60.0	59.9	59.2	58.3	54.3		
Avg. Dist. to Rail [m]	7.2	5.4	5.4	4.9	3.5	2.7	2.3	4.2	3.6		
Avg. Stride Freq. [Hz]	2.3	2.4	2.4	2.3	2.3	2.3	2.3	2.3	2.2		
Avg. Stride Length [m]	6.2	7.4	7.3	7.3	7.2	7.0	7.0	6.8	6.6		



Report Created: Sat 6 April 2024 13:06 GMT+10

[] Ranking at each section and finish

-:--- No data available at this section

NA No data available



Page 13/15



Horse/Jockey Name	Cave Diver
Final Rank	10
Fastest Section Time (Section)	0:11.66 (1600m)
Top Speed [km/h] (Section)	63.1 (1600m)
Race State	Finished



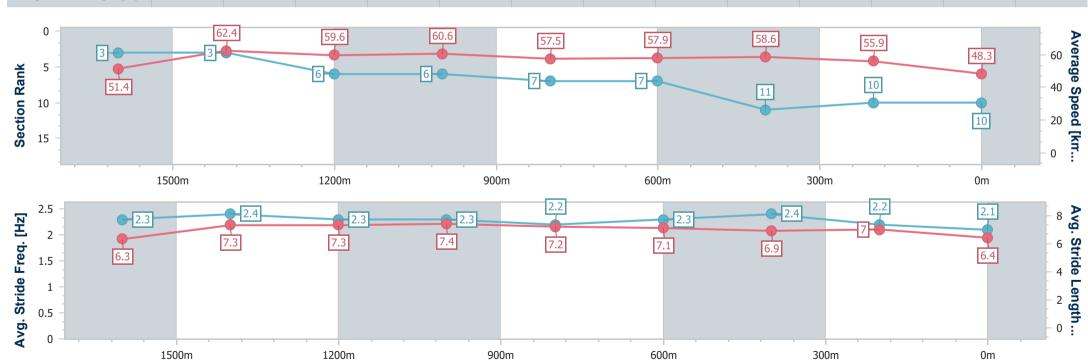
Race 3: LADBROKES RACING CLUB Class 3 Plate - 1820m



06 April 2024 - 12:44

Track Rating: Soft 6, Weather: Overcast, Rail Position: +4.5m

Section	Overall	1600m	1400m	1200m	1000m	800m	600m	400m	200m		
Section Times	1:56.34 [10] (0:15.47)	1:40.87 [3] (0:11.66)	1:29.21 [3] (0:12.07)	1:17.14 [6] (0:11.92)	1:05.22 [6] (0:12.57)	0:52.65 [7] (0:12.51)	0:40.14 [7] (0:12.34)	0:27.80 [11] (0:12.83)	0:14.97 [10] (0:14.97)		
Average Speed [km/h]	51.4	62.4	59.6	60.6	57.5	57.9	58.6	55.9	48.3		
Top Speed [km/h]	62.7	63.1	61.5	61.3	59.5	58.7	59.0	58.4	51.8		
Avg. Dist. to Rail [m]	3.3	2.4	1.9	2.0	1.1	0.9	0.6	1.3	1.2		
Avg. Stride Freq. [Hz]	2.3	2.4	2.3	2.3	2.2	2.3	2.4	2.2	2.1		
Avg. Stride Length [m]	6.3	7.3	7.3	7.4	7.2	7.1	6.9	7.0	6.4		



Report Created: Sat 6 April 2024 13:06 GMT+10

Ranking at each section and finish [] No data available at this section

No data available NA

-0----





Horse/Jockey Name Kerkorian **Final Rank** 11 **Fastest Section Time (Section)** 0:11.45 (1600m) Top Speed [km/h] (Section) 64.6 (1600m) Race State Finished



Eagle Farm QLD Professional

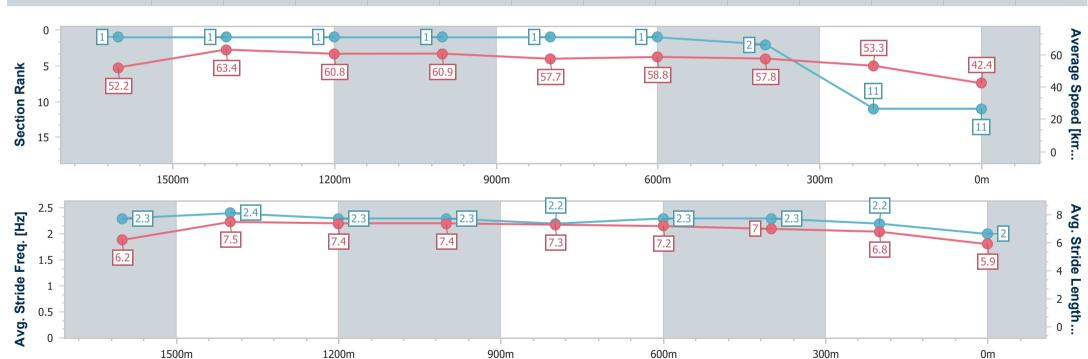
Race 3: LADBROKES RACING CLUB Class 3 Plate - 1820m



06 April 2024 - 12:44

Track Rating: Soft 6, Weather: Overcast, Rail Position: +4.5m

Section	Overall	1600m	1400m	1200m	1000m	800m	600m	400m	200m		
Section Times	1:58.35 [11] (0:15.35)	1:43.00 [1] (0:11.45)	1:31.55 [1] (0:11.89)	1:19.66 [1] (0:11.84)	1:07.82 [1] (0:12.57)	0:55.25 [1] (0:12.31)	0:42.94 [1] (0:12.44)	0:30.50 [2] (0:13.53)	0:16.97 [11] (0:16.97)		
Average Speed [km/h]	52.2	63.4	60.8	60.9	57.7	58.8	57.8	53.3	42.4		
Top Speed [km/h]	64.0	64.6	62.8	62.0	59.2	59.4	59.5	57.7	48.0		
Avg. Dist. to Rail [m]	5.3	2.4	2.0	2.6	1.9	1.0	0.3	1.2	3.1		
Avg. Stride Freq. [Hz]	2.3	2.4	2.3	2.3	2.2	2.3	2.3	2.2	2.0		
Avg. Stride Length [m]	6.2	7.5	7.4	7.4	7.3	7.2	7.0	6.8	5.9		



Report Created: Sat 6 April 2024 13:06 GMT+10

[] Ranking at each section and finish No data available at this section

No data available NA

-0----



Page 15/15



Race 4: CASCADE BENCHMARK 75 Handicap - 1300m

06 April 2024 - 13:19



Track Rating: Soft 6, Weather: Overcast, Rail Position: +4.5m

Section Field						Overall 1:18.10 (0:07.74)	1200m 1:10.36 (0:10.76)	1000m 0:59.60 (0:11.15)	800m 0:48.45 (0:11.88)	600m 0:36.57 (0:12.00)	400m 0:24.57 (0:11.85)	Last 600m 0:36.57	
Rank	TAB	Horse/Jockey	Barrier	Top Speed [km/h]	Fastest Section								Distance Travelled [m]
1	6	EN POINTE	6	69.0	0:07.82	1:18.10 [1]	1:10.28 [3]	0:59.49 [3]	0:48.23 [2]	0:36.40 [2]	0:24.57 [1]	0:36.40	
		Bailey Wheeler		1200m	Overall	(0:07.82)	(0:10.79)	(0:11.26)	(0:11.83)	(0:11.83)	(0:11.85)		
2	5	STAR OF CHAOS	5	67.7	0:07.74	1:18.37 [2]	1:10.63 [1]	0:59.81 [2]	0:48.33 [3]	0:36.41 [4]	0:24.58 [5]	0:36.41	+5
		James Orman		1200m	Overall	(0:07.74)	(0:10.82)	(0:11.48)	(0:11.92)	(0:11.83)	(0:11.72)		
3	1	PATTON	1	66.6	0:08.17	1:18.45 [3]	1:10.28 [7]	0:59.16 [9]	0:47.71 [9]	0:35.98 [10]	0:24.35 [9]	0:35.98	+3
		Ryan Maloney		1200m	Overall	(0:08.17)	(0:11.12)	(0:11.45)	(0:11.73)	(0:11.63)	(0:11.64)		
4	14	NICKELBACK	14	67.1	0:08.16	1:18.76 [4]	1:10.60 [6]	0:59.68 [7]	0:48.28 [6]	0:36.54 [6]	0:24.85 [6]	0:36.54	-2
		Jim Byrne		1200m	Overall	(0:08.16)	(0:10.92)	(0:11.40)	(0:11.74)	(0:11.69)	(0:11.88)		
5	7	PRINCESS TENKO	7	66.5	0:07.98	1:18.76 [5]	1:10.78 [5]	0:59.83 [4]	0:48.52 [4]	0:36.75 [5]	0:25.04 [3]	0:36.75	+2
		Cejay Graham		1200m	Overall	(0:07.98)	(0:10.95)	(0:11.31)	(0:11.77)	(0:11.71)	(0:12.04)		
6	11	COLLAY'S SPIRIT	11	68.9	0:08.22	1:18.79 [6]	1:10.57 [8]	0:59.82 [5]	0:48.52 [5]	0:36.87 [3]	0:25.01 [4]	0:36.87	-4
		Samantha Collett		1200m	Overall	(0:08.22)	(0:10.75)	(0:11.30)	(0:11.65)	(0:11.86)	(0:11.92)		
7	3	BOWRIDER	3	68.7	0:07.82	1:18.97 [7]	1:11.15 [2]	1:00.47 [1]	0:49.32 [1]	0:37.44 [1]	0:25.37 [2]	0:37.44	-3
		Andrew Mallyon		1200m	Overall	(0:07.82)	(0:10.68)	(0:11.15)	(0:11.88)	(0:12.07)	(0:12.13)		
8	8	TREPORTI	8	66.2	0:07.92	1:19.14 [8]	1:11.22 [4]	1:00.13 [6]	0:48.65 [7]	0:36.90 [8]	0:24.99 [10]	0:36.90	+7
		Marnu Potgieter		1200m	Overall	(0:07.92)	(0:11.09)	(0:11.48)	(0:11.75)	(0:11.91)	(0:11.90)		
9	4	MOONAN ME	4	67.0	0:08.41	1:19.29 [9]	1:10.88 [10]	0:59.98 [10]	0:48.52 [10]	0:36.87 [9]	0:25.26 [7]	0:36.87	-2
		Casey Waddell		1200m	Overall	(0:08.41)	(0:10.90)	(0:11.46)	(0:11.65)	(0:11.61)	(0:11.90)		
10	9	VINTAGE CHOICE	9	66.9	0:08.22	1:19.60 [10]	1:11.38 [9]	1:00.39 [8]	0:48.98 [8]	0:37.38 [7]	0:25.55 [8]	0:37.38	+1
		Damien Thornton		1200m	Overall	(0:08.22)	(0:10.99)	(0:11.41)	(0:11.60)	(0:11.83)	(0:12.02)		

Scratched: Too Hard To Refuse (#10), I Am Lethal (#12), Evocator (#2), Start Strutting (#13)

Report Created: Sat 6 April 2024 13:58 GMT+10 (Note: Timing is based on position data)

[] Ranking at each section and finish .:-..- No data available at this section

No data available

NA

SCN Saddle cloth number
DNF Did not finish
DNT Did not track





Race 4: CASCADE BENCHMARK 75 Handicap - 1300m

06 April 2024 - 13:19



Track Rating: Soft 6, Weather: Overcast, Rail Position: +4.5m

Section	200m	Last 600m
Field Times	0:12.72	0:36.57
	(0:12.72)	

						(0.12.12)			
Rank	TAB	3 Horse/Jockey	Barrier	Top Speed [km/h]	Fastest Section		Margin		Distance Travelled [
1	6	EN POINTE	6	69.0	0:07.82	0:12.72 [1]	1:18.10	0:36.40	
		Bailey Wheeler		1200m	Overall	(0:12.72)			
2	5	STAR OF CHAOS	5	67.7	0:07.74	0:12.86 [2]	0.27L	0:36.41	+5
		James Orman		1200m	Overall	(0:12.86)			
3	1	PATTON	1	66.6	0:08.17	0:12.71 [5]	0.08L	0:35.98	+3
		Ryan Maloney		1200m	Overall	(0:12.71)			
4	14	NICKELBACK	14	67.1	0:08.16	0:12.97 [7]	0.31L	0:36.54	-2
		Jim Byrne		1200m	Overall	(0:12.97)			
5	7	PRINCESS TENKO	7	66.5	0:07.98	0:13.00 [6]	0L	0:36.75	+2
		Cejay Graham		1200m	Overall	(0:13.00)			
6	11	COLLAY'S SPIRIT	11	68.9	0:08.22	0:13.09 [3]	0.03L	0:36.87	-4
		Samantha Collett		1200m	Overall	(0:13.09)			
7	3	BOWRIDER	3	68.7	0:07.82	0:13.24 [4]	0.18L	0:37.44	-3
		Andrew Mallyon		1200m	Overall	(0:13.24)			
8	8	TREPORTI	8	66.2	0:07.92	0:13.09 [9]	0.17L	0:36.90	+7
		Marnu Potgieter		1200m	Overall	(0:13.09)			
9	4	MOONAN ME	4	67.0	0:08.41	0:13.36 [8]	0.15L	0:36.87	-2
		Casey Waddell		1200m	Overall	(0:13.36)			
10	9	VINTAGE CHOICE	9	66.9	0:08.22	0:13.53 [10]	0.31L	0:37.38	+1
		Damien Thornton		1200m	Overall	(0:13.53)			

Scratched: Too Hard To Refuse (#10), I Am Lethal (#12), Evocator (#2), Start Strutting (#13)

Report Created: Sat 6 April 2024 13:58 GMT+10 (Note: Timing is based on position data)

[] Ranking at each section and finish .:-..- No data available at this section

No data available

NA

SCN Saddle cloth number
DNF Did not finish
DNT Did not track



Page 2/12



Horse/Jockey Name	En Pointe
Final Rank	1
Fastest Section Time (Section)	0:07.82 (Overall)
Top Speed [km/h] (Section)	69.0 (1200m)
Race State	Finished



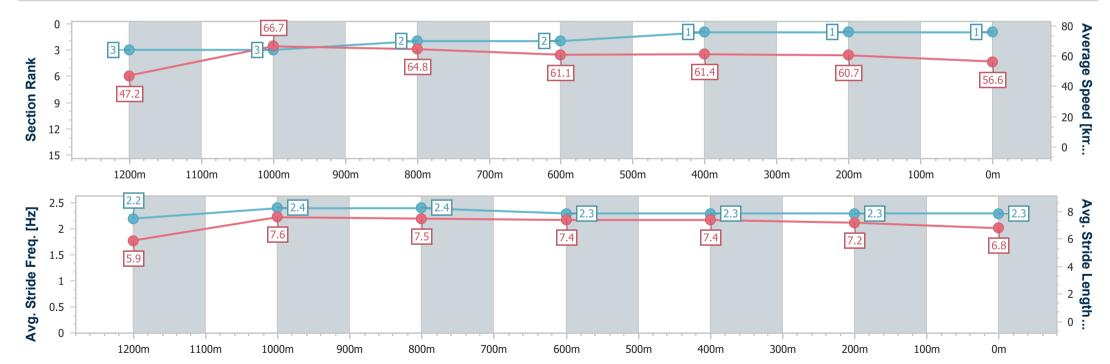
Race 4: CASCADE BENCHMARK 75 Handicap - 1300m



Track Rating: Soft 6, Weather: Overcast, Rail Position: +4.5m



Section	Overall	1200m	1000m	800m	600m	400m	200m	
Section Times	1:18.10 [1] (0:07.82)	1:10.28 [3] (0:10.79)	0:59.49 [3] (0:11.26)	0:48.23 [2] (0:11.83)	0:36.40 [2] (0:11.83)	0:24.57 [1] (0:11.85)	0:12.72 [1] (0:12.72)	
Average Speed [km/h]	47.2	66.7	64.8	61.1	61.4	60.7	56.6	
Top Speed [km/h]	64.1	69.0	65.8	63.2	62.9	62.0	60.2	
Avg. Dist. to Rail [m]	17.4	6.0	2.0	1.6	1.4	3.6	1.4	
Avg. Stride Freq. [Hz]	2.2	2.4	2.4	2.3	2.3	2.3	2.3	
Avg. Stride Length [m]	5.9	7.6	7.5	7.4	7.4	7.2	6.8	



Report Created: Sat 6 April 2024 13:58 GMT+10

[] Ranking at each section and finish

-:--- No data available at this section

NA No data available



Page 3/12

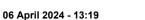


Horse/Jockey Name Star Of Chaos Final Rank 2 Fastest Section Time (Section) Top Speed [km/h] (Section) Race State Star Of Chaos 67.7 (1200m) Finished



Eagle Farm QLD Professional

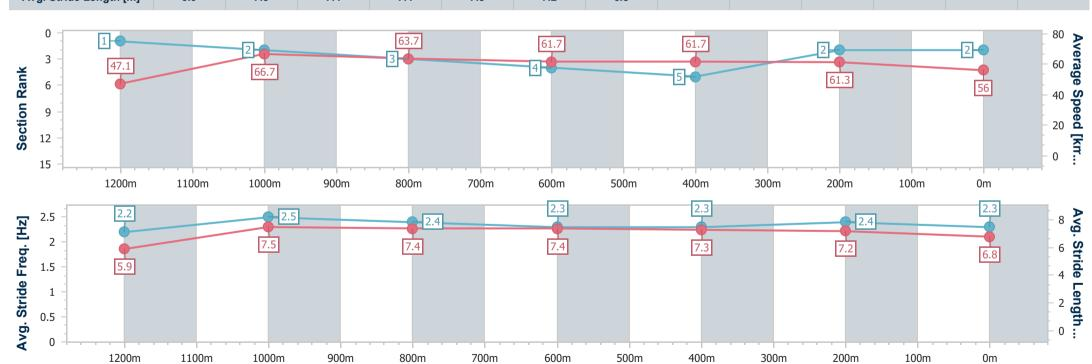
Race 4: CASCADE BENCHMARK 75 Handicap - 1300m



Track Rating: Soft 6, Weather: Overcast, Rail Position: +4.5m



Section	Overall	1200m	1000m	800m	600m	400m	200m
Section Times	1:18.37 [2] (0:07.74)	1:10.63 [1] (0:10.82)	0:59.81 [2] (0:11.48)	0:48.33 [3] (0:11.92)	0:36.41 [4] (0:11.83)	0:24.58 [5] (0:11.72)	0:12.86 [2] (0:12.86)
Average Speed [km/h]	47.1	66.7	63.7	61.7	61.7	61.3	56.0
Top Speed [km/h]	64.0	67.7	65.9	64.3	62.9	62.6	58.9
Avg. Dist. to Rail [m]	9.7	2.5	3.6	4.7	2.7	5.6	3.5
Avg. Stride Freq. [Hz]	2.2	2.5	2.4	2.3	2.3	2.4	2.3
Avg. Stride Length [m]	5.9	7.5	7.4	7.4	7.3	7.2	6.8



Report Created: Sat 6 April 2024 13:58 GMT+10

[] Ranking at each section and finish

-:--- No data available at this section

NA No data available



Page 4/12



Horse/Jockey Name	Patton
Final Rank	3
Fastest Section Time (Section)	0:08.17 (Overall)
Top Speed [km/h] (Section)	66.6 (1200m)
Race State	Finished



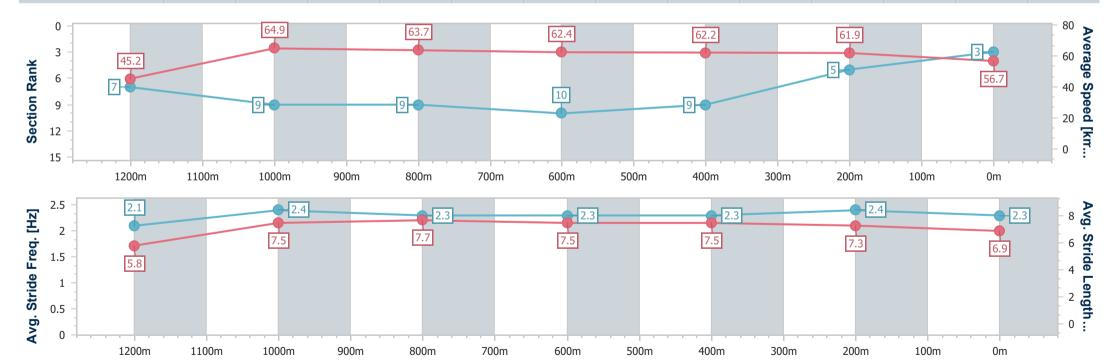
Race 4: CASCADE BENCHMARK 75 Handicap - 1300m



06 April 2024 - 13:19

Track Rating: Soft 6, Weather: Overcast, Rail Position: +4.5m

Section	Overall	1200m	1000m	800m	600m	400m	200m	
Section Times	1:18.45 [3] (0:08.17)	1:10.28 [7] (0:11.12)	0:59.16 [9] (0:11.45)	0:47.71 [9] (0:11.73)	0:35.98 [10] (0:11.63)	0:24.35 [9] (0:11.64)	0:12.71 [5] (0:12.71)	
Average Speed [km/h]	45.2	64.9	63.7	62.4	62.2	61.9	56.7	
Top Speed [km/h]	58.6	66.6	65.3	64.3	63.2	63.2	60.8	
Avg. Dist. to Rail [m]	15.3	3.9	3.2	2.8	1.5	4.0	3.6	
Avg. Stride Freq. [Hz]	2.1	2.4	2.3	2.3	2.3	2.4	2.3	
Avg. Stride Length [m]	5.8	7.5	7.7	7.5	7.5	7.3	6.9	



Report Created: Sat 6 April 2024 13:58 GMT+10

[] Ranking at each section and finish

-:--- No data available at this section

NA No data available



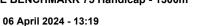
Page 5/12



Horse/Jockey Name	Nickelback
Final Rank	4
Fastest Section Time (Section)	0:08.16 (Overall)
Top Speed [km/h] (Section)	67.1 (1200m)
Race State	Finished



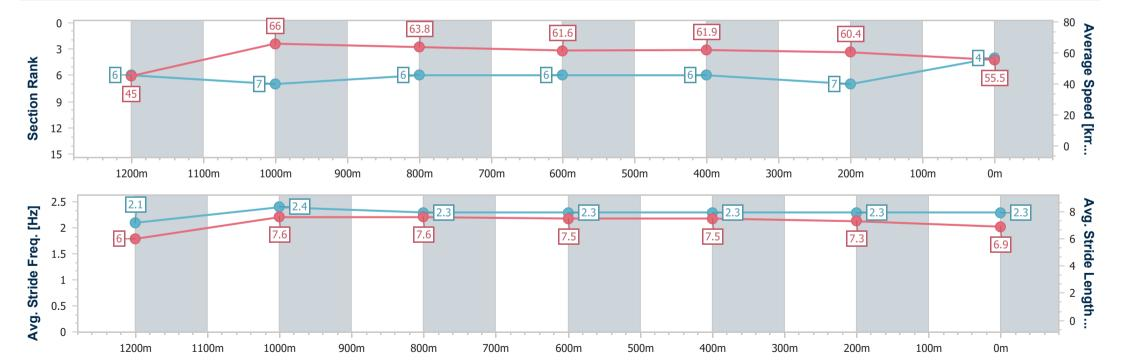
Race 4: CASCADE BENCHMARK 75 Handicap - 1300m



 $\frac{B\ R\ I\ S\ B\ A\ N\ E}{R\ A\ C\ I\ N\ G\ C\ L\ U\ B}$

Track Rating: Soft 6, Weather: Overcast, Rail Position: +4.5m

Section	Overall	1200m	1000m	800m	600m	400m	200m
Section Times	1:18.76 [4] (0:08.16)	1:10.60 [6] (0:10.92)	0:59.68 [7] (0:11.40)	0:48.28 [6] (0:11.74)	0:36.54 [6] (0:11.69)	0:24.85 [6] (0:11.88)	0:12.97 [7] (0:12.97)
Average Speed [km/h]	45.0	66.0	63.8	61.6	61.9	60.4	55.5
Top Speed [km/h]	61.2	67.1	64.4	63.0	62.2	62.0	58.4
Avg. Dist. to Rail [m]	14.3	4.2	1.6	1.3	0.9	5.1	4.6
Avg. Stride Freq. [Hz]	2.1	2.4	2.3	2.3	2.3	2.3	2.3
Avg. Stride Length [m]	6.0	7.6	7.6	7.5	7.5	7.3	6.9



Report Created: Sat 6 April 2024 13:58 GMT+10

[] Ranking at each section and finish

-:--- No data available at this section

NA No data available





Horse/Jockey Name Princess Tenko Final Rank 5 Fastest Section Time (Section) 0:07.98 (Overall) Top Speed [km/h] (Section) 66.5 (1200m) Race State Finished



Eagle Farm QLD Professional

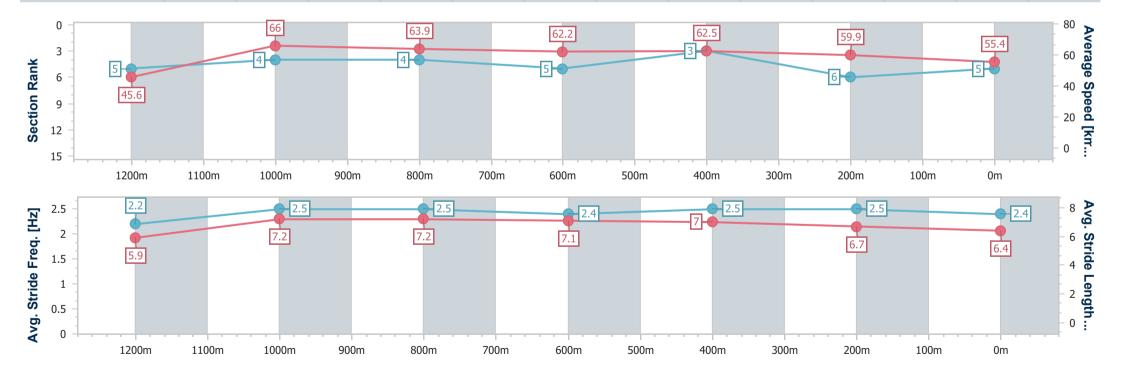
Race 4: CASCADE BENCHMARK 75 Handicap - 1300m



06 April 2024 - 13:19

Track Rating: Soft 6, Weather: Overcast, Rail Position: +4.5m

Section	Overall	1200m	1000m	800m	600m	400m	200m
Section	Overall	1200111	1000111	000111	000111	400111	200111
Section Times	1:18.76 [5] (0:07.98)	1:10.78 [5] (0:10.95)	0:59.83 [4] (0:11.31)	0:48.52 [4] (0:11.77)	0:36.75 [5] (0:11.71)	0:25.04 [3] (0:12.04)	0:13.00 [6] (0:13.00)
Average Speed [km/h]	45.6	66.0	63.9	62.2	62.5	59.9	55.4
Top Speed [km/h]	64.7	66.5	65.1	63.9	63.1	61.9	57.6
Avg. Dist. to Rail [m]	10.8	2.6	1.3	3.4	3.9	7.9	6.2
Avg. Stride Freq. [Hz]	2.2	2.5	2.5	2.4	2.5	2.5	2.4
Avg. Stride Length [m]	5.9	7.2	7.2	7.1	7.0	6.7	6.4



Report Created: Sat 6 April 2024 13:58 GMT+10

[] Ranking at each section and finish

-:--- No data available at this section

NA No data available



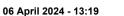
Page 7/12



Horse/Jockey Name	Collay's Spirit
Final Rank	6
Fastest Section Time (Section)	0:08.22 (Overall)
Top Speed [km/h] (Section)	68.9 (1200m)
Race State	Finished



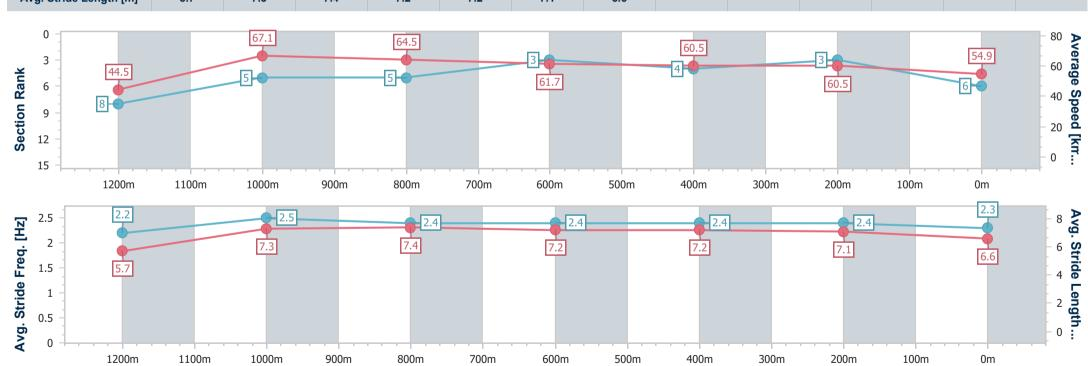
Race 4: CASCADE BENCHMARK 75 Handicap - 1300m



Track Rating: Soft 6, Weather: Overcast, Rail Position: +4.5m



Section	Overall	1200m	1000m	800m	600m	400m	200m			
Section Times	1:18.79 [6] (0:08.22)	1:10.57 [8] (0:10.75)	0:59.82 [5] (0:11.30)	0:48.52 [5] (0:11.65)	0:36.87 [3] (0:11.86)	0:25.01 [4] (0:11.92)	0:13.09 [3] (0:13.09)			
Average Speed [km/h]	44.5	67.1	64.5	61.7	60.5	60.5	54.9			
Top Speed [km/h]	63.0	68.9	66.5	63.3	61.1	61.9	58.5			
Avg. Dist. to Rail [m]	12.9	3.5	1.9	0.4	0.7	3.0	2.2			
Avg. Stride Freq. [Hz]	2.2	2.5	2.4	2.4	2.4	2.4	2.3			
Avg. Stride Length [m]	5.7	7.3	7.4	7.2	7.2	7.1	6.6			



Report Created: Sat 6 April 2024 13:58 GMT+10

[] Ranking at each section and finish

-:--- No data available at this section

NA No data available



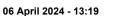
Page 8/12



Horse/Jockey Name	Bowrider
Final Rank	7
Fastest Section Time (Section)	0:07.82 (Overall)
Top Speed [km/h] (Section)	68.7 (1200m)
Race State	Finished



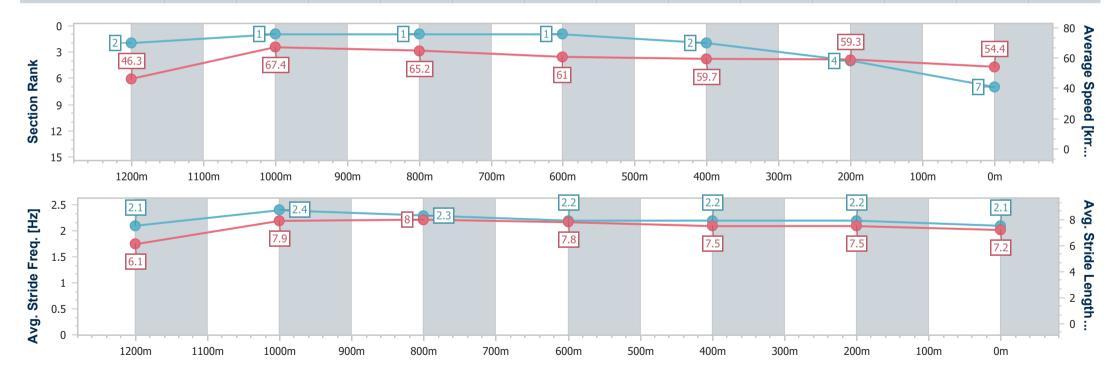
Race 4: CASCADE BENCHMARK 75 Handicap - 1300m



Track Rating: Soft 6, Weather: Overcast, Rail Position: +4.5m



Section	Overall	1200m	1000m	800m	600m	400m	200m
Section Times	1:18.97 [7] (0:07.82)	1:11.15 [2] (0:10.68)	1:00.47 [1] (0:11.15)	0:49.32 [1] (0:11.88)	0:37.44 [1] (0:12.07)	0:25.37 [2] (0:12.13)	0:13.24 [4] (0:13.24)
Average Speed [km/h]	46.3	67.4	65.2	61.0	59.7	59.3	54.4
Top Speed [km/h]	63.6	68.7	66.2	63.7	60.7	60.8	57.5
Avg. Dist. to Rail [m]	9.1	2.5	1.4	1.4	0.4	2.2	1.3
Avg. Stride Freq. [Hz]	2.1	2.4	2.3	2.2	2.2	2.2	2.1
Avg. Stride Length [m]	6.1	7.9	8.0	7.8	7.5	7.5	7.2



Report Created: Sat 6 April 2024 13:58 GMT+10

[] Ranking at each section and finish

-:--- No data available at this section

NA No data available



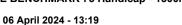
Page 9/12



Horse/Jockey Name	Treporti
Final Rank	8
Fastest Section Time (Section)	0:07.92 (Overall)
Top Speed [km/h] (Section)	66.2 (1200m)
Race State	Finished



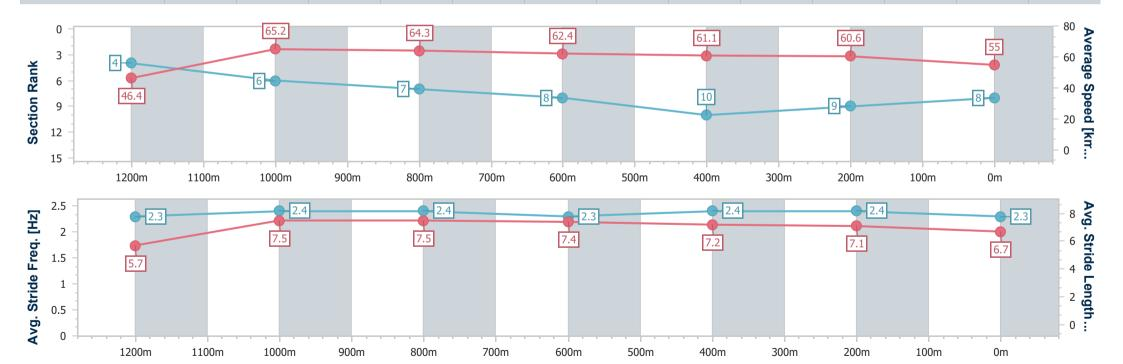
Race 4: CASCADE BENCHMARK 75 Handicap - 1300m



BRISBANE RACING CLUB

Track Rating: Soft 6, Weather: Overcast, Rail Position: +4.5m

Section	Overall	1200m	1000m	800m	600m	400m	200m
Section Times	1:19.14 [8] (0:07.92)	1:11.22 [4] (0:11.09)	1:00.13 [6] (0:11.48)	0:48.65 [7] (0:11.75)	0:36.90 [8] (0:11.91)	0:24.99 [10] (0:11.90)	0:13.09 [9] (0:13.09)
Average Speed [km/h]	46.4	65.2	64.3	62.4	61.1	60.6	55.0
Top Speed [km/h]	62.3	66.2	65.3	63.8	62.6	62.6	59.2
Avg. Dist. to Rail [m]	15.0	7.4	4.8	3.8	2.4	7.5	6.8
Avg. Stride Freq. [Hz]	2.3	2.4	2.4	2.3	2.4	2.4	2.3
Avg. Stride Length [m]	5.7	7.5	7.5	7.4	7.2	7.1	6.7



Report Created: Sat 6 April 2024 13:58 GMT+10

[] Ranking at each section and finish

-:--- No data available at this section

NA No data available



Page 10/12



Horse/Jockey Name	Moonan Me
Final Rank	9
Fastest Section Time (Section)	0:08.41 (Overall)
Top Speed [km/h] (Section)	67.0 (1200m)
Race State	Finished



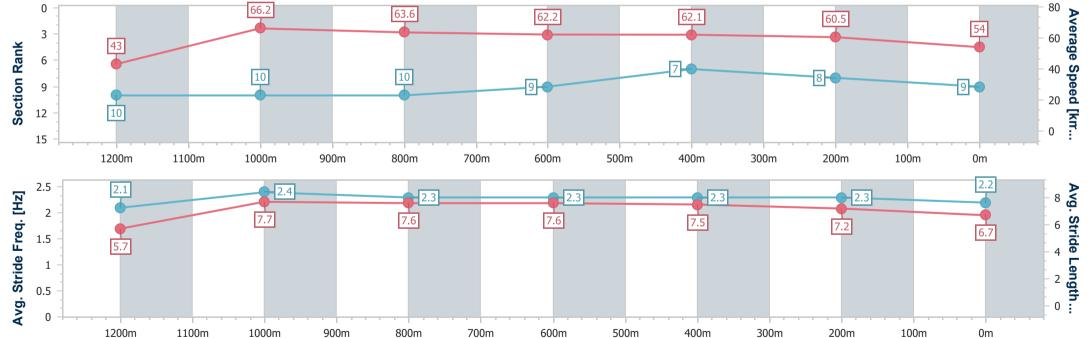
Race 4: CASCADE BENCHMARK 75 Handicap - 1300m



Track Rating: Soft 6, Weather: Overcast, Rail Position: +4.5m



Section Times 1:19.29 [9] (0:08.41) 1:10.88 [10] (0:11.46) 0:59.98 [10] (0:11.65) 0:36.87 [9] (0:11.61) 0:25.26 [7] (0:11.90) 0:13.36 [8] (0:13.36) Average Speed [km/h] 43.0 66.2 63.6 62.2 62.1 60.5 54.0 Top Speed [km/h] 62.4 67.0 65.7 63.5 63.3 62.6 57.8 Avg. Dist. to Rail [m] 9.3 2.6 2.3 1.5 0.6 3.5 1.7 Avg. Stride Freq. [Hz] 2.1 2.4 2.3 2.3 2.3 2.3 2.2	Section	Overall	1200m	1000m	800m	600m	400m	200m			
Top Speed [km/h] 62.4 67.0 65.7 63.5 63.3 62.6 57.8 Avg. Dist. to Rail [m] 9.3 2.6 2.3 1.5 0.6 3.5 1.7 Avg. Stride Freq. [Hz] 2.1 2.4 2.3 2.3 2.3 2.3 2.2	Section Times										
Avg. Dist. to Rail [m] 9.3 2.6 2.3 1.5 0.6 3.5 1.7 Avg. Stride Freq. [Hz] 2.1 2.4 2.3 2.3 2.3 2.3 2.2	Average Speed [km/h]	43.0	66.2	63.6	62.2	62.1	60.5	54.0			
Avg. Stride Freq. [Hz] 2.1 2.4 2.3 2.3 2.3 2.3 2.2	Top Speed [km/h]	62.4	67.0	65.7	63.5	63.3	62.6	57.8			
	Avg. Dist. to Rail [m]	9.3	2.6	2.3	1.5	0.6	3.5	1.7			
Avg Stride ength [m] 57 77 76 76 75 72 67	Avg. Stride Freq. [Hz]	2.1	2.4	2.3	2.3	2.3	2.3	2.2			
Avg. Stride Length [III] 5.7 7.0 7.0 7.5 7.5	Avg. Stride Length [m]	5.7	7.7	7.6	7.6	7.5	7.2	6.7			



Report Created: Sat 6 April 2024 13:58 GMT+10

[] Ranking at each section and finish

-:--- No data available at this section

NA No data available

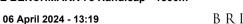




Horse/Jockey Name	Vintage Choice
Final Rank	10
Fastest Section Time (Section)	0:08.22 (Overall)
Top Speed [km/h] (Section)	66.9 (1200m)
Race State	Finished



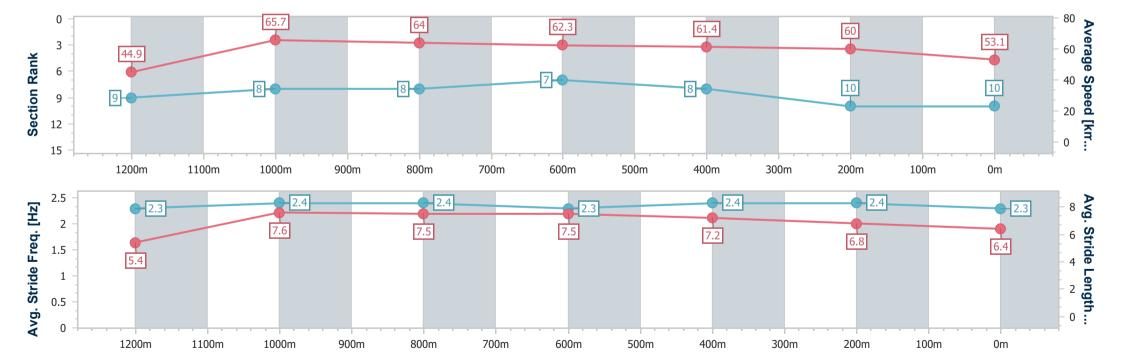
Race 4: CASCADE BENCHMARK 75 Handicap - 1300m



BRISBANE RACING CLUB

Track Rating: Soft 6, Weather: Overcast, Rail Position: +4.5m

Section	Overall	1200m	1000m	800m	600m	400m	200m			
Section Times	1:19.60 [10] (0:08.22)	1:11.38 [9] (0:10.99)	1:00.39 [8] (0:11.41)	0:48.98 [8] (0:11.60)	0:37.38 [7] (0:11.83)	0:25.55 [8] (0:12.02)	0:13.53 [10] (0:13.53)			
Average Speed [km/h]	44.9	65.7	64.0	62.3	61.4	60.0	53.1			
Top Speed [km/h]	62.0	66.9	64.8	64.2	62.2	62.1	56.5			
Avg. Dist. to Rail [m]	15.8	7.2	2.8	0.9	1.8	7.0	5.5			
Avg. Stride Freq. [Hz]	2.3	2.4	2.4	2.3	2.4	2.4	2.3			
Avg. Stride Length [m]	5.4	7.6	7.5	7.5	7.2	6.8	6.4			



Report Created: Sat 6 April 2024 13:58 GMT+10

[] Ranking at each section and finish

-:--- No data available at this section

NA No data available



Page 12/12



Race 5: DAVE IRVINE'S 50TH No Metro Wins Handicap - 1400m

06 April 2024 - 13:54



Track Rating: Soft 6, Weather: Overcast, Rail Position: +4.5 Entire

Section Field		5				Overall 1:24.91 (0:13.63)	1200m 1:11.28 (0:10.81)	1000m 1:00.47 (0:11.56)	800m 0:48.91 (0:12.16)	600m 0:36.75 (0:12.00)	400m 0:24.75 (0:12.21)	Last 600m 0:36.75	
Rank	TAB	Horse/Jockey	Barrier	Top Speed [km/h]	Fastest Section								Distance Travelled [m]
1	4	BEAN FOGGY	4	67.9	0:10.92	1:24.91 [1]	1:11.07 [5]	1:00.15 [5]	0:48.29 [6]	0:36.05 [7]	0:24.27 [6]	0:36.05	
		Kyle Wilson-Taylor		1200m	1200m	(0:13.84)	(0:10.92)	(0:11.86)	(0:12.24)	(0:11.78)	(0:11.73)		
2	15	TOO HARD TO REFUSE	15	67.3	0:11.04	1:24.98 [2]	1:11.35 [1]	1:00.31 [4]	0:48.52 [4]	0:36.45 [4]	0:24.50 [4]	0:36.45	-3
		Jim Byrne		1200m	1200m	(0:13.63)	(0:11.04)	(0:11.79)	(0:12.07)	(0:11.95)	(0:11.99)		
3	6	GOLDEELUCK	6	67.2	0:11.00	1:25.23 [3]	1:11.01 [9]	1:00.01 [10]	0:48.32 [9]	0:36.13 [9]	0:24.08 [11]	0:36.13	-6
		Angela Jones		1200m	1200m	(0:14.22)	(0:11.00)	(0:11.69)	(0:12.19)	(0:12.05)	(0:11.63)		
4	17	DREAMDEEL	17	68.9	0:10.73	1:25.80 [4]	1:12.07 [4]	1:01.34 [2]	0:49.80 [1]	0:37.64 [1]	0:25.64 [1]	0:37.64	-3
		Robbie Dolan		1200m	1200m	(0:13.73)	(0:10.73)	(0:11.54)	(0:12.16)	(0:12.00)	(0:12.21)		
5	5	SMYTZER	5	68.6	0:10.92	1:25.82 [5]	1:12.13 [2]	1:01.21 [3]	0:49.58 [3]	0:37.47 [3]	0:25.38 [3]	0:37.47	-6
		Marnu Potgieter		1200m	1200m	(0:13.69)	(0:10.92)	(0:11.63)	(0:12.11)	(0:12.09)	(0:12.02)		
6	11	IRING	11	68.5	0:10.74	1:25.83 [6]	1:11.57 [10]	1:00.83 [8]	0:48.85 [10]	0:36.48 [11]	0:24.84 [8]	0:36.48	+9
		Anthony Allen		1200m	1200m	(0:14.26)	(0:10.74)	(0:11.98)	(0:12.37)	(0:11.64)	(0:11.54)		
7	22	FIXATED	22	68.4	0:11.07	1:25.88 [7]	1:12.01 [6]	1:00.94 [7]	0:49.26 [7]	0:36.90 [8]	0:25.06 [7]	0:36.90	+3
		Bailey Wheeler		1200m	1200m	(0:13.87)	(0:11.07)	(0:11.68)	(0:12.36)	(0:11.84)	(0:11.80)		
8	23	CADERAS	23	67.2	0:11.01	1:26.13 [8]	1:11.86 [11]	1:00.85 [11]	0:49.10 [11]	0:36.89 [10]	0:25.05 [10]	0:36.89	+0
		Damien Thornton		1200m	1200m	(0:14.27)	(0:11.01)	(0:11.75)	(0:12.21)	(0:11.84)	(0:11.83)		
9	20	DENIED	20	68.6	0:10.74	1:26.30 [9]	1:12.60 [3]	1:01.86 [1]	0:50.12 [2]	0:38.06 [2]	0:25.94 [2]	0:38.06	-1
		Taylor Marshall		1200m	1200m	(0:13.70)	(0:10.74)	(0:11.74)	(0:12.06)	(0:12.12)	(0:12.31)		
10	1	MAGIC CHARLEE	1	67.2	0:10.91	1:26.58 [10]	1:12.38 [8]	1:01.47 [9]	0:49.92 [8]	0:37.94 [5]	0:26.02 [5]	0:37.94	+3
		Yvette Lewis		1200m	1200m	(0:14.20)	(0:10.91)	(0:11.55)	(0:11.98)	(0:11.92)	(0:12.30)		

Scratched: Damiani (#21), Bowrider (#3), Granite Prince (#10), Byron Eyes (#9), Iverson (#16), Stay Safe (#14), Starry Eyes (#13), Charlie's Case (#24), Commodus (#2), Prepotent (#12), Butch'n'bugs (#8), Lat

Report Created: Sat 6 April 2024 14:38 GMT+10 (Note: Timing is based on position data)

[] Ranking at each section and finish .:-..- No data available at this section

No data available

NA

SCN Saddle cloth number
DNF Did not finish
DNT Did not track



Page 1/15



Race 5: DAVE IRVINE'S 50TH No Metro Wins Handicap - 1400m

06 April 2024 - 13:54



Track Rating: Soft 6, Weather: Overcast, Rail Position: +4.5 Entire

Section Field		s				Overall 1:24.91 (0:13.63)	1200m 1:11.28 (0:10.81)	1000m 1:00.47 (0:11.56)	800m 0:48.91 (0:12.16)	600m 0:36.75 (0:12.00)	400m 0:24.75 (0:12.21)	Last 600m 0:36.75	
Rank	TAE	3 Horse/Jockey	Barrier	Top Speed [km/h]	Fastest Section								Distance Travelled [m]
11	19	BRAVE MASO	19	66.7	0:10.93	1:26.58 [11]	1:12.63 [7]	1:01.70 [6]	0:50.03 [5]	0:37.85 [6]	0:25.58 [9]	0:37.85	-8
		Cejay Graham		1200m	1200m	(0:13.95)	(0:10.93)	(0:11.67)	(0:12.18)	(0:12.27)	(0:12.19)		

Scratched: Damiani (#21), Bowrider (#3), Granite Prince (#10), Byron Eyes (#9), Iverson (#16), Stay Safe (#14), Starry Eyes (#13), Charlie's Case (#24), Commodus (#2), Prepotent (#12), Butch'n'bugs (#8), Lat

Report Created: Sat 6 April 2024 14:38 GMT+10

[] Ranking at each section and finish .:-..- No data available at this section

No data available

NA

SCN Saddle cloth number
DNF Did not finish
DNT Did not track

(Note: Timing is based on position data)





Race 5: DAVE IRVINE'S 50TH No Metro Wins Handicap - 1400m

06 April 2024 - 13:54



Track Rating: Soft 6, Weather: Overcast, Rail Position: +4.5 Entire

Section	200m	Last 600m
Field Times	0:12.54	0:36.75
	(0:12.54)	

						(0.12.34)			
Rank	TAB	Horse/Jockey	Barrier	Top Speed [km/h]	Fastest Section		Margin		Distance Travelled [m
1	4	BEAN FOGGY	4	67.9	0:10.92	0:12.54 [1]	1:24.91	0:36.	05
		Kyle Wilson-Taylor		1200m	1200m	(0:12.54)			
2	15	TOO HARD TO REFUSE	15	67.3	0:11.04	0:12.51 [4]	0.4L	0:36.	45 -3
		Jim Byrne		1200m	1200m	(0:12.51)			
3	6	GOLDEELUCK	6	67.2	0:11.00	0:12.45 [8]	1.89L	0:36.	13 -6
		Angela Jones		1200m	1200m	(0:12.45)			
4	17	DREAMDEEL	17	68.9	0:10.73	0:13.43 [2]	5.26L	0:37	64 -3
		Robbie Dolan		1200m	1200m	(0:13.43)			
5	5	SMYTZER	5	68.6	0:10.92	0:13.36 [3]	5.36L	0:37	47 -6
		Marnu Potgieter		1200m	1200m	(0:13.36)			
6	11	IRING	11	68.5	0:10.74	0:13.30 [5]	5.41L	0:36.	48 +9
		Anthony Allen		1200m	1200m	(0:13.30)			
7	22	FIXATED	22	68.4	0:11.07	0:13.26 [6]	5.72L	0:36	90 +3
		Bailey Wheeler		1200m	1200m	(0:13.26)			
8	23	CADERAS	23	67.2	0:11.01	0:13.22 [10]	7.18L	0:36.	89 +0
		Damien Thornton		1200m	1200m	(0:13.22)			
9	20	DENIED	20	68.6	0:10.74	0:13.63 [7]	8.16L	0:38	06 -1
		Taylor Marshall		1200m	1200m	(0:13.63)			
10	1	MAGIC CHARLEE	1	67.2	0:10.91	0:13.72 [9]	9.81L	0:37.	94 +3
		Yvette Lewis		1200m	1200m	(0:13.72)			

Scratched: Damiani (#21), Bowrider (#3), Granite Prince (#10), Byron Eyes (#9), Iverson (#16), Stay Safe (#14), Starry Eyes (#13), Charlie's Case (#24), Commodus (#2), Prepotent (#12), Butch'n'bugs (#8), Lat

Report Created: Sat 6 April 2024 14:38 GMT+10 (Note: Timing is based on position data)

[] Ranking at each section and finish .:-..- No data available at this section

NA No data available

SCN Saddle cloth number
DNF Did not finish
DNT Did not track





Race 5: DAVE IRVINE'S 50TH No Metro Wins Handicap - 1400m

06 April 2024 - 13:54



Track Rating: Soft 6, Weather: Overcast, Rail Position: +4.5 Entire

 Section
 200m
 Last 600m

 Field Times
 0:12.54 (0:12.54)
 0:36.75

F	ank	TAB	B Horse/Jockey	Barrier	Top Speed [km/h]	Fastest Section		Margin		Distance Travelled [m]
	11	19	BRAVE MASO	19	66.7	0:10.93	0:13.39 [11]	9.83L	0:37.85	-8
			Cejay Graham		1200m	1200m	(0:13.39)			

Scratched: Damiani (#21), Bowrider (#3), Granite Prince (#10), Byron Eyes (#9), Iverson (#16), Stay Safe (#14), Starry Eyes (#13), Charlie's Case (#24), Commodus (#2), Prepotent (#12), Butch'n'bugs (#8), Lat

Report Created: Sat 6 April 2024 14:38 GMT+10

[]

NA

Ranking at each section and finish

No data available at this section

No data available at this section No data available SCN Saddle cloth number
DNF Did not finish
DNT Did not track

(Note: Timing is based on position data)





Horse/Jockey Name	Bean Foggy
Final Rank	1
Fastest Section Time (Section)	0:10.92 (1200m)
Top Speed [km/h] (Section)	67.9 (1200m)
Race State	Finished



Race 5: DAVE IRVINE'S 50TH No Metro Wins Handicap - 1400m

06 April 2024 - 13:54



Track Rating: Soft 6, Weather: Overcast, Rail Position: +4.5 Entire

Section	Overall	1200m	1000m	800m	600m	400m	200m			
Section Times	1:24.91 [1] (0:13.84)	1:11.07 [5] (0:10.92)	1:00.15 [5] (0:11.86)	0:48.29 [6] (0:12.24)	0:36.05 [7] (0:11.78)	0:24.27 [6] (0:11.73)	0:12.54 [1] (0:12.54)			
Average Speed [km/h]	52.2	66.1	61.1	59.6	61.5	61.5	57.2			
Top Speed [km/h]	67.1	67.9	62.4	61.8	63.0	63.1	60.9			
Avg. Dist. to Rail [m]	4.6	2.0	1.7	2.8	1.8	3.1	2.0			
Avg. Stride Freq. [Hz]	2.4	2.5	2.3	2.3	2.3	2.4	2.3			
Avg. Stride Length [m]	6.2	7.5	7.3	7.1	7.4	7.1	6.9			



Report Created: Sat 6 April 2024 14:38 GMT+10

[] Ranking at each section and finish

-:--- No data available at this section

NA No data available



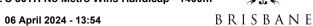
Page 5/15



Horse/Jockey Name	Too Hard To Refuse
Final Rank	2
Fastest Section Time (Section)	0:11.04 (1200m)
Top Speed [km/h] (Section)	67.3 (1200m)
Race State	Finished



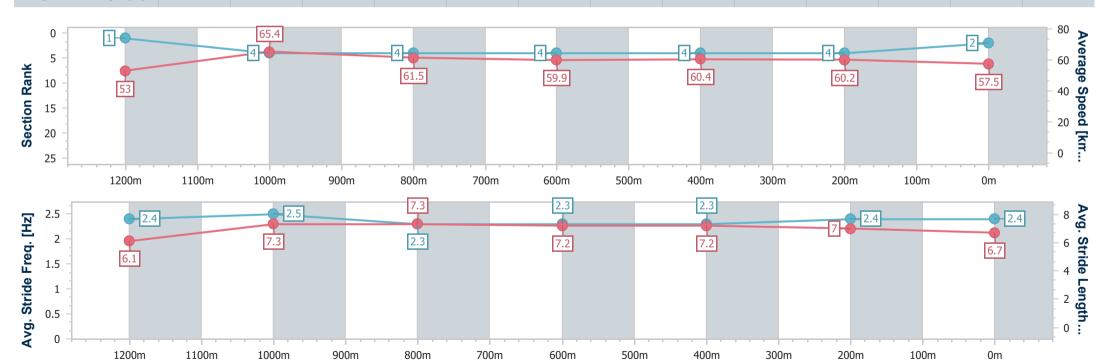
Race 5: DAVE IRVINE'S 50TH No Metro Wins Handicap - 1400m



RACING CLUB

Track Rating: Soft 6, Weather: Overcast, Rail Position: +4.5 Entire

Section	Overall	1200m	1000m	800m	600m	400m	200m
Section Times	1:24.98 [2] (0:13.63)	1:11.35 [1] (0:11.04)	1:00.31 [4] (0:11.79)	0:48.52 [4] (0:12.07)	0:36.45 [4] (0:11.95)	0:24.50 [4] (0:11.99)	0:12.51 [4] (0:12.51)
Average Speed [km/h]	53.0	65.4	61.5	59.9	60.4	60.2	57.5
Top Speed [km/h]	66.1	67.3	62.6	61.6	62.1	62.5	59.7
Avg. Dist. to Rail [m]	6.1	3.2	1.5	0.6	0.8	2.6	3.5
Avg. Stride Freq. [Hz]	2.4	2.5	2.3	2.3	2.3	2.4	2.4
Avg. Stride Length [m]	6.1	7.3	7.3	7.2	7.2	7.0	6.7



Report Created: Sat 6 April 2024 14:38 GMT+10

[] Ranking at each section and finish

-:--- No data available at this section

NA No data available



Page 6/15



Horse/Jockey Name	Goldeeluck
Final Rank	3
Fastest Section Time (Section)	0:11.00 (1200m)
Top Speed [km/h] (Section)	67.2 (1200m)
Race State	Finished



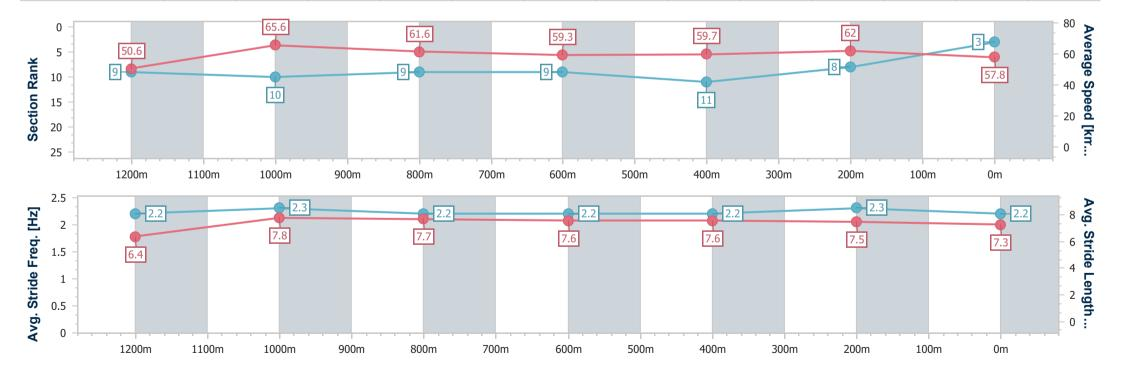
Race 5: DAVE IRVINE'S 50TH No Metro Wins Handicap - 1400m

06 April 2024 - 13:54



Track Rating: Soft 6, Weather: Overcast, Rail Position: +4.5 Entire

Section	Overall	1200m	1000m	800m	600m	400m	200m			
Section Times	1:25.23 [3] (0:14.22)	1:11.01 [9] (0:11.00)	1:00.01 [10] (0:11.69)	0:48.32 [9] (0:12.19)	0:36.13 [9] (0:12.05)	0:24.08 [11] (0:11.63)	0:12.45 [8] (0:12.45)			
Average Speed [km/h]	50.6	65.6	61.6	59.3	59.7	62.0	57.8			
Top Speed [km/h]	64.3	67.2	63.5	60.6	62.3	63.6	60.1			
Avg. Dist. to Rail [m]	4.1	2.1	0.7	0.9	0.5	2.4	5.8			
Avg. Stride Freq. [Hz]	2.2	2.3	2.2	2.2	2.2	2.3	2.2			
Avg. Stride Length [m]	6.4	7.8	7.7	7.6	7.6	7.5	7.3			



Report Created: Sat 6 April 2024 14:38 GMT+10

[] Ranking at each section and finish

-:--- No data available at this section **NA** No data available



Page 7/15



Horse/Jockey Name	Dreamdeel
Final Rank	4
Fastest Section Time (Section)	0:10.73 (1200m)
Top Speed [km/h] (Section)	68.9 (1200m)
Race State	Finished



Race 5: DAVE IRVINE'S 50TH No Metro Wins Handicap - 1400m

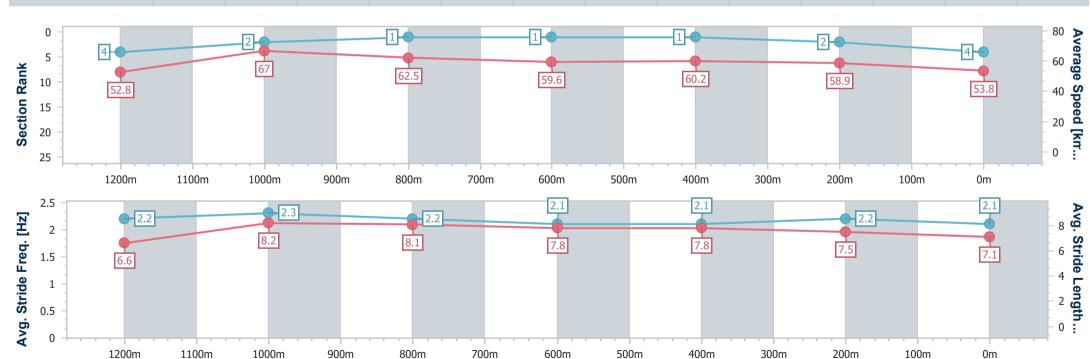


06 April 2024 - 13:54

BRISBANE RACING CLUB

Track Rating: Soft 6, Weather: Overcast, Rail Position: +4.5 Entire

Section	Overall	1200m	1000m	800m	600m	400m	200m			
Section Times	1:25.80 [4] (0:13.73)	1:12.07 [4] (0:10.73)	1:01.34 [2] (0:11.54)	0:49.80 [1] (0:12.16)	0:37.64 [1] (0:12.00)	0:25.64 [1] (0:12.21)	0:13.43 [2] (0:13.43)			
Average Speed [km/h]	52.8	67.0	62.5	59.6	60.2	58.9	53.8			
Top Speed [km/h]	67.0	68.9	65.4	60.9	61.5	61.5	56.8			
Avg. Dist. to Rail [m]	8.0	3.8	0.5	1.4	0.5	1.2	2.8			
Avg. Stride Freq. [Hz]	2.2	2.3	2.2	2.1	2.1	2.2	2.1			
Avg. Stride Length [m]	6.6	8.2	8.1	7.8	7.8	7.5	7.1			



Report Created: Sat 6 April 2024 14:38 GMT+10

[] Ranking at each section and finish

-:--- No data available at this section

NA No data available



Page 8/15



Horse/Jockey Name	Smytzer
Final Rank	5
Fastest Section Time (Section)	0:10.92 (1200m)
Top Speed [km/h] (Section)	68.6 (1200m)
Race State	Finished



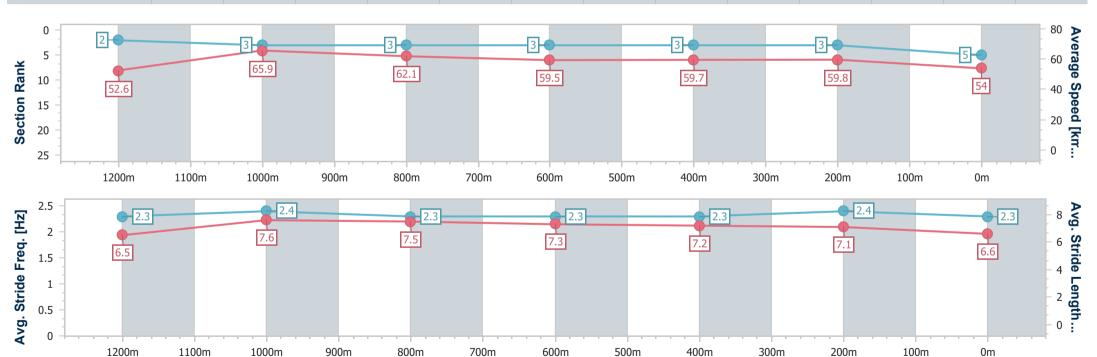
Race 5: DAVE IRVINE'S 50TH No Metro Wins Handicap - 1400m

06 April 2024 - 13:54

BRISBANE RACING CLUB

Track Rating: Soft 6, Weather: Overcast, Rail Position: +4.5 Entire

Section	Overall	1200m	1000m	800m	600m	400m	200m			
Section Times	1:25.82 [5] (0:13.69)	1:12.13 [2] (0:10.92)	1:01.21 [3] (0:11.63)	0:49.58 [3] (0:12.11)	0:37.47 [3] (0:12.09)	0:25.38 [3] (0:12.02)	0:13.36 [3] (0:13.36)			
Average Speed [km/h]	52.6	65.9	62.1	59.5	59.7	59.8	54.0			
Top Speed [km/h]	66.8	68.6	63.0	61.2	61.0	61.4	58.3			
Avg. Dist. to Rail [m]	3.8	1.6	0.6	0.4	0.4	0.7	0.8			
Avg. Stride Freq. [Hz]	2.3	2.4	2.3	2.3	2.3	2.4	2.3			
Avg. Stride Length [m]	6.5	7.6	7.5	7.3	7.2	7.1	6.6			



Report Created: Sat 6 April 2024 14:38 GMT+10

[] Ranking at each section and finish

No data available at this section -0----No data available

NA



Page 9/15



Horse/Jockey Name	Iring							
Final Rank	6							
Fastest Section Time (Section)	0:10.74 (1200m)							
Top Speed [km/h] (Section)	68.5 (1200m)							
Race State	Finished							



Race 5: DAVE IRVINE'S 50TH No Metro Wins Handicap - 1400m

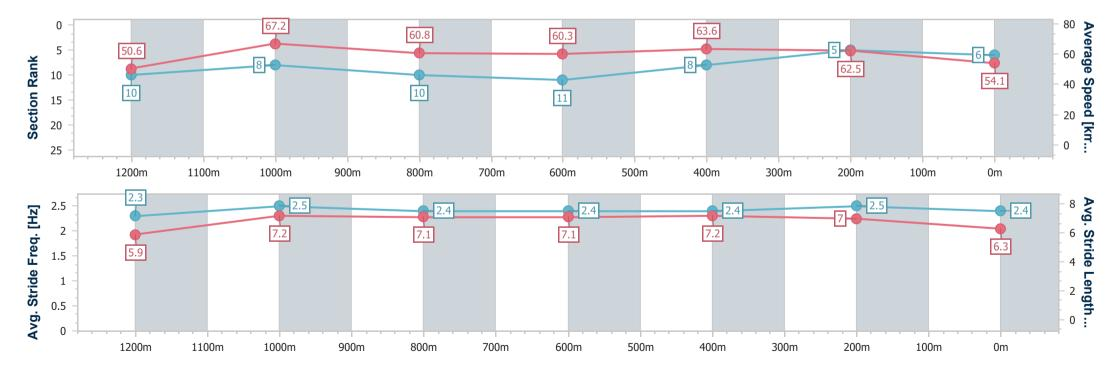


06 April 2024 - 13:54

Track Rating: Soft 6, Weather: Overcast, Rail Position: +4.5 Entire

BRISBANE RACING CLUB

Section	Overall	1200m	1000m	800m	600m	400m	200m
Section Times	1:25.83 [6] (0:14.26)	1:11.57 [10] (0:10.74)	1:00.83 [8] (0:11.98)	0:48.85 [10] (0:12.37)	0:36.48 [11] (0:11.64)	0:24.84 [8] (0:11.54)	0:13.30 [5] (0:13.30)
Average Speed [km/h]	50.6	67.2	60.8	60.3	63.6	62.5	54.1
Top Speed [km/h]	65.5	68.5	62.9	64.5	64.5	64.0	61.0
Avg. Dist. to Rail [m]	5.1	1.5	2.6	7.5	5.2	6.6	9.0
Avg. Stride Freq. [Hz]	2.3	2.5	2.4	2.4	2.4	2.5	2.4
Avg. Stride Length [m]	5.9	7.2	7.1	7.1	7.2	7.0	6.3



Report Created: Sat 6 April 2024 14:38 GMT+10

[] Ranking at each section and finish

-:--- No data available at this section

No data available

NA





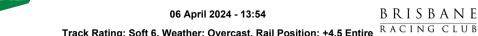


Horse/Jockey Name	Fixated
Final Rank	7
Fastest Section Time (Section)	0:11.07 (1200m)
Top Speed [km/h] (Section)	68.4 (1200m)
Race State	Finished

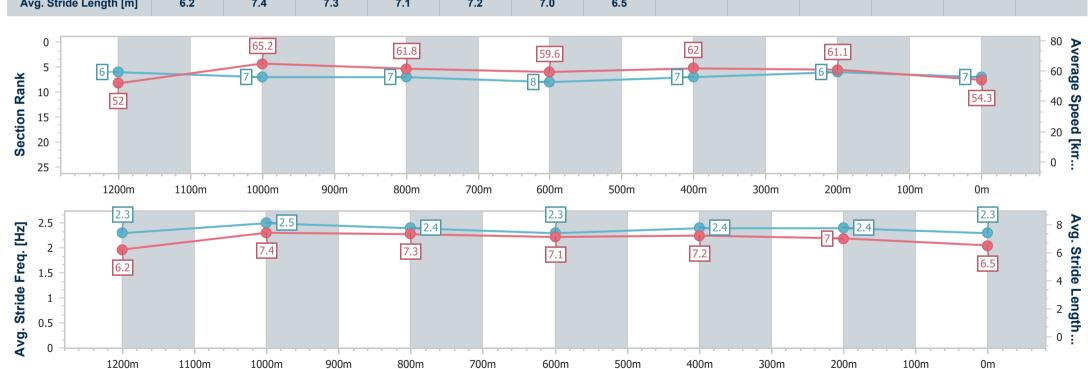


Race 5: DAVE IRVINE'S 50TH No Metro Wins Handicap - 1400m

Track Rating: Soft 6, Weather: Overcast, Rail Position: +4.5 Entire



Section	Overall	1200m	1000m	800m	600m	400m	200m			
Section Times	1:25.88 [7] (0:13.87)	1:12.01 [6] (0:11.07)	1:00.94 [7] (0:11.68)	0:49.26 [7] (0:12.36)	0:36.90 [8] (0:11.84)	0:25.06 [7] (0:11.80)	0:13.26 [6] (0:13.26)			
Average Speed [km/h]	52.0	65.2	61.8	59.6	62.0	61.1	54.3			
Top Speed [km/h]	67.1	68.4	63.2	61.4	64.7	63.8	58.2			
Avg. Dist. to Rail [m]	3.8	1.1	1.2	4.2	4.0	5.0	5.8			
Avg. Stride Freq. [Hz]	2.3	2.5	2.4	2.3	2.4	2.4	2.3			
Avg. Stride Length [m]	6.2	7.4	7.3	7.1	7.2	7.0	6.5			



Report Created: Sat 6 April 2024 14:38 GMT+10

[] Ranking at each section and finish

No data available at this section -:----

No data available NA



Page 11/15



Horse/Jockey Name	Caderas
Final Rank	8
Fastest Section Time (Section)	0:11.01 (1200m)
Top Speed [km/h] (Section)	67.2 (1200m)
Race State	Finished



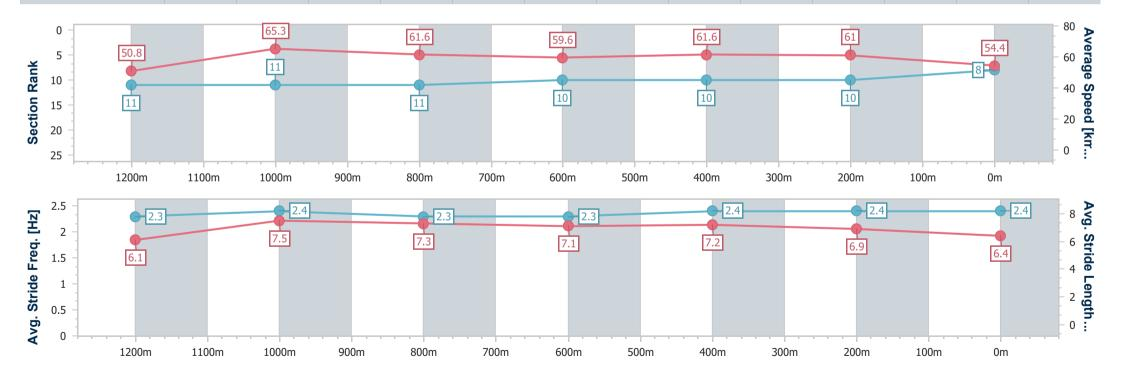
Race 5: DAVE IRVINE'S 50TH No Metro Wins Handicap - 1400m

06 April 2024 - 13:54 BRISBANE

RACING CLUB

Track Rating: Soft 6, Weather: Overcast, Rail Position: +4.5 Entire

Section	Overall	1200m	1000m	800m	600m	400m	200m			
Section Times	1:26.13 [8] (0:14.27)	1:11.86 [11] (0:11.01)	1:00.85 [11] (0:11.75)	0:49.10 [11] (0:12.21)	0:36.89 [10] (0:11.84)	0:25.05 [10] (0:11.83)	0:13.22 [10] (0:13.22)			
Average Speed [km/h]	50.8	65.3	61.6	59.6	61.6	61.0	54.4			
Top Speed [km/h]	63.9	67.2	63.2	62.1	64.0	64.4	58.1			
Avg. Dist. to Rail [m]	7.9	2.9	1.1	2.3	2.5	7.3	5.4			
Avg. Stride Freq. [Hz]	2.3	2.4	2.3	2.3	2.4	2.4	2.4			
Avg. Stride Length [m]	6.1	7.5	7.3	7.1	7.2	6.9	6.4			



Report Created: Sat 6 April 2024 14:38 GMT+10

[] Ranking at each section and finish

No data available at this section

NA No data available

-0----





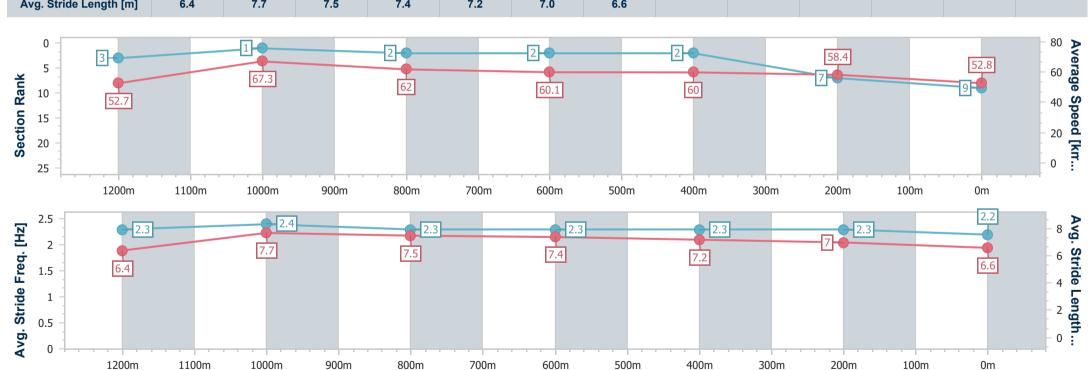
Horse/Jockey Name	Denied
Final Rank	9
Fastest Section Time (Section)	0:10.74 (1200m)
Top Speed [km/h] (Section)	68.6 (1200m)
Race State	Finished



Track Rating: Soft 6, Weather: Overcast, Rail Position: +4.5 Entire



Section	Overall	1200m	1000m	800m	600m	400m	200m			
Section Times	1:26.30 [9] (0:13.70)	1:12.60 [3] (0:10.74)	1:01.86 [1] (0:11.74)	0:50.12 [2] (0:12.06)	0:38.06 [2] (0:12.12)	0:25.94 [2] (0:12.31)	0:13.63 [7] (0:13.63)			
Average Speed [km/h]	52.7	67.3	62.0	60.1	60.0	58.4	52.8			
Top Speed [km/h]	67.3	68.6	64.9	60.9	61.0	60.6	55.1			
Avg. Dist. to Rail [m]	9.8	5.2	1.8	1.8	1.8	3.3	3.7			
Avg. Stride Freq. [Hz]	2.3	2.4	2.3	2.3	2.3	2.3	2.2			
Avg. Stride Length [m]	6.4	7.7	7.5	7.4	7.2	7.0	6.6			



Report Created: Sat 6 April 2024 14:38 GMT+10

[] Ranking at each section and finish

No data available at this section -0----No data available NA



Page 13/15



Horse/Jockey Name	Magic Charlee
Final Rank	10
Fastest Section Time (Section)	0:10.91 (1200m)
Top Speed [km/h] (Section)	67.2 (1200m)
Race State	Finished



Race 5: DAVE IRVINE'S 50TH No Metro Wins Handicap - 1400m

06 April 2024 - 13:54 B R I S

Track Rating: Soft 6, Weather: Overcast, Rail Position: +4.5 Entire $\frac{R \ A \ C \ I \ N \ G \ C \ L \ U \ B}{R \ A \ C \ I \ N \ G \ C \ L \ U \ B}$



Section	Overall	1200m	1000m	800m	600m	400m	200m						
Section Times	1:26.58 [10] (0:14.20)	1:12.38 [8] (0:10.91)	1:01.47 [9] (0:11.55)	0:49.92 [8] (0:11.98)	0:37.94 [5] (0:11.92)	0:26.02 [5] (0:12.30)	0:13.72 [9] (0:13.72)						
Average Speed [km/h]	50.9	66.4	63.4	60.8	61.3	58.6	52.3						
Top Speed [km/h]	64.4	67.2	65.8	62.5	62.5	60.9	56.4						
Avg. Dist. to Rail [m]	9.5	5.5	3.8	2.4	2.6	6.1	7.0						
Avg. Stride Freq. [Hz]	2.3	2.5	2.4	2.3	2.4	2.4	2.3						
Avg. Stride Length [m]	6.0	7.4	7.4	7.2	7.1	6.7	6.4						
0 - Section Rank 10 - So.9		9		63.4		60.8		61.3		9		52.3	80 Average Speed [km
1200m	1100m	1000m	900m	800m	700m	600m	500m	400m	300m	200m	100m	0m	
2.5 Lade Freq. 1.5 0.5 0.5 0.5		7.4		7.4		7.2		7.1		6.7		2.3	8 6 4 Length

600m

500m

400m

300m

200m

Report Created: Sat 6 April 2024 14:38 GMT+10

1100m

1000m

900m

800m

700m

1200m

[] Ranking at each section and finish

-:--- No data available at this section

NA No data available



0m

Page 14/15

100m

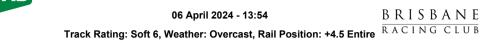


Horse/Jockey Name **Brave Maso Final Rank** 11 0:10.93 (1200m) **Fastest Section Time (Section)** Top Speed [km/h] (Section) 66.7 (1200m) Race State Finished

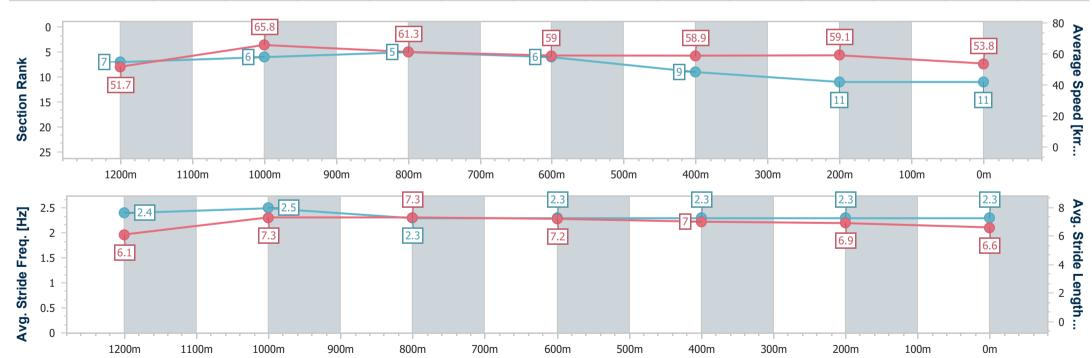


Eagle Farm QLD Professional

Race 5: DAVE IRVINE'S 50TH No Metro Wins Handicap - 1400m



Section	Overall	1200m	1000m	800m	600m	400m	200m
Section Times	1:26.58 [11] (0:13.95)	1:12.63 [7] (0:10.93)	1:01.70 [6] (0:11.67)	0:50.03 [5] (0:12.18)	0:37.85 [6] (0:12.27)	0:25.58 [9] (0:12.19)	0:13.39 [11] (0:13.39)
Average Speed [km/h]	51.7	65.8	61.3	59.0	58.9	59.1	53.8
Top Speed [km/h]	65.1	66.7	62.7	59.9	60.0	60.6	58.2
Avg. Dist. to Rail [m]	1.8	0.3	1.4	1.3	0.5	1.3	2.1
Avg. Stride Freq. [Hz]	2.4	2.5	2.3	2.3	2.3	2.3	2.3
Avg. Stride Length [m]	6.1	7.3	7.3	7.2	7.0	6.9	6.6



Report Created: Sat 6 April 2024 14:38 GMT+10

[] Ranking at each section and finish

No data available at this section -0----No data available

NA

Page 15/15



Race 6: XXXX 3YO QUALITY HANDICAP - 1200m

06 April 2024 - 14:29



Track Rating: Soft 6, Weather: Overcast, Rail Position: +4.5 Entire

Section Field		5				Overall 1:11.81 (0:13.51)	1000m 0:58.30 (0:11.04)	800m 0:47.26 (0:11.54)	600m 0:35.72 (0:11.61)	400m 0:24.11 (0:11.70)	200m 0:12.41 (0:12.41)		Last 600m 0:35.72	
Rank	TAB	B Horse/Jockey	Barrier	Top Speed [km/h]	Fastest Section							Margin		Distance Travelled [m]
1	7	EXOTIQUE MISS	7	67.4	0:11.06	1:11.81 [1]	0:57.95 [6]	0:46.89 [5]	0:35.41 [5]	0:23.88 [3]	0:12.41 [1]	1:11.81	0:35.41	
		Robbie Dolan		1000m	1000m	(0:13.86)	(0:11.06)	(0:11.48)	(0:11.53)	(0:11.47)	(0:12.41)			
2	12	VOLCANIC LOVE	12	65.9	0:11.21	1:12.23 [2]	0:58.27 [7]	0:47.06 [7]	0:35.66 [8]	0:24.11 [6]	0:12.67 [2]	2.52L	0:35.66	-6
		Anthony Allen		1000m	1000m	(0:13.96)	(0:11.21)	(0:11.40)	(0:11.55)	(0:11.44)	(0:12.67)			
3	2	IN EVIDENCE	2	66.1	0:11.16	1:12.56 [3]	0:58.33 [9]	0:47.17 [9]	0:35.72 [9]	0:24.13 [9]	0:12.60 [7]	4.42L	0:35.72	-2
		Martin Harley		1000m	1000m	(0:14.23)	(0:11.16)	(0:11.45)	(0:11.59)	(0:11.53)	(0:12.60)			
4	6	THE ASTRONOMER	6	66.6	0:11.16	1:12.79 [4]	0:59.14 [3]	0:47.98 [3]	0:36.45 [4]	0:24.84 [4]	0:12.95 [5]	5.79L	0:36.45	-3
		Kyle Wilson-Taylor		1000m	1000m	(0:13.65)	(0:11.16)	(0:11.53)	(0:11.61)	(0:11.89)	(0:12.95)			
5	11	NORTH OF ELI	11	66.6	0:11.17	1:12.93 [5]	0:58.90 [8]	0:47.73 [8]	0:36.37 [7]	0:24.74 [7]	0:13.04 [6]	6.61L	0:36.37	+1
		Jake Bayliss		1000m	1000m	(0:14.03)	(0:11.17)	(0:11.36)	(0:11.63)	(0:11.70)	(0:13.04)			
6	1	HEARTONI	1	67.5	0:11.08	1:13.20 [6]	0:59.61 [2]	0:48.53 [2]	0:36.99 [2]	0:25.38 [2]	0:13.46 [3]	8.22L	0:36.99	-2
		Cejay Graham		1000m	1000m	(0:13.59)	(0:11.08)	(0:11.54)	(0:11.61)	(0:11.92)	(0:13.46)			
7	8	MISHANI GANGSTER	8	67.2	0:11.16	1:13.38 [7]	0:59.59 [5]	0:48.43 [6]	0:36.85 [6]	0:25.15 [8]	0:13.33 [8]	9.26L	0:36.85	+1
		Samantha Collett		1000m	1000m	(0:13.79)	(0:11.16)	(0:11.58)	(0:11.70)	(0:11.82)	(0:13.33)			
8	4	MISHANI ROYALE	4	67.0	0:11.04	1:13.39 [8]	0:59.88 [1]	0:48.84 [1]	0:37.30 [1]	0:25.69 [1]	0:13.64 [4]	9.31L	0:37.30	-4
		Bailey Wheeler		1000m	1000m	(0:13.51)	(0:11.04)	(0:11.54)	(0:11.61)	(0:12.05)	(0:13.64)			
9	3	FLAG HALL	3	67.1	0:11.09	1:14.79 [9]	1:01.01 [4]	0:49.92 [4]	0:38.47 [3]	0:26.77 [5]	0:14.59 [9]	17.58L	0:38.47	-3
		Boris Thornton		1000m	1000m	(0:13.78)	(0:11.09)	(0:11.45)	(0:11.70)	(0:12.18)	(0:14.59)			

Scratched: Felix The Scat (#9), Zoukerette (#5), Connewarre (#10)

Report Created: Sat 6 April 2024 15:28 GMT+10

Ranking at each section and finishNo data available at this section

NA No data available

[]

SCN Saddle cloth number
DNF Did not finish

DNF Did not finishDNT Did not track

(Note: Timing is based on position data)





Horse/Jockey Name	Exotique Miss
Final Rank	1
Fastest Section Time (Section)	0:11.06 (1000m)
Top Speed [km/h] (Section)	67.4 (1000m)
Race State	Finished



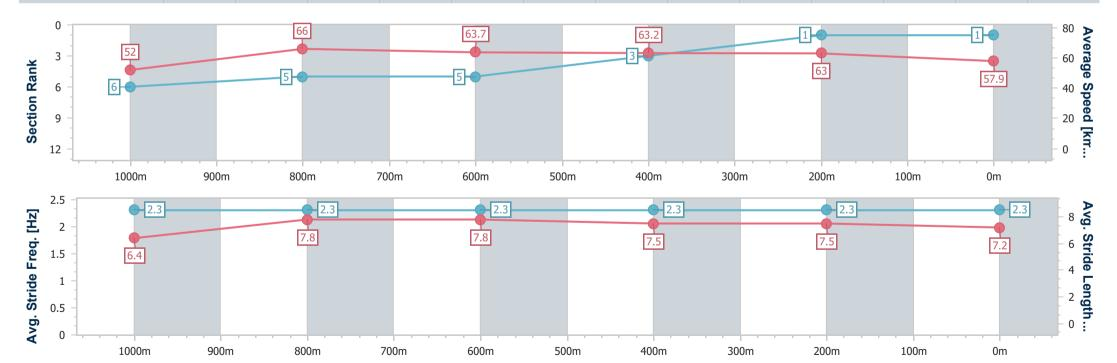
Race 6: XXXX 3YO QUALITY HANDICAP - 1200m



06 April 2024 - 14:29

Track Rating: Soft 6, Weather: Overcast, Rail Position: +4.5 Entire

Section	Overall	1000m	800m	600m	400m	200m			
Section Times	1:11.81 [1] (0:13.86)	0:57.95 [6] (0:11.06)	0:46.89 [5] (0:11.48)	0:35.41 [5] (0:11.53)	0:23.88 [3] (0:11.47)	0:12.41 [1] (0:12.41)			
Average Speed [km/h]	52.0	66.0	63.7	63.2	63.0	57.9			
Top Speed [km/h]	65.4	67.4	65.1	64.6	64.9	60.5			
Avg. Dist. to Rail [m]	5.4	2.7	2.9	2.9	4.6	2.5			
Avg. Stride Freq. [Hz]	2.3	2.3	2.3	2.3	2.3	2.3			
Avg. Stride Length [m]	6.4	7.8	7.8	7.5	7.5	7.2			



Report Created: Sat 6 April 2024 15:28 GMT+10

[] Ranking at each section and finish

-:--- No data available at this section

NA No data available



Page 2/10



Horse/Jockey Name	Volcanic Love
Final Rank	2
Fastest Section Time (Section)	0:11.21 (1000m)
Top Speed [km/h] (Section)	65.9 (1000m)
Raco Stato	Finished



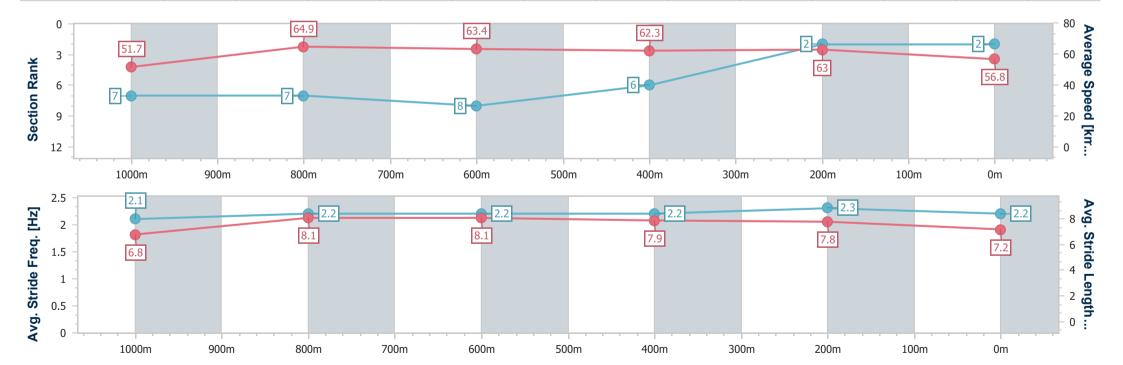
Race 6: XXXX 3YO QUALITY HANDICAP - 1200m



06 April 2024 - 14:29

Track Rating: Soft 6, Weather: Overcast, Rail Position: +4.5 Entire

Section	Overall	1000m	800m	600m	400m	200m
Section Times	1:12.23 [2] (0:13.96)	0:58.27 [7] (0:11.21)	0:47.06 [7] (0:11.40)	0:35.66 [8] (0:11.55)	0:24.11 [6] (0:11.44)	0:12.67 [2] (0:12.67)
Average Speed [km/h]	51.7	64.9	63.4	62.3	63.0	56.8
Top Speed [km/h]	65.3	65.9	64.9	64.0	64.8	59.7
Avg. Dist. to Rail [m]	3.0	1.7	0.9	0.5	4.4	4.7
Avg. Stride Freq. [Hz]	2.1	2.2	2.2	2.2	2.3	2.2
Avg. Stride Length [m]	6.8	8.1	8.1	7.9	7.8	7.2



Report Created: Sat 6 April 2024 15:28 GMT+10

[] Ranking at each section and finish

-:--- No data available at this section

NA No data available





Horse/Jockey Name	In Evidence
Final Rank	3
Fastest Section Time (Section)	0:11.16 (1000m)
Top Speed [km/h] (Section)	66.1 (1000m)
Race State	Finished



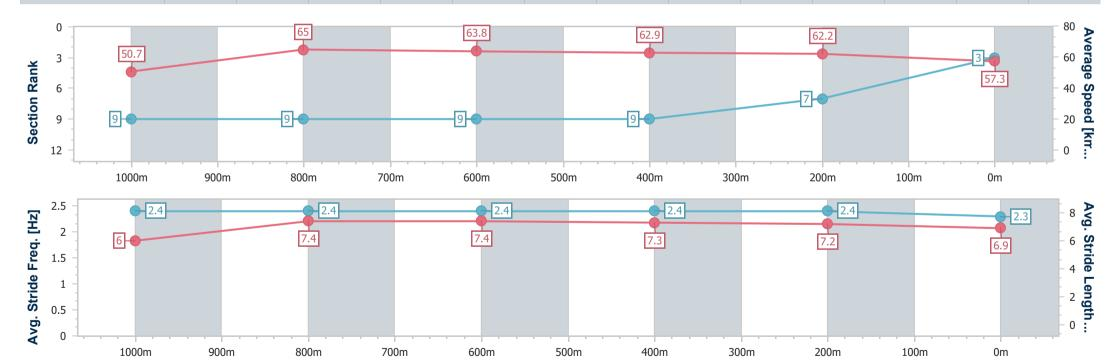
Race 6: XXXX 3YO QUALITY HANDICAP - 1200m



06 April 2024 - 14:29

Track Rating: Soft 6, Weather: Overcast, Rail Position: +4.5 Entire

Section	Overall	1000m	800m	600m	400m	200m
Section Times	1:12.56 [3] (0:14.23)	0:58.33 [9] (0:11.16)	0:47.17 [9] (0:11.45)	0:35.72 [9] (0:11.59)	0:24.13 [9] (0:11.53)	0:12.60 [7] (0:12.60)
Average Speed [km/h]	50.7	65.0	63.8	62.9	62.2	57.3
Top Speed [km/h]	64.1	66.1	65.3	64.6	63.7	60.2
Avg. Dist. to Rail [m]	4.6	1.8	3.7	1.6	4.6	4.5
Avg. Stride Freq. [Hz]	2.4	2.4	2.4	2.4	2.4	2.3
Avg. Stride Length [m]	6.0	7.4	7.4	7.3	7.2	6.9



Report Created: Sat 6 April 2024 15:28 GMT+10

[] Ranking at each section and finish

-:--- No data available at this section

NA No data available



Page 4/10



Horse/Jockey Name	The Astronomer
Final Rank	4
Fastest Section Time (Section)	0:11.16 (1000m)
Top Speed [km/h] (Section)	66.6 (1000m)
Race State	Finished

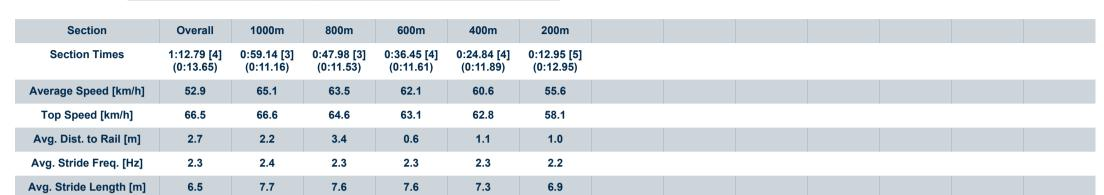


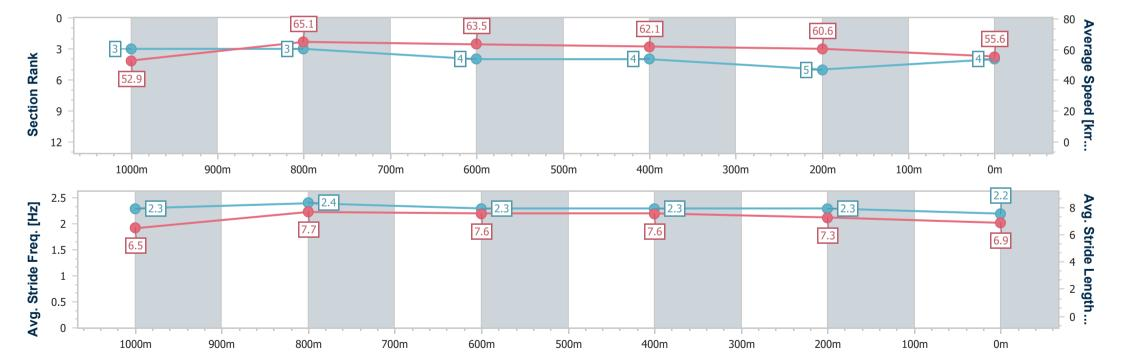
Race 6: XXXX 3YO QUALITY HANDICAP - 1200m



06 April 2024 - 14:29

Track Rating: Soft 6, Weather: Overcast, Rail Position: +4.5 Entire





Report Created: Sat 6 April 2024 15:28 GMT+10

[] Ranking at each section and finish

-:--.- No data available at this section

NA No data available





Horse/Jockey Name	North Of Eli
Final Rank	5
Fastest Section Time (Section)	0:11.17 (1000m)
Top Speed [km/h] (Section)	66.6 (1000m)
Race State	Finished



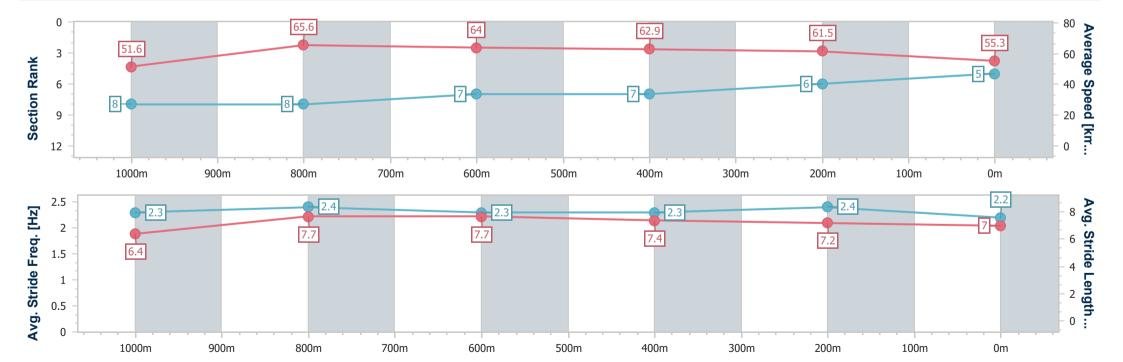
Race 6: XXXX 3YO QUALITY HANDICAP - 1200m



06 April 2024 - 14:29

Track Rating: Soft 6, Weather: Overcast, Rail Position: +4.5 Entire

Section	Overall	1000m	800m	600m	400m	200m			
Section Times	1:12.93 [5] (0:14.03)	0:58.90 [8] (0:11.17)	0:47.73 [8] (0:11.36)	0:36.37 [7] (0:11.63)	0:24.74 [7] (0:11.70)	0:13.04 [6] (0:13.04)			
Average Speed [km/h]	51.6	65.6	64.0	62.9	61.5	55.3			
Top Speed [km/h]	64.4	66.6	66.4	64.5	64.2	58.0			
Avg. Dist. to Rail [m]	7.2	3.3	3.0	3.2	6.9	6.6			
Avg. Stride Freq. [Hz]	2.3	2.4	2.3	2.3	2.4	2.2			
Avg. Stride Length [m]	6.4	7.7	7.7	7.4	7.2	7.0			



Report Created: Sat 6 April 2024 15:28 GMT+10

[] Ranking at each section and finish

-:--- No data available at this section

NA No data available



Page 6/10



Horse/Jockey Name	Heartoni
Final Rank	6
Fastest Section Time (Section)	0:11.08 (1000m)
Top Speed [km/h] (Section)	67.5 (1000m)
Pace State	Finished



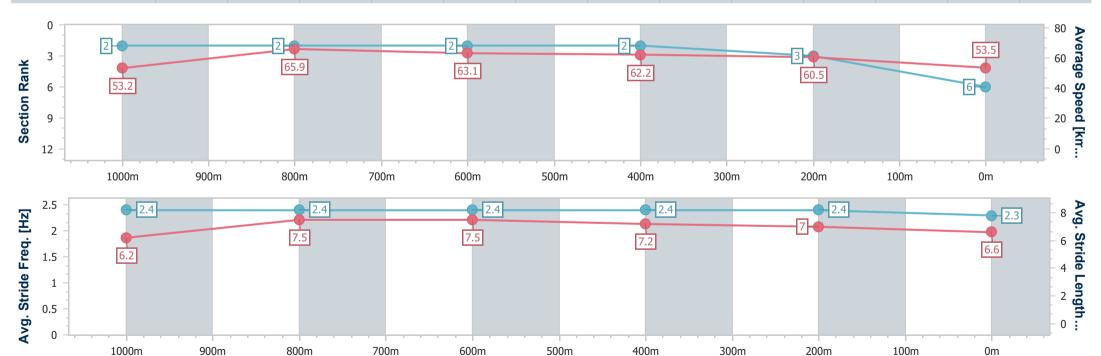
Race 6: XXXX 3YO QUALITY HANDICAP - 1200m



06 April 2024 - 14:29

Track Rating: Soft 6, Weather: Overcast, Rail Position: +4.5 Entire

Section	Overall	1000m	800m	600m	400m	200m
Section Times	1:13.20 [6] (0:13.59)	0:59.61 [2] (0:11.08)	0:48.53 [2] (0:11.54)	0:36.99 [2] (0:11.61)	0:25.38 [2] (0:11.92)	0:13.46 [3] (0:13.46)
Average Speed [km/h]	53.2	65.9	63.1	62.2	60.5	53.5
Top Speed [km/h]	67.1	67.5	64.9	63.6	62.8	56.4
Avg. Dist. to Rail [m]	4.2	2.8	2.4	1.3	3.7	5.1
Avg. Stride Freq. [Hz]	2.4	2.4	2.4	2.4	2.4	2.3
Avg. Stride Length [m]	6.2	7.5	7.5	7.2	7.0	6.6



Report Created: Sat 6 April 2024 15:28 GMT+10

[] Ranking at each section and finish

-:--- No data available at this section

NA No data available





Horse/Jockey Name	Mishani Gangster
Final Rank	7
Fastest Section Time (Section)	0:11.16 (1000m)
Top Speed [km/h] (Section)	67.2 (1000m)
Race State	Finished

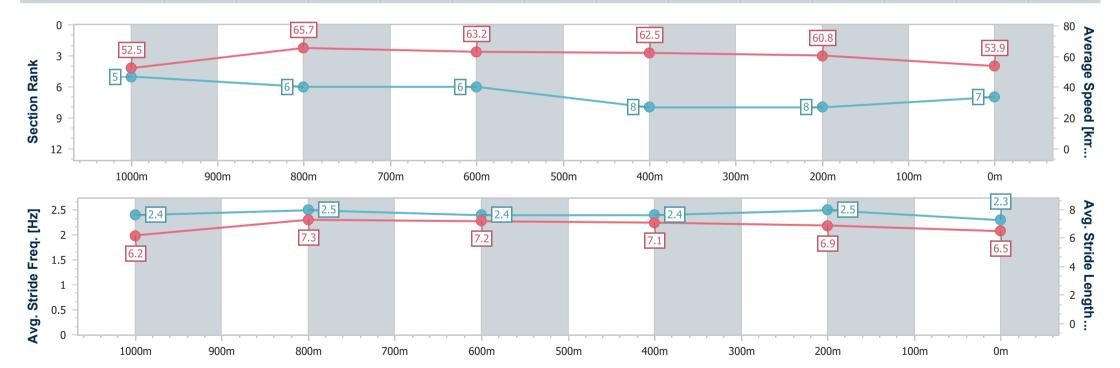


Race 6: XXXX 3YO QUALITY HANDICAP - 1200m





Section	Overall	1000m	800m	600m	400m	200m				
Section Times	1:13.38 [7] (0:13.79)	0:59.59 [5] (0:11.16)	0:48.43 [6] (0:11.58)	0:36.85 [6] (0:11.70)	0:25.15 [8] (0:11.82)	0:13.33 [8] (0:13.33)				
Average Speed [km/h]	52.5	65.7	63.2	62.5	60.8	53.9				
Top Speed [km/h]	65.7	67.2	65.3	64.4	63.3	58.0				
Avg. Dist. to Rail [m]	6.7	4.3	3.4	2.7	6.6	6.8				
Avg. Stride Freq. [Hz]	2.4	2.5	2.4	2.4	2.5	2.3				
Avg. Stride Length [m]	6.2	7.3	7.2	7.1	6.9	6.5				



Report Created: Sat 6 April 2024 15:28 GMT+10

Ranking at each section and finish []

No data available at this section -:----

No data available NA



Page 8/10



Horse/Jockey Name	Mishani Royale
Final Rank	8
Fastest Section Time (Section)	0:11.04 (1000m)
Top Speed [km/h] (Section)	67.0 (1000m)
Race State	Finished



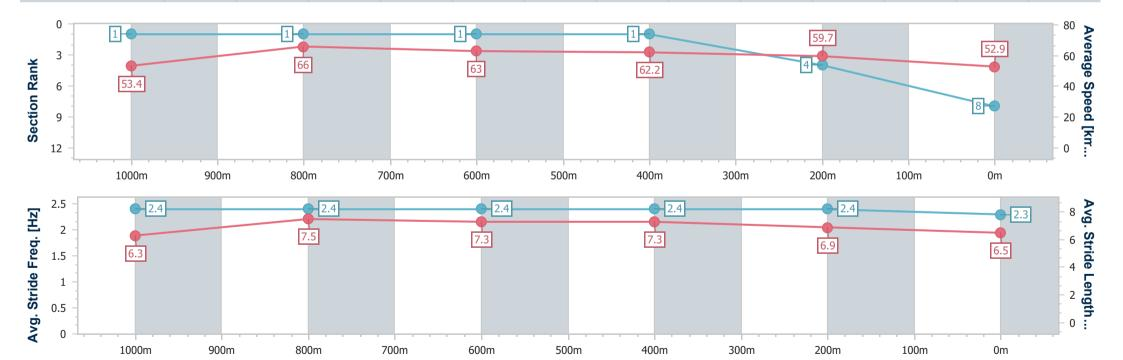
Race 6: XXXX 3YO QUALITY HANDICAP - 1200m



06 April 2024 - 14:29

Track Rating: Soft 6, Weather: Overcast, Rail Position: +4.5 Entire

Section	Overall	1000m	800m	600m	400m	200m
Section Times	1:13.39 [8] (0:13.51)	0:59.88 [1] (0:11.04)	0:48.84 [1] (0:11.54)	0:37.30 [1] (0:11.61)	0:25.69 [1] (0:12.05)	0:13.64 [4] (0:13.64)
Average Speed [km/h]	53.4	66.0	63.0	62.2	59.7	52.9
Top Speed [km/h]	64.9	67.0	65.5	63.3	62.5	56.9
Avg. Dist. to Rail [m]	1.4	2.4	1.9	1.2	2.3	1.7
Avg. Stride Freq. [Hz]	2.4	2.4	2.4	2.4	2.4	2.3
Avg. Stride Length [m]	6.3	7.5	7.3	7.3	6.9	6.5



Report Created: Sat 6 April 2024 15:28 GMT+10

[] Ranking at each section and finish

-:--- No data available at this section

NA No data available





Horse/Jockey Name	Flag Hall
Final Rank	9
Fastest Section Time (Section)	0:11.09 (1000m)
Top Speed [km/h] (Section)	67.1 (1000m)
Race State	Finished

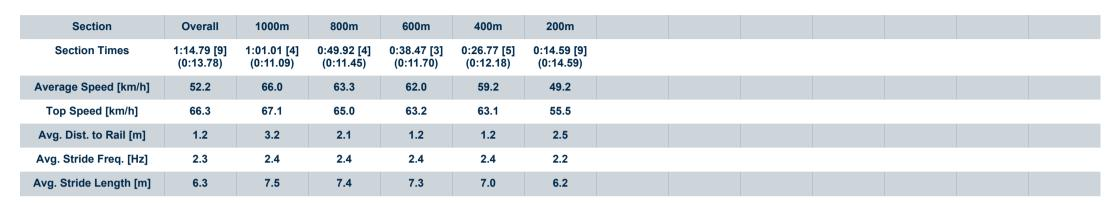


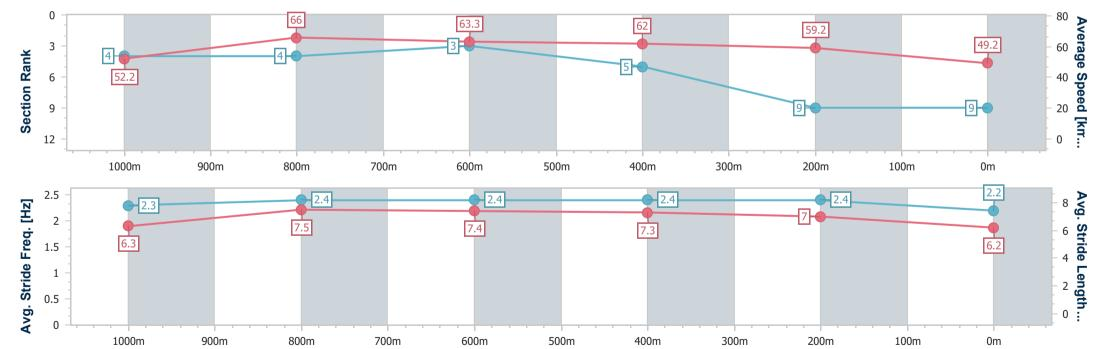
Race 6: XXXX 3YO QUALITY HANDICAP - 1200m



06 April 2024 - 14:29

Track Rating: Soft 6, Weather: Overcast, Rail Position: +4.5 Entire





Report Created: Sat 6 April 2024 15:28 GMT+10

[] Ranking at each section and finish

-:--.- No data available at this section

NA No data available



Page 10/10



Race 7: DRINKWISE BENCHMARK 68 Handicap - 1400m

06 April 2024 - 15:08



Track Rating: Soft 6, Weather: Overcast, Rail Position: +4.5 Entire

Section Field		s				Overall 1:25.95 (0:13.87)	1200m 1:12.08 (0:11.87)	1000m 1:00.21 (0:12.08)	800m 0:48.13 (0:12.03)	600m 0:36.10 (0:11.82)	400m 0:24.28 (0:11.67)	Last 600m 0:36.10	
Rank	TAE	B Horse/Jockey	Barrier	Top Speed [km/h]	Fastest Section								Distance Travelled [m]
1	19	MAJESTIC BOOM	19	63.2	0:11.57	1:25.95 [1]	1:11.81 [2]	0:59.97 [2]	0:47.70 [2]	0:35.79 [2]	0:24.22 [2]	0:35.79	
		Robbie Dolan		400m	600m	(0:14.14)	(0:11.84)	(0:12.27)	(0:11.91)	(0:11.57)	(0:11.61)		
2	14	OCEAN ZAR	14	65.2	0:11.30	1:26.10 [2]	1:10.99 [13]	0:58.87 [13]	0:46.55 [13]	0:35.05 [13]	0:23.47 [12]	0:35.05	+6
		Cejay Graham		400m	400m	(0:15.11)	(0:12.12)	(0:12.32)	(0:11.50)	(0:11.58)	(0:11.30)		
3	5	STARRY EYES	5	63.1	0:11.65	1:26.22 [3]	1:11.77 [4]	0:59.92 [3]	0:47.83 [3]	0:35.93 [5]	0:24.14 [5]	0:35.93	+2
		Martin Harley		400m	400m	(0:14.45)	(0:11.85)	(0:12.09)	(0:11.90)	(0:11.79)	(0:11.65)		
4	16	SELLING SUNSET	16	62.8	0:11.64	1:26.34 [4]	1:11.56 [7]	0:59.66 [7]	0:47.74 [6]	0:35.93 [6]	0:24.15 [7]	0:35.93	+1
		Casey Waddell		600m	400m	(0:14.78)	(0:11.90)	(0:11.92)	(0:11.81)	(0:11.78)	(0:11.64)		
5	10	REGAL EDITION	10	65.7	0:11.42	1:26.47 [5]	1:11.67 [9]	0:59.78 [8]	0:47.61 [8]	0:35.80 [9]	0:24.18 [9]	0:35.80	+11
		Angela Jones		400m	400m	(0:14.80)	(0:11.89)	(0:12.17)	(0:11.81)	(0:11.62)	(0:11.42)		
6	1	DARK HARMONY	1	64.4	0:11.82	1:26.50 [6]	1:12.63 [1]	1:00.76 [1]	0:48.68 [1]	0:36.65 [1]	0:24.83 [1]	0:36.65	-2
		Tahlia Fenlon		Overall	600m	(0:13.87)	(0:11.87)	(0:12.08)	(0:12.03)	(0:11.82)	(0:11.93)		
7	2	PENTITO	2	63.1	0:11.69	1:26.52 [7]	1:11.84 [6]	1:00.14 [5]	0:47.99 [5]	0:36.30 [3]	0:24.54 [3]	0:36.30	+7
		Yvette Lewis		1200m	800m	(0:14.68)	(0:11.70)	(0:12.15)	(0:11.69)	(0:11.76)	(0:11.79)		
8	9	START STRUTTING	9	64.9	0:11.42	1:26.61 [8]	1:11.60 [12]	0:59.64 [12]	0:47.58 [10]	0:35.94 [8]	0:24.52 [6]	0:35.94	-1
		Melea Castle		600m	600m	(0:15.01)	(0:11.96)	(0:12.06)	(0:11.64)	(0:11.42)	(0:11.60)		
9	8	LATELY	8	63.7	0:11.68	1:26.85 [9]	1:12.06 [8]	1:00.09 [9]	0:47.86 [9]	0:36.12 [10]	0:24.40 [10]	0:36.12	+3
		Marnu Potgieter		400m	400m	(0:14.79)	(0:11.97)	(0:12.23)	(0:11.74)	(0:11.72)	(0:11.68)		
10	7	JUPITUS	7	64.0	0:11.62	1:26.92 [10]	1:11.94 [11]	1:00.06 [10]	0:47.70 [12]	0:35.92 [12]	0:24.30 [11]	0:35.92	+5
		James Orman		600m	600m	(0:14.98)	(0:11.88)	(0:12.36)	(0:11.78)	(0:11.62)	(0:11.66)		

Scratched: Smytzer (#3), Vintage Choice (#4), Kinetic (#17), Caderas (#21), Greek Star (#24), Damiani (#15), Brave Maso (#12), Hoot 'N' Holler (#13), Denied (#18), Private Banker (#20), Charlie's Case (#23)

Report Created: Sat 6 April 2024 15:41 GMT+10 (Note: Timing is based on position data)

[] Ranking at each section and finish .:-..- No data available at this section

No data available

NA

SCN Saddle cloth number
DNF Did not finish
DNT Did not track





Race 7: DRINKWISE BENCHMARK 68 Handicap - 1400m

06 April 2024 - 15:08



Track Rating: Soft 6, Weather: Overcast, Rail Position: +4.5 Entire

Sectio Field 1		s				Overall 1:25.95 (0:13.87)	1200m 1:12.08 (0:11.87)	1000m 1:00.21 (0:12.08)	800m 0:48.13 (0:12.03)	600m 0:36.10 (0:11.82)	400m 0:24.28 (0:11.67)	Last 600m 0:36.10	
Rank	TAB	Horse/Jockey	Barrier	Top Speed [km/h]	Fastest Section								Distance Travelled [m]
11	22	FELIX THE SCAT	22	64.0	0:11.76	1:27.23 [11]	1:12.69 [5]	1:00.76 [6]	0:48.57 [7]	0:36.81 [7]	0:25.04 [8]	0:36.81	+5
		Ryan Maloney		600m	800m	(0:14.54)	(0:11.93)	(0:12.19)	(0:11.76)	(0:11.77)	(0:11.79)		
12	11	MENARI MAGIC	11	64.4	0:11.76	1:27.99 [12]	1:13.04 [10]	1:01.08 [11]	0:48.84 [11]	0:37.06 [11]	0:25.24 [13]	0:37.06	+13
		Jim Byrne		800m	400m	(0:14.95)	(0:11.96)	(0:12.24)	(0:11.78)	(0:11.82)	(0:11.76)		
13	6	I AM LETHAL	6	64.1	0:11.80	1:28.25 [13]	1:13.83 [3]	1:01.90 [4]	0:49.81 [4]	0:38.00 [4]	0:26.20 [4]	0:38.00	+6
		Kyle Wilson-Taylor		600m	600m	(0:14.42)	(0:11.93)	(0:12.09)	(0:11.81)	(0:11.80)	(0:11.82)		

Scratched: Smytzer (#3), Vintage Choice (#4), Kinetic (#17), Caderas (#21), Greek Star (#24), Damiani (#15), Brave Maso (#12), Hoot 'N' Holler (#13), Denied (#18), Private Banker (#20), Charlie's Case (#23)

Report Created: Sat 6 April 2024 15:41 GMT+10

[] Ranking at each section and finish .:-..- No data available at this section

NA

No data available at this se No data available SCN Saddle cloth number
DNF Did not finish
DNT Did not track

(Note: Timing is based on position data)





Race 7: DRINKWISE BENCHMARK 68 Handicap - 1400m





Track Rating: Soft 6, Weather: Overcast, Rail Position: +4.5 Entire

Section	200m	Last 600m
Field Times	0:12.61	0:36.10
	(0:12.61)	

						(0112101)				
Rank	TAB	Horse/Jockey	Barrier	Top Speed [km/h]	Fastest Section		Margin			Distance Travelled [m]
1	19	MAJESTIC BOOM	19	63.2	0:11.57	0:12.61 [1]	1:25.95		0:35.79	
		Robbie Dolan		400m	600m	(0:12.61)				
2	14	OCEAN ZAR	14	65.2	0:11.30	0:12.17 [9]	0.9L		0:35.05	+6
		Cejay Graham		400m	400m	(0:12.17)				
3	5	STARRY EYES	5	63.1	0:11.65	0:12.49 [5]	1.62L		0:35.93	+2
		Martin Harley		400m	400m	(0:12.49)				
4	16	SELLING SUNSET	16	62.8	0:11.64	0:12.51 [7]	2.32L		0:35.93	+1
		Casey Waddell		600m	400m	(0:12.51)				
5	10	REGAL EDITION	10	65.7	0:11.42	0:12.76 [4]	3.09L		0:35.80	+11
		Angela Jones		400m	400m	(0:12.76)				
6	1	DARK HARMONY	1	64.4	0:11.82	0:12.90 [2]	3.23L		0:36.65	-2
		Tahlia Fenlon		Overall	600m	(0:12.90)				
7	2	PENTITO	2	63.1	0:11.69	0:12.75 [6]	3.34L		0:36.30	+7
		Yvette Lewis		1200m	800m	(0:12.75)				
8	9	START STRUTTING	9	64.9	0:11.42	0:12.92 [3]	3.89L		0:35.94	-1
		Melea Castle		600m	600m	(0:12.92)				
9	8	LATELY	8	63.7	0:11.68	0:12.72 [11]	5.3L		0:36.12	+3
		Marnu Potgieter		400m	400m	(0:12.72)				
10	7	JUPITUS	7	64.0	0:11.62	0:12.64 [12]	5.74L		0:35.92	+5
		James Orman		600m	600m	(0:12.64)				

Scratched: Smytzer (#3), Vintage Choice (#4), Kinetic (#17), Caderas (#21), Greek Star (#24), Damiani (#15), Brave Maso (#12), Hoot 'N' Holler (#13), Denied (#18), Private Banker (#20), Charlie's Case (#23)

Report Created: Sat 6 April 2024 15:41 GMT+10

(Note: Timing is based on position data)

[] NA Ranking at each section and finish No data available at this section

No data available

SCN Saddle cloth number DNF Did not finish DNT Did not track





Race 7: DRINKWISE BENCHMARK 68 Handicap - 1400m





Track Rating: Soft 6, Weather: Overcast, Rail Position: +4.5 Entire

Section 200m Last 600m **Field Times** 0:12.61 0:36.10 (0.12.61)

						(0.12.01)			
Rank	TAB	Horse/Jockey	Barrier	Top Speed [km/h]	Fastest Section		Margin		Distance Travelled [m]
11	22	FELIX THE SCAT	22	64.0	0:11.76	0:13.25 [10]	7.52L	0:36.81	+5
		Ryan Maloney		600m	800m	(0:13.25)			
12	11	MENARI MAGIC	11	64.4	0:11.76	0:13.48 [13]	11.99L	0:37.06	+13
		Jim Byrne		800m	400m	(0:13.48)			
13	6	I AM LETHAL	6	64.1	0:11.80	0:14.38 [8]	13.55L	0:38.00	+6
		Kyle Wilson-Taylor		600m	600m	(0:14.38)			

Scratched: Smytzer (#3), Vintage Choice (#4), Kinetic (#17), Caderas (#21), Greek Star (#24), Damiani (#15), Brave Maso (#12), Hoot 'N' Holler (#13), Denied (#18), Private Banker (#20), Charlie's Case (#23)

Report Created: Sat 6 April 2024 15:41 GMT+10

[]

NA

Ranking at each section and finish No data available at this section

No data available

SCN Saddle cloth number DNF Did not finish DNT Did not track

(Note: Timing is based on position data)





Horse/Jockey Name Majestic Boom Final Rank 1 Fastest Section Time (Section) 0:11.57 (600m) Top Speed [km/h] (Section) 63.2 (400m) Race State Finished



Eagle Farm QLD Professional

Race 7: DRINKWISE BENCHMARK 68 Handicap - 1400m

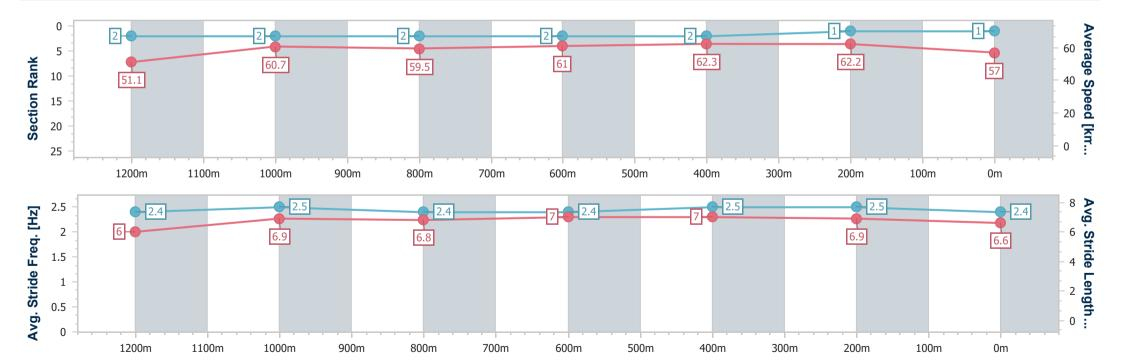


RACING CLUB

06 April 2024 - 15:08

Track Rating: Soft 6, Weather: Overcast, Rail Position: +4.5 Entire

Section	Overall	1200m	1000m	800m	600m	400m	200m		
Section Times	1:25.95 [1] (0:14.14)	1:11.81 [2] (0:11.84)	0:59.97 [2] (0:12.27)	0:47.70 [2] (0:11.91)	0:35.79 [2] (0:11.57)	0:24.22 [2] (0:11.61)	0:12.61 [1] (0:12.61)		
Average Speed [km/h]	51.1	60.7	59.5	61.0	62.3	62.2	57.0		
Top Speed [km/h]	61.3	62.1	61.1	61.9	63.2	63.2	60.0		
Avg. Dist. to Rail [m]	5.3	2.8	2.3	2.5	0.9	2.6	3.6		
Avg. Stride Freq. [Hz]	2.4	2.5	2.4	2.4	2.5	2.5	2.4		
Avg. Stride Length [m]	6.0	6.9	6.8	7.0	7.0	6.9	6.6		



Report Created: Sat 6 April 2024 15:41 GMT+10

[] Ranking at each section and finish

-:--- No data available at this section

NA No data available



Page 5/17



Horse/Jockey Name Ocean Zar Final Rank 2 Fastest Section Time (Section) Top Speed [km/h] (Section) Race State Finished



Eagle Farm QLD Professional

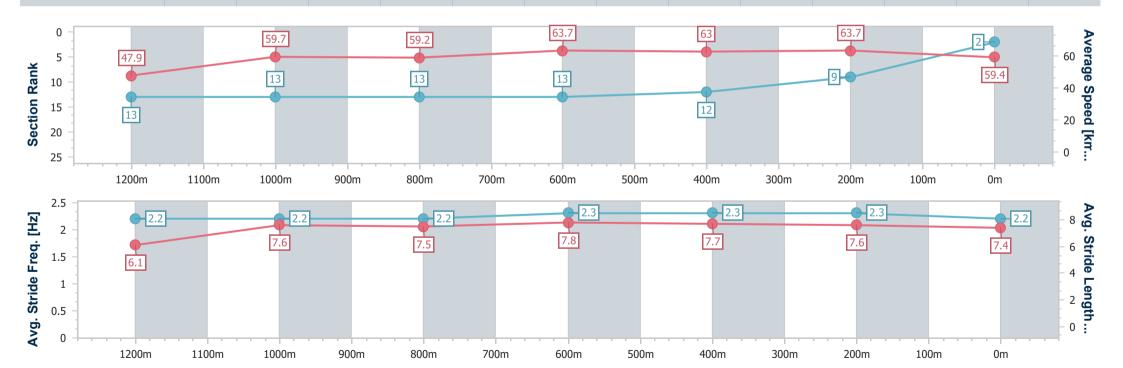
Race 7: DRINKWISE BENCHMARK 68 Handicap - 1400m



06 April 2024 - 15:08

Track Rating: Soft 6, Weather: Overcast, Rail Position: +4.5 Entire

Section	Overall	1200m	1000m	800m	600m	400m	200m		
Section Times	1:26.10 [2] (0:15.11)	1:10.99 [13] (0:12.12)	0:58.87 [13] (0:12.32)	0:46.55 [13] (0:11.50)	0:35.05 [13] (0:11.58)	0:23.47 [12] (0:11.30)	0:12.17 [9] (0:12.17)		
Average Speed [km/h]	47.9	59.7	59.2	63.7	63.0	63.7	59.4		
Top Speed [km/h]	57.7	60.4	62.5	64.8	65.1	65.2	61.1		
Avg. Dist. to Rail [m]	10.2	3.6	3.1	3.2	3.2	4.2	0.8		
Avg. Stride Freq. [Hz]	2.2	2.2	2.2	2.3	2.3	2.3	2.2		
Avg. Stride Length [m]	6.1	7.6	7.5	7.8	7.7	7.6	7.4		



Report Created: Sat 6 April 2024 15:41 GMT+10

[] Ranking at each section and finish

-:--- No data available at this section

NA No data available



Page 6/17



Horse/Jockey Name	Starry Eyes
Final Rank	3
Fastest Section Time (Section)	0:11.65 (400m)
Top Speed [km/h] (Section)	63.1 (400m)
Race State	Finished



Race 7: DRINKWISE BENCHMARK 68 Handicap - 1400m

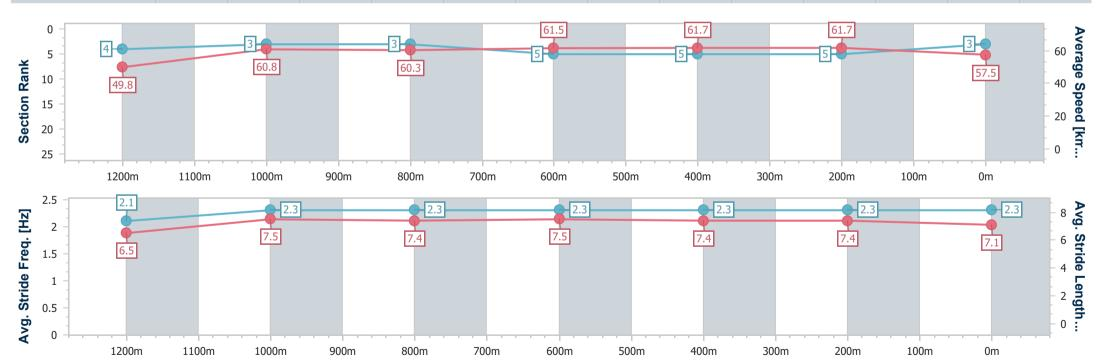


06 April 2024 - 15:08

Track Rating: Soft 6, Weather: Overcast, Rail Position: +4.5 Entire

	В	F	(I	S	В	Α	N	1	E	
tiro	R	Α	С	I	N	G	С	L	U	В	

Section	Overall	1200m	1000m	800m	600m	400m	200m	
Section Times	1:26.22 [3] (0:14.45)	1:11.77 [4] (0:11.85)	0:59.92 [3] (0:12.09)	0:47.83 [3] (0:11.90)	0:35.93 [5] (0:11.79)	0:24.14 [5] (0:11.65)	0:12.49 [5] (0:12.49)	
Average Speed [km/h]	49.8	60.8	60.3	61.5	61.7	61.7	57.5	
Top Speed [km/h]	61.2	61.5	61.6	62.4	62.6	63.1	60.2	
Avg. Dist. to Rail [m]	2.4	1.9	2.5	2.9	2.2	5.9	8.1	
Avg. Stride Freq. [Hz]	2.1	2.3	2.3	2.3	2.3	2.3	2.3	
Avg. Stride Length [m]	6.5	7.5	7.4	7.5	7.4	7.4	7.1	



Report Created: Sat 6 April 2024 15:41 GMT+10

[] Ranking at each section and finish

-:--- No data available at this section

NA No data available



Page 7/17



Horse/Jockey Name	Selling Sunset
Final Rank	4
Fastest Section Time (Section)	0:11.64 (400m)
Top Speed [km/h] (Section)	62.8 (600m)
Race State	Finished



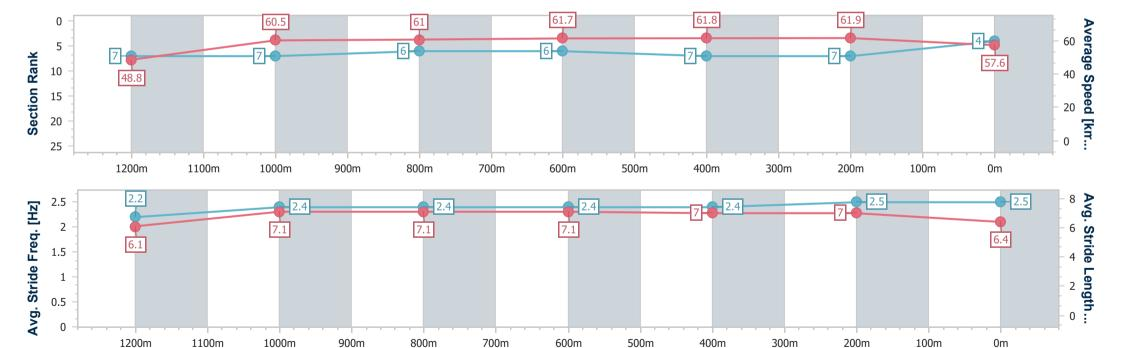
Race 7: DRINKWISE BENCHMARK 68 Handicap - 1400m



06 April 2024 - 15:08

Track Rating: Soft 6, Weather: Overcast, Rail Position: +4.5 Entire

Section	Overall	1200m	1000m	800m	600m	400m	200m		
Section Times	1:26.34 [4] (0:14.78)	1:11.56 [7] (0:11.90)	0:59.66 [7] (0:11.92)	0:47.74 [6] (0:11.81)	0:35.93 [6] (0:11.78)	0:24.15 [7] (0:11.64)	0:12.51 [7] (0:12.51)		
Average Speed [km/h]	48.8	60.5	61.0	61.7	61.8	61.9	57.6		
Top Speed [km/h]	61.0	61.7	62.2	62.0	62.8	62.6	60.1		
Avg. Dist. to Rail [m]	3.6	2.3	1.7	2.2	3.0	3.3	0.9		
Avg. Stride Freq. [Hz]	2.2	2.4	2.4	2.4	2.4	2.5	2.5		
Avg. Stride Length [m]	6.1	7.1	7.1	7.1	7.0	7.0	6.4		



Report Created: Sat 6 April 2024 15:41 GMT+10

[] Ranking at each section and finish

-:--- No data available at this section

NA No data available



Page 8/17



Horse/Jockey Name	Regal Edition
Final Rank	5
Fastest Section Time (Section)	0:11.42 (400m)
Top Speed [km/h] (Section)	65.7 (400m)
Race State	Finished



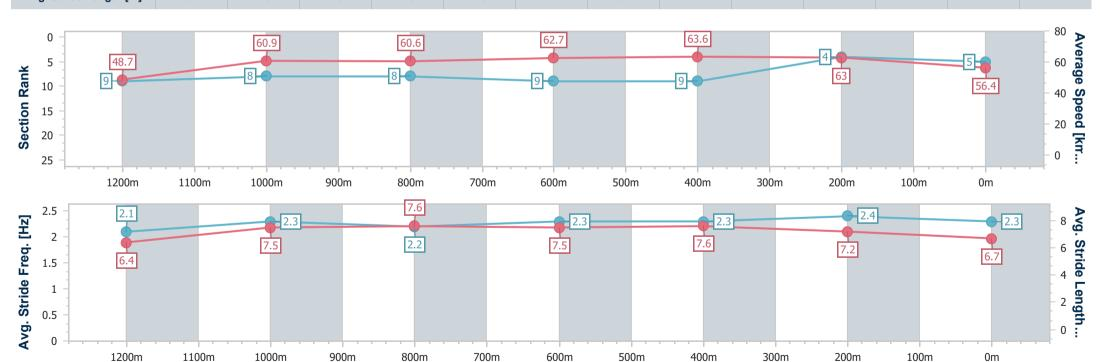
Race 7: DRINKWISE BENCHMARK 68 Handicap - 1400m



06 April 2024 - 15:08

Track Rating: Soft 6, Weather: Overcast, Rail Position: +4.5 Entire

Section	Overall	1200m	1000m	800m	600m	400m	200m
Section Times	1:26.47 [5] (0:14.80)	1:11.67 [9] (0:11.89)	0:59.78 [8] (0:12.17)	0:47.61 [8] (0:11.81)	0:35.80 [9] (0:11.62)	0:24.18 [9] (0:11.42)	0:12.76 [4] (0:12.76)
Average Speed [km/h]	48.7	60.9	60.6	62.7	63.6	63.0	56.4
Top Speed [km/h]	60.5	62.2	62.6	63.7	65.7	65.7	61.1
Avg. Dist. to Rail [m]	5.7	4.4	4.8	6.6	4.9	8.5	9.0
Avg. Stride Freq. [Hz]	2.1	2.3	2.2	2.3	2.3	2.4	2.3
Avg. Stride Length [m]	6.4	7.5	7.6	7.5	7.6	7.2	6.7



Report Created: Sat 6 April 2024 15:41 GMT+10

[] Ranking at each section and finish

-:--.- No data available at this section

NA No data available



Page 9/17



Horse/Jockey Name	Dark Harmony
Final Rank	6
Fastest Section Time (Section)	0:11.82 (600m)
Top Speed [km/h] (Section)	64.4 (Overall)
Race State	Finished



Race 7: DRINKWISE BENCHMARK 68 Handicap - 1400m

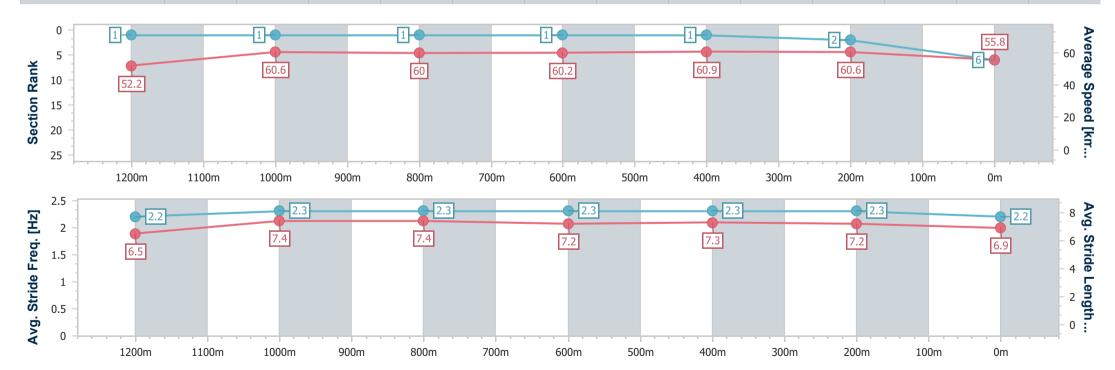


06 April 2024 - 15:08

Track Rating: Soft 6, Weather: Overcast, Rail Position: +4.5 Entire

В	R	I	S	В	A	١	1	E	
 R	A C	I	Ν	G	С	L	IJ	В	

Section	Overall	1200m	1000m	800m	600m	400m	200m
Section Times	1:26.50 [6] (0:13.87)	1:12.63 [1] (0:11.87)	1:00.76 [1] (0:12.08)	0:48.68 [1] (0:12.03)	0:36.65 [1] (0:11.82)	0:24.83 [1] (0:11.93)	0:12.90 [2] (0:12.90)
Average Speed [km/h]	52.2	60.6	60.0	60.2	60.9	60.6	55.8
Top Speed [km/h]	64.4	63.8	61.2	60.6	62.2	62.8	58.1
Avg. Dist. to Rail [m]	7.5	1.6	1.0	1.5	0.8	3.2	3.2
Avg. Stride Freq. [Hz]	2.2	2.3	2.3	2.3	2.3	2.3	2.2
Avg. Stride Length [m]	6.5	7.4	7.4	7.2	7.3	7.2	6.9



Report Created: Sat 6 April 2024 15:41 GMT+10

[] Ranking at each section and finish

No data available at this section -0----

No data available NA



Page 10/17



Horse/Jockey Name Pentito 7 **Final Rank Fastest Section Time (Section)** 0:11.69 (800m) Top Speed [km/h] (Section) 63.1 (1200m) Race State Finished



Eagle Farm QLD Professional

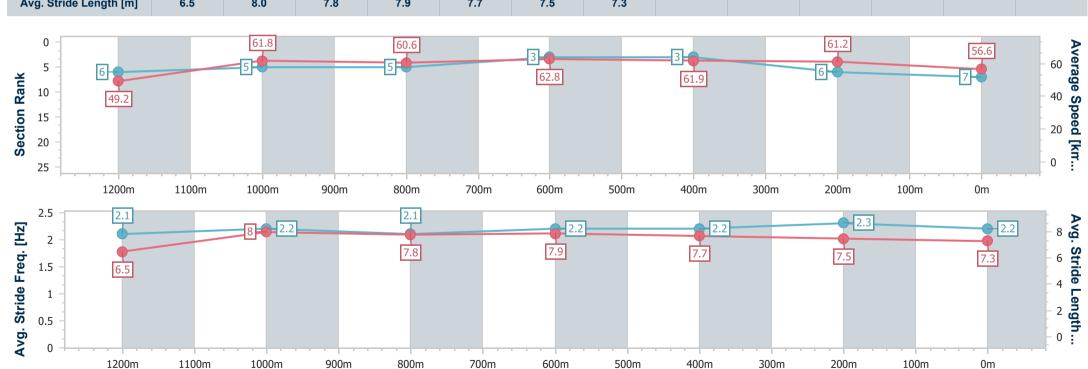
Race 7: DRINKWISE BENCHMARK 68 Handicap - 1400m



Track Rating

06 April 2024 - 15:08	BRISBANE
g: Soft 6, Weather: Overcast, Rail Position: +4.5 Entire	RACING CLUB

Section	Overall	1200m	1000m	800m	600m	400m	200m
Section Times	1:26.52 [7] (0:14.68)	1:11.84 [6] (0:11.70)	1:00.14 [5] (0:12.15)	0:47.99 [5] (0:11.69)	0:36.30 [3] (0:11.76)	0:24.54 [3] (0:11.79)	0:12.75 [6] (0:12.75)
Average Speed [km/h]	49.2	61.8	60.6	62.8	61.9	61.2	56.6
Top Speed [km/h]	60.4	63.1	63.1	63.1	63.0	62.2	59.4
Avg. Dist. to Rail [m]	8.0	4.8	4.2	4.1	2.7	8.1	10.5
Avg. Stride Freq. [Hz]	2.1	2.2	2.1	2.2	2.2	2.3	2.2
Avg. Stride Length [m]	6.5	8.0	7.8	7.9	7.7	7.5	7.3



Report Created: Sat 6 April 2024 15:41 GMT+10

[] Ranking at each section and finish

No data available at this section -0----

No data available NA



Page 11/17



Horse/Jockey Name Final Rank Fastest Section Time (Section) Top Speed [km/h] (Section) Race State Start Strutting 8 0:11.42 (600m) 64.9 (600m) Finished



Eagle Farm QLD Professional

Race 7: DRINKWISE BENCHMARK 68 Handicap - 1400m

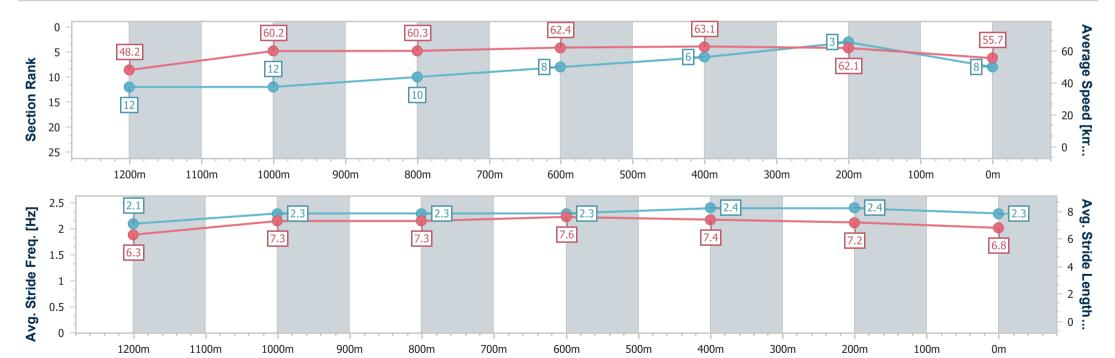


06 April 2024 - 15:08

Track Rating: Soft 6, Weather: Overcast, Rail Position: +4.5 Entire

	В	R	I	S	В	A	Ν	E	
ntiro	R	A C	· I	N	G	С	LU	В	

Section	Overall	1200m	1000m	800m	600m	400m	200m
Section Times	1:26.61 [8] (0:15.01)	1:11.60 [12] (0:11.96)	0:59.64 [12] (0:12.06)	0:47.58 [10] (0:11.64)	0:35.94 [8] (0:11.42)	0:24.52 [6] (0:11.60)	0:12.92 [3] (0:12.92)
Average Speed [km/h]	48.2	60.2	60.3	62.4	63.1	62.1	55.7
Top Speed [km/h]	60.2	60.8	62.8	63.5	64.9	63.9	60.2
Avg. Dist. to Rail [m]	6.0	2.6	1.9	1.8	0.6	2.9	4.5
Avg. Stride Freq. [Hz]	2.1	2.3	2.3	2.3	2.4	2.4	2.3
Avg. Stride Length [m]	6.3	7.3	7.3	7.6	7.4	7.2	6.8



Report Created: Sat 6 April 2024 15:41 GMT+10

[] Ranking at each section and finish

-:--- No data available at this section **NA** No data available





Horse/Jockey Name Lately Final Rank 9 Fastest Section Time (Section) Top Speed [km/h] (Section) Race State Lately 63.7 (400m) Finished



Eagle Farm QLD Professional

Race 7: DRINKWISE BENCHMARK 68 Handicap - 1400m



06 April 2024 - 15:08

Track Rating: Soft 6, Weather: Overcast, Rail Position: +4.5 Entire

В	R	I	S	В	A	1	J	E
 R	A (٦ '	NI	G	С	I	П	B

Section Section Times	Overall 1:26.85 [9]	1200m 1:12.06 [8]	1000m 1:00.09 [9]	800m 0:47.86 [9]	600m 0:36.12 [10]	400m 0:24.40 [10]							
	(0:14.79)	(0:11.97)	(0:12.23)	(0:11.74)	(0:11.72)	(0:11.68)	(0:12.72)						
Average Speed [km/h]	49.0	60.4	59.5	62.1	62.4	61.8	56.6						
Top Speed [km/h]	60.3	61.7	62.5	63.0	62.8	63.7	59.6						
Avg. Dist. to Rail [m]	4.8	3.2	2.6	2.8	2.8	6.4	8.4						
Avg. Stride Freq. [Hz]	2.2	2.2	2.2	2.2	2.2	2.3	2.2						
Avg. Stride Length [m]	6.1	7.7	7.6	7.8	7.8	7.5	7.2						
0 - Section Rank 10 - 15 - 20 - 25 - 25 - 25 - 25 - 25 - 25 - 2		9		9		10		10		61.8		9	Average Speed [km
1200m	1100m	1000m	900m	800m	700m	600m	500m	400m	300m	200m	100m	0m	
2.5 — 2.2 —	2	7.7		7.6		7.8		7.8		7.5		7.2	Avg. Stride Length

600m

500m

400m

300m

Report Created: Sat 6 April 2024 15:41 GMT+10

1100m

1000m

900m

800m

700m

[] Ranking at each section and finish

-:--- No data available at this section

1200m

NA No data available



0m

100m

200m



Horse/Jockey Name Jupitus Final Rank 10 Fastest Section Time (Section) 0:11.62 (600m) Top Speed [km/h] (Section) Race State Finished



Eagle Farm QLD Professional

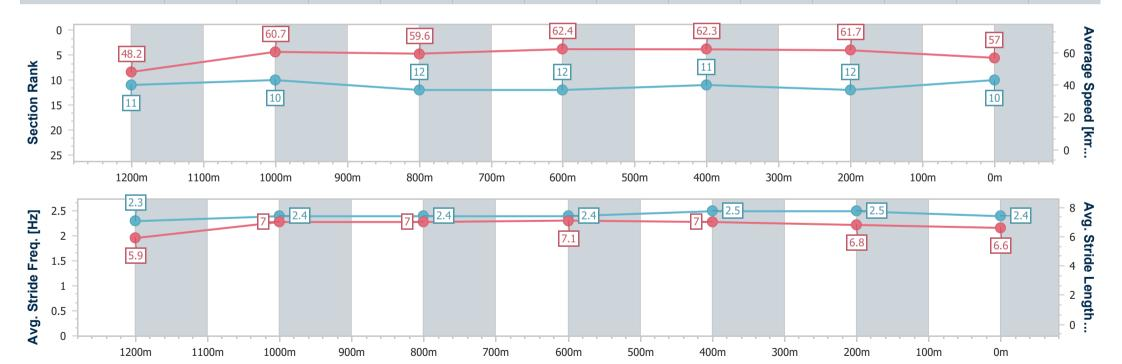
Race 7: DRINKWISE BENCHMARK 68 Handicap - 1400m



06 April 2024 - 15:08

Track Rating: Soft 6, Weather: Overcast, Rail Position: +4.5 Entire

Section	Overall	1200m	1000m	800m	600m	400m	200m		
Section Times	1:26.92 [10] (0:14.98)	1:11.94 [11] (0:11.88)	1:00.06 [10] (0:12.36)	0:47.70 [12] (0:11.78)	0:35.92 [12] (0:11.62)	0:24.30 [11] (0:11.66)	0:12.64 [12] (0:12.64)		
Average Speed [km/h]	48.2	60.7	59.6	62.4	62.3	61.7	57.0		
Top Speed [km/h]	60.9	62.5	61.9	63.0	64.0	63.8	58.6		
Avg. Dist. to Rail [m]	6.6	2.5	4.4	4.9	1.7	1.1	1.4		
Avg. Stride Freq. [Hz]	2.3	2.4	2.4	2.4	2.5	2.5	2.4		
Avg. Stride Length [m]	5.9	7.0	7.0	7.1	7.0	6.8	6.6		



Report Created: Sat 6 April 2024 15:41 GMT+10

[] Ranking at each section and finish

-:--- No data available at this section

NA No data available



Page 14/17



Horse/Jockey Name	Felix The Scat
Final Rank	11
Fastest Section Time (Section)	0:11.76 (800m)
Top Speed [km/h] (Section)	64.0 (600m)
Race State	Finished



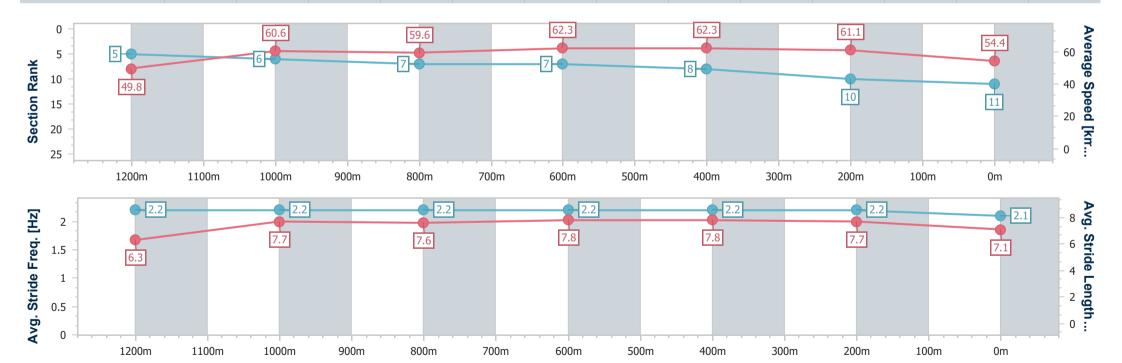
Race 7: DRINKWISE BENCHMARK 68 Handicap - 1400m



06 April 2024 - 15:08

Track Rating: Soft 6, Weather: Overcast, Rail Position: +4.5 Entire

Section	Overall	1200m	1000m	800m	600m	400m	200m		
Section Times	1:27.23 [11] (0:14.54)	1:12.69 [5] (0:11.93)	1:00.76 [6] (0:12.19)	0:48.57 [7] (0:11.76)	0:36.81 [7] (0:11.77)	0:25.04 [8] (0:11.79)	0:13.25 [10] (0:13.25)		
Average Speed [km/h]	49.8	60.6	59.6	62.3	62.3	61.1	54.4		
Top Speed [km/h]	60.4	61.5	62.7	63.2	64.0	64.0	57.9		
Avg. Dist. to Rail [m]	6.3	2.7	2.6	3.2	4.4	7.4	7.0		
Avg. Stride Freq. [Hz]	2.2	2.2	2.2	2.2	2.2	2.2	2.1		
Avg. Stride Length [m]	6.3	7.7	7.6	7.8	7.8	7.7	7.1		



Report Created: Sat 6 April 2024 15:41 GMT+10

[] Ranking at each section and finish

-:--- No data available at this section

NA No data available



Page 15/17



Horse/Jockey Name	Menari Magic
Final Rank	12
Fastest Section Time (Section)	0:11.76 (400m)
Top Speed [km/h] (Section)	64.4 (800m)
Race State	Finished



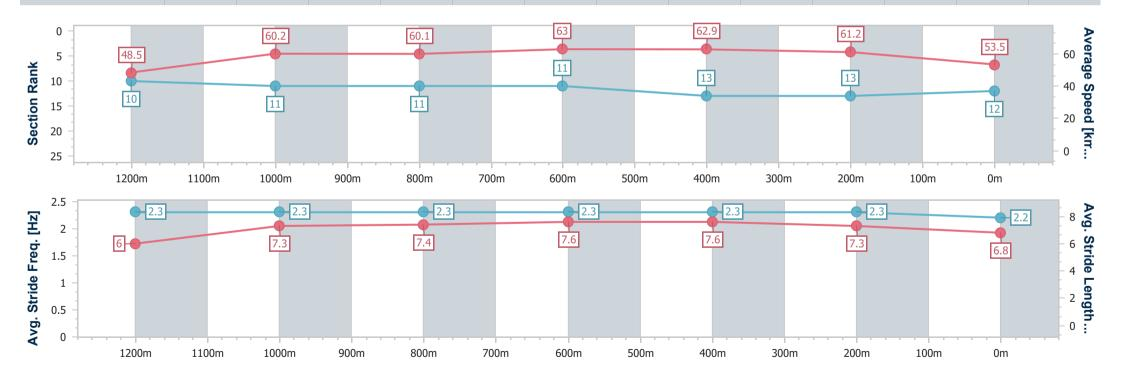
Race 7: DRINKWISE BENCHMARK 68 Handicap - 1400m



06 April 2024 - 15:08

Track Rating: Soft 6, Weather: Overcast, Rail Position: +4.5 Entire

Section	Overall	1200m	1000m	800m	600m	400m	200m		
Section Times	1:27.99 [12] (0:14.95)	1:13.04 [10] (0:11.96)	1:01.08 [11] (0:12.24)	0:48.84 [11] (0:11.78)	0:37.06 [11] (0:11.82)	0:25.24 [13] (0:11.76)	0:13.48 [13] (0:13.48)		
Average Speed [km/h]	48.5	60.2	60.1	63.0	62.9	61.2	53.5		
Top Speed [km/h]	59.2	61.8	62.5	64.4	64.3	64.3	57.5		
Avg. Dist. to Rail [m]	8.9	3.1	4.1	6.3	7.1	9.2	7.8		
Avg. Stride Freq. [Hz]	2.3	2.3	2.3	2.3	2.3	2.3	2.2		
Avg. Stride Length [m]	6.0	7.3	7.4	7.6	7.6	7.3	6.8		



Report Created: Sat 6 April 2024 15:41 GMT+10

[] Ranking at each section and finish

-:--- No data available at this section

NA No data available



Page 16/17



Horse/Jockey Name	I Am Lethal
Final Rank	13
Fastest Section Time (Section)	0:11.80 (600m)
Top Speed [km/h] (Section)	64.1 (600m)
Race State	Finished



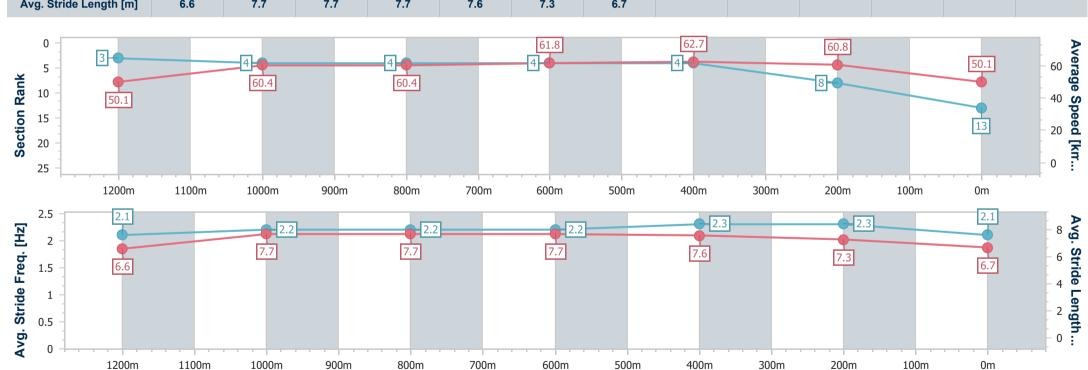
Race 7: DRINKWISE BENCHMARK 68 Handicap - 1400m



Trac

06 April 2024 - 15:08	DKISDANE
ack Rating: Soft 6, Weather: Overcast, Rail Position: +4.5 Entire	RACING CLUB

Section	Overall	1200m	1000m	800m	600m	400m	200m	
Section Times	1:28.25 [13] (0:14.42)	1:13.83 [3] (0:11.93)	1:01.90 [4] (0:12.09)	0:49.81 [4] (0:11.81)	0:38.00 [4] (0:11.80)	0:26.20 [4] (0:11.82)	0:14.38 [8] (0:14.38)	
Average Speed [km/h]	50.1	60.4	60.4	61.8	62.7	60.8	50.1	
Top Speed [km/h]	60.6	61.8	61.7	62.8	64.1	63.7	56.7	
Avg. Dist. to Rail [m]	3.9	2.6	2.5	3.7	5.3	6.8	7.9	
Avg. Stride Freq. [Hz]	2.1	2.2	2.2	2.2	2.3	2.3	2.1	
Avg. Stride Length [m]	6.6	7.7	7.7	7.7	7.6	7.3	6.7	



Report Created: Sat 6 April 2024 15:41 GMT+10

Ranking at each section and finish []

No data available at this section -:----

No data available NA



Page 17/17



Race 8: SKY RACING OPEN Handicap - Weights Raised 3.5kg - 1820m

06 April 2024 - 15:48



Track Rating: Soft 6, Weather: Overcast, Rail Position: +4.5 Entire

Section Field		5				Overall 1:53.05 (0:15.80)	1600m 1:37.25 (0:11.50)	1400m 1:25.75 (0:11.86)	1200m 1:13.89 (0:12.05)	1000m 1:01.84 (0:12.82)	800m 0:49.02 (0:12.50)	600m 0:36.52 (0:12.01)	Last 600m 0:36.52	
Rank	TAB	B Horse/Jockey	Barrier	Top Speed [km/h]	Fastest Section									Distance Travelled [m]
1	6	STUCK WITH YOU	6	63.4	0:11.67	1:53.05 [1]	1:37.20 [4]	1:25.53 [4]	1:13.68 [5]	1:01.40 [4]	0:48.87 [3]	0:36.39 [2]	0:36.39	
		Kyle Wilson-Taylor		1600m	1600m	(0:15.85)	(0:11.67)	(0:11.85)	(0:12.28)	(0:12.53)	(0:12.48)	(0:12.02)		
2	7	RED WAVE	7	65.9	0:11.44	1:53.05 [2]	1:36.96 [6]	1:25.52 [5]	1:13.78 [3]	1:01.84 [1]	0:48.89 [2]	0:36.30 [4]	0:36.30	+15
		Robbie Dolan		1600m	1600m	(0:16.09)	(0:11.44)	(0:11.74)	(0:11.94)	(0:12.95)	(0:12.59)	(0:11.90)		
3	10	WAIRERE FALLS	10	64.1	0:11.59	1:53.13 [3]	1:36.34 [11]	1:24.64 [11]	1:12.93 [11]	1:00.73 [11]	0:48.17 [10]	0:35.67 [11]	0:35.67	+7
		Mark Du Plessis		600m	400m	(0:16.79)	(0:11.70)	(0:11.71)	(0:12.20)	(0:12.56)	(0:12.50)	(0:11.83)		
4	3	BONNY EZRA	3	63.9	0:11.63	1:53.21 [4]	1:36.73 [9]	1:24.99 [9]	1:13.26 [9]	1:00.96 [10]	0:48.23 [11]	0:35.78 [10]	0:35.78	+4
		Jake Bayliss		1600m	400m	(0:16.48)	(0:11.74)	(0:11.73)	(0:12.30)	(0:12.73)	(0:12.45)	(0:11.70)		
5	9	WAPITI	9	63.8	0:11.68	1:53.23 [5]	1:37.39 [3]	1:25.71 [3]	1:13.86 [4]	1:01.58 [5]	0:48.82 [6]	0:36.37 [5]	0:36.37	+13
		Nikita Beriman		1600m	1600m	(0:15.84)	(0:11.68)	(0:11.85)	(0:12.28)	(0:12.76)	(0:12.45)	(0:12.04)		
6	12	SOLAR APEX	12	63.8	0:11.53	1:53.24 [6]	1:37.16 [5]	1:25.63 [6]	1:13.79 [6]	1:01.53 [6]	0:48.92 [5]	0:36.35 [6]	0:36.35	+5
		Taylor Marshall		1600m	1600m	(0:16.08)	(0:11.53)	(0:11.84)	(0:12.26)	(0:12.61)	(0:12.57)	(0:12.00)		
7	2	DARK DREAM	2	64.4	0:11.52	1:53.25 [7]	1:37.44 [2]	1:25.92 [2]	1:14.01 [2]	1:01.91 [2]	0:49.22 [1]	0:36.72 [1]	0:36.72	+2
		Bailey Wheeler		1600m	1600m	(0:15.81)	(0:11.52)	(0:11.91)	(0:12.10)	(0:12.69)	(0:12.50)	(0:12.01)		
8	13	RED TOP	13	63.8	0:11.74	1:53.48 [8]	1:37.33 [8]	1:25.59 [8]	1:13.71 [8]	1:01.44 [8]	0:48.73 [8]	0:36.37 [7]	0:36.37	+7
		Cejay Graham		1600m	1600m	(0:16.15)	(0:11.74)	(0:11.88)	(0:12.27)	(0:12.71)	(0:12.36)	(0:12.02)		
9	8	STAR OF MICHELIN	8	62.8	0:11.73	1:53.59 [9]	1:37.05 [10]	1:25.32 [10]	1:13.57 [10]	1:01.35 [9]	0:48.82 [9]	0:36.43 [8]	0:36.43	-3
		Angela Jones		1400m	1600m	(0:16.54)	(0:11.73)	(0:11.75)	(0:12.22)	(0:12.53)	(0:12.39)	(0:12.02)		
10	11	FIFTH POSITION	11	62.9	0:11.73	1:54.23 [10]	1:37.41 [12]	1:25.68 [12]	1:13.84 [12]	1:01.66 [12]	0:49.13 [12]	0:36.60 [12]	0:36.60	+8
		Damien Thornton		600m	1600m	(0:16.82)	(0:11.73)	(0:11.84)	(0:12.18)	(0:12.53)	(0:12.53)	(0:11.77)		

Scratched: Warp Speed (#15), Trevelyan (#4), Beef Week Princess (#14), Tapildoodledo (#16), Russian Warrior (#17), Heleva Deel (#18), Chayse 'N' Artie (#19), Le Heros (#20)

Report Created: Sat 6 April 2024 16:06 GMT+10 (Note: Timing is based on position data)

[] Ranking at each section and finish .:-..- No data available at this section

NA No data available

SCN Saddle cloth number
DNF Did not finish
DNT Did not track



Page 1/16



Race 8: SKY RACING OPEN Handicap - Weights Raised 3.5kg - 1820m

06 April 2024 - 15:48



Track Rating: Soft 6, Weather: Overcast, Rail Position: +4.5 Entire

Section Field		s				Overall 1:53.05 (0:15.80)	1600m 1:37.25 (0:11.50)	1400m 1:25.75 (0:11.86)	1200m 1:13.89 (0:12.05)	1000m 1:01.84 (0:12.82)	800m 0:49.02 (0:12.50)	600m 0:36.52 (0:12.01)	Last 600m 0:36.52	
Rank	TA	B Horse/Jockey	Barrier	Top Speed [km/h]	Fastest Section									Distance Travelled [m]
11	1	SEAT OF POWER	1	63.5	0:11.50	1:54.76 [11]	1:38.96 [1]	1:27.46 [1]	1:15.60 [1]	1:03.32 [3]	0:50.54 [4]	0:38.02 [3]	0:38.02	+6
		James Orman		Overall	1600m	(0:15.80)	(0:11.50)	(0:11.86)	(0:12.28)	(0:12.78)	(0:12.52)	(0:12.20)		
12	5	CAPRICE DES DIEUX	5	63.8	0:11.68	1:56.13 [12]	1:40.02 [7]	1:28.34 [7]	1:16.46 [7]	1:04.18 [7]	0:51.53 [7]	0:38.91 [9]	0:38.91	+9
		Martin Harley		1600m	1600m	(0:16.11)	(0:11.68)	(0:11.88)	(0:12.28)	(0:12.65)	(0:12.62)	(0:12.04)		

Scratched: Warp Speed (#15), Trevelyan (#4), Beef Week Princess (#14), Tapildoodledo (#16), Russian Warrior (#17), Heleva Deel (#18), Chayse 'N' Artie (#19), Le Heros (#20)

Report Created: Sat 6 April 2024 16:06 GMT+10

[] Ranking at each section and finish No data available at this section No data available

NA

SCN Saddle cloth number DNF Did not finish DNT Did not track





Race 8: SKY RACING OPEN Handicap - Weights Raised 3.5kg - 1820m

06 April 2024 - 15:48



Track Rating: Soft 6, Weather: Overcast, Rail Position: +4.5 Entire

Section Field		;				400m 0:24.51 (0:11.93)	200m 0:12.58 (0:12.58)		Last 600n 0:36.52	1
Rank	TAE	B Horse/Jockey	Barrier	Top Speed [km/h]	Fastest Section			Margin		Distance Travelled [m]
1	6	STUCK WITH YOU	6	63.4	0:11.67	0:24.37 [3]	0:12.58 [1]	1:53.05	0:36.39	
		Kyle Wilson-Taylor		1600m	1600m	(0:11.79)	(0:12.58)			
2	7	RED WAVE	7	65.9	0:11.44	0:24.40 [2]	0:12.53 [3]	0.04L	0:36.30	+15
		Robbie Dolan		1600m	1600m	(0:11.87)	(0:12.53)			
3	10	WAIRERE FALLS	10	64.1	0:11.59	0:23.84 [11]	0:12.25 [7]	0.48L	0:35.67	+7
		Mark Du Plessis		600m	400m	(0:11.59)	(0:12.25)			
4	3	BONNY EZRA	3	63.9	0:11.63	0:24.08 [7]	0:12.45 [5]	0.98L	0:35.78	+4
		Jake Bayliss		1600m	400m	(0:11.63)	(0:12.45)			
5	9	WAPITI	9	63.8	0:11.68	0:24.33 [5]	0:12.44 [6]	1.06L	0:36.37	+13
		Nikita Beriman		1600m	1600m	(0:11.89)	(0:12.44)			
6	12	SOLAR APEX	12	63.8	0:11.53	0:24.35 [4]	0:12.50 [4]	1.14L	0:36.35	+5
		Taylor Marshall		1600m	1600m	(0:11.85)	(0:12.50)			
7	2	DARK DREAM	2	64.4	0:11.52	0:24.71 [1]	0:12.74 [2]	1.2L	0:36.72	+2
		Bailey Wheeler		1600m	1600m	(0:11.97)	(0:12.74)			
8	13	RED TOP	13	63.8	0:11.74	0:24.35 [8]	0:12.57 [8]	2.56L	0:36.37	+7
		Cejay Graham		1600m	1600m	(0:11.78)	(0:12.57)			
9	8	STAR OF MICHELIN	8	62.8	0:11.73	0:24.41 [9]	0:12.66 [9]	3.18L	0:36.43	-3
		Angela Jones		1400m	1600m	(0:11.75)	(0:12.66)			
10	11	FIFTH POSITION	11	62.9	0:11.73	0:24.83 [12]	0:13.02 [11]	6.94L	0:36.60	+8
		Damien Thornton		600m	1600m	(0:11.81)	(0:13.02)			

Scratched: Warp Speed (#15), Trevelyan (#4), Beef Week Princess (#14), Tapildoodledo (#16), Russian Warrior (#17), Heleva Deel (#18), Chayse 'N' Artie (#19), Le Heros (#20)

Report Created: Sat 6 April 2024 16:06 GMT+10

Ranking at each section and finish

NA No data available at this section
NA No data available

[]

SCN Saddle cloth number
DNF Did not finish

DNT Did not finish

(Note: Timing is based on position data)



Page 3/16



Race 8: SKY RACING OPEN Handicap - Weights Raised 3.5kg - 1820m

06 April 2024 - 15:48



Track Rating: Soft 6, Weather: Overcast, Rail Position: +4.5 Entire

;	Sectio	n					400m	200m		Last 600m	
ı	ield 1	Times	S				0:24.51 (0:11.93)	0:12.58 (0:12.58)		0:36.52	
	Rank	TAB	Horse/Jockey	Barrier	Top Speed [km/h]	Fastest Section			Margin		Distance Travelled [m]
	11	1	SEAT OF POWER	1	63.5	0:11.50	0:25.82 [6]	0:13.56 [10]	10.11L	0:38.02	+6
			James Orman		Overall	1600m	(0:12.26)	(0:13.56)			
	12	5	CAPRICE DES DIEUX	5	63.8	0:11.68	0:26.87 [10]	0:14.61 [12]	18.15L	0:38.91	+9
			Martin Harley		1600m	1600m	(0:12.26)	(0:14.61)			

Scratched: Warp Speed (#15), Trevelyan (#4), Beef Week Princess (#14), Tapildoodledo (#16), Russian Warrior (#17), Heleva Deel (#18), Chayse 'N' Artie (#19), Le Heros (#20)

Report Created: Sat 6 April 2024 16:06 GMT+10

[] Ranking at each section and finish No data available at this section

No data available

NA

DNF Did not finish DNT Did not track





Horse/Jockey Name

Final Rank

Fastest Section Time (Section)

Top Speed [km/h] (Section)

Race State

Stuck With You

1

63.4 (1600m)

Finished



Eagle Farm QLD Professional

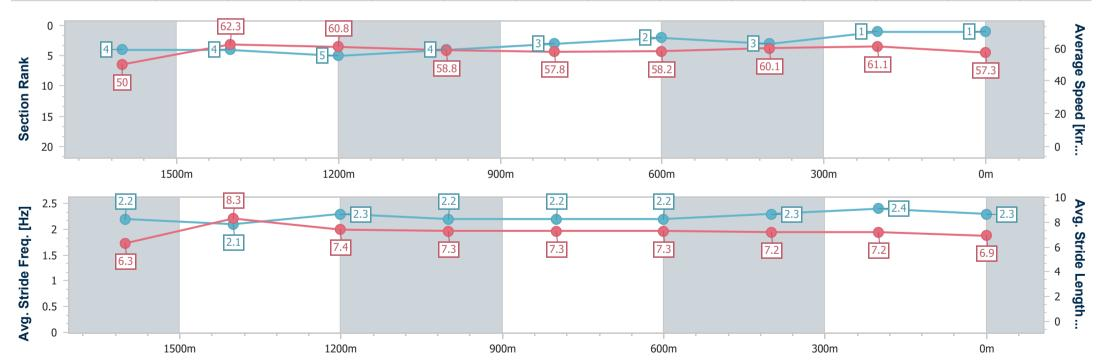
Race 8: SKY RACING OPEN Handicap - Weights Raised 3.5kg - 1820m



06 April 2024 - 15:48

Track Rating: Soft 6, Weather: Overcast, Rail Position: +4.5 Entire

Section	Overall	1600m	1400m	1200m	1000m	800m	600m	400m	200m		
Section Times	1:53.05 [1] (0:15.85)	1:37.20 [4] (0:11.67)	1:25.53 [4] (0:11.85)	1:13.68 [5] (0:12.28)	1:01.40 [4] (0:12.53)	0:48.87 [3] (0:12.48)	0:36.39 [2] (0:12.02)	0:24.37 [3] (0:11.79)	0:12.58 [1] (0:12.58)		
Average Speed [km/h]	50.0	62.3	60.8	58.8	57.8	58.2	60.1	61.1	57.3		
Top Speed [km/h]	61.6	63.4	62.4	59.5	58.8	58.7	61.1	62.5	59.1		
Avg. Dist. to Rail [m]	1.9	2.5	2.4	2.6	1.3	2.2	0.9	0.4	0.4		
Avg. Stride Freq. [Hz]	2.2	2.1	2.3	2.2	2.2	2.2	2.3	2.4	2.3		
Avg. Stride Length [m]	6.3	8.3	7.4	7.3	7.3	7.3	7.2	7.2	6.9		



Report Created: Sat 6 April 2024 16:06 GMT+10

[] Ranking at each section and finish

-:--- No data available at this section

NA No data available



Page 5/16



Horse/Jockey Name	Red Wave
Final Rank	2
Fastest Section Time (Section)	0:11.44 (1600m)
Top Speed [km/h] (Section)	65.9 (1600m)
Race State	Finished



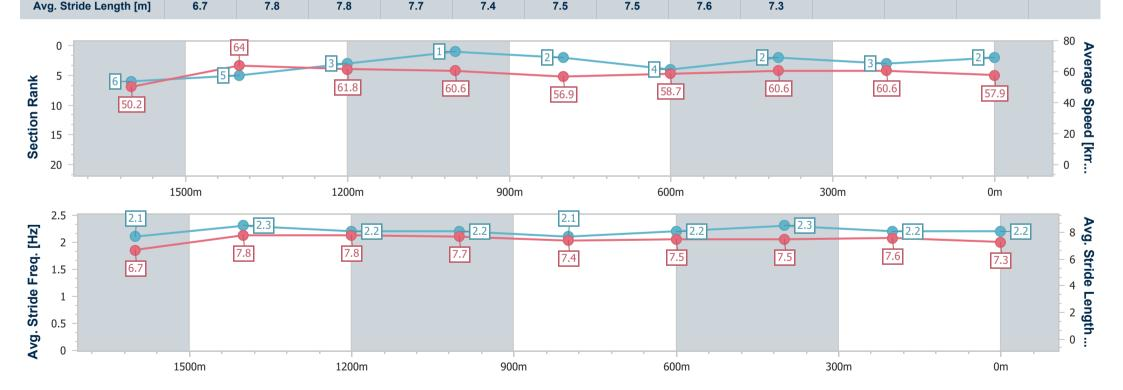
Race 8: SKY RACING OPEN Handicap - Weights Raised 3.5kg - 1820m



06 April 2024 - 15:48

Track Rating: Soft 6, Weather: Overcast, Rail Position: +4.5 Entire

Section	Overall	1600m	1400m	1200m	1000m	800m	600m	400m	200m		
Section Times	1:53.05 [2] (0:16.09)	1:36.96 [6] (0:11.44)	1:25.52 [5] (0:11.74)	1:13.78 [3] (0:11.94)	1:01.84 [1] (0:12.95)	0:48.89 [2] (0:12.59)	0:36.30 [4] (0:11.90)	0:24.40 [2] (0:11.87)	0:12.53 [3] (0:12.53)		
Average Speed [km/h]	50.2	64.0	61.8	60.6	56.9	58.7	60.6	60.6	57.9		
Top Speed [km/h]	62.4	65.9	62.8	62.8	58.2	60.3	61.5	61.2	60.0		
Avg. Dist. to Rail [m]	7.0	6.1	6.4	6.0	4.8	5.0	1.1	1.6	2.9		
Avg. Stride Freq. [Hz]	2.1	2.3	2.2	2.2	2.1	2.2	2.3	2.2	2.2		



Report Created: Sat 6 April 2024 16:06 GMT+10

[] Ranking at each section and finish

-:--- No data available at this section

NA No data available



Page 6/16



Horse/Jockey Name Wairere Falls Final Rank 3 Fastest Section Time (Section) 0:11.59 (400m) Top Speed [km/h] (Section) 64.1 (600m) Race State Finished



Eagle Farm QLD Professional

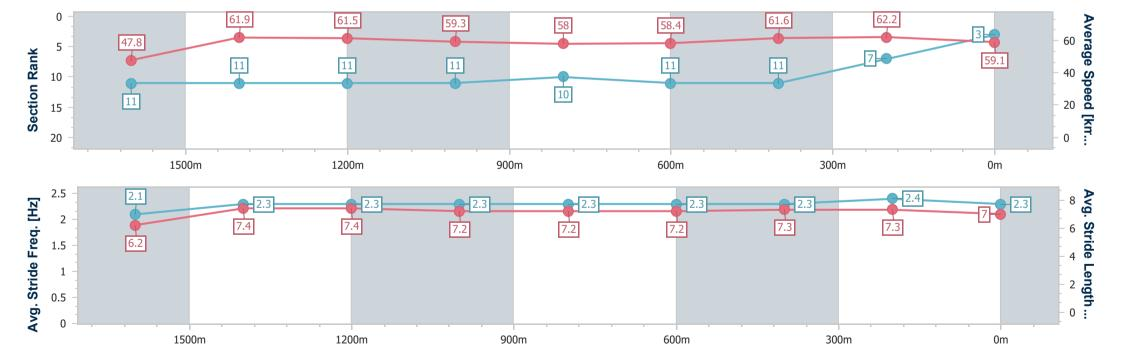
Race 8: SKY RACING OPEN Handicap - Weights Raised 3.5kg - 1820m



06 April 2024 - 15:48

Track Rating: Soft 6, Weather: Overcast, Rail Position: +4.5 Entire

Section	Overall	1600m	1400m	1200m	1000m	800m	600m	400m	200m		
Section Times	1:53.13 [3] (0:16.79)	1:36.34 [11] (0:11.70)	1:24.64 [11] (0:11.71)	1:12.93 [11] (0:12.20)	1:00.73 [11] (0:12.56)	0:48.17 [10] (0:12.50)	0:35.67 [11] (0:11.83)	0:23.84 [11] (0:11.59)	0:12.25 [7] (0:12.25)		
Average Speed [km/h]	47.8	61.9	61.5	59.3	58.0	58.4	61.6	62.2	59.1		
Top Speed [km/h]	61.2	64.0	64.0	60.6	59.8	61.6	64.1	64.0	61.2		
Avg. Dist. to Rail [m]	5.3	2.0	2.5	2.8	2.6	3.0	1.9	1.8	2.6		
Avg. Stride Freq. [Hz]	2.1	2.3	2.3	2.3	2.3	2.3	2.3	2.4	2.3		
Avg. Stride Length [m]	6.2	7.4	7.4	7.2	7.2	7.2	7.3	7.3	7.0		



Report Created: Sat 6 April 2024 16:06 GMT+10

[] Ranking at each section and finish

No data available at this section

NA No data available

-0----





Horse/Jockey Name Final Rank Fastest Section Time (Section) Top Speed [km/h] (Section) Race State Bonny Ezra 4 0:11.63 (400m) 63.9 (1600m) Finished



Eagle Farm QLD Professional

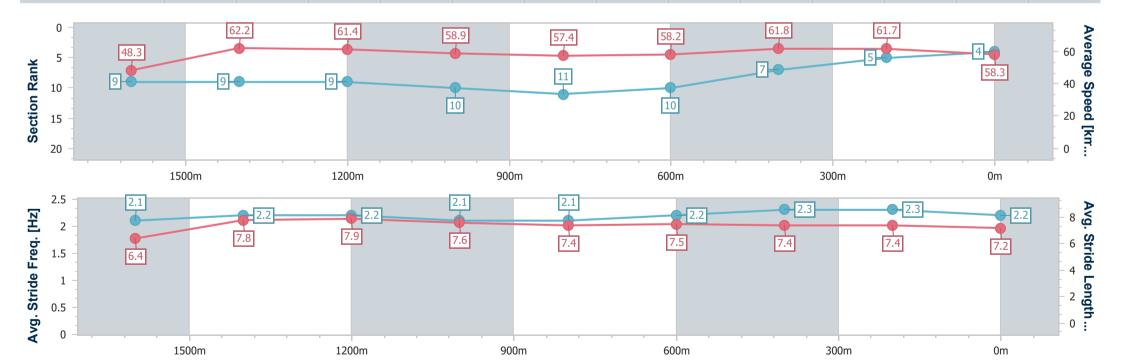
Race 8: SKY RACING OPEN Handicap - Weights Raised 3.5kg - 1820m



06 April 2024 - 15:48

Track Rating: Soft 6, Weather: Overcast, Rail Position: +4.5 Entire

Section	Overall	1600m	1400m	1200m	1000m	800m	600m	400m	200m		
Section Times	1:53.21 [4] (0:16.48)	1:36.73 [9] (0:11.74)	1:24.99 [9] (0:11.73)	1:13.26 [9] (0:12.30)	1:00.96 [10] (0:12.73)	0:48.23 [11] (0:12.45)	0:35.78 [10] (0:11.70)	0:24.08 [7] (0:11.63)	0:12.45 [5] (0:12.45)		
Average Speed [km/h]	48.3	62.2	61.4	58.9	57.4	58.2	61.8	61.7	58.3		
Top Speed [km/h]	62.4	63.9	63.7	60.4	58.6	60.5	63.3	63.2	60.2		
Avg. Dist. to Rail [m]	3.9	3.7	4.1	4.7	3.5	1.0	1.1	7.8	8.3		
Avg. Stride Freq. [Hz]	2.1	2.2	2.2	2.1	2.1	2.2	2.3	2.3	2.2		
Avg. Stride Length [m]	6.4	7.8	7.9	7.6	7.4	7.5	7.4	7.4	7.2		



Report Created: Sat 6 April 2024 16:06 GMT+10

[] Ranking at each section and finish

-:--- No data available at this section

NA No data available



Page 8/16



Horse/Jockey Name	Wapiti
Final Rank	5
Fastest Section Time (Section)	0:11.68 (1600m)
Top Speed [km/h] (Section)	63.8 (1600m)
Race State	Finished

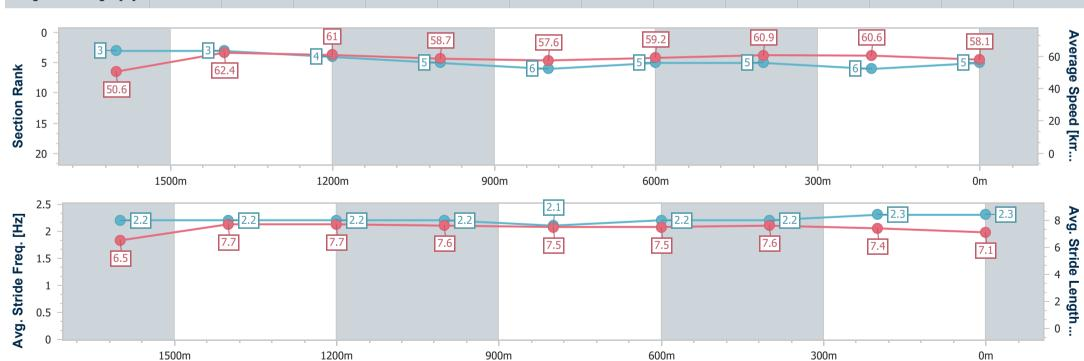


Race 8: SKY RACING OPEN Handicap - Weights Raised 3.5kg - 1820m



Track Rating: Soft 6, Weather: Overcast, Rail Position: +4.5 Entire

Section	Overall	1600m	1400m	1200m	1000m	800m	600m	400m	200m		
Section Times	1:53.23 [5] (0:15.84)	1:37.39 [3] (0:11.68)	1:25.71 [3] (0:11.85)	1:13.86 [4] (0:12.28)	1:01.58 [5] (0:12.76)	0:48.82 [6] (0:12.45)	0:36.37 [5] (0:12.04)	0:24.33 [5] (0:11.89)	0:12.44 [6] (0:12.44)		
Average Speed [km/h]	50.6	62.4	61.0	58.7	57.6	59.2	60.9	60.6	58.1		
Top Speed [km/h]	61.7	63.8	62.7	59.5	58.0	60.5	62.1	62.1	60.2		
Avg. Dist. to Rail [m]	4.1	3.5	4.1	4.6	4.4	4.4	3.8	7.4	6.7		
Avg. Stride Freq. [Hz]	2.2	2.2	2.2	2.2	2.1	2.2	2.2	2.3	2.3		
Avg. Stride Length [m]	6.5	7.7	7.7	7.6	7.5	7.5	7.6	7.4	7.1		



Report Created: Sat 6 April 2024 16:06 GMT+10

[] Ranking at each section and finish

No data available at this section

NA No data available



Page 9/16



Horse/Jockey Name	Solar Apex
Final Rank	6
Fastest Section Time (Section)	0:11.53 (1600m)
Top Speed [km/h] (Section)	63.8 (1600m)
Race State	Finished



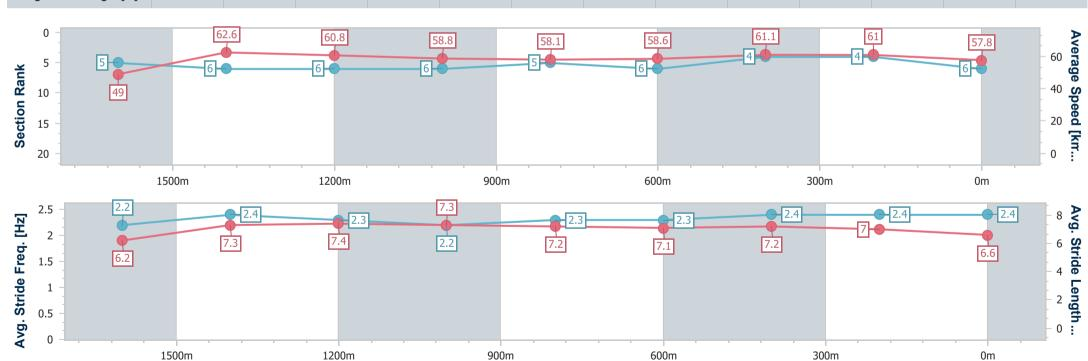
Race 8: SKY RACING OPEN Handicap - Weights Raised 3.5kg - 1820m



06 April 2024 - 15:48

Track Rating: Soft 6, Weather: Overcast, Rail Position: +4.5 Entire

Section	Overall	1600m	1400m	1200m	1000m	800m	600m	400m	200m		
Section Times	1:53.24 [6] (0:16.08)	1:37.16 [5] (0:11.53)	1:25.63 [6] (0:11.84)	1:13.79 [6] (0:12.26)	1:01.53 [6] (0:12.61)	0:48.92 [5] (0:12.57)	0:36.35 [6] (0:12.00)	0:24.35 [4] (0:11.85)	0:12.50 [4] (0:12.50)		
Average Speed [km/h]	49.0	62.6	60.8	58.8	58.1	58.6	61.1	61.0	57.8		
Top Speed [km/h]	63.8	63.8	62.7	59.6	58.5	60.2	63.2	62.5	59.1		
Avg. Dist. to Rail [m]	1.8	0.5	1.4	1.8	3.5	5.5	3.6	4.5	4.1		
Avg. Stride Freq. [Hz]	2.2	2.4	2.3	2.2	2.3	2.3	2.4	2.4	2.4		
Avg. Stride Length [m]	6.2	7.3	7.4	7.3	7.2	7.1	7.2	7.0	6.6		



Report Created: Sat 6 April 2024 16:06 GMT+10

[] Ranking at each section and finish

No data available at this section

NA No data available



Page 10/16



Horse/Jockey Name	Dark Dream
Final Rank	7
Fastest Section Time (Section)	0:11.52 (1600m)
Top Speed [km/h] (Section)	64.4 (1600m)
Race State	Finished



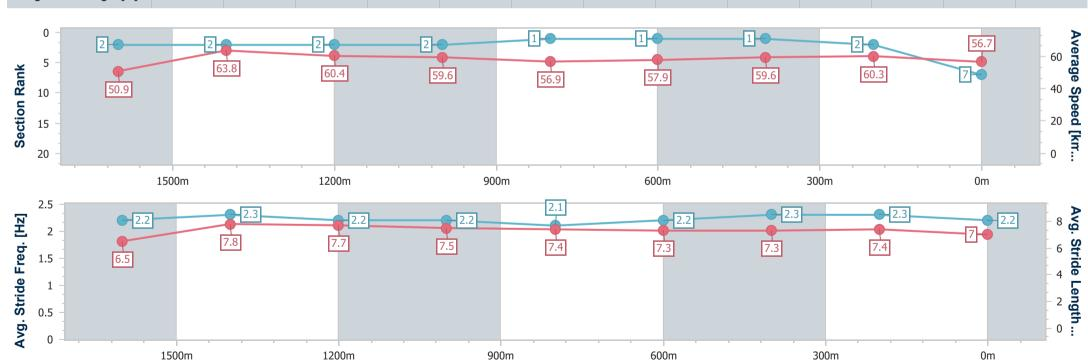
Race 8: SKY RACING OPEN Handicap - Weights Raised 3.5kg 1820m



06 April 2024 - 15:48

Track Rating: Soft 6, Weather: Overcast, Rail Position: +4.5 Entire

Section	Overall	1600m	1400m	1200m	1000m	800m	600m	400m	200m		
Section Times	1:53.25 [7] (0:15.81)	1:37.44 [2] (0:11.52)	1:25.92 [2] (0:11.91)	1:14.01 [2] (0:12.10)	1:01.91 [2] (0:12.69)	0:49.22 [1] (0:12.50)	0:36.72 [1] (0:12.01)	0:24.71 [1] (0:11.97)	0:12.74 [2] (0:12.74)		
Average Speed [km/h]	50.9	63.8	60.4	59.6	56.9	57.9	59.6	60.3	56.7		
Top Speed [km/h]	63.5	64.4	63.5	61.0	58.2	59.0	61.4	61.3	59.1		
Avg. Dist. to Rail [m]	5.6	4.4	1.7	1.7	0.4	1.6	1.8	0.6	1.2		
Avg. Stride Freq. [Hz]	2.2	2.3	2.2	2.2	2.1	2.2	2.3	2.3	2.2		
Avg. Stride Length [m]	6.5	7.8	7.7	7.5	7.4	7.3	7.3	7.4	7.0		



Report Created: Sat 6 April 2024 16:06 GMT+10

[] Ranking at each section and finish No data available at this section

No data available NA

-0----





Horse/Jockey Name Red Top Final Rank 8 Fastest Section Time (Section) 0:11.74 (1600m) Top Speed [km/h] (Section) 63.8 (1600m) Race State Finished



Eagle Farm QLD Professional

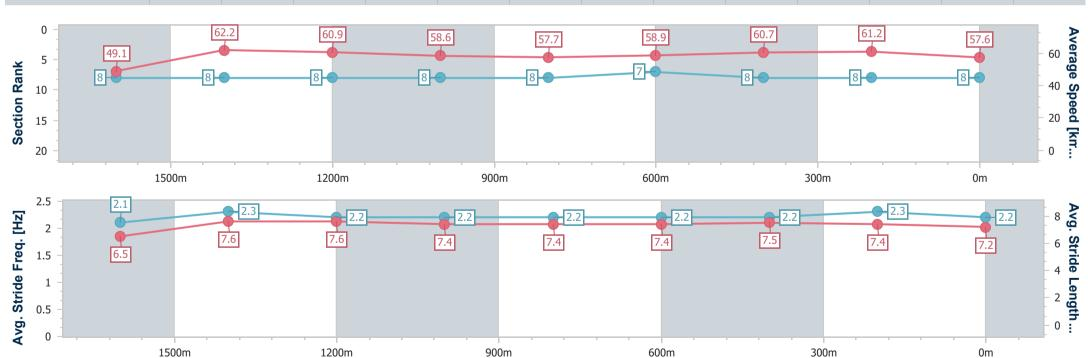
Race 8: SKY RACING OPEN Handicap - Weights Raised 3.5kg - 1820m



06 April 2024 - 15:48

Track Rating: Soft 6, Weather: Overcast, Rail Position: +4.5 Entire

Section	Overall	1600m	1400m	1200m	1000m	800m	600m	400m	200m		
Section Times	1:53.48 [8] (0:16.15)	1:37.33 [8] (0:11.74)	1:25.59 [8] (0:11.88)	1:13.71 [8] (0:12.27)	1:01.44 [8] (0:12.71)	0:48.73 [8] (0:12.36)	0:36.37 [7] (0:12.02)	0:24.35 [8] (0:11.78)	0:12.57 [8] (0:12.57)		
Average Speed [km/h]	49.1	62.2	60.9	58.6	57.7	58.9	60.7	61.2	57.6		
Top Speed [km/h]	63.3	63.8	62.1	60.0	58.3	61.5	62.3	62.4	61.4		
Avg. Dist. to Rail [m]	2.2	3.6	4.3	4.1	3.1	3.0	2.6	6.5	6.2		
Avg. Stride Freq. [Hz]	2.1	2.3	2.2	2.2	2.2	2.2	2.2	2.3	2.2		
Avg. Stride Length [m]	6.5	7.6	7.6	7.4	7.4	7.4	7.5	7.4	7.2		



Report Created: Sat 6 April 2024 16:06 GMT+10

[] Ranking at each section and finish

-:--- No data available at this section

NA No data available



Page 12/16



Horse/Jockey Name Star Of Michelin **Final Rank** 9 **Fastest Section Time (Section)** 0:11.73 (1600m) Top Speed [km/h] (Section) 62.8 (1400m) Race State Finished



Eagle Farm QLD Professional

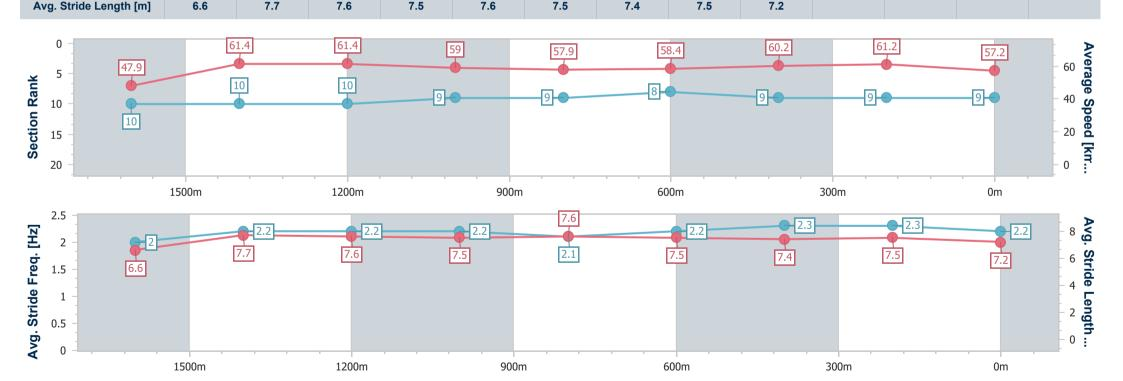
Race 8: SKY RACING OPEN Handicap - Weights Raised 3.5kg -1820m



06 April 2024 - 15:48

Track Rating: Soft 6, Weather: Overcast, Rail Position: +4.5 Entire

Section	Overall	1600m	1400m	1200m	1000m	800m	600m	400m	200m		
Section Times	1:53.59 [9] (0:16.54)	1:37.05 [10] (0:11.73)	1:25.32 [10] (0:11.75)	1:13.57 [10] (0:12.22)	1:01.35 [9] (0:12.53)	0:48.82 [9] (0:12.39)	0:36.43 [8] (0:12.02)	0:24.41 [9] (0:11.75)	0:12.66 [9] (0:12.66)		
Average Speed [km/h]	47.9	61.4	61.4	59.0	57.9	58.4	60.2	61.2	57.2		
Top Speed [km/h]	61.2	62.4	62.8	62.2	58.9	59.9	61.5	61.8	59.9		
Avg. Dist. to Rail [m]	3.0	0.9	1.2	1.5	1.0	1.3	0.5	1.1	1.8		
Avg. Stride Freq. [Hz]	2.0	2.2	2.2	2.2	2.1	2.2	2.3	2.3	2.2		
Avg. Stride Length [m]	6.6	7.7	7.6	7.5	7.6	7.5	7.4	7.5	7.2		



Report Created: Sat 6 April 2024 16:06 GMT+10

[] Ranking at each section and finish No data available at this section

NA No data available

-:----



Page 13/16



Horse/Jockey Name	Fifth Position
Final Rank	10
Fastest Section Time (Section)	0:11.73 (1600m)
Top Speed [km/h] (Section)	62.9 (600m)
Race State	Finished



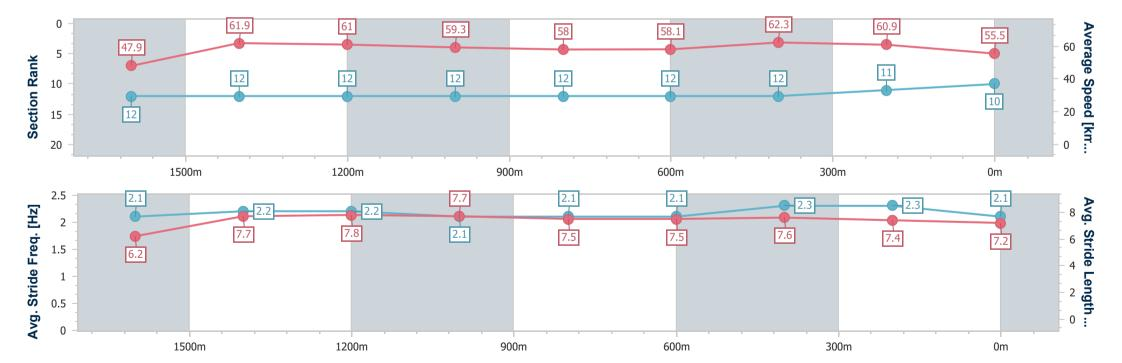
Race 8: SKY RACING OPEN Handicap - Weights Raised 3.5kg -1820m



06 April 2024 - 15:48

Track Rating: Soft 6, Weather: Overcast, Rail Position: +4.5 Entire

Section	Overall	1600m	1400m	1200m	1000m	800m	600m	400m	200m		
Section Times	1:54.23 [10] (0:16.82)	1:37.41 [12] (0:11.73)	1:25.68 [12] (0:11.84)	1:13.84 [12] (0:12.18)	1:01.66 [12] (0:12.53)	0:49.13 [12] (0:12.53)	0:36.60 [12] (0:11.77)	0:24.83 [12] (0:11.81)	0:13.02 [11] (0:13.02)		
Average Speed [km/h]	47.9	61.9	61.0	59.3	58.0	58.1	62.3	60.9	55.5		
Top Speed [km/h]	61.8	62.7	62.1	61.5	59.3	60.4	62.9	62.6	59.6		
Avg. Dist. to Rail [m]	7.4	2.1	2.5	3.3	2.4	2.6	2.8	7.9	7.7		
Avg. Stride Freq. [Hz]	2.1	2.2	2.2	2.1	2.1	2.1	2.3	2.3	2.1		
Avg. Stride Length [m]	6.2	7.7	7.8	7.7	7.5	7.5	7.6	7.4	7.2		



Report Created: Sat 6 April 2024 16:06 GMT+10

[] Ranking at each section and finish No data available at this section

No data available NA

-0----



Page 14/16



Horse/Jockey Name	Seat Of Power
Final Rank	11
Fastest Section Time (Section)	0:11.50 (1600m)
Top Speed [km/h] (Section)	63.5 (Overall)
Race State	Finished



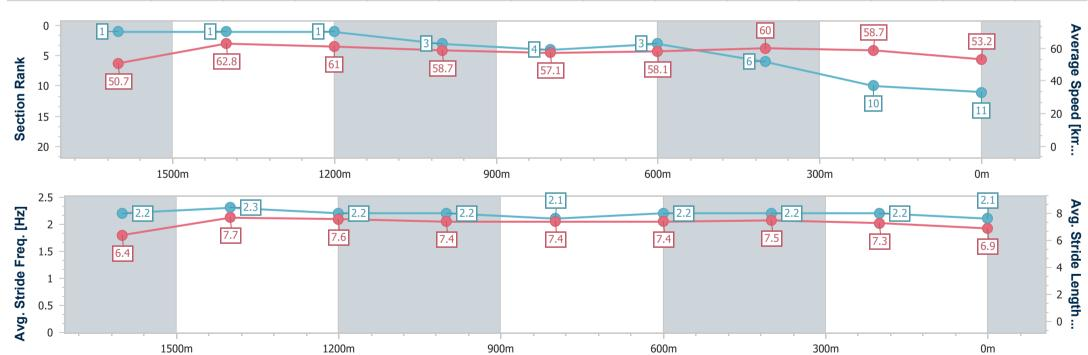
Race 8: SKY RACING OPEN Handicap - Weights Raised 3.5kg - 1820m



06 April 2024 - 15:48

Track Rating: Soft 6, Weather: Overcast, Rail Position: +4.5 Entire

Section	Overall	1600m	1400m	1200m	1000m	800m	600m	400m	200m		
Section Times	1:54.76 [11] (0:15.80)	1:38.96 [1] (0:11.50)	1:27.46 [1] (0:11.86)	1:15.60 [1] (0:12.28)	1:03.32 [3] (0:12.78)	0:50.54 [4] (0:12.52)	0:38.02 [3] (0:12.20)	0:25.82 [6] (0:12.26)	0:13.56 [10] (0:13.56)		
Average Speed [km/h]	50.7	62.8	61.0	58.7	57.1	58.1	60.0	58.7	53.2		
Top Speed [km/h]	63.5	63.4	63.4	59.7	57.9	59.3	60.2	60.2	56.5		
Avg. Dist. to Rail [m]	5.0	1.7	1.7	2.1	2.7	3.2	2.7	4.8	4.6		
Avg. Stride Freq. [Hz]	2.2	2.3	2.2	2.2	2.1	2.2	2.2	2.2	2.1		
Avg. Stride Length [m]	6.4	7.7	7.6	7.4	7.4	7.4	7.5	7.3	6.9		



Report Created: Sat 6 April 2024 16:06 GMT+10

[] Ranking at each section and finish

-:--- No data available at this section

NA No data available



Page 15/16



Horse/Jockey Name Caprice Des Dieux **Final Rank** 12 0:11.68 (1600m) **Fastest Section Time (Section)** Top Speed [km/h] (Section) 63.8 (1600m) Race State Finished



Eagle Farm QLD Professional

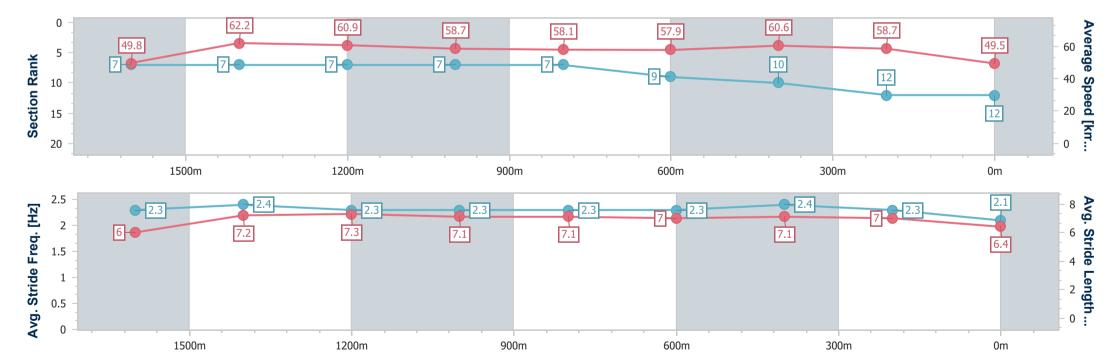
Race 8: SKY RACING OPEN Handicap - Weights Raised 3.5kg 1820m



06 April 2024 - 15:48

Track Rating: Soft 6, Weather: Overcast, Rail Position: +4.5 Entire

Section	Overall	1600m	1400m	1200m	1000m	800m	600m	400m	200m		
Section Times	1:56.13 [12] (0:16.11)	1:40.02 [7] (0:11.68)	1:28.34 [7] (0:11.88)	1:16.46 [7] (0:12.28)	1:04.18 [7] (0:12.65)	0:51.53 [7] (0:12.62)	0:38.91 [9] (0:12.04)	0:26.87 [10] (0:12.26)	0:14.61 [12] (0:14.61)		
Average Speed [km/h]	49.8	62.2	60.9	58.7	58.1	57.9	60.6	58.7	49.5		
Top Speed [km/h]	62.8	63.8	61.8	59.8	58.3	61.2	62.5	60.7	56.0		
Avg. Dist. to Rail [m]	5.7	2.6	3.9	3.8	3.8	3.5	2.8	4.7	4.7		
Avg. Stride Freq. [Hz]	2.3	2.4	2.3	2.3	2.3	2.3	2.4	2.3	2.1		
Avg. Stride Length [m]	6.0	7.2	7.3	7.1	7.1	7.0	7.1	7.0	6.4		



Report Created: Sat 6 April 2024 16:06 GMT+10

[] Ranking at each section and finish No data available at this section

NA No data available

-0----





Race 9: LADBROKES ODDS SURGE Class 6 Handicap - 1600m

06 April 2024 - 16:28



Track Rating: Soft 6, Weather: Overcast, Rail Position: +4.5 Entire

Sectio						Overall 1:37.85 (0:13.97)	1400m 1:23.88 (0:11.34)	1200m 1:12.54 (0:11.68)	1000m 1:00.86 (0:11.88)	800m 0:48.98 (0:11.95)	600m 0:37.03 (0:12.20)	400m 0:24.83 (0:12.06)	Last 600m 0:37.03	
Rank	TAB	Horse/Jockey	Barrier	Top Speed [km/h]	Fastest Section									Distance Travelled [m]
1	15	IVERSON	15	63.3	0:11.56	1:37.85 [1]	1:23.45 [7]	1:11.89 [6]	1:00.09 [6]	0:48.14 [5]	0:36.39 [5]	0:24.54 [4]	0:36.39	
		Bailey Wheeler		1400m	1400m	(0:14.40)	(0:11.56)	(0:11.80)	(0:11.95)	(0:11.75)	(0:11.85)	(0:11.77)		
2	11	MAHAGONI	11	63.5	0:11.51	1:38.25 [2]	1:24.05 [4]	1:12.54 [4]	1:00.80 [4]	0:48.80 [4]	0:37.02 [4]	0:25.19 [2]	0:37.02	-2
		Vlad Duric		1400m	1400m	(0:14.20)	(0:11.51)	(0:11.74)	(0:12.00)	(0:11.78)	(0:11.83)	(0:12.02)		
3	8	RISING PACIFIC	8	63.5	0:11.61	1:38.36 [3]	1:23.76 [9]	1:12.15 [9]	1:00.34 [7]	0:48.38 [7]	0:36.55 [8]	0:24.86 [6]	0:36.55	-3
		James Orman		600m	1400m	(0:14.60)	(0:11.61)	(0:11.81)	(0:11.96)	(0:11.83)	(0:11.69)	(0:11.89)		
4	13	A DEEL OF HUMOUR	13	63.4	0:11.61	1:38.67 [4]	1:23.82 [12]	1:12.00 [13]	1:00.12 [12]	0:47.91 [13]	0:36.30 [12]	0:24.63 [12]	0:36.30	-3
		Anthony Allen		1200m	800m	(0:14.85)	(0:11.82)	(0:11.88)	(0:12.21)	(0:11.61)	(0:11.67)	(0:11.89)		
5	12	RATIONS	12	63.5	0:11.66	1:38.75 [5]	1:24.28 [8]	1:12.62 [8]	1:00.70 [8]	0:48.69 [8]	0:36.96 [7]	0:25.24 [7]	0:36.96	+3
		Jim Byrne		1400m	1400m	(0:14.47)	(0:11.66)	(0:11.92)	(0:12.01)	(0:11.73)	(0:11.72)	(0:12.03)		
6	14	ELLA TE AMA	14	63.9	0:11.53	1:38.77 [6]	1:24.75 [2]	1:13.22 [3]	1:01.44 [3]	0:49.43 [3]	0:37.61 [3]	0:25.39 [5]	0:37.61	-4
		Andrew Mallyon		1400m	1400m	(0:14.02)	(0:11.53)	(0:11.78)	(0:12.01)	(0:11.82)	(0:12.22)	(0:12.13)		
7	4	BROOKHAVEN	4	63.5	0:11.63	1:38.88 [7]	1:24.02 [13]	1:12.31 [12]	1:00.30 [13]	0:48.23 [12]	0:36.47 [13]	0:24.68 [13]	0:36.47	+0
		Damien Thornton		1400m	400m	(0:14.86)	(0:11.71)	(0:12.01)	(0:12.07)	(0:11.76)	(0:11.79)	(0:11.63)		
8	10	ENUFF HE SAID	10	63.4	0:11.68	1:38.91 [8]	1:24.25 [10]	1:12.57 [10]	1:00.56 [10]	0:48.48 [11]	0:36.63 [11]	0:24.94 [10]	0:36.63	+2
		Robbie Dolan		600m	1400m	(0:14.66)	(0:11.68)	(0:12.01)	(0:12.08)	(0:11.85)	(0:11.69)	(0:11.79)		
9	9	WINSTON SMURFHILL	9	65.7	0:11.20	1:39.00 [9]	1:24.83 [3]	1:13.63 [2]	1:01.78 [2]	0:49.75 [2]	0:37.92 [2]	0:25.89 [3]	0:37.92	+0
		Nikita Beriman		1400m	1400m	(0:14.17)	(0:11.20)	(0:11.85)	(0:12.03)	(0:11.83)	(0:12.03)	(0:12.22)		
10	16	CLASSIQUE GAL	16	63.5	0:11.76	1:39.67 [10]	1:24.91 [11]	1:13.15 [11]	1:01.20 [11]	0:49.33 [10]	0:37.54 [10]	0:25.67 [11]	0:37.54	-3
		Samantha Collett		Overall	1400m	(0:14.76)	(0:11.76)	(0:11.95)	(0:11.87)	(0:11.79)	(0:11.87)	(0:12.11)		

Scratched: Solar Apex (#2), He's Heaven (#7), Wairere Falls (#1)

Report Created: Sat 6 April 2024 16:39 GMT+10 (Note: Timing is based on position data)

[] Ranking at each section and finish .:-..- No data available at this section

No data available

NA

SCN Saddle cloth number
DNF Did not finish

DNT Did not finish

DNT Did not track



Page 1/17



Race 9: LADBROKES ODDS SURGE Class 6 Handicap - 1600m



06 April 2024 - 16:28

Track Rating: Soft 6, Weather: Overcast, Rail Position: +4.5 Entire

Sectio Field 1		5				Overall 1:37.85 (0:13.97)	1400m 1:23.88 (0:11.34)	1200m 1:12.54 (0:11.68)	1000m 1:00.86 (0:11.88)	800m 0:48.98 (0:11.95)	600m 0:37.03 (0:12.20)	400m 0:24.83 (0:12.06)	Last 600m 0:37.03	
Rank	TAE	3 Horse/Jockey	Barrier	Top Speed [km/h]	Fastest Section									Distance Travelled [m]
11	3	THE DROVER	3	64.6	0:11.34	1:39.68 [11]	1:25.71 [1]	1:14.37 [1]	1:02.69 [1]	0:50.81 [1]	0:38.86 [1]	0:26.66 [1]	0:38.86	-2
		Cejay Graham		1400m	1400m	(0:13.97)	(0:11.34)	(0:11.68)	(0:11.88)	(0:11.95)	(0:12.20)	(0:12.60)		
12	6	HOLSTEIN	6	64.2	0:11.63	1:39.81 [12]	1:25.58 [5]	1:13.95 [5]	1:02.12 [5]	0:50.07 [6]	0:38.31 [6]	0:26.24 [8]	0:38.31	+3
		Martin Harley		1400m	1400m	(0:14.23)	(0:11.63)	(0:11.83)	(0:12.05)	(0:11.76)	(0:12.07)	(0:12.32)		
13	5	HYDE	5	64.0	0:11.74	1:39.87 [13]	1:25.52 [6]	1:13.77 [7]	1:01.65 [9]	0:49.54 [9]	0:37.80 [9]	0:26.05 [9]	0:37.80	+3
		Ryan Maloney		Overall	800m	(0:14.35)	(0:11.75)	(0:12.12)	(0:12.11)	(0:11.74)	(0:11.75)	(0:12.05)		

Scratched: Solar Apex (#2), He's Heaven (#7), Wairere Falls (#1)

Report Created: Sat 6 April 2024 16:39 GMT+10

[] Ranking at each section and finish .:-..- No data available at this section

No data available

NA

SCN Saddle cloth number
DNF Did not finish
DNT Did not track

(Note: Timing is based on position data)





Race 9: LADBROKES ODDS SURGE Class 6 Handicap - 1600m

06 April 2024 - 16:28



Track Rating: Soft 6, Weather: Overcast, Rail Position: +4.5 Entire

Section	200m	Last 600m
Field Times	0:12.77	0:37.03
	(0:12.77)	

Rank	TAB	Horse/Jockey	Barrier	Top Speed [km/h]	Fastest Section		Margin		Distance Travelled [m]
1	15	IVERSON	15	63.3	0:11.56	0:12.77 [1]	1:37.85	0:36.39	
		Bailey Wheeler		1400m	1400m	(0:12.77)			
2	11	MAHAGONI	11	63.5	0:11.51	0:13.17 [2]	2.39L	0:37.02	-2
		Vlad Duric		1400m	1400m	(0:13.17)			
3	8	RISING PACIFIC	8	63.5	0:11.61	0:12.97 [4]	3.04L	0:36.55	-3
		James Orman		600m	1400m	(0:12.97)			
4	13	A DEEL OF HUMOUR	13	63.4	0:11.61	0:12.74 [12]	4.84L	0:36.30	-3
		Anthony Allen		1200m	800m	(0:12.74)			
5	12	RATIONS	12	63.5	0:11.66	0:13.21 [6]	5.3L	0:36.96	+3
		Jim Byrne		1400m	1400m	(0:13.21)			
6	14	ELLA TE AMA	14	63.9	0:11.53	0:13.26 [5]	5.44L	0:37.61	-4
		Andrew Mallyon		1400m	1400m	(0:13.26)			
7	4	BROOKHAVEN	4	63.5	0:11.63	0:13.05 [9]	6.09L	0:36.47	+0
		Damien Thornton		1400m	400m	(0:13.05)			
8	10	ENUFF HE SAID	10	63.4	0:11.68	0:13.15 [8]	6.28L	0:36.63	+2
		Robbie Dolan		600m	1400m	(0:13.15)			
9	9	WINSTON SMURFHILL	9	65.7	0:11.20	0:13.67 [3]	6.76L	0:37.92	+0
		Nikita Beriman		1400m	1400m	(0:13.67)			
10	16	CLASSIQUE GAL	16	63.5	0:11.76	0:13.56 [13]	10.74L	0:37.54	-3
		Samantha Collett		Overall	1400m	(0:13.56)			

Scratched: Solar Apex (#2), He's Heaven (#7), Wairere Falls (#1)

Report Created: Sat 6 April 2024 16:39 GMT+10 (Note: Timing is based on position data)

[] Ranking at each section and finish .:-..- No data available at this section

NA

No data available at this section No data available

SCN Saddle cloth number
DNF Did not finish
DNT Did not track



Page 3/1



Race 9: LADBROKES ODDS SURGE Class 6 Handicap - 1600m

06 April 2024 - 16:28



Track Rating: Soft 6, Weather: Overcast, Rail Position: +4.5 Entire

Section		200m	Last 600m
Field Times		0:12.77 (0:12.77)	0:37.03
Rank TAB Horse/Jockey	Barrier Top Speed Fastest	Margin	Dis Trave

Rank	IAB	B Horse/Jockey	Barrier	[km/h]	Section		wargin			Travelled [m]
11	3	THE DROVER	3	64.6	0:11.34	0:14.06 [7]	10.76L		0:38.86	-2
		Cejay Graham		1400m	1400m	(0:14.06)				
12	6	HOLSTEIN	6	64.2	0:11.63	0:13.92 [11]	11.55L		0:38.31	+3
		Martin Harley		1400m	1400m	(0:13.92)				
13	5	HYDE	5	64.0	0:11.74	0:14.00 [10]	11.9L		0:37.80	+3
		Ryan Maloney		Overall	800m	(0:14.00)				

Scratched: Solar Apex (#2), He's Heaven (#7), Wairere Falls (#1)

Report Created: Sat 6 April 2024 16:39 GMT+10 (Note: Timing is based on position data)

Ranking at each section and finish No data available at this section No data available

[]

NA

SCN Saddle cloth number
DNF Did not finish
DNT Did not track





Horse/Jockey Name	Iverson
Final Rank	1
Fastest Section Time (Section)	0:11.56 (1400m)
Top Speed [km/h] (Section)	63.3 (1400m)
Race State	Finished



Race 9: LADBROKES ODDS SURGE Class 6 Handicap - 1600m

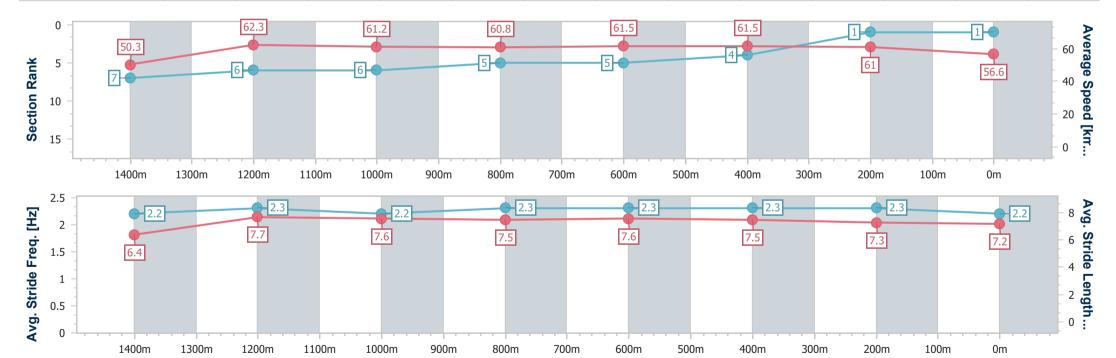


06 April 2024 - 16:28

Track Rating: Soft 6, Weather: Overcast, Rail Position: +4.5 Entire RACIN

	BRISBANE
altiani IAF Futina	RACING CLUB

Section	Overall	1400m	1200m	1000m	800m	600m	400m	200m			
Section Times	1:37.85 [1] (0:14.40)	1:23.45 [7] (0:11.56)	1:11.89 [6] (0:11.80)	1:00.09 [6] (0:11.95)	0:48.14 [5] (0:11.75)	0:36.39 [5] (0:11.85)	0:24.54 [4] (0:11.77)	0:12.77 [1] (0:12.77)			
Average Speed [km/h]	50.3	62.3	61.2	60.8	61.5	61.5	61.0	56.6			
Top Speed [km/h]	62.3	63.3	61.7	62.1	62.1	62.4	62.8	59.1			
Avg. Dist. to Rail [m]	3.8	1.2	2.0	1.9	0.8	2.5	6.4	5.9			
Avg. Stride Freq. [Hz]	2.2	2.3	2.2	2.3	2.3	2.3	2.3	2.2			
Avg. Stride Length [m]	6.4	7.7	7.6	7.5	7.6	7.5	7.3	7.2			



Report Created: Sat 6 April 2024 16:39 GMT+10

[] Ranking at each section and finish

-:--.- No data available at this section

No data available

NA



Page 5/17



Horse/Jockey Name	Mahagoni
Final Rank	2
Fastest Section Time (Section)	0:11.51 (1400m)
Top Speed [km/h] (Section)	63.5 (1400m)
Race State	Finished



Race 9: LADBROKES ODDS SURGE Class 6 Handicap - 1600m

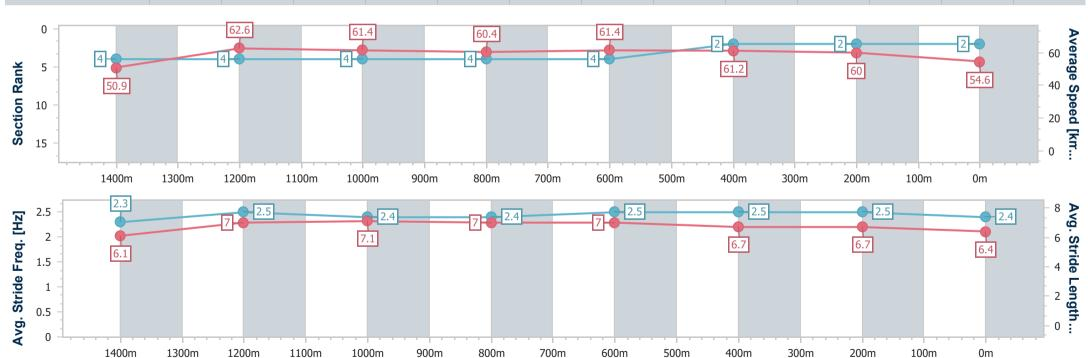


06 April 2024 - 16:28

Track Rating: Soft 6, Weather: Overcast, Rail Position: +4.5 Entire

BRISBANE

Section	Overall	1400m	1200m	1000m	800m	600m	400m	200m			
Section Times	1:38.25 [2] (0:14.20)	1:24.05 [4] (0:11.51)	1:12.54 [4] (0:11.74)	1:00.80 [4] (0:12.00)	0:48.80 [4] (0:11.78)	0:37.02 [4] (0:11.83)	0:25.19 [2] (0:12.02)	0:13.17 [2] (0:13.17)			
Average Speed [km/h]	50.9	62.6	61.4	60.4	61.4	61.2	60.0	54.6			
Top Speed [km/h]	62.9	63.5	62.8	62.1	62.1	62.0	61.9	57.9			
Avg. Dist. to Rail [m]	6.5	2.3	2.2	1.2	0.6	1.6	4.0	4.6			
Avg. Stride Freq. [Hz]	2.3	2.5	2.4	2.4	2.5	2.5	2.5	2.4			
Avg. Stride Length [m]	6.1	7.0	7.1	7.0	7.0	6.7	6.7	6.4			



Report Created: Sat 6 April 2024 16:39 GMT+10

[] Ranking at each section and finish

No data available at this section -0----

No data available

NA

Page 6/17



Horse/Jockey Name	Rising Pacific
Final Rank	3
Fastest Section Time (Section)	0:11.61 (1400m)
Top Speed [km/h] (Section)	63.5 (600m)
Race State	Finished



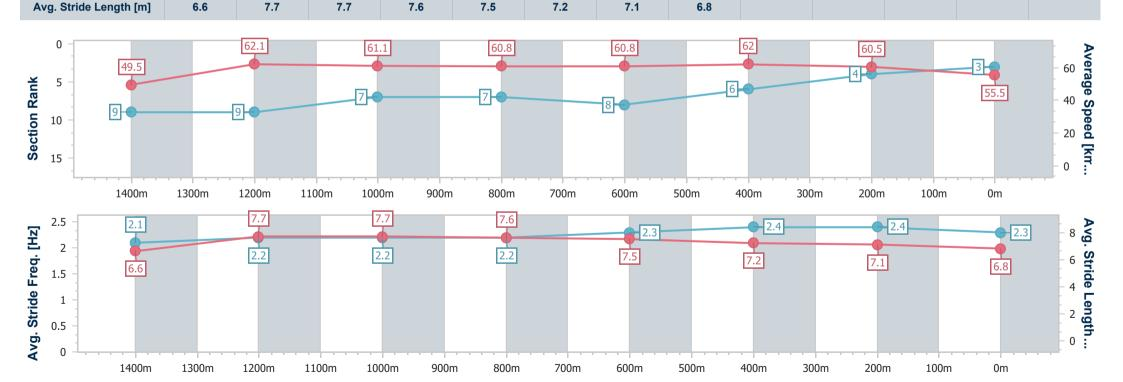
Race 9: LADBROKES ODDS SURGE Class 6 Handicap - 1600m



06 April 2024 - 16:28

BRISBANE RACING CLUB Track Rating: Soft 6, Weather: Overcast, Rail Position: +4.5 Entire

Overall 1400m 1200m 1000m 800m 600m 400m 200m **Section Section Times** 1:38.36 [3] 1:23.76 [9] 1:12.15 [9] 1:00.34 [7] 0:48.38 [7] 0:36.55 [8] 0:24.86 [6] 0:12.97 [4] (0:14.60) (0:11.61)(0:11.96) $(0:11.8\overline{3})$ (0:11.69)(0:11.89)(0:12.97) (0:11.81)Average Speed [km/h] 49.5 62.1 61.1 60.8 60.8 62.0 55.5 60.5 Top Speed [km/h] 63.2 62.6 62.0 62.1 61.8 63.5 63.4 58.2 Avg. Dist. to Rail [m] 5.2 2.2 2.2 1.4 0.9 0.7 2.1 1.9 Avg. Stride Freq. [Hz] 2.2 2.2 2.3 2.4 2.1 2.2 2.4 2.3



Report Created: Sat 6 April 2024 16:39 GMT+10

[] Ranking at each section and finish

No data available at this section

No data available NA

-:----





Horse/Jockey Name A Deel Of Humour Final Rank 4 Fastest Section Time (Section) 0:11.61 (800m) Top Speed [km/h] (Section) 63.4 (1200m) Race State Finished



Eagle Farm QLD Professional

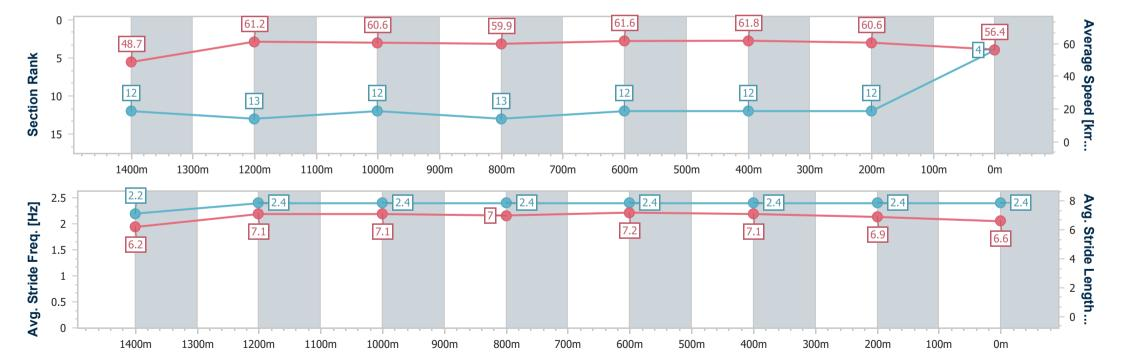
Race 9: LADBROKES ODDS SURGE Class 6 Handicap - 1600m



06 April 2024 - 16:28

Track Rating: Soft 6, Weather: Overcast, Rail Position: +4.5 Entire RACING CLUB

Section	Overall	1400m	1200m	1000m	800m	600m	400m	200m			
Section Times	1:38.67 [4] (0:14.85)	1:23.82 [12] (0:11.82)	1:12.00 [13] (0:11.88)	1:00.12 [12] (0:12.21)	0:47.91 [13] (0:11.61)	0:36.30 [12] (0:11.67)	0:24.63 [12] (0:11.89)	0:12.74 [12] (0:12.74)			
Average Speed [km/h]	48.7	61.2	60.6	59.9	61.6	61.8	60.6	56.4			
Top Speed [km/h]	61.8	61.9	63.4	61.7	63.3	63.1	62.6	58.9			
Avg. Dist. to Rail [m]	11.0	4.5	3.9	2.3	1.1	1.5	8.3	8.9			
Avg. Stride Freq. [Hz]	2.2	2.4	2.4	2.4	2.4	2.4	2.4	2.4			
Avg. Stride Length [m]	6.2	7.1	7.1	7.0	7.2	7.1	6.9	6.6			



Report Created: Sat 6 April 2024 16:39 GMT+10

[] Ranking at each section and finish

-:--.- No data available at this section

NA No data available



Page 8/17



Horse/Jockey Name Rations Final Rank 5 Fastest Section Time (Section) 0:11.66 (1400m) Top Speed [km/h] (Section) 63.5 (1400m) Race State Finished



Eagle Farm QLD Professional

Race 9: LADBROKES ODDS SURGE Class 6 Handicap - 1600m

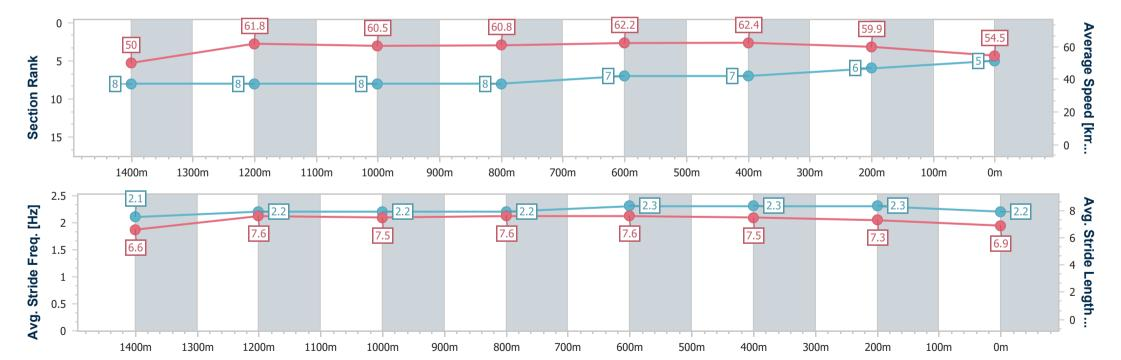


06 April 2024 - 16:28

Track Rating: Soft 6, Weather: Overcast, Rail Position: +4.5 Entire

BRISBANE RACING CLUB

Section	Overall	1400m	1200m	1000m	800m	600m	400m	200m			
Section Times	1:38.75 [5] (0:14.47)	1:24.28 [8] (0:11.66)	1:12.62 [8] (0:11.92)	1:00.70 [8] (0:12.01)	0:48.69 [8] (0:11.73)	0:36.96 [7] (0:11.72)	0:25.24 [7] (0:12.03)	0:13.21 [6] (0:13.21)			
Average Speed [km/h]	50.0	61.8	60.5	60.8	62.2	62.4	59.9	54.5			
Top Speed [km/h]	63.2	63.5	61.6	62.3	62.6	63.1	61.8	57.2			
Avg. Dist. to Rail [m]	6.0	3.2	3.4	3.0	2.5	3.4	6.6	7.6			
Avg. Stride Freq. [Hz]	2.1	2.2	2.2	2.2	2.3	2.3	2.3	2.2			
Avg. Stride Length [m]	6.6	7.6	7.5	7.6	7.6	7.5	7.3	6.9			



Report Created: Sat 6 April 2024 16:39 GMT+10

[] Ranking at each section and finish

-:--- No data available at this section

NA No data available



Page 9/17



Horse/Jockey Name	Ella Te Ama
Final Rank	6
Fastest Section Time (Section)	0:11.53 (1400m)
Top Speed [km/h] (Section)	63.9 (1400m)
Race State	Finished



Race 9: LADBROKES ODDS SURGE Class 6 Handicap - 1600m

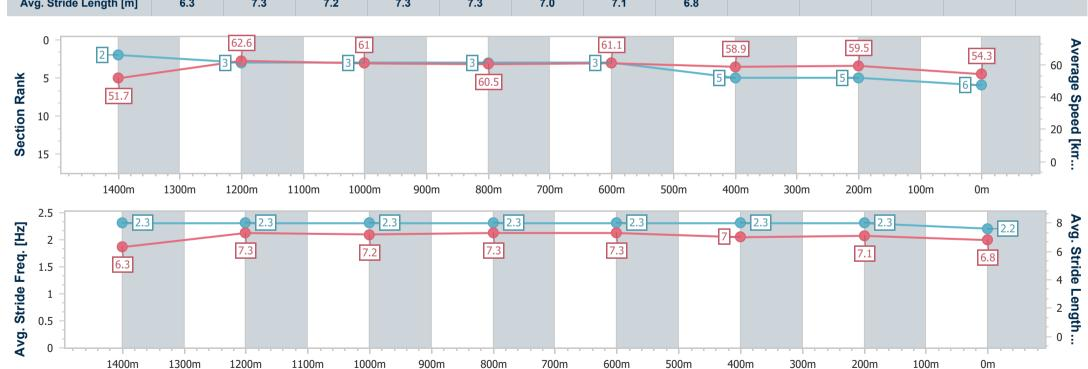


06 April 2024 - 16:28

Track Rating: Soft 6, Weather: Overcast, Rail Position: +4.5 Entire

BRISBANE

Section	Overall	1400m	1200m	1000m	800m	600m	400m	200m			
Section Times	1:38.77 [6] (0:14.02)	1:24.75 [2] (0:11.53)	1:13.22 [3] (0:11.78)	1:01.44 [3] (0:12.01)	0:49.43 [3] (0:11.82)	0:37.61 [3] (0:12.22)	0:25.39 [5] (0:12.13)	0:13.26 [5] (0:13.26)			
Average Speed [km/h]	51.7	62.6	61.0	60.5	61.1	58.9	59.5	54.3			
Top Speed [km/h]	63.0	63.9	62.3	61.7	62.4	59.7	60.4	57.6			
Avg. Dist. to Rail [m]	2.7	1.7	2.5	1.1	0.6	0.7	1.1	0.9			
Avg. Stride Freq. [Hz]	2.3	2.3	2.3	2.3	2.3	2.3	2.3	2.2			
Avg. Stride Length [m]	6.3	7.3	7.2	7.3	7.3	7.0	7.1	6.8			



Report Created: Sat 6 April 2024 16:39 GMT+10

[] Ranking at each section and finish

No data available at this section -0----

No data available NA



Page 10/17



Horse/Jockey Name Brookhaven 7 **Final Rank Fastest Section Time (Section)** 0:11.63 (400m) Top Speed [km/h] (Section) 63.5 (1400m) Race State Finished



Eagle Farm QLD Professional

Race 9: LADBROKES ODDS SURGE Class 6 Handicap - 1600m



06 April 2024 - 16:28

Track Rating: Soft 6, Weather: Overcast, Rail Position: +4.5 Entire $\frac{R \ A \ C \ I \ N \ G \ C \ L \ U \ B}{R \ A \ C \ I \ N \ G \ C \ L \ U \ B}$

BRISBANE

	1:38.88 [7] (0:14.86)	1:24.02 [13] (0:11.71)	1:12.31 [12] (0:12.01)	1:00.30 [13] (0:12.07)	0:48.23 [12] (0:11.76)	0:36.47 [13] (0:11.79)	0:24.68 [13] (0:11.63)	0:13.05 [9] (0:13.05)					
verage Speed [km/		61.7	60.2	60.4	61.5	61.2	62.0	55.2					
Top Speed [km/h]	60.9	63.5	60.9	61.5	63.0	62.8	63.4	59.0					
Avg. Dist. to Rail [m	9.6	4.0	3.4	2.6	1.3	0.5	1.6	2.1					
vg. Stride Freq. [H	:] 2.1	2.2	2.2	2.2	2.2	2.2	2.2	2.1					
vg. Stride Length [ı	n] 6.5	7.5	7.4	7.5	7.8	7.7	7.7	7.2					
5 - 48.7 10 - 13		12	113		12		13		13	9		55.2	- 60 - 40 - 20 - 0
1400	n 1300m	1200m 1	100m 100	0m 900m	800m	700m	600m	500m 4	400m 300)m 200m	100m	0m	
2 - 1.5 - 6.5 1 - 0.5 -	2.1	7.5	7	2.2	7.5	2.2	7.8		7.7	7.7	2.2	7.2	- 8 - 6 - 4 - 2 - 0

Report Created: Sat 6 April 2024 16:39 GMT+10

1300m

1200m

1100m

1000m

900m

800m

700m

600m

500m

400m

300m

200m

[] Ranking at each section and finish

No data available at this section -:----

NA

1400m

No data available



100m

0m

Page 11/17



Horse/Jockey Name **Enuff He Said Final Rank Fastest Section Time (Section)** 0:11.68 (1400m) Top Speed [km/h] (Section) 63.4 (600m) Race State Finished



Eagle Farm QLD Professional

Race 9: LADBROKES ODDS SURGE Class 6 Handicap - 1600m

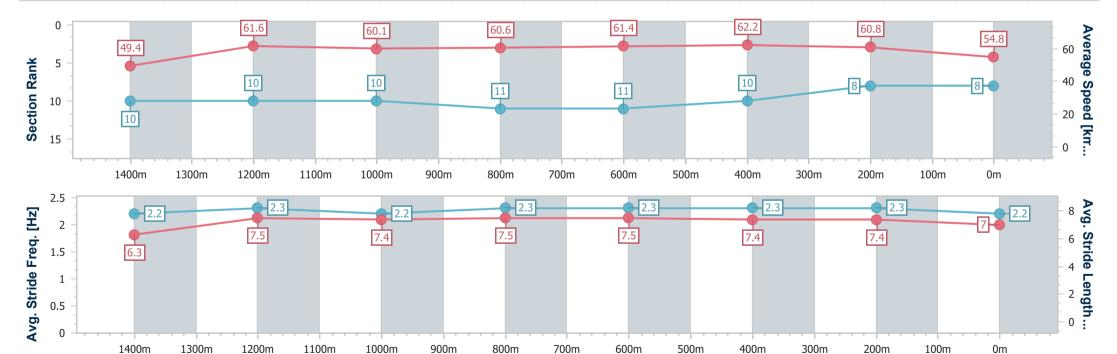


06 April 2024 - 16:28

Track Rating: Soft 6, Weather: Overcast, Rail Position: +4.5 Entire

BRISBANE RACING CLUB

Section	Overall	1400m	1200m	1000m	800m	600m	400m	200m			
Section Times	1:38.91 [8] (0:14.66)	1:24.25 [10] (0:11.68)	1:12.57 [10] (0:12.01)	1:00.56 [10] (0:12.08)	0:48.48 [11] (0:11.85)	0:36.63 [11] (0:11.69)	0:24.94 [10] (0:11.79)	0:13.15 [8] (0:13.15)			
Average Speed [km/h]	49.4	61.6	60.1	60.6	61.4	62.2	60.8	54.8			
Top Speed [km/h]	61.2	63.4	61.3	61.2	62.3	63.4	62.8	58.9			
Avg. Dist. to Rail [m]	8.2	3.7	3.3	2.9	2.5	1.8	4.8	5.6			
Avg. Stride Freq. [Hz]	2.2	2.3	2.2	2.3	2.3	2.3	2.3	2.2			
Avg. Stride Length [m]	6.3	7.5	7.4	7.5	7.5	7.4	7.4	7.0			



Report Created: Sat 6 April 2024 16:39 GMT+10

[] Ranking at each section and finish

No data available at this section -:----

NA No data available



Page 12/17



Horse/Jockey Name	Winston Smurfhill
Final Rank	9
Fastest Section Time (Section)	0:11.20 (1400m)
Top Speed [km/h] (Section)	65.7 (1400m)
Race State	Finished



Race 9: LADBROKES ODDS SURGE Class 6 Handicap - 1600m

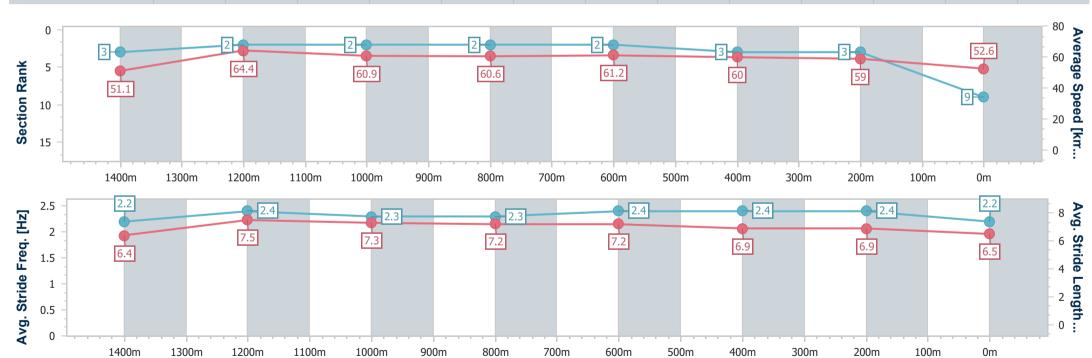


06 April 2024 - 16:28

Track Rating: Soft 6, Weather: Overcast, Rail Position: +4.5 Entire

В	К	1.5	B	Α	N	1	t
R	A C	IN	G	- C	I	IJ	B

Section	Overall	1400m	1200m	1000m	800m	600m	400m	200m			
Section Times	1:39.00 [9] (0:14.17)	1:24.83 [3] (0:11.20)	1:13.63 [2] (0:11.85)	1:01.78 [2] (0:12.03)	0:49.75 [2] (0:11.83)	0:37.92 [2] (0:12.03)	0:25.89 [3] (0:12.22)	0:13.67 [3] (0:13.67)			
Average Speed [km/h]	51.1	64.4	60.9	60.6	61.2	60.0	59.0	52.6			
Top Speed [km/h]	63.6	65.7	62.2	62.8	62.8	62.0	61.0	55.6			
Avg. Dist. to Rail [m]	11.8	3.9	3.1	2.1	1.2	1.1	3.4	3.8			
Avg. Stride Freq. [Hz]	2.2	2.4	2.3	2.3	2.4	2.4	2.4	2.2			
Avg. Stride Length [m]	6.4	7.5	7.3	7.2	7.2	6.9	6.9	6.5			



Report Created: Sat 6 April 2024 16:39 GMT+10

[] Ranking at each section and finish

-:--- No data available at this section **NA** No data available





Horse/Jockey Name Classique Gal Final Rank 10 Fastest Section Time (Section) Top Speed [km/h] (Section) 63.5 (Overall) Race State Finished



Eagle Farm QLD Professional

Race 9: LADBROKES ODDS SURGE Class 6 Handicap - 1600m

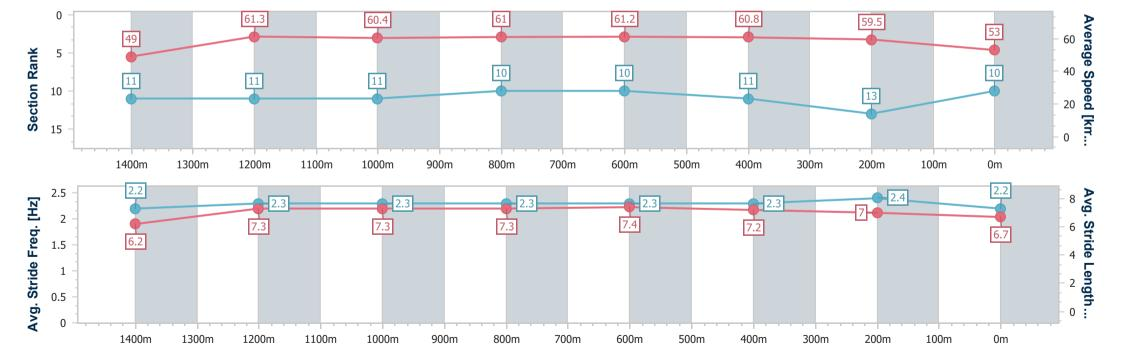


06 April 2024 - 16:28

Track Rating: Soft 6, Weather: Overcast, Rail Position: +4.5 Entire

BRISBANE RACING CLUB

Section	Overall	1400m	1200m	1000m	800m	600m	400m	200m		
Section Times	1:39.67 [10] (0:14.76)	1:24.91 [11] (0:11.76)	1:13.15 [11] (0:11.95)	1:01.20 [11] (0:11.87)	0:49.33 [10] (0:11.79)	0:37.54 [10] (0:11.87)	0:25.67 [11] (0:12.11)	0:13.56 [13] (0:13.56)		
Average Speed [km/h]	49.0	61.3	60.4	61.0	61.2	60.8	59.5	53.0		
Top Speed [km/h]	63.5	62.0	61.2	62.4	62.3	61.8	61.0	56.8		
Avg. Dist. to Rail [m]	7.0	2.9	2.3	1.4	0.3	0.2	0.4	2.2		
Avg. Stride Freq. [Hz]	2.2	2.3	2.3	2.3	2.3	2.3	2.4	2.2		
Avg. Stride Length [m]	6.2	7.3	7.3	7.3	7.4	7.2	7.0	6.7		



Report Created: Sat 6 April 2024 16:39 GMT+10

[] Ranking at each section and finish

-:--- No data available at this section

NA No data available



Page 14/17



Horse/Jockey Name	The Drover
Final Rank	11
Fastest Section Time (Section)	0:11.34 (1400m)
Top Speed [km/h] (Section)	64.6 (1400m)
Race State	Finished



Race 9: LADBROKES ODDS SURGE Class 6 Handicap - 1600m

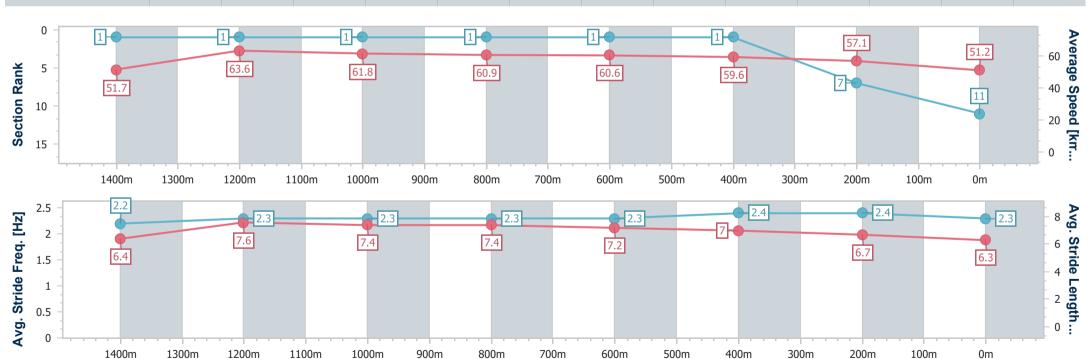


06 April 2024 - 16:28

Track Rating: Soft 6, Weather: Overcast, Rail Position: +4.5 Entire

	BRISBANE	
altiani 14 F Futina	RACING CLUB	

Section	Overall	1400m	1200m	1000m	800m	600m	400m	200m			
Section Times	1:39.68 [11] (0:13.97)	1:25.71 [1] (0:11.34)	1:14.37 [1] (0:11.68)	1:02.69 [1] (0:11.88)	0:50.81 [1] (0:11.95)	0:38.86 [1] (0:12.20)	0:26.66 [1] (0:12.60)	0:14.06 [7] (0:14.06)			
Average Speed [km/h]	51.7	63.6	61.8	60.9	60.6	59.6	57.1	51.2			
Top Speed [km/h]	63.3	64.6	63.5	61.9	62.5	60.3	60.5	54.4			
Avg. Dist. to Rail [m]	4.8	2.7	2.1	1.4	1.4	1.9	1.3	0.3			
Avg. Stride Freq. [Hz]	2.2	2.3	2.3	2.3	2.3	2.4	2.4	2.3			
Avg. Stride Length [m]	6.4	7.6	7.4	7.4	7.2	7.0	6.7	6.3			



Report Created: Sat 6 April 2024 16:39 GMT+10

[] Ranking at each section and finish

No data available at this section

NA No data available

-0----



Page 15/17



Horse/Jockey Name	Holstein
Final Rank	12
Fastest Section Time (Section)	0:11.63 (1400m)
Top Speed [km/h] (Section)	64.2 (1400m)
Race State	Finished



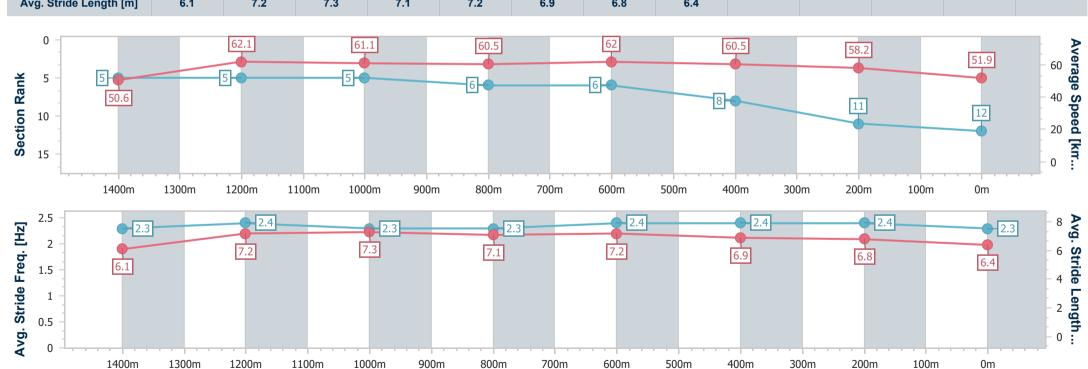
Race 9: LADBROKES ODDS SURGE Class 6 Handicap - 1600m



06 April 2024 - 16:28

Track Rating: Soft 6, Weather: Overcast, Rail Position: +4.5 Entire RACING CLUB

Section	Overall	1400m	1200m	1000m	800m	600m	400m	200m			
Section Times	1:39.81 [12] (0:14.23)	1:25.58 [5] (0:11.63)	1:13.95 [5] (0:11.83)	1:02.12 [5] (0:12.05)	0:50.07 [6] (0:11.76)	0:38.31 [6] (0:12.07)	0:26.24 [8] (0:12.32)	0:13.92 [11] (0:13.92)			
Average Speed [km/h]	50.6	62.1	61.1	60.5	62.0	60.5	58.2	51.9			
Top Speed [km/h]	63.2	64.2	61.4	62.9	63.3	61.3	61.3	55.2			
Avg. Dist. to Rail [m]	5.2	2.8	3.7	2.9	2.3	2.9	4.1	4.0			
Avg. Stride Freq. [Hz]	2.3	2.4	2.3	2.3	2.4	2.4	2.4	2.3			
Ava. Stride Length [m]	6.1	7.2	7.3	7.1	7.2	6.9	6.8	6.4			



Report Created: Sat 6 April 2024 16:39 GMT+10

[] Ranking at each section and finish

-:--.- No data available at this section

NA No data available



Page 16/17



Horse/Jockey Name	Hyde
Final Rank	13
Fastest Section Time (Section)	0:11.74 (800m)
Top Speed [km/h] (Section)	64.0 (Overall)
Pace State	Finished



Race 9: LADBROKES ODDS SURGE Class 6 Handicap - 1600m

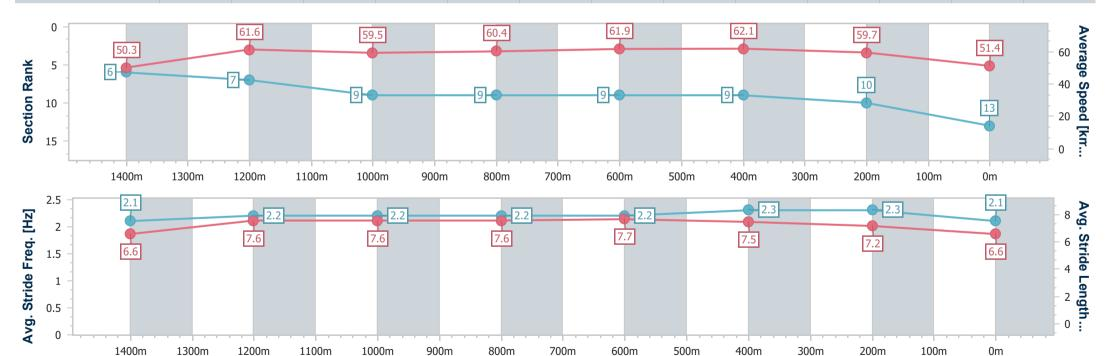


06 April 2024 - 16:28

Track Rating: Soft 6, Weather: Overcast, Rail Position: +4.5 Entire

В	R I	S	В	A	Ν	E
D	A C	I NI	C	С	1 1	I B

Section	Overall	1400m	1200m	1000m	800m	600m	400m	200m			
Section Times	1:39.87 [13] (0:14.35)	1:25.52 [6] (0:11.75)	1:13.77 [7] (0:12.12)	1:01.65 [9] (0:12.11)	0:49.54 [9] (0:11.74)	0:37.80 [9] (0:11.75)	0:26.05 [9] (0:12.05)	0:14.00 [10] (0:14.00)			
Average Speed [km/h]	50.3	61.6	59.5	60.4	61.9	62.1	59.7	51.4			
Top Speed [km/h]	64.0	63.9	60.4	61.5	62.6	63.2	62.2	56.5			
Avg. Dist. to Rail [m]	7.9	4.0	4.3	3.3	2.1	2.7	7.2	7.0			
Avg. Stride Freq. [Hz]	2.1	2.2	2.2	2.2	2.2	2.3	2.3	2.1			
Avg. Stride Length [m]	6.6	7.6	7.6	7.6	7.7	7.5	7.2	6.6			



Report Created: Sat 6 April 2024 16:39 GMT+10

[] Ranking at each section and finish

-:--- No data available at this section

NA No data available



Page 17/17



Race 10: GALLOPERS SPORTS CLUB Class 6 Handicap (4YO only QTIS bonuses applicable) - 1200m

06 April 2024 - 17:14



Track Rating: Soft 6, Weather: Overcast, Rail Position: +4.5 Entire

Section Field		S				Overall 1:12.14 (0:13.51)	1000m 0:58.63 (0:11.32)	800m 0:47.31 (0:11.51)	600m 0:35.80 (0:11.66)	400m 0:24.14 (0:11.56)	200m 0:12.58 (0:12.58)		Last 600m 0:35.80	
Rank	TAB	Horse/Jockey	Barrier	Top Speed [km/h]	Fastest Section							Margin		Distance Travelled [m]
1	1	BUBBA'S BAY	1	65.5	0:11.37	1:12.14 [1]	0:58.40 [4]	0:46.90 [4]	0:35.33 [4]	0:23.76 [4]	0:12.39 [3]	1:12.14	0:35.33	
		Bailey Wheeler		600m	400m	(0:13.74)	(0:11.50)	(0:11.57)	(0:11.57)	(0:11.37)	(0:12.39)			
2	5	MILLANE	5	64.9	0:11.30	1:12.15 [2]	0:57.86 [10]	0:46.39 [9]	0:34.97 [10]	0:23.39 [9]	0:12.09 [7]	0.06L	0:34.97	-11
		James Orman		400m	400m	(0:14.29)	(0:11.47)	(0:11.42)	(0:11.58)	(0:11.30)	(0:12.09)			
3	10	ROCKRIBBED	10	67.7	0:11.32	1:12.24 [3]	0:58.73 [1]	0:47.41 [1]	0:35.90 [1]	0:24.24 [1]	0:12.68 [1]	0.57L	0:35.90	-7
		Ryan Maloney		Overall	1000m	(0:13.51)	(0:11.32)	(0:11.51)	(0:11.66)	(0:11.56)	(0:12.68)			
4	9	OUTLAWED	9	65.6	0:11.34	1:12.27 [4]	0:58.27 [6]	0:46.79 [5]	0:35.38 [6]	0:23.79 [6]	0:12.45 [4]	0.79L	0:35.38	-10
		Vlad Duric		Overall	400m	(0:14.00)	(0:11.48)	(0:11.41)	(0:11.59)	(0:11.34)	(0:12.45)			
5	6	SIR WARWICK	6	65.1	0:11.48	1:12.51 [5]	0:58.90 [3]	0:47.40 [3]	0:35.84 [3]	0:24.25 [3]	0:12.77 [2]	2.21L	0:35.84	-9
		Martin Harley		400m	400m	(0:13.61)	(0:11.50)	(0:11.56)	(0:11.59)	(0:11.48)	(0:12.77)			
6	15	TOJAKI	15	65.7	0:11.33	1:12.57 [6]	0:58.32 [9]	0:46.75 [10]	0:35.42 [8]	0:23.78 [10]	0:12.23 [10]	2.54L	0:35.42	-2
		Robbie Dolan		800m	800m	(0:14.25)	(0:11.57)	(0:11.33)	(0:11.64)	(0:11.55)	(0:12.23)			
7	7	TICK TOCK QUEEN	7	64.7	0:11.47	1:12.76 [7]	0:58.53 [8]	0:47.06 [8]	0:35.59 [9]	0:24.05 [8]	0:12.54 [8]	3.66L	0:35.59	-7
		Angela Jones		400m	1000m	(0:14.23)	(0:11.47)	(0:11.47)	(0:11.54)	(0:11.51)	(0:12.54)			
8	11	ROLL UP	11	65.0	0:11.33	1:12.78 [8]	0:58.62 [7]	0:47.28 [6]	0:35.95 [5]	0:24.36 [5]	0:12.76 [5]	3.78L	0:35.95	-6
		Cejay Graham		1000m	800m	(0:14.16)	(0:11.34)	(0:11.33)	(0:11.59)	(0:11.60)	(0:12.76)			
9	16	THE LIONESS	16	66.1	0:11.40	1:13.18 [9]	0:59.26 [5]	0:47.67 [7]	0:36.27 [7]	0:24.55 [7]	0:12.90 [9]	6.11L	0:36.27	-2
		Samantha Collett		800m	800m	(0:13.92)	(0:11.59)	(0:11.40)	(0:11.72)	(0:11.65)	(0:12.90)			
10	2	MAXIMUM OUTPUT	2	66.1	0:11.46	1:13.43 [10]	0:59.86 [2]	0:48.35 [2]	0:36.89 [2]	0:25.25 [2]	0:13.39 [6]	7.58L	0:36.89	-10
		Kyle Wilson-Taylor		Overall	800m	(0:13.57)	(0:11.51)	(0:11.46)	(0:11.64)	(0:11.86)	(0:13.39)			

Scratched: Lady Wardell (#17), En Pointe (#12), Nashira (#3), Princess Tenko (#13), Evocator (#8)

Report Created: Sat 6 April 2024 17:27 GMT+10 (Note: Timing is based on position data)

[] Ranking at each section and finish .:-..- No data available at this section

No data available

NA

SCN Saddle cloth number
DNF Did not finish

DNF Did not finishDNT Did not track



Page 1/14



Race 10: GALLOPERS SPORTS CLUB Class 6 Handicap (4YO only QTIS bonuses applicable) - 1200m

06 April 2024 - 17:14



Track Rating: Soft 6, Weather: Overcast, Rail Position: +4.5 Entire

Section Field		s				Overall 1:12.14 (0:13.51)	1000m 0:58.63 (0:11.32)	800m 0:47.31 (0:11.51)	600m 0:35.80 (0:11.66)	400m 0:24.14 (0:11.56)	200m 0:12.58 (0:12.58)		Last 600m 0:35.80	
Rank	TAE	3 Horse/Jockey	Barrier	Top Speed [km/h]	Fastest Section							Margin		Distance Travelled [m]
11	14	MISHANI SPARTAN	14	65.1	0:11.46	1:14.08 [11]	0:59.38 [12]	0:47.73 [12]	0:36.20 [12]	0:24.74 [12]	0:12.96 [11]	11.4L	0:36.20	-10
		Tahlia Fenlon		1000m	600m	(0:14.70)	(0:11.65)	(0:11.53)	(0:11.46)	(0:11.78)	(0:12.96)			
12	4	RELEASE THE BEANS	4	64.3	0:11.44	1:15.65 [12]	1:01.09 [11]	0:49.61 [11]	0:38.17 [11]	0:26.45 [11]	0:14.52 [12]	20.65L	0:38.17	-9
		Damien Thornton		1000m	800m	(0:14.56)	(0:11.48)	(0:11.44)	(0:11.72)	(0:11.93)	(0:14.52)			

Scratched: Lady Wardell (#17), En Pointe (#12), Nashira (#3), Princess Tenko (#13), Evocator (#8)

Report Created: Sat 6 April 2024 17:27 GMT+10

[] Ranking at each section and finish

NA

No data available at this section
No data available

SCN Saddle cloth number
DNF Did not finish
DNT Did not track

(Note: Timing is based on position data)





Horse/Jockey Name	Bubba's Bay
Final Rank	1
Fastest Section Time (Section)	0:11.37 (400m)
Top Speed [km/h] (Section)	65.5 (600m)
Race State	Finished



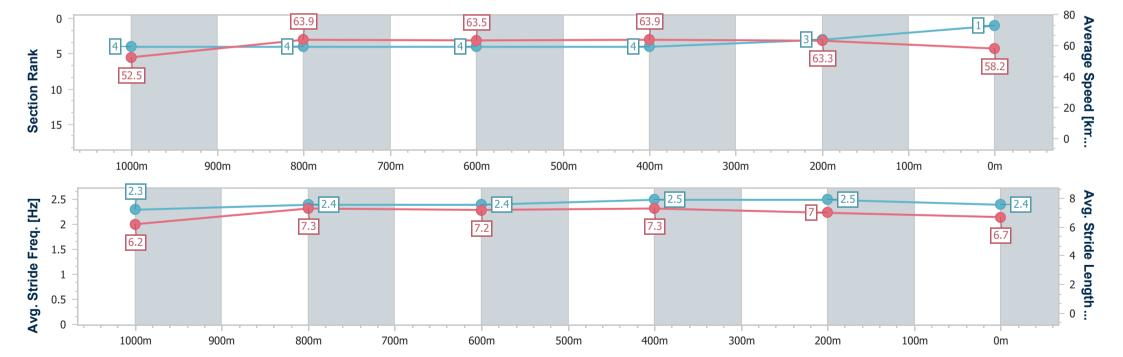
Race 10: GALLOPERS SPORTS CLUB Class 6 Handicap (4YO only QTIS bonuses applicable) - 1200m

06 April 2024 - 17:14



Track Rating: Soft 6, Weather: Overcast, Rail Position: +4.5 Entire

Section	Overall	1000m	800m	600m	400m	200m				
Section Times	1:12.14 [1] (0:13.74)	0:58.40 [4] (0:11.50)	0:46.90 [4] (0:11.57)	0:35.33 [4] (0:11.57)	0:23.76 [4] (0:11.37)	0:12.39 [3] (0:12.39)				
Average Speed [km/h]	52.5	63.9	63.5	63.9	63.3	58.2				
Top Speed [km/h]	63.7	65.1	65.2	65.5	65.4	61.3		'		
Avg. Dist. to Rail [m]	4.9	4.3	4.8	4.8	10.0	6.8				
Avg. Stride Freq. [Hz]	2.3	2.4	2.4	2.5	2.5	2.4				
Avg. Stride Length [m]	6.2	7.3	7.2	7.3	7.0	6.7				



Report Created: Sat 6 April 2024 17:27 GMT+10

[] Ranking at each section and finish

-:--- No data available at this section

NA No data available





Horse/Jockey Name	Millane
Final Rank	2
Fastest Section Time (Section)	0:11.30 (400m)
Top Speed [km/h] (Section)	64.9 (400m)
Race State	Finished



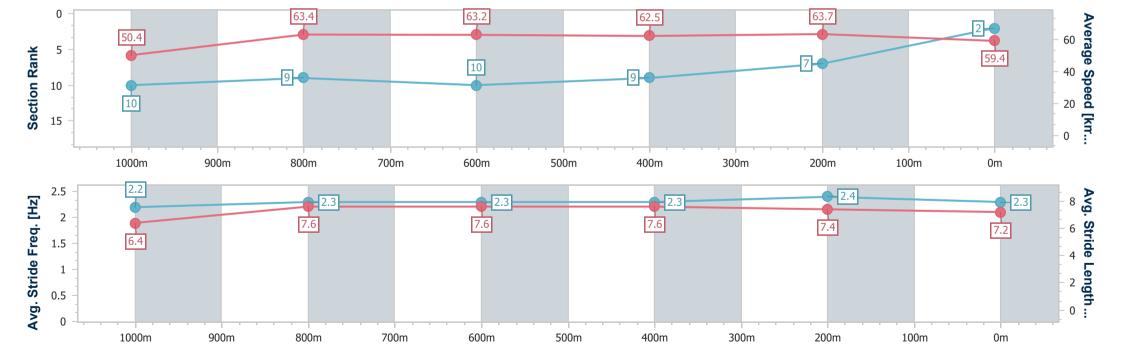
Race 10: GALLOPERS SPORTS CLUB Class 6 Handicap (4YO only QTIS bonuses applicable) - 1200m

06 April 2024 - 17:14



Track Rating: Soft 6, Weather: Overcast, Rail Position: +4.5 Entire

Section	Overall	1000m	800m	600m	400m	200m			
Section Times	1:12.15 [2] (0:14.29)	0:57.86 [10] (0:11.47)	0:46.39 [9] (0:11.42)	0:34.97 [10] (0:11.58)	0:23.39 [9] (0:11.30)	0:12.09 [7] (0:12.09)			
Average Speed [km/h]	50.4	63.4	63.2	62.5	63.7	59.4			
Top Speed [km/h]	64.7	64.1	64.6	63.0	64.9	62.3			
Avg. Dist. to Rail [m]	4.1	1.3	1.0	1.0	2.9	3.9			
Avg. Stride Freq. [Hz]	2.2	2.3	2.3	2.3	2.4	2.3			
Avg. Stride Length [m]	6.4	7.6	7.6	7.6	7.4	7.2			



Report Created: Sat 6 April 2024 17:27 GMT+10

[] Ranking at each section and finish

-:--- No data available at this section

NA No data available





Horse/Jockey Name	Rockribbed
Final Rank	3
Fastest Section Time (Section)	0:11.32 (1000m)
Top Speed [km/h] (Section)	67.7 (Overall)
Race State	Finished

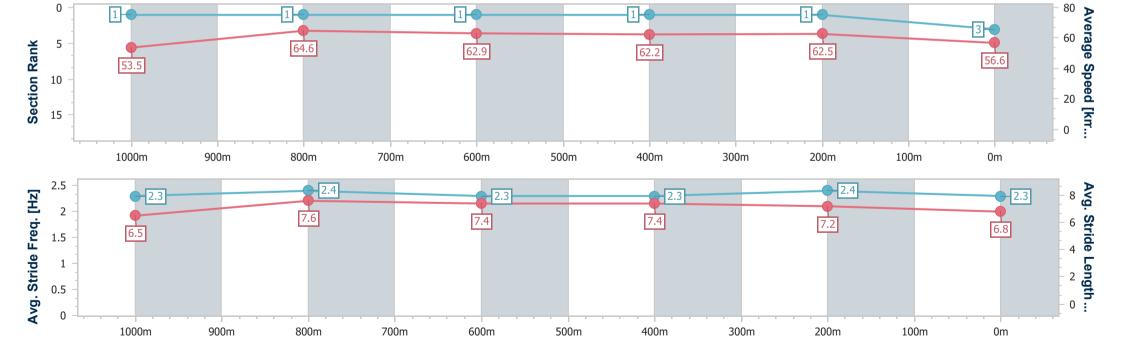


Race 10: GALLOPERS SPORTS CLUB Class 6 Handicap (4YO only QTIS bonuses applicable) - 1200m

BRISBANE RACING CLUB Track Rating: Soft 6, Weather: Overcast, Rail Position: +4.5 Entire

06 April 2024 - 17:14

Section	Overall	1000m	800m	600m	400m	200m			
Section Times	1:12.24 [3] (0:13.51)	0:58.73 [1] (0:11.32)	0:47.41 [1] (0:11.51)	0:35.90 [1] (0:11.66)	0:24.24 [1] (0:11.56)	0:12.68 [1] (0:12.68)			
Average Speed [km/h]	53.5	64.6	62.9	62.2	62.5	56.6			
Top Speed [km/h]	67.7	66.5	64.0	63.1	64.2	60.3			
Avg. Dist. to Rail [m]	3.9	3.3	1.3	1.4	8.3	7.8			
Avg. Stride Freq. [Hz]	2.3	2.4	2.3	2.3	2.4	2.3			
Avg. Stride Length [m]	6.5	7.6	7.4	7.4	7.2	6.8			



Report Created: Sat 6 April 2024 17:27 GMT+10

[] Ranking at each section and finish

No data available at this section -0----

NA No data available





Horse/Jockey Name	Outlawed
Final Rank	4
Fastest Section Time (Section)	0:11.34 (400m)
Top Speed [km/h] (Section)	65.6 (Overall)
Race State	Finished



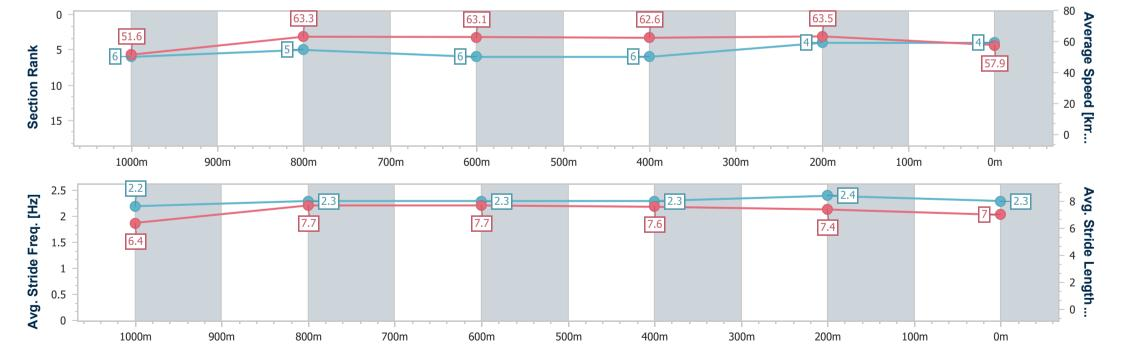
Race 10: GALLOPERS SPORTS CLUB Class 6 Handicap (4YO only QTIS bonuses applicable) - 1200m

06 April 2024 - 17:14

B R I S B A N E
RACING CLUB

Track Rating: Soft 6, Weather: Overcast, Rail Position: +4.5 Entire

Section	Overall	1000m	800m	600m	400m	200m
Section Times	1:12.27 [4] (0:14.00)	0:58.27 [6] (0:11.48)	0:46.79 [5] (0:11.41)	0:35.38 [6] (0:11.59)	0:23.79 [6] (0:11.34)	0:12.45 [4] (0:12.45)
Average Speed [km/h]	51.6	63.3	63.1	62.6	63.5	57.9
Top Speed [km/h]	65.6	64.0	64.1	64.5	65.1	60.7
Avg. Dist. to Rail [m]	1.6	1.4	0.2	2.1	8.0	7.8
Avg. Stride Freq. [Hz]	2.2	2.3	2.3	2.3	2.4	2.3
Avg. Stride Length [m]	6.4	7.7	7.7	7.6	7.4	7.0



Report Created: Sat 6 April 2024 17:27 GMT+10

[] Ranking at each section and finish

-:--- No data available at this section

NA No data available



Page 6/14



Horse/Jockey Name	Sir Warwick						
Final Rank	5						
Fastest Section Time (Section)	0:11.48 (400m)						
Top Speed [km/h] (Section)	65.1 (400m)						
Race State	Finished						



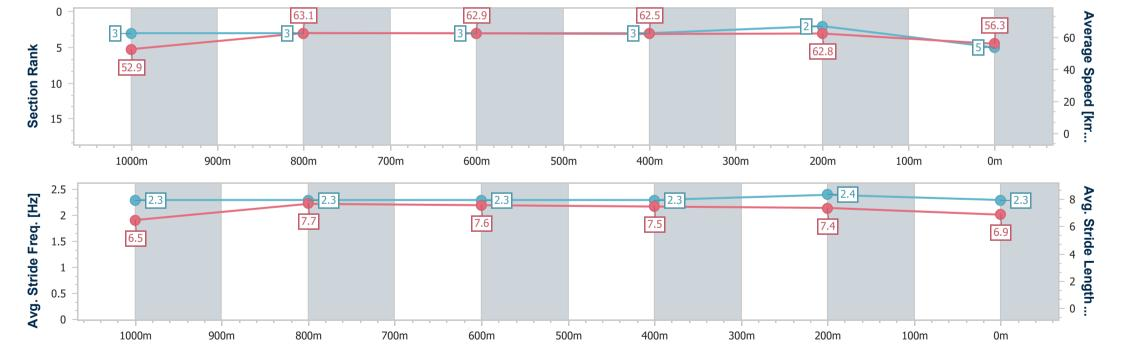
Race 10: GALLOPERS SPORTS CLUB Class 6 Handicap (4YO only QTIS bonuses applicable) - 1200m

06 April 2024 - 17:14



Track Rating: Soft 6, Weather: Overcast, Rail Position: +4.5 Entire

Section	Overall	1000m	800m	600m	400m	200m				
Section Times	1:12.51 [5] (0:13.61)	0:58.90 [3] (0:11.50)	0:47.40 [3] (0:11.56)	0:35.84 [3] (0:11.59)	0:24.25 [3] (0:11.48)	0:12.77 [2] (0:12.77)				
Average Speed [km/h]	52.9	63.1	62.9	62.5	62.8	56.3				
Top Speed [km/h]	64.4	63.9	63.7	64.6	65.1	60.2	'			
Avg. Dist. to Rail [m]	2.1	1.2	1.9	1.8	5.6	5.3				
Avg. Stride Freq. [Hz]	2.3	2.3	2.3	2.3	2.4	2.3	'			
Avg. Stride Length [m]	6.5	7.7	7.6	7.5	7.4	6.9				



Report Created: Sat 6 April 2024 17:27 GMT+10

[] Ranking at each section and finish

-:--- No data available at this section

NA No data available



Page 7/14



Horse/Jockey Name	Tojaki
Final Rank	6
Fastest Section Time (Section)	0:11.33 (800m)
Top Speed [km/h] (Section)	65.7 (800m)
Race State	Finished



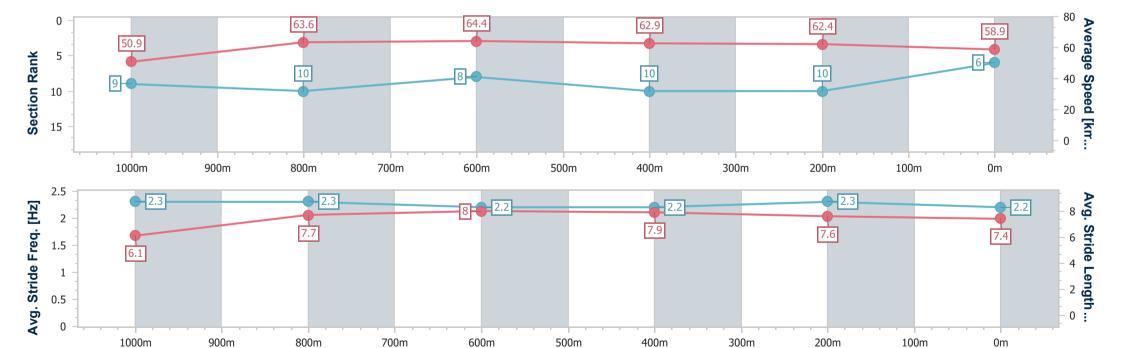
Race 10: GALLOPERS SPORTS CLUB Class 6 Handicap (4YO only QTIS bonuses applicable) - 1200m



06 April 2024 - 17:14

Track Rating: Soft 6, Weather: Overcast, Rail Position: +4.5 Entire

	Section	Overall	1000m	800m	600m	400m	200m			
	Section Times	1:12.57 [6] (0:14.25)	0:58.32 [9] (0:11.57)	0:46.75 [10] (0:11.33)	0:35.42 [8] (0:11.64)	0:23.78 [10] (0:11.55)	0:12.23 [10] (0:12.23)			
A	verage Speed [km/h]	50.9	63.6	64.4	62.9	62.4	58.9			
	Top Speed [km/h]	63.3	64.9	65.7	63.6	64.1	61.2			
A	vg. Dist. to Rail [m]	10.3	4.0	3.3	3.7	7.8	7.4			
A	vg. Stride Freq. [Hz]	2.3	2.3	2.2	2.2	2.3	2.2			
A	g. Stride Length [m]	6.1	7.7	8.0	7.9	7.6	7.4			



Report Created: Sat 6 April 2024 17:27 GMT+10

[] Ranking at each section and finish

-:--- No data available at this section **NA** No data available





Horse/Jockey Name	Tick Tock Queen
Final Rank	7
Fastest Section Time (Section)	0:11.47 (1000m)
Top Speed [km/h] (Section)	64.7 (400m)
Race State	Finished



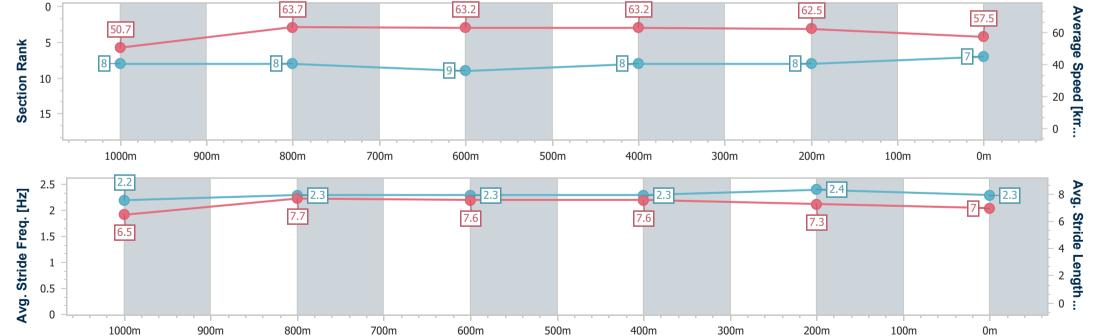
Race 10: GALLOPERS SPORTS CLUB Class 6 Handicap (4YO only QTIS bonuses applicable) - 1200m

06 April 2024 - 17:14



Track Rating: Soft 6, Weather: Overcast, Rail Position: +4.5 Entire

Section	Overall	1000m	800m	600m	400m	200m			
Section Times	1:12.76 [7] (0:14.23)	0:58.53 [8] (0:11.47)	0:47.06 [8] (0:11.47)	0:35.59 [9] (0:11.54)	0:24.05 [8] (0:11.51)	0:12.54 [8] (0:12.54)			
Average Speed [km/h]	50.7	63.7	63.2	63.2	62.5	57.5			
Top Speed [km/h]	64.0	64.2	64.0	63.7	64.7	60.6			
Avg. Dist. to Rail [m]	4.0	2.5	2.3	2.6	6.2	4.8			
Avg. Stride Freq. [Hz]	2.2	2.3	2.3	2.3	2.4	2.3			
Avg. Stride Length [m]	6.5	7.7	7.6	7.6	7.3	7.0			



Report Created: Sat 6 April 2024 17:27 GMT+10

[] Ranking at each section and finish

-:--- No data available at this section

NA No data available



Page 9/14



Horse/Jockey Name	Roll Up
Final Rank	8
Fastest Section Time (Section)	0:11.33 (800m)
Top Speed [km/h] (Section)	65.0 (1000m)
Pace State	Finished

700m

800m



Eagle Farm QLD Professional

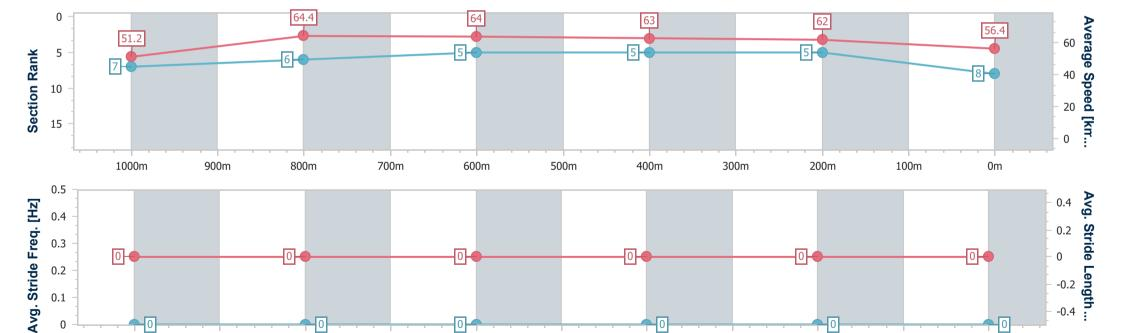
Race 10: GALLOPERS SPORTS CLUB Class 6 Handicap (4YO only QTIS bonuses applicable) - 1200m

06 April 2024 - 17:14



Track Rating: Soft 6, Weather: Overcast, Rail Position: +4.5 Entire

Section	Overall	1000m	800m	600m	400m	200m			
Section Times	1:12.78 [8] (0:14.16)	0:58.62 [7] (0:11.34)	0:47.28 [6] (0:11.33)	0:35.95 [5] (0:11.59)	0:24.36 [5] (0:11.60)	0:12.76 [5] (0:12.76)			
Average Speed [km/h]	51.2	64.4	64.0	63.0	62.0	56.4			
Top Speed [km/h]	63.6	65.0	64.4	63.9	63.6	59.9			
Avg. Dist. to Rail [m]	8.5	3.0	1.7	3.1	10.9	9.4			
Avg. Stride Freq. [Hz]	,-	,-		,-					
Avg. Stride Length [m]									



500m

400m

300m

600m

Report Created: Sat 6 April 2024 17:27 GMT+10

1000m

900m

[] Ranking at each section and finish

No data available at this section -0----

NA No data available

0



0m

100m

200m

Page 10/14



Horse/Jockey Name	The Lioness
Final Rank	9
Fastest Section Time (Section)	0:11.40 (800m)
Top Speed [km/h] (Section)	66.1 (800m)
Race State	Finished



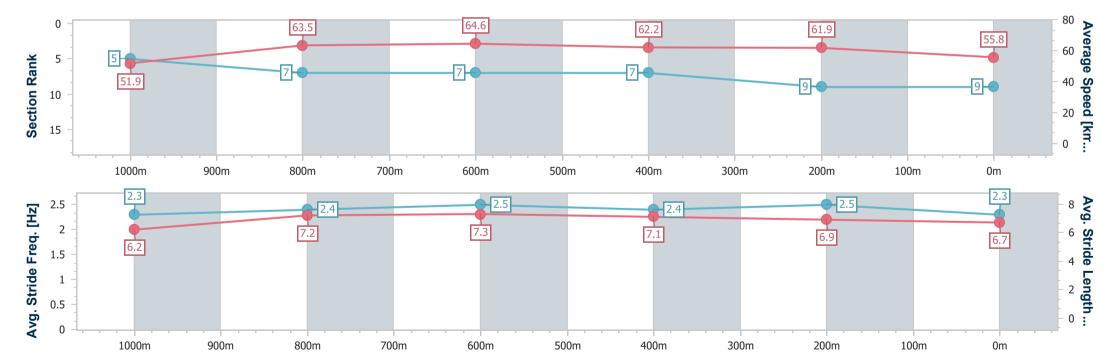
Race 10: GALLOPERS SPORTS CLUB Class 6 Handicap (4YO only QTIS bonuses applicable) - 1200m

06 April 2024 - 17:14



Track Rating: Soft 6, Weather: Overcast, Rail Position: +4.5 Entire

Section	Overall	1000m	800m	600m	400m	200m
Section Times	1:13.18 [9] (0:13.92)	0:59.26 [5] (0:11.59)	0:47.67 [7] (0:11.40)	0:36.27 [7] (0:11.72)	0:24.55 [7] (0:11.65)	0:12.90 [9] (0:12.90)
Average Speed [km/h]	51.9	63.5	64.6	62.2	61.9	55.8
Top Speed [km/h]	65.3	64.8	66.1	64.1	63.6	59.7
Avg. Dist. to Rail [m]	5.9	5.0	4.0	3.3	9.8	10.8
Avg. Stride Freq. [Hz]	2.3	2.4	2.5	2.4	2.5	2.3
Avg. Stride Length [m]	6.2	7.2	7.3	7.1	6.9	6.7



Report Created: Sat 6 April 2024 17:27 GMT+10

[] Ranking at each section and finish

-:--- No data available at this section

NA No data available





Horse/Jockey Name	Maximum Output
Final Rank	10
Fastest Section Time (Section)	0:11.46 (800m)
Top Speed [km/h] (Section)	66.1 (Overall)
Race State	Finished



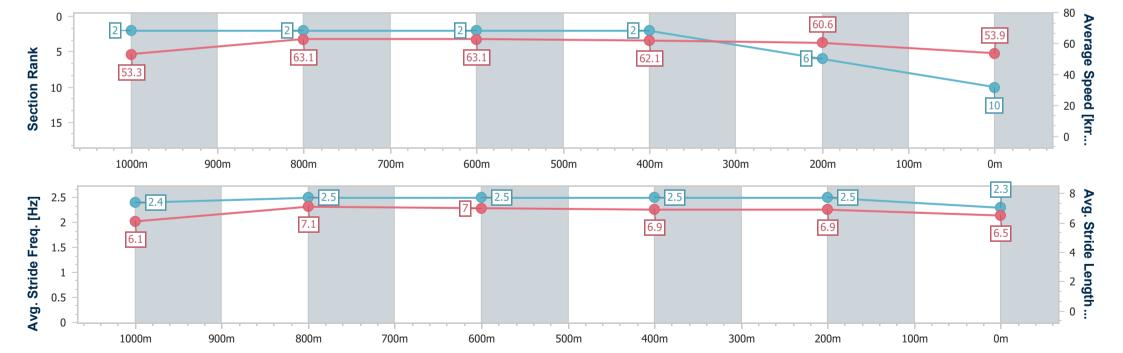
Race 10: GALLOPERS SPORTS CLUB Class 6 Handicap (4YO only QTIS bonuses applicable) - 1200m

06 April 2024 - 17:14 B R I S



Track Rating: Soft 6, Weather: Overcast, Rail Position: +4.5 Entire

Section	Overall	1000m	800m	600m	400m	200m			
Section Times	1:13.43 [10] (0:13.57)	0:59.86 [2] (0:11.51)	0:48.35 [2] (0:11.46)	0:36.89 [2] (0:11.64)	0:25.25 [2] (0:11.86)	0:13.39 [6] (0:13.39)			
Average Speed [km/h]	53.3	63.1	63.1	62.1	60.6	53.9			
Top Speed [km/h]	66.1	64.8	63.4	62.5	62.4	58.0			
Avg. Dist. to Rail [m]	3.2	1.6	0.9	1.1	5.4	6.2			
Avg. Stride Freq. [Hz]	2.4	2.5	2.5	2.5	2.5	2.3			
Avg. Stride Length [m]	6.1	7.1	7.0	6.9	6.9	6.5			



Report Created: Sat 6 April 2024 17:27 GMT+10

[] Ranking at each section and finish

-:--- No data available at this section

NA No data available



Page 12/14



Horse/Jockey Name	Mishani Spartan
Final Rank	11
Fastest Section Time (Section)	0:11.46 (600m)
Top Speed [km/h] (Section)	65.1 (1000m)
Race State	Finished



Race 10: GALLOPERS SPORTS CLUB Class 6 Handicap (4YO only QTIS bonuses applicable) - 1200m

06 April 2024 - 17:14



Track Rating: Soft 6, Weather: Overcast, Rail Position: +4.5 Entire

Section	Overall	1000m	800m	600m	400m	200m						
Section Times	1:14.08 [11] (0:14.70)	0:59.38 [12] (0:11.65)	0:47.73 [12] (0:11.53)	0:36.20 [12] (0:11.46)	0:24.74 [12] (0:11.78)	0:12.96 [11] (0:12.96)						
Average Speed [km/h]	49.0	62.6	63.0	62.5	61.3	55.5						
Top Speed [km/h]	61.1	65.1	63.9	62.9	64.0	58.3						
Avg. Dist. to Rail [m]	3.4	2.7	1.6	0.7	0.7	0.9						
Avg. Stride Freq. [Hz]	2.2	2.3	2.3	2.3	2.3	2.2						
Avg. Stride Length [m]	6.1	7.5	7.6	7.4	7.3	7.0						
0 - 49		12	2		12		12		61.3		55.5	Average Speed [km
1000m	900m	800)m	700m	600m	500m	400m	300m	200m	100m	0m	
2.5 2.1 2.5	2	7	.5		7.6		7.4		7.3		7 2.2	Avg. Stride Length

500m

400m

300m

200m

Report Created: Sat 6 April 2024 17:27 GMT+10

900m

800m

700m

600m

1000m

[] Ranking at each section and finish

No data available at this section

NA No data available

-:----



0m

100m



Horse/Jockey Name	Release The Beans
Final Rank	12
Fastest Section Time (Section)	0:11.44 (800m)
Top Speed [km/h] (Section)	64.3 (1000m)
Race State	Finished



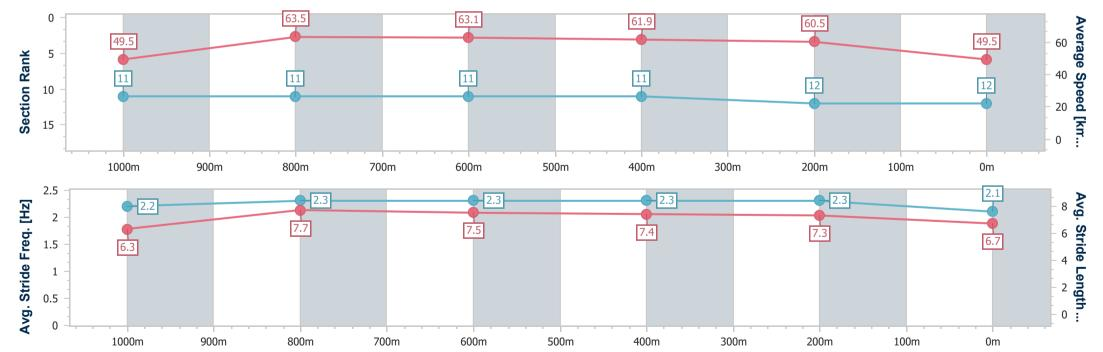
Race 10: GALLOPERS SPORTS CLUB Class 6 Handicap (4YO only QTIS bonuses applicable) - 1200m

06 April 2024 - 17:14

BRISBANE
RACING CLUB

Track Rating: Soft 6, Weather: Overcast, Rail Position: +4.5 Entire

Section	Overall	1000m	800m	600m	400m	200m			
Section Times	1:15.65 [12] (0:14.56)	1:01.09 [11] (0:11.48)	0:49.61 [11] (0:11.44)	0:38.17 [11] (0:11.72)	0:26.45 [11] (0:11.93)	0:14.52 [12] (0:14.52)			
Average Speed [km/h]	49.5	63.5	63.1	61.9	60.5	49.5			
Top Speed [km/h]	62.5	64.3	64.0	62.4	62.7	55.6			
Avg. Dist. to Rail [m]	7.3	2.1	0.9	2.1	7.9	7.9			
Avg. Stride Freq. [Hz]	2.2	2.3	2.3	2.3	2.3	2.1			
Avg. Stride Length [m]	6.3	7.7	7.5	7.4	7.3	6.7			



Report Created: Sat 6 April 2024 17:27 GMT+10

[] Ranking at each section and finish

-:--- No data available at this section

NA No data available



Page 14/14