

Race 4: BUSH TO BEACH REAL ESTATE QTIS Three-Years-Old Maiden Handicap - 1300m

13 April 2024 - 14:42



Track Rating: Good 4, Weather: Fine, Rail Position: +6m 1000m-W/Post; +1.5m Remainder

| Section Field | | 5 | | | | Overall 1:18.47 (0:10.13) | 1200m 1:08.34 (0:10.71) | 1000m 0:57.63 (0:10.91) | 800m 0:46.72 (0:11.14) | 600m 0:35.58 (0:11.21) | 400m 0:24.37 (0:11.75) | Last 600m 0:35.58 | |
|------------------|-----|--------------------|---------|---------------------|--------------------|---------------------------------|-------------------------------|-------------------------------|------------------------------|------------------------------|------------------------------|----------------------|---------------------------|
| Rank | TAB | Horse/Jockey | Barrier | Top Speed [km/h] | Fastest Section | | | | | | | | Distance Travelled [m] |
| 1 | 5 | MOON MISSILE | 5 | 67.0 | 0:10.34 | 1:18.47 [1] | 1:08.13 [6] | 0:57.10 [4] | 0:46.21 [3] | 0:35.19 [3] | 0:23.94 [3] | 0:35.19 | |
| | | Graham Kliese | | 1000m | Overall | (0:10.34) | (0:11.03) | (0:10.89) | (0:11.02) | (0:11.25) | (0:11.69) | | |
| 2 | 8 | CYBER JAM | 8 | 66.9 | 0:10.13 | 1:18.91 [2] | 1:08.78 [1] | 0:57.63 [3] | 0:46.51 [4] | 0:35.43 [4] | 0:24.21 [4] | 0:35.43 | +11 |
| | | Rebecca Wilson | | 1000m | Overall | (0:10.13) | (0:11.15) | (0:11.12) | (0:11.08) | (0:11.22) | (0:11.60) | | |
| 3 | 10 | THREDBO | 10 | 67.9 | 0:10.16 | 1:18.95 [3] | 1:08.79 [2] | 0:58.05 [2] | 0:47.14 [2] | 0:35.98 [2] | 0:24.85 [1] | 0:35.98 | +8 |
| | | Chelsea Jokic | | 1200m | Overall | (0:10.16) | (0:10.74) | (0:10.91) | (0:11.16) | (0:11.13) | (0:11.75) | | |
| 4 | 9 | SNUGGLE BANG YAHOO | 9 | 67.3 | 0:10.34 | 1:19.04 [4] | 1:08.70 [5] | 0:57.42 [7] | 0:46.43 [5] | 0:35.32 [5] | 0:24.10 [5] | 0:35.32 | +6 |
| | | Scott Sheargold | | 1000m | Overall | (0:10.34) | (0:11.28) | (0:10.99) | (0:11.11) | (0:11.22) | (0:11.53) | | |
| 5 | 4 | RIVALON | 4 | 66.7 | 0:10.44 | 1:19.07 [5] | 1:08.63 [8] | 0:57.15 [9] | 0:45.92 [9] | 0:34.80 [10] | 0:23.61 [8] | 0:34.80 | +7 |
| | | Adrian Layt | | 800m | Overall | (0:10.44) | (0:11.48) | (0:11.23) | (0:11.12) | (0:11.19) | (0:11.26) | | |
| 6 | 1 | SOSTHENES | 1 | 68.3 | 0:10.60 | 1:19.17 [6] | 1:08.57 [10] | 0:57.10 [10] | 0:45.90 [10] | 0:34.97 [9] | 0:23.68 [9] | 0:34.97 | +5 |
| | | Carl Spry | | 800m | Overall | (0:10.60) | (0:11.47) | (0:11.20) | (0:10.93) | (0:11.29) | (0:11.21) | | |
| 7 | 6 | ICE BOUND | 6 | 66.9 | 0:10.44 | 1:19.44 [7] | 1:09.00 [9] | 0:57.77 [8] | 0:46.42 [8] | 0:35.33 [8] | 0:24.22 [6] | 0:35.33 | +11 |
| | | Isabella Teh | | 800m | Overall | (0:10.44) | (0:11.23) | (0:11.35) | (0:11.09) | (0:11.11) | (0:11.57) | | |
| 8 | 3 | KAI COME | 3 | 69.3 | 0:10.34 | 1:19.44 [8] | 1:09.10 [6] | 0:58.60 [1] | 0:47.69 [1] | 0:36.55 [1] | 0:25.33 [2] | 0:36.55 | +2 |
| | | Frank Edwards | | 1200m | Overall | (0:10.34) | (0:10.50) | (0:10.91) | (0:11.14) | (0:11.22) | (0:11.81) | | |
| 9 | 2 | DISCO ANNIE | 2 | 66.4 | 0:10.28 | 1:20.58 [9] | 1:10.30 [3] | 0:59.03 [6] | 0:47.74 [7] | 0:36.58 [7] | 0:25.18 [7] | 0:36.58 | +10 |
| | | Lacey Morrison | | 800m | Overall | (0:10.28) | (0:11.27) | (0:11.29) | (0:11.16) | (0:11.40) | (0:11.92) | | |
| 10 | 7 | THE HIPPY | 7 | 66.6 | 0:10.30 | 1:21.61 [10] | 1:11.31 [4] | 1:00.13 [5] | 0:48.84 [6] | 0:37.62 [6] | 0:26.07 [10] | 0:37.62 | +5 |
| | | Gabrielle Semmens | | 1000m | Overall | (0:10.30) | (0:11.18) | (0:11.29) | (0:11.22) | (0:11.55) | (0:12.52) | | |

Report Created: Sat 13 April 2024 14:53 GMT+10 (Note: Timing is based on position data)

[] Ranking at each section and finish .:-..- No data available at this section

No data available

NA

SCN Saddle cloth number
DNF Did not finish
DNT Did not track





Race 4: BUSH TO BEACH REAL ESTATE QTIS Three-Years-Old Maiden Handicap - 1300m

13 April 2024 - 14:42



Track Rating: Good 4, Weather: Fine, Rail Position: +6m 1000m-W/Post; +1.5m Remainder

 Section
 200m
 Last 600m

 Field Times
 0:12.62 (0:12.62)
 0:35.58

| | | | | | | (0112102) | | | | |
|------|-----|--------------------|---------|---------------------|--------------------|--------------|---------|--|---------|---------------------------|
| Rank | TAB | Horse/Jockey | Barrier | Top Speed [km/h] | Fastest Section | | Margin | | | Distance Travelled [m] |
| 1 | 5 | MOON MISSILE | 5 | 67.0 | 0:10.34 | 0:12.25 [3] | 1:18.47 | | 0:35.19 | |
| | | Graham Kliese | | 1000m | Overall | (0:12.25) | | | | |
| 2 | 8 | CYBER JAM | 8 | 66.9 | 0:10.13 | 0:12.61 [4] | 0.44L | | 0:35.43 | +11 |
| | | Rebecca Wilson | | 1000m | Overall | (0:12.61) | | | | |
| 3 | 10 | THREDBO | 10 | 67.9 | 0:10.16 | 0:13.10 [1] | 0.04L | | 0:35.98 | +8 |
| | | Chelsea Jokic | | 1200m | Overall | (0:13.10) | | | | |
| 4 | 9 | SNUGGLE BANG YAHOO | 9 | 67.3 | 0:10.34 | 0:12.57 [5] | 0.09L | | 0:35.32 | +6 |
| | | Scott Sheargold | | 1000m | Overall | (0:12.57) | | | | |
| 5 | 4 | RIVALON | 4 | 66.7 | 0:10.44 | 0:12.35 [7] | 0.03L | | 0:34.80 | +7 |
| | | Adrian Layt | | 800m | Overall | (0:12.35) | | | | |
| 6 | 1 | SOSTHENES | 1 | 68.3 | 0:10.60 | 0:12.47 [6] | 0.1L | | 0:34.97 | +5 |
| | | Carl Spry | | 800m | Overall | (0:12.47) | | | | |
| 7 | 6 | ICE BOUND | 6 | 66.9 | 0:10.44 | 0:12.65 [8] | 0.27L | | 0:35.33 | +11 |
| | | Isabella Teh | | 800m | Overall | (0:12.65) | | | | |
| 8 | 3 | KAI COME | 3 | 69.3 | 0:10.34 | 0:13.52 [2] | 0L | | 0:36.55 | +2 |
| | | Frank Edwards | | 1200m | Overall | (0:13.52) | | | | |
| 9 | 2 | DISCO ANNIE | 2 | 66.4 | 0:10.28 | 0:13.26 [9] | 1.14L | | 0:36.58 | +10 |
| | | Lacey Morrison | | 800m | Overall | (0:13.26) | | | | |
| 10 | 7 | THE HIPPY | 7 | 66.6 | 0:10.30 | 0:13.55 [10] | 1.03L | | 0:37.62 | +5 |
| | | Gabrielle Semmens | | 1000m | Overall | (0:13.55) | | | | |

Report Created: Sat 13 April 2024 14:53 GMT+10 (Note: Timing is based on position data)

[] Ranking at each section and finish .:-..- No data available at this section

No data available

NA

SCN Saddle cloth number
DNF Did not finish
DNT Did not track



Page 2/12



Horse/Jockey Name Moon Missile Final Rank 1 Fastest Section Time (Section) 0:10.34 (Overall) Top Speed [km/h] (Section) 67.0 (1000m) Race State Finished



Townsville QLD Professional

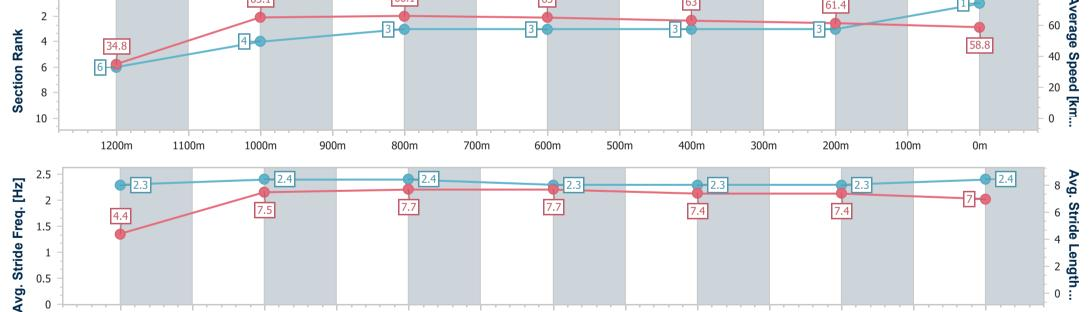
Race 4: BUSH TO BEACH REAL ESTATE QTIS Three-Years-Old Maiden Handicap - 1300m



13 April 2024 - 14:42

Track Rating: Good 4, Weather: Fine, Rail Position: +6m 1000m-W/Post; +1.5m Remainder

| Section | Overall | 1200m | 1000m | 800m | 600m | 400m | 200m | | | | |
|------------------------|--------------------------|--------------------------|--------------------------|--------------------------|--------------------------|--------------------------|--------------------------|----|------|---|----|
| Section Times | 1:18.47 [1] (0:10.34) | 1:08.13 [6] (0:11.03) | 0:57.10 [4] (0:10.89) | 0:46.21 [3] (0:11.02) | 0:35.19 [3] (0:11.25) | 0:23.94 [3] (0:11.69) | 0:12.25 [3] (0:12.25) | | | | |
| Average Speed [km/h] | 34.8 | 65.1 | 66.1 | 65.0 | 63.0 | 61.4 | 58.8 | | | | |
| Top Speed [km/h] | 64.5 | 66.7 | 67.0 | 66.1 | 64.3 | 62.3 | 61.0 | | | | |
| Avg. Dist. to Rail [m] | 11.7 | 2.0 | 0.6 | 1.3 | 2.7 | 1.1 | 2.0 | | | | |
| Avg. Stride Freq. [Hz] | 2.3 | 2.4 | 2.4 | 2.3 | 2.3 | 2.3 | 2.4 | | | | |
| Avg. Stride Length [m] | 4.4 | 7.5 | 7.7 | 7.7 | 7.4 | 7.4 | 7.0 | | | | |
| | | | | | | | | | | | 80 |
| | | 65.1 | | 66.1 | | 65 | | 63 | 64.4 | 1 | 00 |



600m

500m

400m

300m

200m

Report Created: Sat 13 April 2024 14:53 GMT+10

1100m

1000m

900m

800m

700m

[] Ranking at each section and finish

-:--- No data available at this section

1200m

NA No data available



0m

100m

Page 3/12



| Horse/Jockey Name | Cyber Jam |
|--------------------------------|-------------------|
| Final Rank | 2 |
| Fastest Section Time (Section) | 0:10.13 (Overall) |
| Top Speed [km/h] (Section) | 66.9 (1000m) |
| Race State | Finished |



Race 4: BUSH TO BEACH REAL ESTATE QTIS Three-Years-Old Maiden Handicap - 1300m



13 April 2024 - 14:42

Track Rating: Good 4, Weather: Fine, Rail Position: +6m 1000m-W/Post; +1.5m Remainder

| | | | | | | | | | | -, | | | |
|---------------------------------|--------------------------|--------------------------|--------------------------|--------------------------|--------------------------|--------------------------|--------------------------|------|------|------|------|----------|---------------------------------|
| Section | Overall | 1200m | 1000m | 800m | 600m | 400m | 200m | | | | | | |
| Section Times | 1:18.91 [2] (0:10.13) | 1:08.78 [1] (0:11.15) | 0:57.63 [3] (0:11.12) | 0:46.51 [4] (0:11.08) | 0:35.43 [4] (0:11.22) | 0:24.21 [4] (0:11.60) | 0:12.61 [4] (0:12.61) | | | | | | |
| Average Speed [km/h] | 35.6 | 64.8 | 66.0 | 65.7 | 63.8 | 61.8 | 57.0 | | | | | | |
| Top Speed [km/h] | 62.3 | 66.0 | 66.9 | 66.4 | 64.7 | 62.5 | 61.8 | | | | | | |
| Avg. Dist. to Rail [m] | 12.6 | 4.3 | 4.1 | 2.1 | 1.2 | 2.6 | 1.1 | | | | | | |
| Avg. Stride Freq. [Hz] | 2.3 | 2.6 | 2.6 | 2.6 | 2.6 | 2.5 | 2.4 | | | | | | |
| Avg. Stride Length [m] | 4.3 | 6.9 | 6.9 | 6.9 | 6.7 | 6.8 | 6.6 | | | | | | |
| 2 - 4 - 35.6 6 - 8 - 10 - 1200m | 1100m | 1000m | 900m | 800m | 700m | 65.7 4 | 500m | 400m | 300m | 200m | 100m | 57 57 | - 60 - 40 - 20 - 0 |
| 2 - 2.3 | | 6.9 | | 6.9 | | 6.9 | | 6.7 | | 6.8 | | 6.6 | - 8 - 6 - 4 - 2 - 0 |
| 1200m | 1100m | 1000m | 000m | 900m | 700m | 600m | E00m | 400m | 200m | 200m | 100m | Ωm | |

600m

500m

400m

300m

200m

Report Created: Sat 13 April 2024 14:53 GMT+10

1100m

1000m

900m

800m

700m

[] Ranking at each section and finish

-:--- No data available at this section

1200m

NA No data available



0m

100m



Horse/Jockey Name Final Rank Fastest Section Time (Section) Top Speed [km/h] (Section) Race State Thredbo 0:10.16 (Overall) 67.9 (1200m) Finished



Townsville QLD Professional

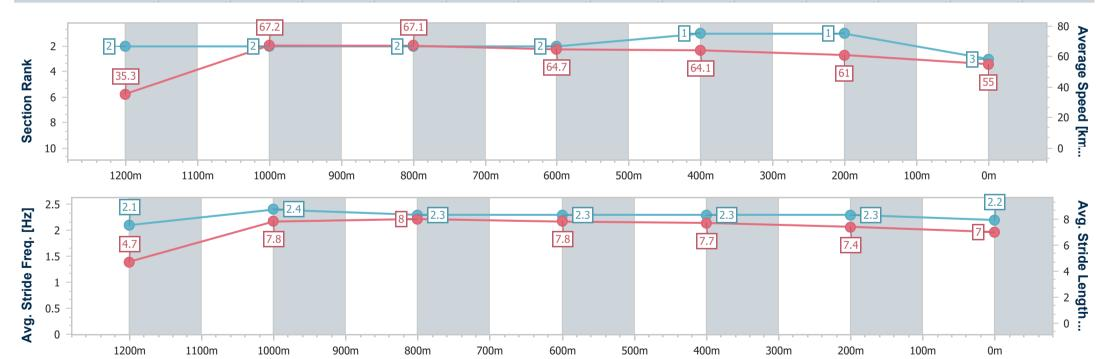
Race 4: BUSH TO BEACH REAL ESTATE QTIS Three-Years-Old Maiden Handicap - 1300m



13 April 2024 - 14:42

Track Rating: Good 4, Weather: Fine, Rail Position: +6m 1000m-W/Post; +1.5m Remainder

| Section | Overall | 1200m | 1000m | 800m | 600m | 400m | 200m |
|------------------------|--------------------------|--------------------------|--------------------------|--------------------------|--------------------------|--------------------------|--------------------------|
| Section Times | 1:18.95 [3] (0:10.16) | 1:08.79 [2] (0:10.74) | 0:58.05 [2] (0:10.91) | 0:47.14 [2] (0:11.16) | 0:35.98 [2] (0:11.13) | 0:24.85 [1] (0:11.75) | 0:13.10 [1] (0:13.10) |
| Average Speed [km/h] | 35.3 | 67.2 | 67.1 | 64.7 | 64.1 | 61.0 | 55.0 |
| Top Speed [km/h] | 64.7 | 67.9 | 67.6 | 66.6 | 65.2 | 62.8 | 58.9 |
| Avg. Dist. to Rail [m] | 15.0 | 4.2 | 3.0 | 1.2 | 2.0 | 1.7 | 0.7 |
| Avg. Stride Freq. [Hz] | 2.1 | 2.4 | 2.3 | 2.3 | 2.3 | 2.3 | 2.2 |
| Avg. Stride Length [m] | 4.7 | 7.8 | 8.0 | 7.8 | 7.7 | 7.4 | 7.0 |



Report Created: Sat 13 April 2024 14:53 GMT+10

[] Ranking at each section and finish

-:--- No data available at this section

NA No data available



Page 5/12



Horse/Jockey Name Final Rank Fastest Section Time (Section) Top Speed [km/h] (Section) Race State Snuggle Bang Yahoo 4 0:10.34 (Overall) 67.3 (1000m) Finished



Townsville QLD Professional

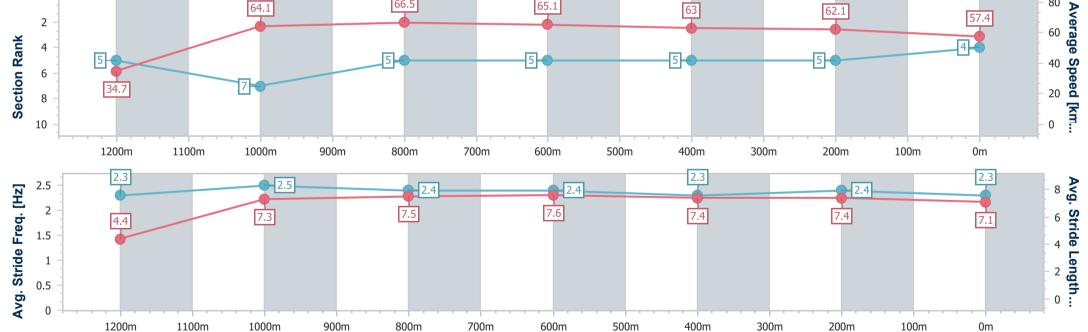
Race 4: BUSH TO BEACH REAL ESTATE QTIS Three-Years-Old Maiden Handicap - 1300m



13 April 2024 - 14:42

Track Rating: Good 4, Weather: Fine, Rail Position: +6m 1000m-W/Post; +1.5m Remainder

| Section | Overall | 1200m | 1000m | 800m | 600m | 400m | 200m | | | | |
|------------------------|--------------------------|--------------------------|--------------------------|--------------------------|--------------------------|--------------------------|--------------------------|----|------|------|-----|
| Section Times | 1:19.04 [4] (0:10.34) | 1:08.70 [5] (0:11.28) | 0:57.42 [7] (0:10.99) | 0:46.43 [5] (0:11.11) | 0:35.32 [5] (0:11.22) | 0:24.10 [5] (0:11.53) | 0:12.57 [5] (0:12.57) | | | | |
| Average Speed [km/h] | 34.7 | 64.1 | 66.5 | 65.1 | 63.0 | 62.1 | 57.4 | | | | |
| Top Speed [km/h] | 61.3 | 65.7 | 67.3 | 66.7 | 64.6 | 63.3 | 60.2 | | | | |
| Avg. Dist. to Rail [m] | 15.8 | 5.9 | 3.1 | 1.0 | 3.2 | 2.8 | 1.4 | | | | |
| Avg. Stride Freq. [Hz] | 2.3 | 2.5 | 2.4 | 2.4 | 2.3 | 2.4 | 2.3 | | | | |
| Avg. Stride Length [m] | 4.4 | 7.3 | 7.5 | 7.6 | 7.4 | 7.4 | 7.1 | | | | |
| | | | | CC E | | | | | | | |
| | | 64.1 | | 66.5 | | 65.1 | | 63 | 62.1 | 57.4 | - 8 |



Report Created: Sat 13 April 2024 14:53 GMT+10

[] Ranking at each section and finish

-:--- No data available at this section

NA No data available



Page 6/12



Horse/Jockey Name Rivalon Final Rank 5 Fastest Section Time (Section) 0:10.44 (Overall) Top Speed [km/h] (Section) 66.7 (800m) Race State Finished



Townsville QLD Professional

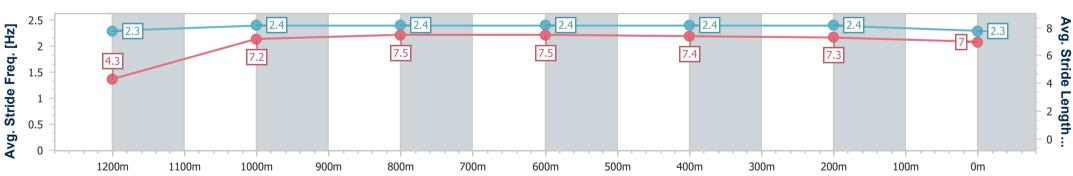
Race 4: BUSH TO BEACH REAL ESTATE QTIS Three-Years-Old Maiden Handicap - 1300m



13 April 2024 - 14:42

Track Rating: Good 4, Weather: Fine, Rail Position: +6m 1000m-W/Post; +1.5m Remainder

| | | | | | | | | | W/Pos | t; +1.5m Remaii | nder | | |
|---|--------------------------|--------------------------|--------------------------|--------------------------|---------------------------|--------------------------|--------------------------|------|-------|-----------------|------|------|------------------------------|
| Section | Overall | 1200m | 1000m | 800m | 600m | 400m | 200m | | | | | | |
| Section Times | 1:19.07 [5] (0:10.44) | 1:08.63 [8] (0:11.48) | 0:57.15 [9] (0:11.23) | 0:45.92 [9] (0:11.12) | 0:34.80 [10] (0:11.19) | 0:23.61 [8] (0:11.26) | 0:12.35 [7] (0:12.35) | | | | | | |
| Average Speed [kn | n/h] 34.7 | 62.6 | 65.2 | 64.9 | 63.6 | 63.5 | 58.4 | | | | | | |
| Top Speed [km/h | n] 59.7 | 64.6 | 66.6 | 66.7 | 64.7 | 64.7 | 62.5 | | | | | | |
| Avg. Dist. to Rail [| [m] 13.8 | 3.3 | 3.1 | 1.3 | 2.7 | 1.6 | 1.9 | | | | | | |
| Avg. Stride Freq. [| Hz] 2.3 | 2.4 | 2.4 | 2.4 | 2.4 | 2.4 | 2.3 | | | | | | |
| Avg. Stride Length | [m] 4.3 | 7.2 | 7.5 | 7.5 | 7.4 | 7.3 | 7.0 | | | | | | |
| 2 - 4 - 34 6 - 8 - 8 - 10 - | 1.7 | 62.6 | | 65.2 | | 10 | | 63.6 | | 7 | | 58.4 | - 80 - 60 - 40 - 20 |
| 120 | 00m 1100m | 1000m | 900m | 800m | 700m | 600m | 500m | 400m | 300m | 200m | 100m | 0m | |
| 2.5 | 2.3 | 2.4 | 1 | 2.4 | 1 | 2.4 | 1 | 2.4 | | 2.4 | - | 2.3 | - 8 |



Report Created: Sat 13 April 2024 14:53 GMT+10

[] Ranking at each section and finish

-:--- No data available at this section

NA No data available



Page 7/12



| Horse/Jockey Name | Sosthenes |
|--------------------------------|-------------------|
| Final Rank | 6 |
| Fastest Section Time (Section) | 0:10.60 (Overall) |
| Top Speed [km/h] (Section) | 68.3 (800m) |
| Race State | Finished |



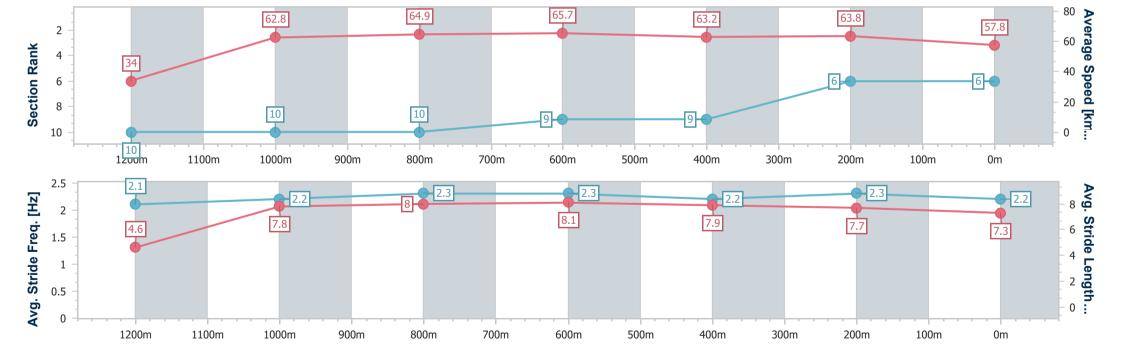
Race 4: BUSH TO BEACH REAL ESTATE QTIS Three-Years-Old Maiden Handicap - 1300m



13 April 2024 - 14:42

Track Rating: Good 4, Weather: Fine, Rail Position: +6m 1000m-W/Post; +1.5m Remainder

| | Section | Overall | 1200m | 1000m | 800m | 600m | 400m | 200m |
|--------|-------------------|--------------------------|---------------------------|---------------------------|---------------------------|--------------------------|--------------------------|--------------------------|
| Se | ection Times | 1:19.17 [6] (0:10.60) | 1:08.57 [10] (0:11.47) | 0:57.10 [10] (0:11.20) | 0:45.90 [10] (0:10.93) | 0:34.97 [9] (0:11.29) | 0:23.68 [9] (0:11.21) | 0:12.47 [6] (0:12.47) |
| Avera | ge Speed [km/h] | 34.0 | 62.8 | 64.9 | 65.7 | 63.2 | 63.8 | 57.8 |
| Тор | Speed [km/h] | 60.5 | 64.9 | 66.2 | 68.3 | 64.1 | 64.6 | 63.1 |
| Avg. l | Dist. to Rail [m] | 16.4 | 3.9 | 2.0 | 1.0 | 2.3 | 2.0 | 0.8 |
| Avg. S | Stride Freq. [Hz] | 2.1 | 2.2 | 2.3 | 2.3 | 2.2 | 2.3 | 2.2 |
| Avg. S | tride Length [m] | 4.6 | 7.8 | 8.0 | 8.1 | 7.9 | 7.7 | 7.3 |



Report Created: Sat 13 April 2024 14:53 GMT+10

[] Ranking at each section and finish

-:--- No data available at this section

NA No data available



Page 8/12



Horse/Jockey Name Ice Bound Final Rank 7 Fastest Section Time (Section) 0:10.44 (Overall) Top Speed [km/h] (Section) 66.9 (800m) Race State Finished



Townsville QLD Professional

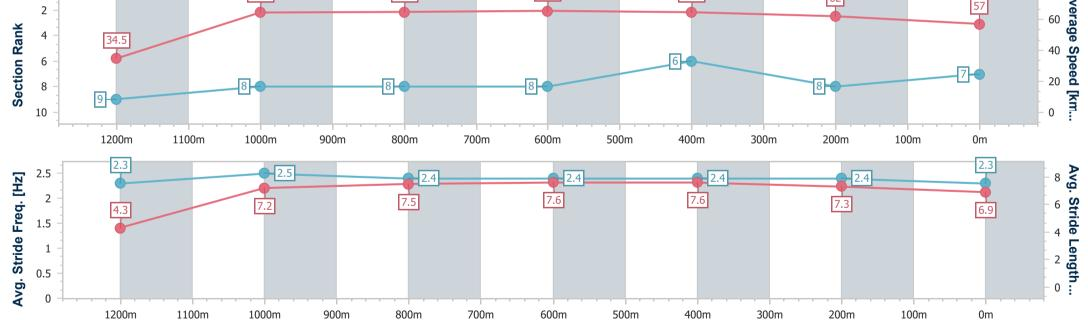
Race 4: BUSH TO BEACH REAL ESTATE QTIS Three-Years-Old Maiden Handicap - 1300m



13 April 2024 - 14:42

Track Rating: Good 4, Weather: Fine, Rail Position: +6m 1000m-W/Post; +1.5m Remainder

| Section Times 1:19.44 [7] (0:10.44) 1:09.00 [9] (0:11.23) 0:35.77 [8] (0:11.09) 0:35.33 [8] (0:11.57) 0:24.22 [6] (0:12.65) 0:12.65 [8] (0:12.65) Average Speed [km/h] 34.5 64.4 64.8 65.5 64.6 62.0 57.0 Top Speed [km/h] 63.1 65.1 65.5 66.9 65.6 63.5 60.2 Avg. Dist. to Rail [m] 15.9 5.4 3.8 2.2 1.1 1.1 3.8 Avg. Stride Freq. [Hz] 2.3 2.5 2.4 2.4 2.4 2.4 2.3 | Section Times 1:19.44 [7] (0:10.44) 1:09.00 [9] (0:11.23) 0:57.77 [8] (0:11.09) 0:35.33 [8] (0:11.11) 0:24.22 [6] (0:12.65 [8] (0:12.65) Average Speed [km/h] 34.5 64.4 64.8 65.5 64.6 62.0 57.0 Top Speed [km/h] 63.1 65.1 65.5 66.9 65.6 63.5 60.2 Avg. Dist. to Rail [m] 15.9 5.4 3.8 2.2 1.1 1.1 3.8 Avg. Stride Freq. [Hz] 2.3 2.5 2.4 2.4 2.4 2.4 2.3 | | | | | | | | | | | |
|--|---|------------------------|---------|-------|-------|------|------|------|------|--|--|--|
| (0:10.44) (0:11.23) (0:11.35) (0:11.09) (0:11.11) (0:11.57) (0:12.65) Average Speed [km/h] 34.5 64.4 64.8 65.5 64.6 62.0 57.0 Top Speed [km/h] 63.1 65.1 65.5 66.9 65.6 63.5 60.2 Avg. Dist. to Rail [m] 15.9 5.4 3.8 2.2 1.1 1.1 3.8 Avg. Stride Freq. [Hz] 2.3 2.5 2.4 2.4 2.4 2.4 2.3 | (0:10.44) (0:11.23) (0:11.09) (0:11.11) (0:11.57) (0:12.65) Average Speed [km/h] 34.5 64.4 64.8 65.5 64.6 62.0 57.0 Top Speed [km/h] 63.1 65.1 65.5 66.9 65.6 63.5 60.2 Avg. Dist. to Rail [m] 15.9 5.4 3.8 2.2 1.1 1.1 3.8 Avg. Stride Freq. [Hz] 2.3 2.5 2.4 2.4 2.4 2.4 2.3 Avg. Stride Length [m] 4.3 7.2 7.5 7.6 7.6 7.6 7.3 6.9 | Section | Overall | 1200m | 1000m | 800m | 600m | 400m | 200m | | | |
| Top Speed [km/h] 63.1 65.1 65.5 66.9 65.6 63.5 60.2 Avg. Dist. to Rail [m] 15.9 5.4 3.8 2.2 1.1 1.1 3.8 Avg. Stride Freq. [Hz] 2.3 2.5 2.4 2.4 2.4 2.3 | Top Speed [km/h] 63.1 65.1 65.5 66.9 65.6 63.5 60.2 Avg. Dist. to Rail [m] 15.9 5.4 3.8 2.2 1.1 1.1 3.8 Avg. Stride Freq. [Hz] 2.3 2.5 2.4 2.4 2.4 2.4 2.3 Avg. Stride Length [m] 4.3 7.2 7.5 7.6 7.6 7.6 7.3 6.9 | Section Times | | | | | | | | | | |
| Avg. Dist. to Rail [m] 15.9 5.4 3.8 2.2 1.1 1.1 3.8 Avg. Stride Freq. [Hz] 2.3 2.5 2.4 2.4 2.4 2.3 | Avg. Dist. to Rail [m] 15.9 5.4 3.8 2.2 1.1 1.1 3.8 Avg. Stride Freq. [Hz] 2.3 2.5 2.4 2.4 2.4 2.3 Avg. Stride Length [m] 4.3 7.2 7.5 7.6 7.6 7.3 6.9 | Average Speed [km/h] | 34.5 | 64.4 | 64.8 | 65.5 | 64.6 | 62.0 | 57.0 | | | |
| Avg. Stride Freq. [Hz] 2.3 2.5 2.4 2.4 2.4 2.4 2.3 | Avg. Stride Freq. [Hz] 2.3 2.5 2.4 2.4 2.4 2.4 2.3 Avg. Stride Length [m] 4.3 7.2 7.5 7.6 7.6 7.3 6.9 | Top Speed [km/h] | 63.1 | 65.1 | 65.5 | 66.9 | 65.6 | 63.5 | 60.2 | | | |
| | Avg. Stride Length [m] 4.3 7.2 7.5 7.6 7.6 7.3 6.9 | Avg. Dist. to Rail [m] | 15.9 | 5.4 | 3.8 | 2.2 | 1.1 | 1.1 | 3.8 | | | |
| | | Avg. Stride Freq. [Hz] | 2.3 | 2.5 | 2.4 | 2.4 | 2.4 | 2.4 | 2.3 | | | |
| Avg. Stride Length [m] 4.3 7.2 7.5 7.6 7.6 7.3 6.9 | | Avg. Stride Length [m] | 4.3 | 7.2 | 7.5 | 7.6 | 7.6 | 7.3 | 6.9 | | | |



Report Created: Sat 13 April 2024 14:53 GMT+10

[] Ranking at each section and finish

-:--- No data available at this section

NA No data available



Page 9/12



Horse/Jockey Name Final Rank Fastest Section Time (Section) Top Speed [km/h] (Section) Race State Kai Come 0:10.34 (Overall) 69.3 (1200m) Finished



Townsville QLD Professional

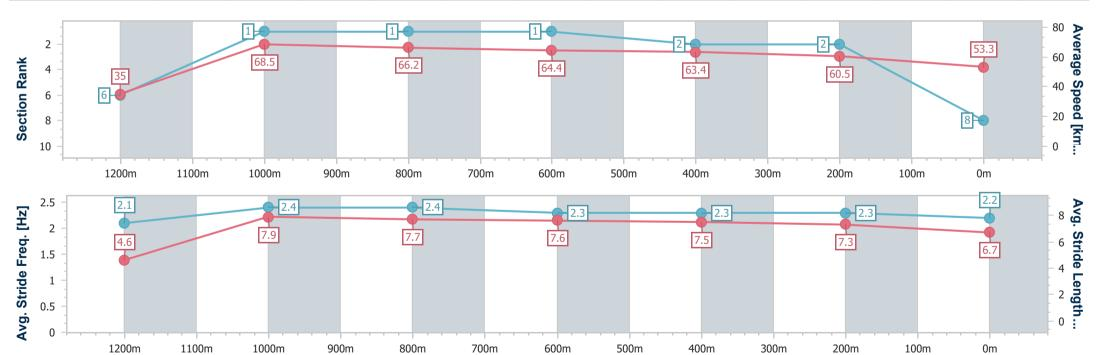
Race 4: BUSH TO BEACH REAL ESTATE QTIS Three-Years-Old Maiden Handicap - 1300m



13 April 2024 - 14:42

Track Rating: Good 4, Weather: Fine, Rail Position: +6m 1000m-W/Post; +1.5m Remainder

| Section | Overall | 1200m | 1000m | 800m | 600m | 400m | 200m |
|------------------------|--------------------------|--------------------------|--------------------------|--------------------------|--------------------------|--------------------------|--------------------------|
| Section Times | 1:19.44 [8] (0:10.34) | 1:09.10 [6] (0:10.50) | 0:58.60 [1] (0:10.91) | 0:47.69 [1] (0:11.14) | 0:36.55 [1] (0:11.22) | 0:25.33 [2] (0:11.81) | 0:13.52 [2] (0:13.52) |
| Average Speed [km/h] | 35.0 | 68.5 | 66.2 | 64.4 | 63.4 | 60.5 | 53.3 |
| Top Speed [km/h] | 66.8 | 69.3 | 67.6 | 66.0 | 65.4 | 62.8 | 58.6 |
| Avg. Dist. to Rail [m] | 9.8 | 0.9 | 0.7 | 1.1 | 2.5 | 2.4 | 0.9 |
| Avg. Stride Freq. [Hz] | 2.1 | 2.4 | 2.4 | 2.3 | 2.3 | 2.3 | 2.2 |
| Avg. Stride Length [m] | 4.6 | 7.9 | 7.7 | 7.6 | 7.5 | 7.3 | 6.7 |



Report Created: Sat 13 April 2024 14:53 GMT+10

[] Ranking at each section and finish

-:--- No data available at this section

NA No data available



Page 10/12



| Horse/Jockey Name | Disco Annie |
|--------------------------------|-------------------|
| Final Rank | 9 |
| Fastest Section Time (Section) | 0:10.28 (Overall) |
| Top Speed [km/h] (Section) | 66.4 (800m) |
| Race State | Finished |



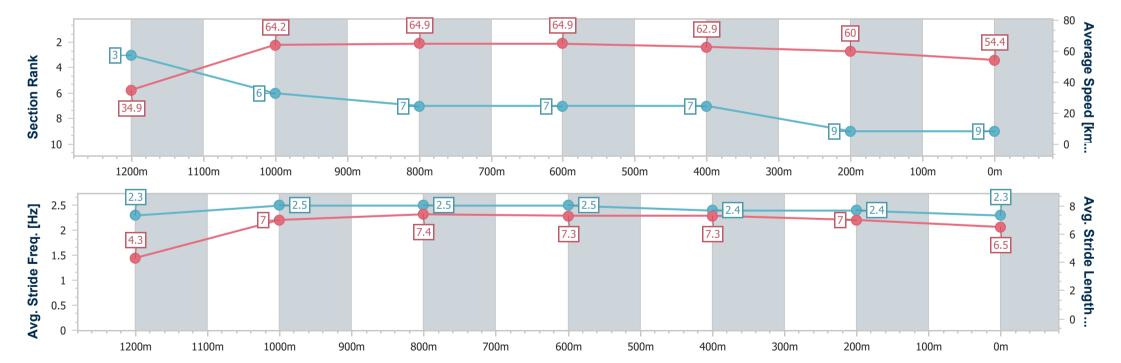
Race 4: BUSH TO BEACH REAL ESTATE QTIS Three-Years-Old Maiden Handicap - 1300m



13 April 2024 - 14:42

Track Rating: Good 4, Weather: Fine, Rail Position: +6m 1000m-W/Post; +1.5m Remainder

| Section | Overall | 1200m | 1000m | 800m | 600m | 400m | 200m |
|------------------------|--------------------------|--------------------------|--------------------------|--------------------------|--------------------------|--------------------------|--------------------------|
| Section Times | 1:20.58 [9] (0:10.28) | 1:10.30 [3] (0:11.27) | 0:59.03 [6] (0:11.29) | 0:47.74 [7] (0:11.16) | 0:36.58 [7] (0:11.40) | 0:25.18 [7] (0:11.92) | 0:13.26 [9] (0:13.26) |
| Average Speed [km/h] | 34.9 | 64.2 | 64.9 | 64.9 | 62.9 | 60.0 | 54.4 |
| Top Speed [km/h] | 60.8 | 65.3 | 65.5 | 66.4 | 64.9 | 62.2 | 58.9 |
| Avg. Dist. to Rail [m] | 11.3 | 3.7 | 3.5 | 1.2 | 0.9 | 2.0 | 0.7 |
| Avg. Stride Freq. [Hz] | 2.3 | 2.5 | 2.5 | 2.5 | 2.4 | 2.4 | 2.3 |
| Avg. Stride Length [m] | 4.3 | 7.0 | 7.4 | 7.3 | 7.3 | 7.0 | 6.5 |



Report Created: Sat 13 April 2024 14:53 GMT+10

[] Ranking at each section and finish

-:--- No data available at this section

NA No data available



Page 11/12



Horse/Jockey Name The Hippy Final Rank 10 Fastest Section Time (Section) 0:10.30 (Overall) Top Speed [km/h] (Section) 66.6 (1000m) Race State Finished



Townsville QLD Professional

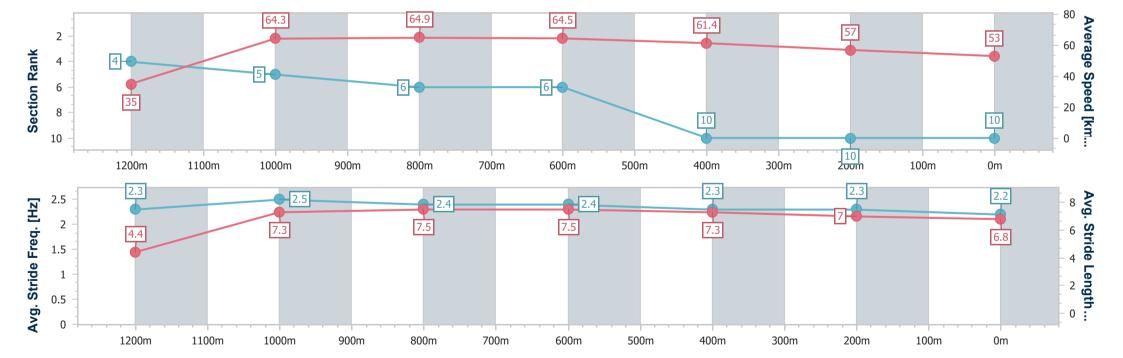
Race 4: BUSH TO BEACH REAL ESTATE QTIS Three-Years-Old Maiden Handicap - 1300m



13 April 2024 - 14:42

Track Rating: Good 4, Weather: Fine, Rail Position: +6m 1000m-W/Post; +1.5m Remainder

| Section | Overall | 1200m | 1000m | 800m | 600m | 400m | 200m |
|------------------------|---------------------------|--------------------------|--------------------------|--------------------------|--------------------------|---------------------------|---------------------------|
| Section Times | 1:21.61 [10] (0:10.30) | 1:11.31 [4] (0:11.18) | 1:00.13 [5] (0:11.29) | 0:48.84 [6] (0:11.22) | 0:37.62 [6] (0:11.55) | 0:26.07 [10] (0:12.52) | 0:13.55 [10] (0:13.55) |
| Average Speed [km/h] | 35.0 | 64.3 | 64.9 | 64.5 | 61.4 | 57.0 | 53.0 |
| Top Speed [km/h] | 62.1 | 65.4 | 66.6 | 66.0 | 64.3 | 59.3 | 55.8 |
| Avg. Dist. to Rail [m] | 9.4 | 2.6 | 3.4 | 1.4 | 3.1 | 3.4 | 0.5 |
| Avg. Stride Freq. [Hz] | 2.3 | 2.5 | 2.4 | 2.4 | 2.3 | 2.3 | 2.2 |
| Avg. Stride Length [m] | 4.4 | 7.3 | 7.5 | 7.5 | 7.3 | 7.0 | 6.8 |



Report Created: Sat 13 April 2024 14:53 GMT+10

[] Ranking at each section and finish

-:--- No data available at this section

NA No data available



Page 12/12