

Race 8: XXXX GOLD QTIS Three-Year-Old Maiden Plate - 1350m

17 April 2024 - 15:29



Track Rating: Good 4, Weather: Fine, Rail Position: +10m Entire

Section Field		i				Overall 1:20.61 (0:10.97)	1200m 1:09.64 (0:10.98)	1000m 0:58.66 (0:11.64)	800m 0:47.02 (0:12.43)	600m 0:34.59 (0:11.85)	400m 0:22.74 (0:11.23)	Last 600m 0:34.59	
Rank	TAE	Horse/Jockey	Barrier	Top Speed [km/h]	Fastest Section								Distance Travelled [m]
1	13	VELOZES	8	66.7	0:10.99	1:20.61 [1]	1:09.56 [3]	0:58.57 [2]	0:46.79 [2]	0:34.46 [2]	0:22.67 [2]	0:34.46	
		James Orman		400m	1200m	(0:11.05)	(0:10.99)	(0:11.78)	(0:12.33)	(0:11.79)	(0:11.16)		
2	14	AUTUMN MISS	2	66.5	0:11.07	1:20.85 [2]	1:09.51 [6]	0:58.35 [7]	0:46.57 [6]	0:34.42 [5]	0:22.56 [4]	0:34.42	-1
		Damien Thornton		1200m	400m	(0:11.34)	(0:11.16)	(0:11.78)	(0:12.15)	(0:11.86)	(0:11.07)		
3	3	JONNY DA WOLF	6	66.7	0:11.03	1:20.89 [3]	1:09.85 [2]	0:58.70 [3]	0:46.83 [3]	0:34.51 [4]	0:22.65 [3]	0:34.51	+1
		Mark Du Plessis		400m	400m	(0:11.04)	(0:11.15)	(0:11.87)	(0:12.32)	(0:11.86)	(0:11.03)		
4	9	CRYPTIC SOUND	10	68.5	0:10.91	1:20.98 [4]	1:09.56 [7]	0:58.57 [6]	0:46.80 [5]	0:34.35 [8]	0:22.34 [8]	0:34.35	+18
		Robbie Dolan		400m	400m	(0:11.42)	(0:10.99)	(0:11.77)	(0:12.45)	(0:12.01)	(0:10.91)		
5	12	SKIEDA	3	67.5	0:10.97	1:20.99 [5]	1:09.72 [5]	0:58.59 [5]	0:46.68 [7]	0:34.37 [6]	0:22.57 [5]	0:34.37	+3
		Les Tilley		400m	400m	(0:11.27)	(0:11.13)	(0:11.91)	(0:12.31)	(0:11.80)	(0:10.97)		
6	6	APFEL	9	68.0	0:10.77	1:21.07 [6]	1:09.26 [11]	0:57.93 [12]	0:46.16 [12]	0:34.15 [11]	0:22.26 [10]	0:34.15	-1
		Michael Rodd		400m	400m	(0:11.81)	(0:11.33)	(0:11.77)	(0:12.01)	(0:11.89)	(0:10.77)		
7	7	ARAMINTA	13	67.5	0:10.96	1:21.15 [7]	1:09.41 [10]	0:58.45 [8]	0:46.72 [8]	0:34.53 [7]	0:22.62 [6]	0:34.53	+3
		Samantha Collett		400m	1200m	(0:11.74)	(0:10.96)	(0:11.73)	(0:12.19)	(0:11.91)	(0:10.97)		
8	1	BORN FEARLESS	11	68.1	0:10.86	1:21.20 [8]	1:09.52 [9]	0:58.28 [10]	0:46.57 [10]	0:34.30 [10]	0:22.43 [9]	0:34.30	+3
		Cejay Graham		400m	400m	(0:11.68)	(0:11.24)	(0:11.71)	(0:12.27)	(0:11.87)	(0:10.86)		
9	10	SHE'S GOT LYRICS	12	69.2	0:10.73	1:21.21 [9]	1:09.30 [13]	0:58.12 [11]	0:46.37 [11]	0:34.20 [12]	0:22.32 [12]	0:34.20	+4
		Vlad Duric		400m	400m	(0:11.91)	(0:11.18)	(0:11.75)	(0:12.17)	(0:11.88)	(0:10.73)		
10	15	нотсні	4	66.0	0:10.97	1:21.21 [10]	1:10.24 [1]	0:59.26 [1]	0:47.62 [1]	0:35.19 [1]	0:23.34 [1]	0:35.19	-1
		Jake Bayliss		1200m	Overall	(0:10.97)	(0:10.98)	(0:11.64)	(0:12.43)	(0:11.85)	(0:11.37)		

Scratched: Cherbourg (#2), Tipped Off (#4), Contrick (#8), Shouts All Day (#11), Kidston (#17), Lil' Bit Vaig (#19)

Report Created: Wed 17 April 2024 15:51 GMT+10 (Note: Timing is based on position data)

- [] Ranking at each section and finish
- -:--- No data available at this section
- NA No data available

- SCN Saddle cloth number DNF Did not finish
- DNT Did not track



Page 1/17



Race 8: XXXX GOLD QTIS Three-Year-Old Maiden Plate - 1350m

17 April 2024 - 15:29



Track Rating: Good 4, Weather: Fine, Rail Position: +10m Entire

Section Field	on Times	5				Overall 1:20.61 (0:10.97)	1200m 1:09.64 (0:10.98)	1000m 0:58.66 (0:11.64)	800m 0:47.02 (0:12.43)	600m 0:34.59 (0:11.85)	400m 0:22.74 (0:11.23)	Last 600m 0:34.59	
Rank	TAB	B Horse/Jockey	Barrier	Top Speed [km/h]	Fastest Section								Distance Travelled [m]
11	18	CRIMSON BEAUTY	15	67.0	0:10.96	1:21.46 [11]	1:09.57 [12]	0:58.18 [13]	0:46.48 [13]	0:34.38 [13]	0:22.53 [13]	0:34.38	+4
		Bailey Wheeler		400m	400m	(0:11.89)	(0:11.39)	(0:11.70)	(0:12.10)	(0:11.85)	(0:10.96)		
12	5	ZINOTAR	14	66.6	0:11.09	1:21.80 [12]	1:10.18 [8]	0:59.03 [9]	0:47.26 [9]	0:34.92 [9]	0:22.93 [11]	0:34.92	+10
		Kyle Wilson-Taylor		1200m	400m	(0:11.62)	(0:11.15)	(0:11.77)	(0:12.34)	(0:11.99)	(0:11.09)		
13	16	VERY SWISH	5	66.7	0:11.08	1:22.30 [13]	1:11.06 [4]	0:59.98 [4]	0:48.14 [4]	0:35.94 [3]	0:23.75 [7]	0:35.94	+5
		Marnu Potgieter		1200m	1200m	(0:11.24)	(0:11.08)	(0:11.84)	(0:12.20)	(0:12.19)	(0:11.50)		

Scratched: Cherbourg (#2), Tipped Off (#4), Contrick (#8), Shouts All Day (#11), Kidston (#17), Lil' Bit Vaig (#19)

Report Created: Wed 17 April 2024 15:51 GMT+10 (Note: Timing is based on position data)

- [] Ranking at each section and finish
- -:--- No data available at this section

NA No data available

SCN Saddle cloth number **DNF** Did not finish

DNT Did not track



Page 2/17



Race 8: XXXX GOLD QTIS Three-Year-Old Maiden Plate - 1350m

17 April 2024 - 15:29



Track Rating: Good 4, Weather: Fine, Rail Position: +10m Entire

Section Field		5				200m 0:11.51 (0:11.51)			Last 600m 0:34.59	
Rank	TAE	3 Horse/Jockey	Barrier	Top Speed [km/h]	Fastest Section		Margin			Distance Travelled [m]
1	13	VELOZES	8	66.7	0:10.99	0:11.51 [1]	1:20.61		0:34.46	
		James Orman		400m	1200m	(0:11.51)				
2	14	AUTUMN MISS	2	66.5	0:11.07	0:11.49 [4]	1.41L		0:34.42	-1
		Damien Thornton		1200m	400m	(0:11.49)				
3	3	JONNY DA WOLF	6	66.7	0:11.03	0:11.62 [3]	1.61L		0:34.51	+1
		Mark Du Plessis		400m	400m	(0:11.62)				
4	9	CRYPTIC SOUND	10	68.5	0:10.91	0:11.43 [7]	2.14L		0:34.35	+18
		Robbie Dolan		400m	400m	(0:11.43)				
5	12	SKIEDA	3	67.5	0:10.97	0:11.60 [5]	2.2L		0:34.37	+3
		Les Tilley		400m	400m	(0:11.60)				
6	6	APFEL	9	68.0	0:10.77	0:11.49 [8]	2.69L		0:34.15	-1
		Michael Rodd		400m	400m	(0:11.49)				
7	7	ARAMINTA	13	67.5	0:10.96	0:11.65 [6]	3.17L		0:34.53	+3
		Samantha Collett		400m	1200m	(0:11.65)				
8	1	BORN FEARLESS	11	68.1	0:10.86	0:11.57 [10]	3.48L		0:34.30	+3
		Cejay Graham		400m	400m	(0:11.57)				
9	10	SHE'S GOT LYRICS	12	69.2	0:10.73	0:11.59 [9]	3.53L		0:34.20	+4
		Vlad Duric		400m	400m	(0:11.59)				
10	15	нотсні	4	66.0	0:10.97	0:11.97 [2]	3.53L		0:35.19	-1
		Jake Bayliss		1200m	Overall	(0:11.97)				

Scratched: Cherbourg (#2), Tipped Off (#4), Contrick (#8), Shouts All Day (#11), Kidston (#17), Lil' Bit Vaig (#19)

Report Created: Wed 17 April 2024 15:51 GMT+10 (Note: Timing is based on position data)

- [] Ranking at each section and finish
- -:--- No data available at this section

NA No data available

- SCN Saddle cloth number DNF Did not finish
- DNT Did not track



Page 3/17



Race 8: XXXX GOLD QTIS Three-Year-Old Maiden Plate - 1350m

17 April 2024 - 15:29



Track Rating: Good 4, Weather: Fine, Rail Position: +10m Entire

Section Field		i				200m 0:11.51 (0:11.51)			Last 600m 0:34.59	
Rank	ТАВ	Horse/Jockey	Barrier	Top Speed [km/h]	Fastest Section		Margin			Distance Travelled [m]
11	18	CRIMSON BEAUTY	15	67.0	0:10.96	0:11.57 [11]	4.96L		0:34.38	+4
		Bailey Wheeler		400m	400m	(0:11.57)				
12	5	ZINOTAR	14	66.6	0:11.09	0:11.84 [12]	6.99L		0:34.92	+10
		Kyle Wilson-Taylor		1200m	400m	(0:11.84)				
13	16	VERY SWISH	5	66.7	0:11.08	0:12.25 [13]	9.93L		0:35.94	+5
		Marnu Potgieter		1200m	1200m	(0:12.25)				

Scratched: Cherbourg (#2), Tipped Off (#4), Contrick (#8), Shouts All Day (#11), Kidston (#17), Lil' Bit Vaig (#19)

Report Created: Wed 17 April 2024 15:51 GMT+10 (Note: Timing is based on position data)

- [] Ranking at each section and finish
- -:--- No data available at this section

NA No data available

SCNSaddle cloth numberDNFDid not finish

DNT Did not track



Page 4/17

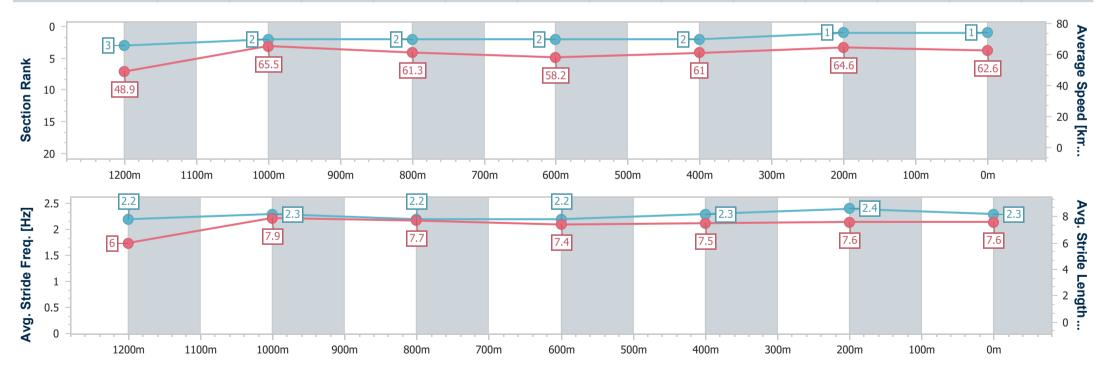
Horse/Jockey Name	Velozes
Final Rank	1
Fastest Section Time (Section)	0:10.99 (1200m)
Top Speed [km/h] (Section)	66.7 (400m)
Race State	Finished





17 April 2024 - 15:29 Track Rating: Good 4, Weather: Fine, Rail Position: +10m Entire

Section	Overall	1200m	1000m	800m	600m	400m	200m
Section Times	1:20.61 [1] (0:11.05)	1:09.56 [3] (0:10.99)	0:58.57 [2] (0:11.78)	0:46.79 [2] (0:12.33)	0:34.46 [2] (0:11.79)	0:22.67 [2] (0:11.16)	0:11.51 [1] (0:11.51)
Average Speed [km/h]	48.9	65.5	61.3	58.2	61.0	64.6	62.6
Top Speed [km/h]	65.1	66.7	63.9	59.8	62.6	66.7	65.8
Avg. Dist. to Rail [m]	4.6	1.7	0.4	0.4	0.5	0.9	1.5
Avg. Stride Freq. [Hz]	2.2	2.3	2.2	2.2	2.3	2.4	2.3
Avg. Stride Length [m]	6.0	7.9	7.7	7.4	7.5	7.6	7.6



Report Created: Wed 17 April 2024 15:51 GMT+10

[] Ranking at each section and finish

-:--- No data available at this section

NA No data available



Page 5/17

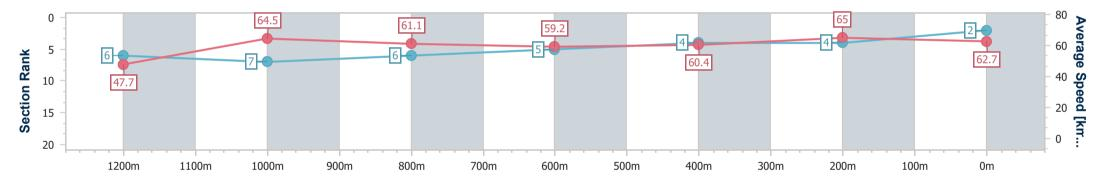
Horse/Jockey Name	Autumn Miss
Final Rank	2
Fastest Section Time (Section)	0:11.07 (400m)
Top Speed [km/h] (Section)	66.5 (1200m)
Race State	Finished

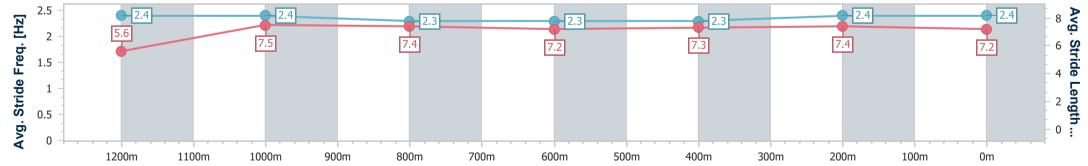




17 April 2024 - 15:29 Track Rating: Good 4, Weather: Fine, Rail Position: +10m Entire

Section	Overall	1200m	1000m	800m	600m	400m	200m			
Section Times	1:20.85 [2] (0:11.34)	1:09.51 [6] (0:11.16)	0:58.35 [7] (0:11.78)	0:46.57 [6] (0:12.15)	0:34.42 [5] (0:11.86)	0:22.56 [4] (0:11.07)	0:11.49 [4] (0:11.49)			
Average Speed [km/h]	47.7	64.5	61.1	59.2	60.4	65.0	62.7			
Top Speed [km/h]	64.2	66.5	64.7	60.4	62.7	66.4	64.2			
Avg. Dist. to Rail [m]	1.1	0.5	0.6	0.2	0.8	0.9	1.3			
Avg. Stride Freq. [Hz]	2.4	2.4	2.3	2.3	2.3	2.4	2.4			
Avg. Stride Length [m]	5.6	7.5	7.4	7.2	7.3	7.4	7.2			





Report Created: Wed 17 April 2024 15:51 GMT+10

[] Ranking at each section and finish

-:--- No data available at this section

NA No data available



Page 6/17

Horse/Jockey
Final Rank
Fastest Sectio
Top Speed [kn
Race State

orse/Jockey Name	Jonny Da Wolf
nal Rank	3
stest Section Time (Section)	0:11.03 (400m)
op Speed [km/h] (Section)	66.7 (400m)
ace State	Finished





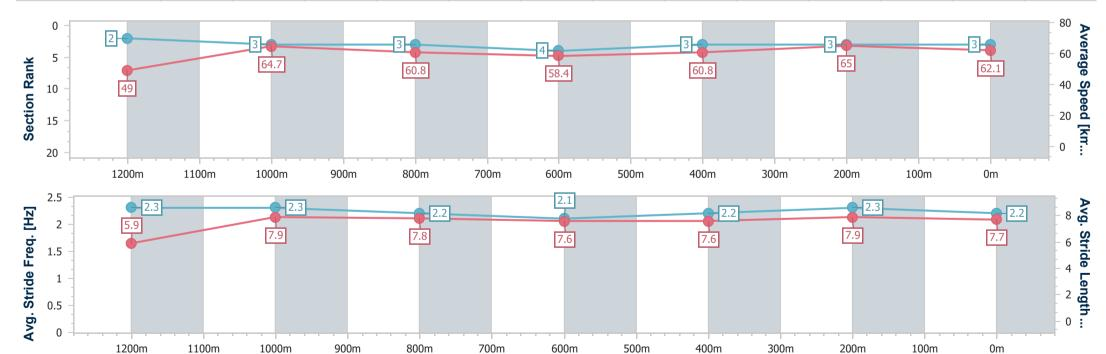
Page 7/17

TRIPLESDATA

17 April 2024 - 15:29 Track Rating: Good 4, Weather: Fine, Rail Position: +10m Entire

data processed by

Section	Overall	1200m	1000m	800m	600m	400m	200m	
Section Times	1:20.89 [3] (0:11.04)	1:09.85 [2] (0:11.15)	0:58.70 [3] (0:11.87)	0:46.83 [3] (0:12.32)	0:34.51 [4] (0:11.86)	0:22.65 [3] (0:11.03)	0:11.62 [3] (0:11.62)	
Average Speed [km/h]	49.0	64.7	60.8	58.4	60.8	65.0	62.1	
Top Speed [km/h]	64.5	65.4	63.7	60.6	62.9	66.7	64.4	
Avg. Dist. to Rail [m]	4.1	1.7	1.6	0.2	0.3	0.9	2.2	
Avg. Stride Freq. [Hz]	2.3	2.3	2.2	2.1	2.2	2.3	2.2	
Avg. Stride Length [m]	5.9	7.9	7.8	7.6	7.6	7.9	7.7	



Report Created: Wed 17 April 2024 15:51 GMT+10

[] Ranking at each section and finish

-:--- No data available at this section

NA No data available

	Horse/Jockey Name	Cryptic Sound
	Final Rank	4
	Fastest Section Time (Section)	0:10.91 (400m)
	Top Speed [km/h] (Section)	68.5 (400m)
	Race State	Finished



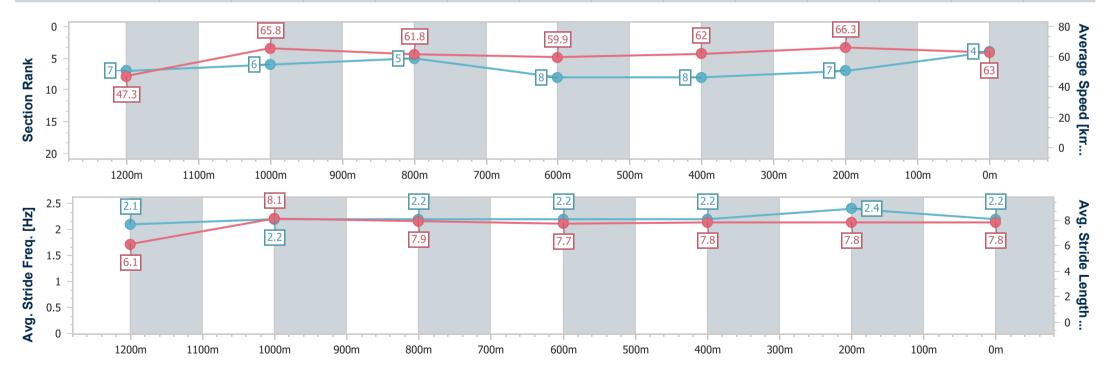


Page 8/17

17 April 2024 - 15:29 Track Rating: Good 4, Weather: Fine, Rail Position: +10m Entire

data processed by

Section	Overall	1200m	1000m	800m	600m	400m	200m
Section Times	1:20.98 [4] (0:11.42)	1:09.56 [7] (0:10.99)	0:58.57 [6] (0:11.77)	0:46.80 [5] (0:12.45)	0:34.35 [8] (0:12.01)	0:22.34 [8] (0:10.91)	0:11.43 [7] (0:11.43)
Average Speed [km/h]	47.3	65.8	61.8	59.9	62.0	66.3	63.0
Top Speed [km/h]	61.5	67.3	65.5	61.2	65.0	68.5	65.0
Avg. Dist. to Rail [m]	4.7	0.9	3.0	7.9	5.8	4.5	5.5
Avg. Stride Freq. [Hz]	2.1	2.2	2.2	2.2	2.2	2.4	2.2
Avg. Stride Length [m]	6.1	8.1	7.9	7.7	7.8	7.8	7.8



Report Created: Wed 17 April 2024 15:51 GMT+10

[] Ranking at each section and finish

-:--- No data available at this section

NA No data available

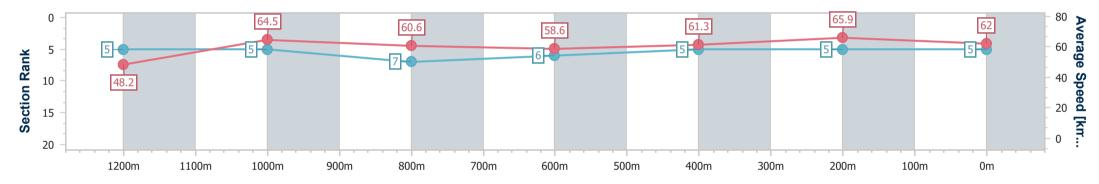
Horse/Jockey Name	Skieda
Final Rank	5
Fastest Section Time (Section)	0:10.97 (400m)
Top Speed [km/h] (Section)	67.5 (400m)
Race State	Finished

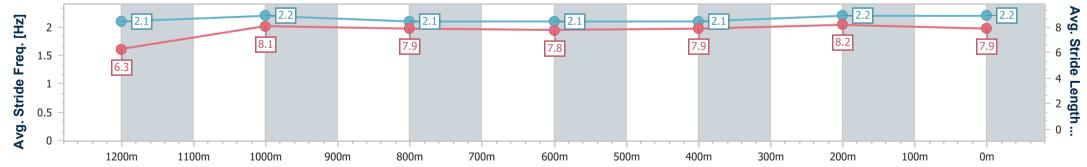




17 April 2024 - 15:29 Track Rating: Good 4, Weather: Fine, Rail Position: +10m Entire

Section	Overall	1200m	1000m	800m	600m	400m	200m
Section Times	1:20.99 [5] (0:11.27)	1:09.72 [5] (0:11.13)	0:58.59 [5] (0:11.91)	0:46.68 [7] (0:12.31)	0:34.37 [6] (0:11.80)	0:22.57 [5] (0:10.97)	0:11.60 [5] (0:11.60)
Average Speed [km/h]	48.2	64.5	60.6	58.6	61.3	65.9	62.0
Top Speed [km/h]	62.7	66.1	64.1	60.0	63.6	67.5	64.9
Avg. Dist. to Rail [m]	2.0	1.3	1.2	0.7	0.6	1.7	3.7
Avg. Stride Freq. [Hz]	2.1	2.2	2.1	2.1	2.1	2.2	2.2
Avg. Stride Length [m]	6.3	8.1	7.9	7.8	7.9	8.2	7.9





Report Created: Wed 17 April 2024 15:51 GMT+10

[] Ranking at each section and finish

-:--- No data available at this section

NA No data available



Page 9/17

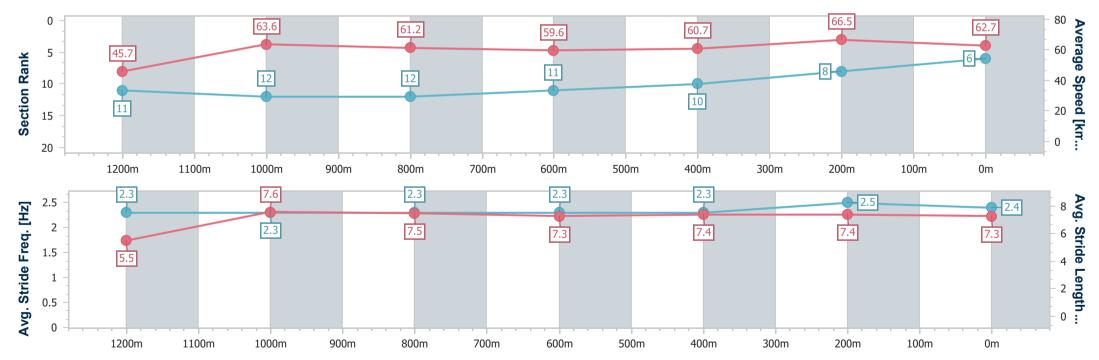
	Horse/Jockey Name	Apfel
	Final Rank	6
	Fastest Section Time (Section)	0:10.77 (400m)
	Top Speed [km/h] (Section)	68.0 (400m)
	Race State	Finished





17 April 2024 - 15:29 Track Rating: Good 4, Weather: Fine, Rail Position: +10m Entire

Section	Overall	1200m	1000m	800m	600m	400m	200m			
Section Times	1:21.07 [6] (0:11.81)	1:09.26 [11] (0:11.33)	0:57.93 [12] (0:11.77)	0:46.16 [12] (0:12.01)	0:34.15 [11] (0:11.89)	0:22.26 [10] (0:10.77)	0:11.49 [8] (0:11.49)			
Average Speed [km/h]	45.7	63.6	61.2	59.6	60.7	66.5	62.7			
Top Speed [km/h]	62.7	66.5	65.4	61.0	64.8	68.0	65.2			
Avg. Dist. to Rail [m]	4.9	0.4	0.3	0.5	0.4	0.7	0.7			
Avg. Stride Freq. [Hz]	2.3	2.3	2.3	2.3	2.3	2.5	2.4			
Avg. Stride Length [m]	5.5	7.6	7.5	7.3	7.4	7.4	7.3			



Report Created: Wed 17 April 2024 15:51 GMT+10

[] Ranking at each section and finish

-:--- No data available at this section

NA No data available



Page 10/17

E

Т

Horse/Jockey Name	Araminta
Final Rank	7
Fastest Section Time (Section)	0:10.96 (1200m)
Гор Speed [km/h] (Section)	67.5 (400m)
Race State	Finished

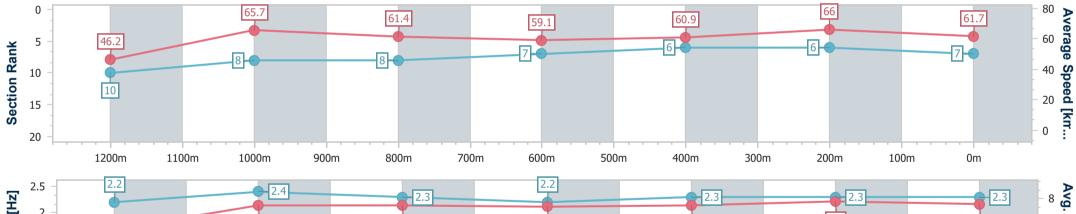


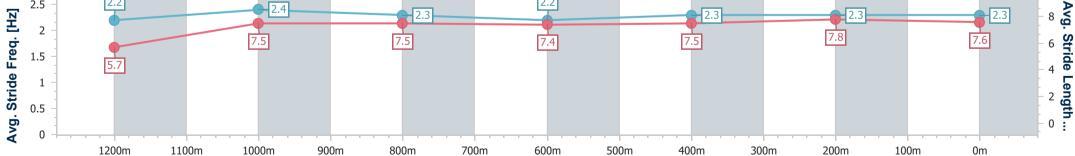
Doomben QLD Professional Race 8: XXXX GOLD QTIS Three-Year-Old Maiden Plate -1350m



17 April 2024 - 15:29 Track Rating: Good 4, Weather: Fine, Rail Position: +10m Entire

Section	Overall	1200m	1000m	800m	600m	400m	200m
Section Times	1:21.15 [7] (0:11.74)	1:09.41 [10] (0:10.96)	0:58.45 [8] (0:11.73)	0:46.72 [8] (0:12.19)	0:34.53 [7] (0:11.91)	0:22.62 [6] (0:10.97)	0:11.65 [6] (0:11.65)
Average Speed [km/h]	46.2	65.7	61.4	59.1	60.9	66.0	61.7
Top Speed [km/h]	64.5	67.0	65.1	60.5	63.3	67.5	65.1
Avg. Dist. to Rail [m]	5.8	1.0	0.6	0.5	1.2	2.5	4.4
Avg. Stride Freq. [Hz]	2.2	2.4	2.3	2.2	2.3	2.3	2.3
Avg. Stride Length [m]	5.7	7.5	7.5	7.4	7.5	7.8	7.6





Report Created: Wed 17 April 2024 15:51 GMT+10

[] Ranking at each section and finish

-:--- No data available at this section

NA No data available



Page 11/17

	I

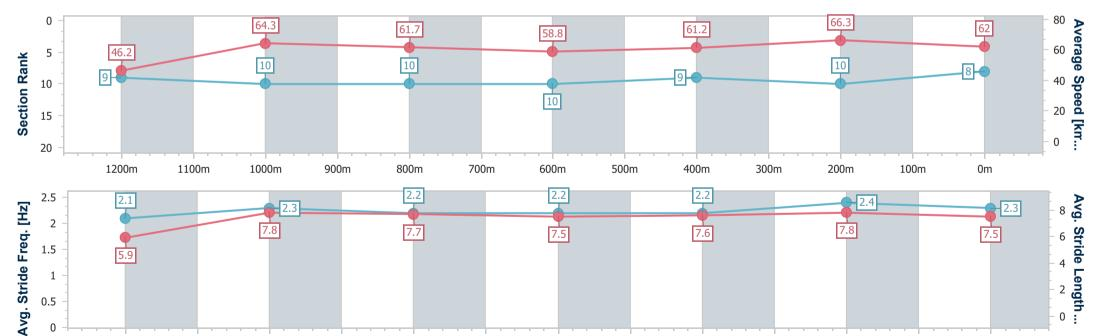
Horse/Jockey Name	Born Fearless
Final Rank	8
Fastest Section Time (Section)	0:10.86 (400m)
Top Speed [km/h] (Section)	68.1 (400m)
Race State	Finished





17 April 2024 - 15:29 Track Rating: Good 4, Weather: Fine, Rail Position: +10m Entire

Section	Overall	1200m	1000m	800m	600m	400m	200m			
Section Times	1:21.20 [8] (0:11.68)	1:09.52 [9] (0:11.24)	0:58.28 [10] (0:11.71)	0:46.57 [10] (0:12.27)	0:34.30 [10] (0:11.87)	0:22.43 [9] (0:10.86)	0:11.57 [10] (0:11.57)			
Average Speed [km/h]	46.2	64.3	61.7	58.8	61.2	66.3	62.0			
Top Speed [km/h]	62.3	66.3	63.9	59.8	63.6	68.1	65.6			
Avg. Dist. to Rail [m]	6.5	1.2	0.8	1.1	1.0	1.2	1.4			
Avg. Stride Freq. [Hz]	2.1	2.3	2.2	2.2	2.2	2.4	2.3			
Avg. Stride Length [m]	5.9	7.8	7.7	7.5	7.6	7.8	7.5			



600m

500m

400m

300m

200m

100m

data processed by

0m

Page 12/17

Report Created: Wed 17 April 2024 15:51 GMT+10

1100m

1000m

800m

900m

700m

1200m

Ranking at each section and finish []

No data available at this section $\{a_i^*\}_{i=1,\dots,n-1}$

No data available NA

0

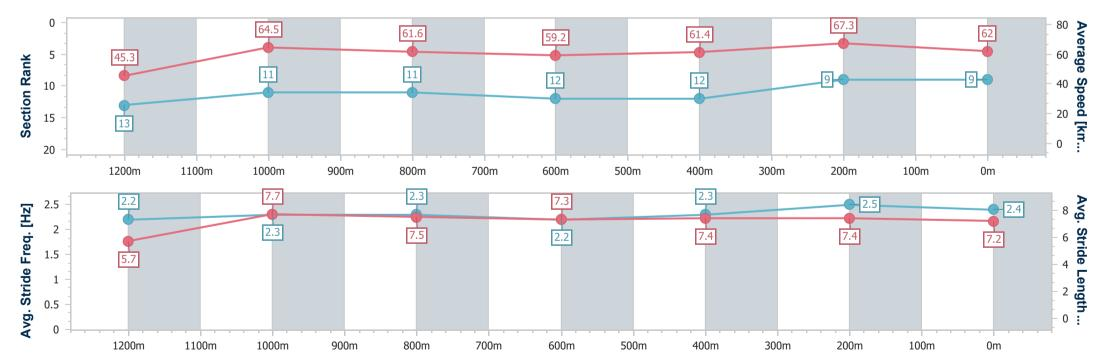
Horse/Jockey Name	She's Got Lyrics
Final Rank	9
Fastest Section Time (Section)	0:10.73 (400m)
Top Speed [km/h] (Section)	69.2 (400m)
Race State	Finished





17 April 2024 - 15:29 Track Rating: Good 4, Weather: Fine, Rail Position: +10m Entire

Section	Overall	1200m	1000m	800m	600m	400m	200m
Section Times	1:21.21 [9] (0:11.91)	1:09.30 [13] (0:11.18)	0:58.12 [11] (0:11.75)	0:46.37 [11] (0:12.17)	0:34.20 [12] (0:11.88)	0:22.32 [12] (0:10.73)	0:11.59 [9] (0:11.59)
Average Speed [km/h]	45.3	64.5	61.6	59.2	61.4	67.3	62.0
Top Speed [km/h]	62.8	67.1	65.4	60.5	65.1	69.2	66.2
Avg. Dist. to Rail [m]	7.2	1.4	1.8	0.2	2.1	3.8	6.5
Avg. Stride Freq. [Hz]	2.2	2.3	2.3	2.2	2.3	2.5	2.4
Avg. Stride Length [m]	5.7	7.7	7.5	7.3	7.4	7.4	7.2



Report Created: Wed 17 April 2024 15:51 GMT+10

[] Ranking at each section and finish

-:--- No data available at this section

NA No data available



Page 13/17

Horse/Jockey Name	Hotchi
Final Rank	10
Fastest Section Time (Section)	0:10.97 (Overall)
Top Speed [km/h] (Section)	66.0 (1200m)
Race State	Finished

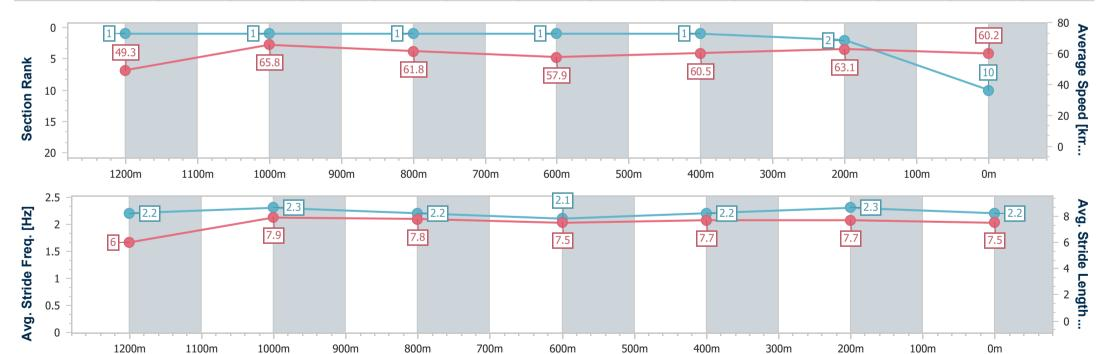


17 April 2024 - 15:29



Track Rating: Good 4, Weather: Fine, Rail Position: +10m Entire

Section	Overall	1200m	1000m	800m	600m	400m	200m
Section Times	1:21.21 [10] (0:10.97)	1:10.24 [1] (0:10.98)	0:59.26 [1] (0:11.64)	0:47.62 [1] (0:12.43)	0:35.19 [1] (0:11.85)	0:23.34 [1] (0:11.37)	0:11.97 [2] (0:11.97)
Average Speed [km/h]	49.3	65.8	61.8	57.9	60.5	63.1	60.2
Top Speed [km/h]	65.2	66.0	65.2	59.7	61.6	64.4	63.1
Avg. Dist. to Rail [m]	1.9	0.3	0.4	0.2	0.8	1.1	0.7
Avg. Stride Freq. [Hz]	2.2	2.3	2.2	2.1	2.2	2.3	2.2
Avg. Stride Length [m]	6.0	7.9	7.8	7.5	7.7	7.7	7.5



Report Created: Wed 17 April 2024 15:51 GMT+10

[] Ranking at each section and finish

-:--- No data available at this section

NA No data available



Page 14/17

|--|

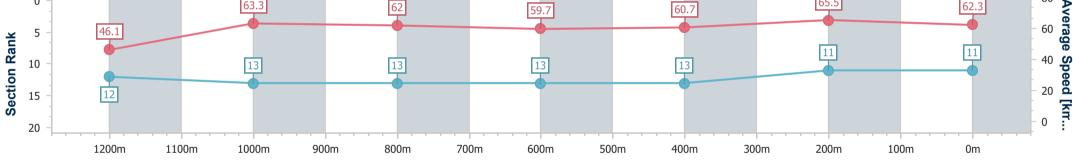
Horse/Jockey Name	Crimson Beauty
Final Rank	11
Fastest Section Time (Section)	0:10.96 (400m)
Top Speed [km/h] (Section)	67.0 (400m)
Race State	Finished

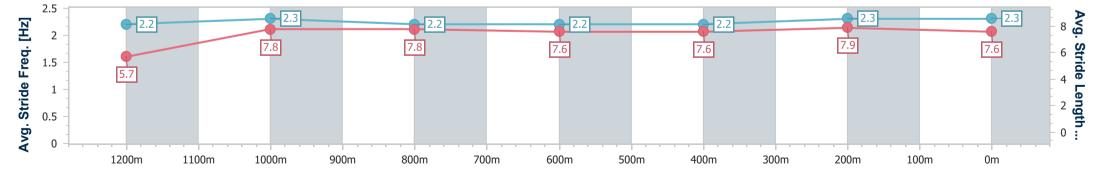




17 April 2024 - 15:29 Track Rating: Good 4, Weather: Fine, Rail Position: +10m Entire

Section	Overall	1200m	1000m	800m	600m	400m	200m			
Section Times	1:21.46 [11] (0:11.89)	1:09.57 [12] (0:11.39)	0:58.18 [13] (0:11.70)	0:46.48 [13] (0:12.10)	0:34.38 [13] (0:11.85)	0:22.53 [13] (0:10.96)	0:11.57 [11] (0:11.57)			
Average Speed [km/h]	46.1	63.3	62.0	59.7	60.7	65.5	62.3			
Top Speed [km/h]	61.4	66.4	66.3	61.1	64.7	67.0	64.5			
Avg. Dist. to Rail [m]	10.0	2.8	1.8	0.9	0.5	1.3	0.3			
Avg. Stride Freq. [Hz]	2.2	2.3	2.2	2.2	2.2	2.3	2.3			
Avg. Stride Length [m]	5.7	7.8	7.8	7.6	7.6	7.9	7.6			





Report Created: Wed 17 April 2024 15:51 GMT+10

[] Ranking at each section and finish

-:--- No data available at this section

NA No data available



Page 15/17

Horse/Jockey Name	Zinotar
Final Rank	12
Fastest Section Time (Section)	0:11.09 (400m)
Top Speed [km/h] (Section)	66.6 (1200m)
Race State	Finished



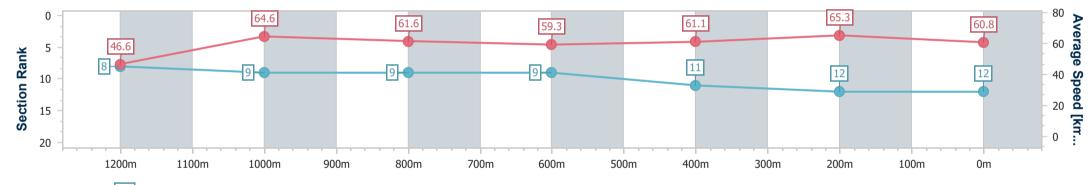
Doomben QLD Professional Race 8: XXXX GOLD QTIS Three-Year-Old Maiden Plate -1350m

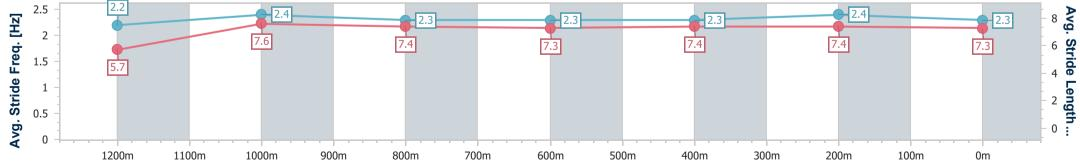


Track Rating: Good 4, Weather: Fine, Rail Position: +10m Entire

17 April 2024 - 15:29

Section	Overall	1200m	1000m	800m	600m	400m	200m			
Section Times	1:21.80 [12] (0:11.62)	1:10.18 [8] (0:11.15)	0:59.03 [9] (0:11.77)	0:47.26 [9] (0:12.34)	0:34.92 [9] (0:11.99)	0:22.93 [11] (0:11.09)	0:11.84 [12] (0:11.84)			
Average Speed [km/h]	46.6	64.6	61.6	59.3	61.1	65.3	60.8			
Top Speed [km/h]	62.8	66.6	64.6	60.4	64.7	66.6	64.4			
Avg. Dist. to Rail [m]	8.4	1.9	1.7	4.0	3.6	3.1	3.3			
Avg. Stride Freq. [Hz]	2.2	2.4	2.3	2.3	2.3	2.4	2.3			
Avg. Stride Length [m]	5.7	7.6	7.4	7.3	7.4	7.4	7.3			





Report Created: Wed 17 April 2024 15:51 GMT+10

Ranking at each section and finish []

No data available at this section $\{a_i^*\}_{i=1,\dots,n-1}$

No data available NA



Page 16/17

E

Т

Horse/Jockey Name	Very Swish
Final Rank	13
Fastest Section Time (Section)	0:11.08 (1200m)
Гор Speed [km/h] (Section)	66.7 (1200m)
Race State	Finished

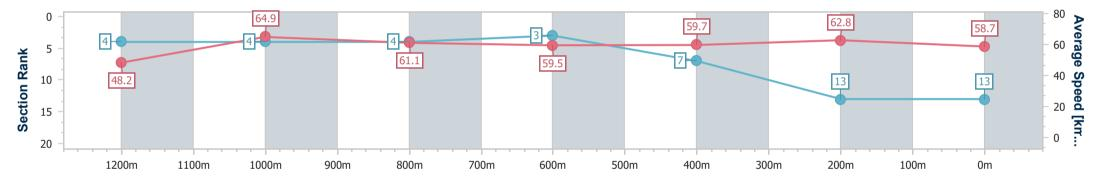


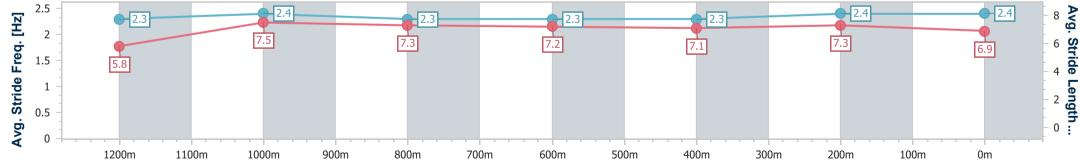
Doomben QLD Professional Race 8: XXXX GOLD QTIS Three-Year-Old Maiden Plate -1350m



17 April 2024 - 15:29 Track Rating: Good 4, Weather: Fine, Rail Position: +10m Entire

Section	Overall	1200m	1000m	800m	600m	400m	200m
Section Times	1:22.30 [13] (0:11.24)	1:11.06 [4] (0:11.08)	0:59.98 [4] (0:11.84)	0:48.14 [4] (0:12.20)	0:35.94 [3] (0:12.19)	0:23.75 [7] (0:11.50)	0:12.25 [13] (0:12.25)
Average Speed [km/h]	48.2	64.9	61.1	59.5	59.7	62.8	58.7
Top Speed [km/h]	63.4	66.7	64.3	60.1	60.5	64.0	62.7
Avg. Dist. to Rail [m]	3.3	2.2	2.2	1.6	1.6	3.3	3.5
Avg. Stride Freq. [Hz]	2.3	2.4	2.3	2.3	2.3	2.4	2.4
Avg. Stride Length [m]	5.8	7.5	7.3	7.2	7.1	7.3	6.9





Report Created: Wed 17 April 2024 15:51 GMT+10

[] Ranking at each section and finish

-:--- No data available at this section

NA No data available



Page 17/17