

#### Race 4: SAVE THE DATE ROCKY CUP JULY 13 OPEN Handicap - 1500m



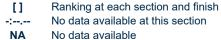
18 April 2024 - 12:12

Track Rating: Soft 5, Weather: Overcast, Rail Position: +6m

Section Field		s				Overall 1:29.97 (0:07.87)	1400m 1:22.10 (0:12.18)	1200m 1:09.92 (0:12.26)	1000m 0:57.66 (0:11.94)	800m 0:45.72 (0:11.63)	600m 0:34.09 (0:11.05)	400m 0:23.04 (0:11.11)	Last 600m 0:34.09	
Rank	TAE	3 Horse/Jockey	Barrier	Top Speed [km/h]	Fastest Section									Distance Travelled [m]
1	3	FIGHTING COMMANDO	3	66.4	0:07.87	1:29.97 [1]	1:22.10 [1]	1:09.92 [1]	0:57.66 [1]	0:45.72 [1]	0:34.09 [1]	0:23.04 [1]	0:34.09	
		Ashley Butler		400m	Overall	(0:07.87)	(0:12.18)	(0:12.26)	(0:11.94)	(0:11.63)	(0:11.05)	(0:11.11)		
2	5	DEVIL KICK	5	67.6	0:08.52	1:30.29 [2]	1:21.77 [5]	1:09.60 [5]	0:57.32 [5]	0:45.38 [5]	0:33.74 [5]	0:22.81 [4]	0:33.74	-5
		Jake Bayliss		400m	Overall	(0:08.52)	(0:12.17)	(0:12.28)	(0:11.94)	(0:11.64)	(0:10.93)	(0:11.00)		
3	4	SHAMEDY	4	67.1	0:08.15	1:30.45 [3]	1:22.30 [3]	1:10.06 [3]	0:57.77 [3]	0:45.81 [3]	0:34.18 [3]	0:23.21 [3]	0:34.18	+1
		Les Tilley		600m	Overall	(0:08.15)	(0:12.24)	(0:12.29)	(0:11.96)	(0:11.63)	(0:10.97)	(0:11.17)		
4	2	BOLD PEDRO	2	66.8	0:08.02	1:30.88 [4]	1:22.86 [2]	1:10.59 [2]	0:58.33 [2]	0:46.33 [2]	0:34.70 [2]	0:23.73 [2]	0:34.70	+1
		Ryan Wiggins		600m	Overall	(0:08.02)	(0:12.27)	(0:12.26)	(0:12.00)	(0:11.63)	(0:10.97)	(0:11.41)		
5	6	KOTABHARU	6	66.5	0:08.40	1:31.12 [5]	1:22.72 [4]	1:10.52 [4]	0:58.29 [4]	0:46.27 [4]	0:34.61 [4]	0:23.47 [5]	0:34.61	+4
		Warwick Satherley		600m	Overall	(0:08.40)	(0:12.20)	(0:12.23)	(0:12.02)	(0:11.66)	(0:11.14)	(0:11.24)		

Scratched: Seisme (#8), Knowitall Jack (#7), Knight's Sword (#1)





SCN Saddle cloth number
DNF Did not finish
DNT Did not track





#### Race 4: SAVE THE DATE ROCKY CUP JULY 13 OPEN Handicap - 1500m



18 April 2024 - 12:12

Track Rating: Soft 5, Weather: Overcast, Rail Position: +6m

Secti Field	on Times	S				200m 0:11.93 (0:11.93)			0:34.09	
Rank	TAE	3 Horse/Jockey	Barrier	Top Speed [km/h]	Fastest Section		Margin			Distance Travelled [m]
1	3	FIGHTING COMMANDO	3	66.4	0:07.87	0:11.93 [1]	1:29.97		0:34.09	
		Ashley Butler		400m	Overall	(0:11.93)				
2	5	DEVIL KICK	5	67.6	0:08.52	0:11.81 [3]	1.92L		0:33.74	-5
		Jake Bayliss		400m	Overall	(0:11.81)				
3	4	SHAMEDY	4	67.1	0:08.15	0:12.04 [2]	2.86L		0:34.18	+1
		Les Tilley		600m	Overall	(0:12.04)				
4	2	BOLD PEDRO	2	66.8	0:08.02	0:12.32 [4]	5.35L		0:34.70	+1
		Ryan Wiggins		600m	Overall	(0:12.32)				
5	6	KOTABHARU	6	66.5	0:08.40	0:12.23 [5]	6.78L		0:34.61	+4

Scratched: Seisme (#8), Knowitall Jack (#7), Knight's Sword (#1)

Warwick Satherley



600m

Overall

No data available

NA

(0:12.23)



# Horse/Jockey Name Fighting Commando Final Rank 1 Fastest Section Time (Section) 0:07.87 (Overall) Top Speed [km/h] (Section) 66.4 (400m) Race State Finished



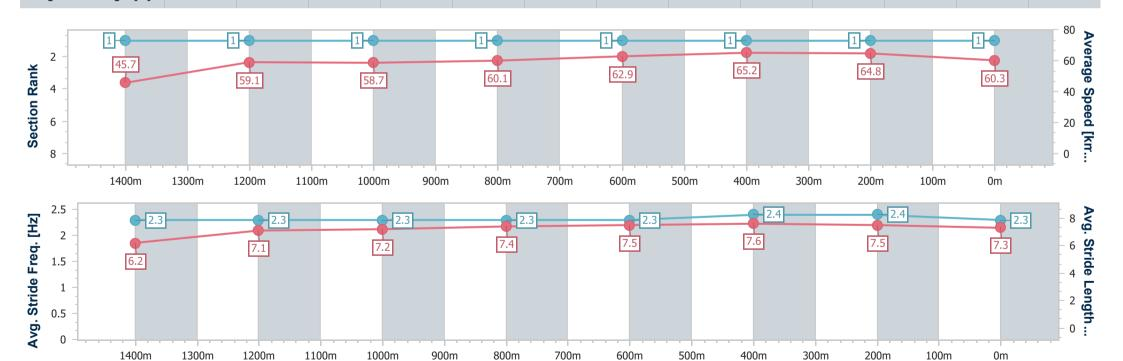
### Rockhampton QLD Professional

Race 4: SAVE THE DATE ROCKY CUP JULY 13 OPEN Handicap - 1500m



Track Rating: Soft 5, Weather: Overcast, Rail Position: +6m

Section	Overall	1400m	1200m	1000m	800m	600m	400m	200m		
Section Times	1:29.97 [1] (0:07.87)	1:22.10 [1] (0:12.18)	1:09.92 [1] (0:12.26)	0:57.66 [1] (0:11.94)	0:45.72 [1] (0:11.63)	0:34.09 [1] (0:11.05)	0:23.04 [1] (0:11.11)	0:11.93 [1] (0:11.93)		
Average Speed [km/h]	45.7	59.1	58.7	60.1	62.9	65.2	64.8	60.3		
Top Speed [km/h]	58.3	59.6	59.1	62.3	64.2	66.2	66.4	63.9		
Avg. Dist. to Rail [m]	1.2	1.3	1.1	0.7	2.0	3.2	3.5	3.8		
Avg. Stride Freq. [Hz]	2.3	2.3	2.3	2.3	2.3	2.4	2.4	2.3		
Avg. Stride Length [m]	6.2	7.1	7.2	7.4	7.5	7.6	7.5	7.3		



Report Created: Thu 18 April 2024 12:27 GMT+10

[] Ranking at each section and finish

-:--- No data available at this section

NA No data available





Horse/Jockey Name	Devil Kick
Final Rank	2
Fastest Section Time (Section)	0:08.52 (Overall)
Top Speed [km/h] (Section)	67.6 (400m)
Race State	Finished

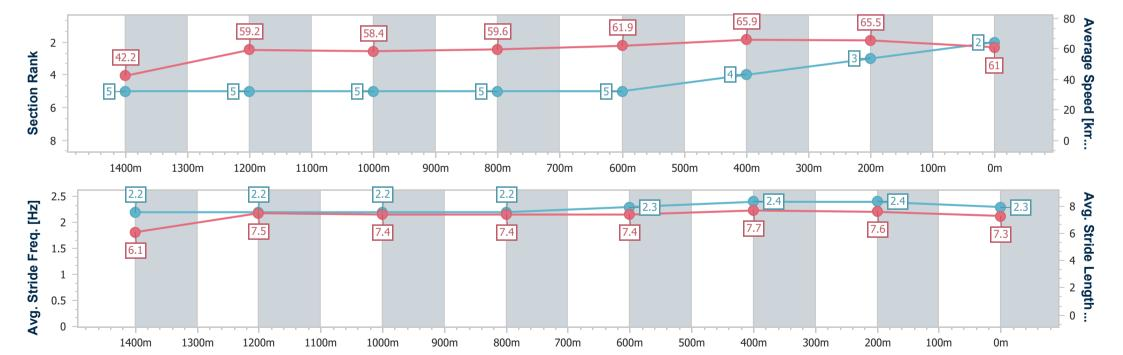


Race 4: SAVE THE DATE ROCKY CUP JULY 13 OPEN Handicap - 1500m



Track Rating: Soft 5, Weather: Overcast, Rail Position: +6m

Section	Overall	1400m	1200m	1000m	800m	600m	400m	200m		
Section Times	1:30.29 [2] (0:08.52)	1:21.77 [5] (0:12.17)	1:09.60 [5] (0:12.28)	0:57.32 [5] (0:11.94)	0:45.38 [5] (0:11.64)	0:33.74 [5] (0:10.93)	0:22.81 [4] (0:11.00)	0:11.81 [3] (0:11.81)		
Average Speed [km/h]	42.2	59.2	58.4	59.6	61.9	65.9	65.5	61.0		
Top Speed [km/h]	58.7	60.0	59.5	60.6	64.4	67.4	67.6	64.2		
Avg. Dist. to Rail [m]	1.8	2.1	2.3	1.8	1.0	3.6	7.1	6.7		
Avg. Stride Freq. [Hz]	2.2	2.2	2.2	2.2	2.3	2.4	2.4	2.3		
Avg. Stride Length [m]	6.1	7.5	7.4	7.4	7.4	7.7	7.6	7.3		



Report Created: Thu 18 April 2024 12:27 GMT+10

[] Ranking at each section and finish

No data available at this section -0----

NA No data available



Page 4/7



# Horse/Jockey Name Final Rank Fastest Section Time (Section) Top Speed [km/h] (Section) Race State Shamedy 0:08.15 (Overall) 67.1 (600m) Finished



## Rockhampton QLD Professional

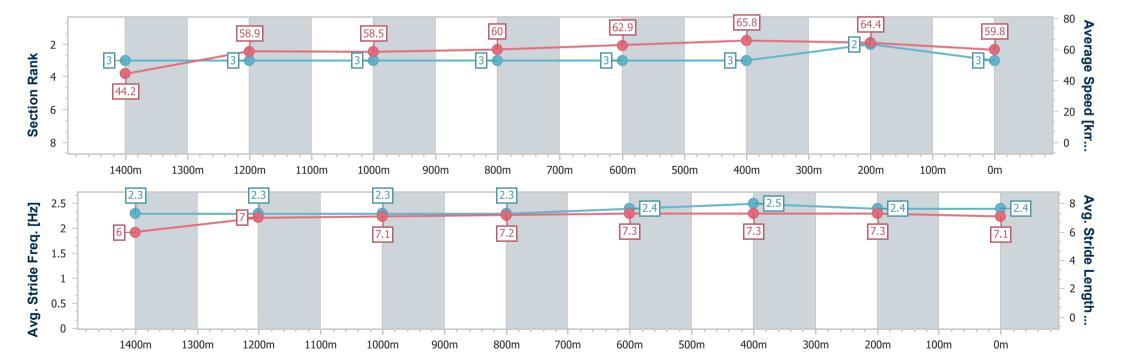
Race 4: SAVE THE DATE ROCKY CUP JULY 13 OPEN Handicap - 1500m



18 April 2024 - 12:12

Track Rating: Soft 5, Weather: Overcast, Rail Position: +6m

Section	Overall	1400m	1200m	1000m	800m	600m	400m	200m	
Section Times	1:30.45 [3] (0:08.15)	1:22.30 [3] (0:12.24)	1:10.06 [3] (0:12.29)	0:57.77 [3] (0:11.96)	0:45.81 [3] (0:11.63)	0:34.18 [3] (0:10.97)	0:23.21 [3] (0:11.17)	0:12.04 [2] (0:12.04)	
Average Speed [km/h]	44.2	58.9	58.5	60.0	62.9	65.8	64.4	59.8	
Top Speed [km/h]	58.8	59.5	59.3	61.9	63.9	67.1	66.1	62.9	
Avg. Dist. to Rail [m]	1.0	1.0	1.0	0.8	2.0	4.9	4.6	4.5	
Avg. Stride Freq. [Hz]	2.3	2.3	2.3	2.3	2.4	2.5	2.4	2.4	
Avg. Stride Length [m]	6.0	7.0	7.1	7.2	7.3	7.3	7.3	7.1	



Report Created: Thu 18 April 2024 12:27 GMT+10

[] Ranking at each section and finish

-:--.- No data available at this section

NA No data available



Page 5/7



# Horse/Jockey Name Final Rank Fastest Section Time (Section) Top Speed [km/h] (Section) Race State Bold Pedro 4 0:08.02 (Overall) 66.8 (600m) Finished



### Rockhampton QLD Professional

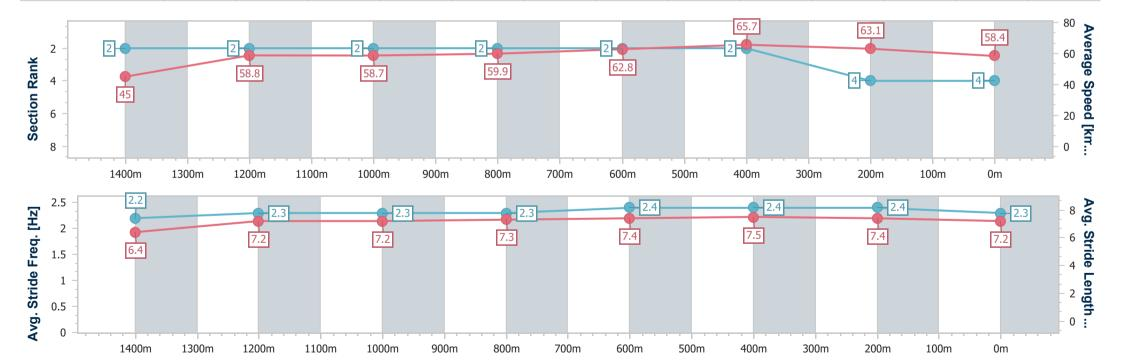
Race 4: SAVE THE DATE ROCKY CUP JULY 13 OPEN Handicap - 1500m



18 April 2024 - 12:12

Track Rating: Soft 5, Weather: Overcast, Rail Position: +6m

Section	Overall	1400m	1200m	1000m	800m	600m	400m	200m			
Section Times	1:30.88 [4] (0:08.02)	1:22.86 [2] (0:12.27)	1:10.59 [2] (0:12.26)	0:58.33 [2] (0:12.00)	0:46.33 [2] (0:11.63)	0:34.70 [2] (0:10.97)	0:23.73 [2] (0:11.41)	0:12.32 [4] (0:12.32)			
Average Speed [km/h]	45.0	58.8	58.7	59.9	62.8	65.7	63.1	58.4			
Top Speed [km/h]	56.4	59.5	59.3	62.1	64.9	66.8	65.4	60.9			
Avg. Dist. to Rail [m]	1.2	0.3	0.4	0.4	1.9	4.7	5.2	5.3			
Avg. Stride Freq. [Hz]	2.2	2.3	2.3	2.3	2.4	2.4	2.4	2.3			
Avg. Stride Length [m]	6.4	7.2	7.2	7.3	7.4	7.5	7.4	7.2			



Report Created: Thu 18 April 2024 12:27 GMT+10

[] Ranking at each section and finish

-:--- No data available at this section

NA No data available



Page 6/7



Horse/Jockey Name	Kotabharu
Final Rank	5
Fastest Section Time (Section)	0:08.40 (Overall)
Top Speed [km/h] (Section)	66.5 (600m)
Race State	Finished



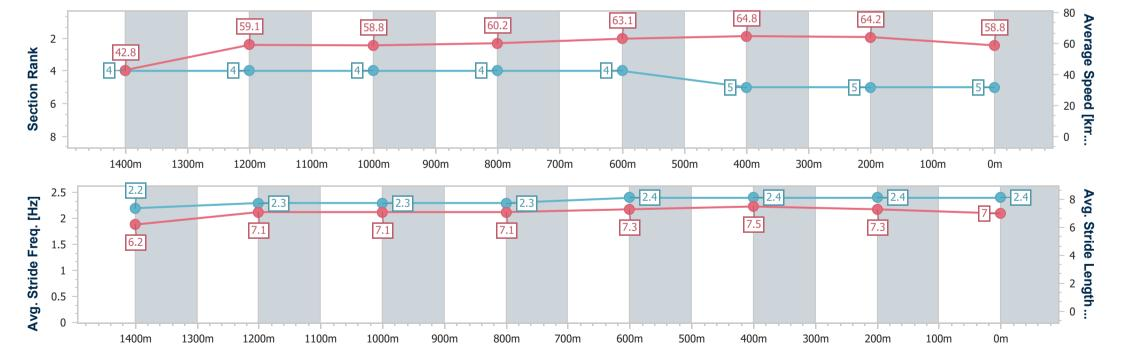
Race 4: SAVE THE DATE ROCKY CUP JULY 13 OPEN Handicap - 1500m



18 April 2024 - 12:12

Track Rating: Soft 5, Weather: Overcast, Rail Position: +6m

Section	Overall	1400m	1200m	1000m	800m	600m	400m	200m			
Section Times	1:31.12 [5] (0:08.40)	1:22.72 [4] (0:12.20)	1:10.52 [4] (0:12.23)	0:58.29 [4] (0:12.02)	0:46.27 [4] (0:11.66)	0:34.61 [4] (0:11.14)	0:23.47 [5] (0:11.24)	0:12.23 [5] (0:12.23)			
Average Speed [km/h]	42.8	59.1	58.8	60.2	63.1	64.8	64.2	58.8			
Top Speed [km/h]	57.6	60.2	59.7	61.9	65.1	66.5	65.4	62.8			
Avg. Dist. to Rail [m]	2.0	0.3	0.3	0.7	2.8	5.4	7.1	7.4			
Avg. Stride Freq. [Hz]	2.2	2.3	2.3	2.3	2.4	2.4	2.4	2.4			
Avg. Stride Length [m]	6.2	7.1	7.1	7.1	7.3	7.5	7.3	7.0			



Report Created: Thu 18 April 2024 12:27 GMT+10

[] Ranking at each section and finish

-:--- No data available at this section

NA No data available



Page 7/7