

Race 7: BENTLEYS 2024 THE ARCHER - 1300m



28 April 2024 - 16:22

Track Rating: Good 4, Weather: Fine, Rail Position: +2.5m

Section Field		5				Overall 1:15.05 (0:07.62)	1200m 1:07.43 (0:10.86)	1000m 0:56.57 (0:10.99)	800m 0:45.58 (0:11.35)	600m 0:34.23 (0:10.86)	400m 0:23.37 (0:11.22)	Last 600m 0:34.23	
Rank	TAB	B Horse/Jockey	Barrier	Top Speed [km/h]	Fastest Section								Distance Travelled [m]
1	3	NAMAZU	10	67.4	0:07.62	1:15.05 [1]	1:07.43 [1]	0:56.57 [1]	0:45.58 [1]	0:34.23 [1]	0:23.37 [1]	0:34.23	
		Ashley Butler		600m	Overall	(0:07.62)	(0:10.86)	(0:10.99)	(0:11.35)	(0:10.86)	(0:11.22)		
2	10	LAVISH EMPIRE	7	69.3	0:08.29	1:15.19 [2]	1:06.90 [11]	0:55.41 [11]	0:44.09 [11]	0:32.92 [10]	0:22.25 [9]	0:32.92	-3
		Joshua Parr		600m	Overall	(0:08.29)	(0:11.49)	(0:11.32)	(0:11.17)	(0:10.67)	(0:10.71)		
3	6	MISHANI SNIPER	11	69.4	0:08.54	1:15.22 [3]	1:06.68 [12]	0:55.27 [12]	0:43.93 [12]	0:32.78 [12]	0:22.11 [12]	0:32.78	-3
		Robbie Dolan		400m	Overall	(0:08.54)	(0:11.41)	(0:11.34)	(0:11.15)	(0:10.67)	(0:10.56)		
4	1	STRAIT ACER	4	68.6	0:08.04	1:15.23 [4]	1:07.19 [6]	0:56.03 [6]	0:44.83 [7]	0:33.40 [7]	0:22.71 [6]	0:33.40	-1
		Tyler Schiller		600m	Overall	(0:08.04)	(0:11.16)	(0:11.20)	(0:11.43)	(0:10.69)	(0:10.80)		
5	2	UCALLEDIT	3	68.0	0:08.27	1:15.36 [5]	1:07.09 [10]	0:55.85 [9]	0:44.63 [8]	0:33.32 [8]	0:22.47 [8]	0:33.32	-4
		Dylan Gibbons		600m	Overall	(0:08.27)	(0:11.24)	(0:11.22)	(0:11.31)	(0:10.85)	(0:10.86)		
6	8	EAGLEMONT	8	68.4	0:07.86	1:15.66 [6]	1:07.80 [4]	0:56.63 [4]	0:45.42 [5]	0:34.03 [5]	0:23.27 [4]	0:34.03	-2
		Kyle Wilson-Taylor		600m	Overall	(0:07.86)	(0:11.17)	(0:11.21)	(0:11.39)	(0:10.76)	(0:11.03)		
7	7	ARENTEE	9	69.7	0:08.02	1:15.96 [7]	1:07.94 [5]	0:56.92 [5]	0:45.99 [4]	0:34.42 [4]	0:23.64 [3]	0:34.42	-4
		Vlad Duric		600m	Overall	(0:08.02)	(0:11.02)	(0:10.93)	(0:11.57)	(0:10.78)	(0:11.22)		
8	4	MASTER JAMIE	12	68.2	0:07.72	1:15.98 [8]	1:08.26 [2]	0:57.45 [2]	0:46.37 [2]	0:34.68 [2]	0:23.67 [2]	0:34.68	+0
		Les Tilley		1200m	Overall	(0:07.72)	(0:10.81)	(0:11.08)	(0:11.69)	(0:11.01)	(0:11.24)		
9	5	SUPER HELPFUL	5	67.7	0:08.26	1:16.05 [9]	1:07.79 [9]	0:56.64 [8]	0:45.31 [9]	0:33.93 [9]	0:23.03 [10]	0:33.93	+0
		Michael Rodd		600m	Overall	(0:08.26)	(0:11.15)	(0:11.33)	(0:11.38)	(0:10.90)	(0:11.05)		
10	9	NIKAU SPUR	2	66.7	0:08.14	1:16.06 [10]	1:07.92 [7]	0:56.80 [7]	0:45.75 [6]	0:34.39 [6]	0:23.42 [7]	0:34.39	-4
		Andrew Mallyon		600m	Overall	(0:08.14)	(0:11.12)	(0:11.05)	(0:11.36)	(0:10.97)	(0:11.27)		

Scratched: Isis Carmella (#13), Better Get Set (#11), Kanazawa (#14), Tiger Legend (#15), Hollywood North (#17)

Report Created: Sun 28 April 2024 16:48 GMT+10 (Note: Timing is based on position data)

[] Ranking at each section and finish .:-..- No data available at this section

NA

No data available at this se

SCN Saddle cloth number
DNF Did not finish
DNT Did not track





Race 7: BENTLEYS 2024 THE ARCHER - 1300m



28 April 2024 - 16:22

Track Rating: Good 4, Weather: Fine, Rail Position: +2.5m

Section Field		s				Overall 1:15.05 (0:07.62)	1200m 1:07.43 (0:10.86)	1000m 0:56.57 (0:10.99)	800m 0:45.58 (0:11.35)	600m 0:34.23 (0:10.86)	400m 0:23.37 (0:11.22)	Last 600m 0:34.23	
Rank	TAE	3 Horse/Jockey	Barrier	Top Speed [km/h]	Fastest Section								Distance Travelled [m]
11	12	PRINCESS TENKO	1	66.5	0:07.83	1:17.23 [11]	1:09.40 [3]	0:58.47 [3]	0:47.41 [3]	0:35.88 [3]	0:24.72 [5]	0:35.88	-5
		Justin Stanley		1200m	Overall	(0:07.83)	(0:10.93)	(0:11.06)	(0:11.53)	(0:11.16)	(0:11.76)		
12	16	HARD REYVA	13	67.9	0:08.19	1:17.44 [12]	1:09.25 [8]	0:57.79 [10]	0:46.45 [10]	0:35.13 [11]	0:24.39 [11]	0:35.13	+0
		Tommy Berry		600m	Overall	(0:08.19)	(0:11.46)	(0:11.34)	(0:11.32)	(0:10.74)	(0:11.17)		

Scratched: Isis Carmella (#13), Better Get Set (#11), Kanazawa (#14), Tiger Legend (#15), Hollywood North (#17)

Report Created: Sun 28 April 2024 16:48 GMT+10 (Note: Timing is based on position data)

[] Ranking at each section and finish No data available at this section No data available

NA

SCN Saddle cloth number DNF Did not finish DNT Did not track





Rockhampton QLD Professional

Race 7: BENTLEYS 2024 THE ARCHER - 1300m



28 April 2024 - 16:22

Track Rating: Good 4, Weather: Fine, Rail Position: +2.5m

Section Field		es				200m 0:12.15 (0:12.15)			Last 600m 0:34.23	
Rank	TA	AB Horse/Jockey	Barrier	Top Speed [km/h]	Fastest Section		Margin			Distance Travelled [m]
1	3	NAMAZU	10	67.4	0:07.62	0:12.15 [1]	1:15.05		0:34.23	
		Ashley Butler		600m	Overall	(0:12.15)				
2	10	LAVISH EMPIRE	7	69.3	0:08.29	0:11.54 [6]	0.8L		0:32.92	-3
		Joshua Parr		600m	Overall	(0:11.54)				
3	6	MISHANI SNIPER	11	69.4	0:08.54	0:11.55 [7]	0.98L		0:32.78	-3
		Robbie Dolan		400m	Overall	(0:11.55)				
4	1	STRAIT ACER	4	68.6	0:08.04	0:11.91 [2]	1.04L		0:33.40	-1
		Tyler Schiller		600m	Overall	(0:11.91)				
5	2	UCALLEDIT	3	68.0	0:08.27	0:11.61 [8]	1.78L		0:33.32	-4
		Dylan Gibbons		600m	Overall	(0:11.61)				
6	8	EAGLEMONT	8	68.4	0:07.86	0:12.24 [3]	3.58L		0:34.03	-2
		Kyle Wilson-Taylor		600m	Overall	(0:12.24)				
7	7	ARENTEE	9	69.7	0:08.02	0:12.42 [4]	5.35L		0:34.42	-4
		Vlad Duric		600m	Overall	(0:12.42)				
8	4	MASTER JAMIE	12	68.2	0:07.72	0:12.43 [5]	5.46L		0:34.68	+0
		Les Tilley		1200m	Overall	(0:12.43)				
9	5	SUPER HELPFUL	5	67.7	0:08.26	0:11.98 [10]	5.87L		0:33.93	+0

5.91L

Scratched: Isis Carmella (#13), Better Get Set (#11), Kanazawa (#14), Tiger Legend (#15), Hollywood North (#17)

600m

66.7

600m

Overall

0:08.14

Overall

Report Created: Sun 28 April 2024 16:48 GMT+10 (Note: Timing is based on position data)

2

[] Ranking at each section and finish No data available at this section

Michael Rodd

Andrew Mallyon

9 NIKAU SPUR

10

No data available NA

SCN Saddle cloth number DNF Did not finish DNT Did not track

(0:11.98)

0:12.15 [9]

(0:12.15)



0:34.39



Race 7: BENTLEYS 2024 THE ARCHER - 1300m



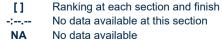
28 April 2024 - 16:22

Track Rating: Good 4, Weather: Fine, Rail Position: +2.5m

Secti	on					200m			Last 600m	
Field	Times	S				0:12.15 (0:12.15)			0:34.23	
Rank	TAE	3 Horse/Jockey	Barrier	Top Speed [km/h]	Fastest Section		Margin			Distance Travelled [m]
11	12	PRINCESS TENKO	1	66.5	0:07.83	0:12.96 [12]	12.79L		0:35.88	-5
		Justin Stanley		1200m	Overall	(0:12.96)				
12	16	HARD REYVA	13	67.9	0:08.19	0:13.22 [11]	14.06L		0:35.13	+0
		Tommy Berry		600m	Overall	(0:13.22)				

Scratched: Isis Carmella (#13), Better Get Set (#11), Kanazawa (#14), Tiger Legend (#15), Hollywood North (#17)

Report Created: Sun 28 April 2024 16:48 GMT+10 (Note: Timing is based on position data)



SCN Saddle cloth number
DNF Did not finish
DNT Did not track





Horse/Jockey Name Final Rank Fastest Section Time (Section) Top Speed [km/h] (Section) Race State Namazu 1 67.4 (600m) Finished



Rockhampton QLD Professional

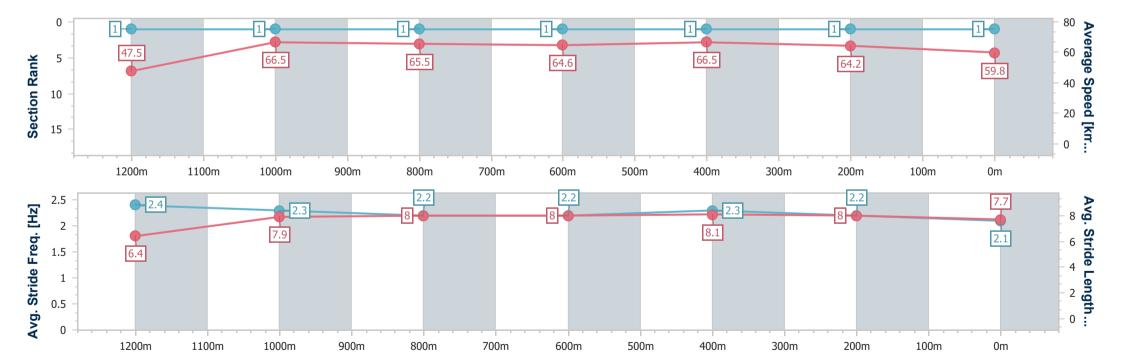
Race 7: BENTLEYS 2024 THE ARCHER - 1300m



28 April 2024 - 16:22

Track Rating: Good 4, Weather: Fine, Rail Position: +2.5m

Section	Overall	1200m	1000m	800m	600m	400m	200m	
Section Times	1:15.05 [1] (0:07.62)	1:07.43 [1] (0:10.86)	0:56.57 [1] (0:10.99)	0:45.58 [1] (0:11.35)	0:34.23 [1] (0:10.86)	0:23.37 [1] (0:11.22)	0:12.15 [1] (0:12.15)	
Average Speed [km/h]	47.5	66.5	65.5	64.6	66.5	64.2	59.8	
Top Speed [km/h]	64.0	67.2	66.8	65.5	67.4	66.3	62.4	
Avg. Dist. to Rail [m]	11.6	2.2	0.8	2.3	2.9	2.4	3.2	
Avg. Stride Freq. [Hz]	2.4	2.3	2.2	2.2	2.3	2.2	2.1	
Avg. Stride Length [m]	6.4	7.9	8.0	8.0	8.1	8.0	7.7	



Report Created: Sun 28 April 2024 16:48 GMT+10

[] Ranking at each section and finish

-:--- No data available at this section

NA No data available



Page 5/16



Horse/Jockey Name Lavish Empire Final Rank 2 Fastest Section Time (Section) Top Speed [km/h] (Section) Race State Lavish Empire 0:08.29 (Overall) Finished



Rockhampton QLD Professional

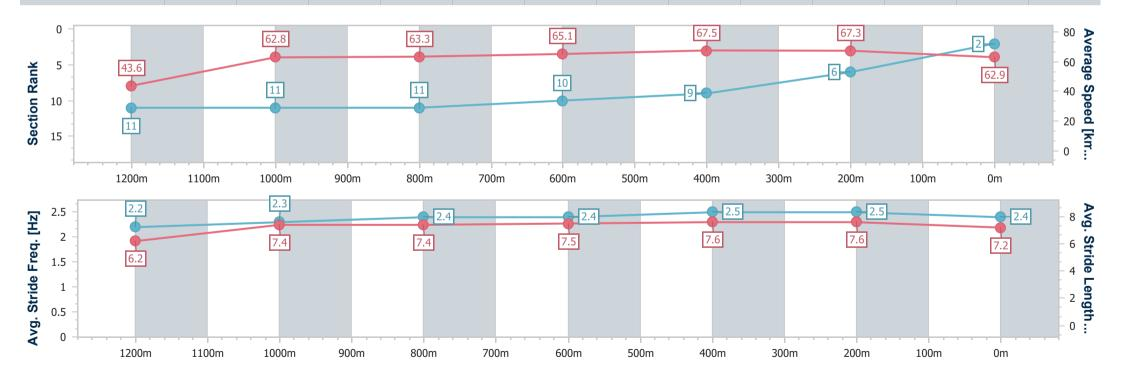
Race 7: BENTLEYS 2024 THE ARCHER - 1300m



28 April 2024 - 16:22

Track Rating: Good 4, Weather: Fine, Rail Position: +2.5m

Section	Overall	1200m	1000m	800m	600m	400m	200m
Section Times	1:15.19 [2] (0:08.29)	1:06.90 [11] (0:11.49)	0:55.41 [11] (0:11.32)	0:44.09 [11] (0:11.17)	0:32.92 [10] (0:10.67)	0:22.25 [9] (0:10.71)	0:11.54 [6] (0:11.54)
Average Speed [km/h]	43.6	62.8	63.3	65.1	67.5	67.3	62.9
Top Speed [km/h]	58.6	64.7	64.3	66.4	69.3	68.6	66.0
Avg. Dist. to Rail [m]	7.8	1.4	0.7	1.2	4.7	7.4	9.2
Avg. Stride Freq. [Hz]	2.2	2.3	2.4	2.4	2.5	2.5	2.4
Avg. Stride Length [m]	6.2	7.4	7.4	7.5	7.6	7.6	7.2



Report Created: Sun 28 April 2024 16:48 GMT+10

[] Ranking at each section and finish

-:--- No data available at this section

NA No data available



Page 6/16



Horse/Jockey Name Mishani Sniper 3 **Final Rank Fastest Section Time (Section)** 0:08.54 (Overall) Top Speed [km/h] (Section) 69.4 (400m) Race State Finished



Rockhampton QLD Professional

Race 7: BENTLEYS 2024 THE ARCHER - 1300m



28 April 2024 - 16:22

Track Rating: Good 4, Weather: Fine, Rail Position: +2.5m

Section Times	Overall 1:15.22 [3] (0:08.54)	1200m 1:06.68 [12] (0:11.41)	1000m 0:55.27 [12] (0:11.34)	800m 0:43.93 [12] (0:11.15)	600m 0:32.78 [12] (0:10.67)	400m 0:22.11 [12] (0:10.56)	200m 0:11.55 [7] (0:11.55)						
verage Speed [km/h]	42.3	63.2	63.2	65.1	67.6	68.2	63.0						
Top Speed [km/h]	58.8	65.7	63.7	66.8	68.8	69.4	66.6						
vg. Dist. to Rail [m]	9.9	1.4	0.9	1.3	5.2	4.2	3.8						
vg. Stride Freq. [Hz]	2.2	2.4	2.3	2.4	2.4	2.4	2.4						
g. Stride Length [m]	6.0	7.4	7.5	7.6	7.7	7.8	7.4						
5 - 42.3 10 - 15 - 12		63.2		63.2		12		12		7		63	- 80 - 60 - 40 - 20
1200m	1100m	1000m	900m	800m	700m	600m	500m	400m	300m	200m	100m	0m	
2.5 - 2.2 2 - 1.5 - 1 - 0.5 -		7.4		7.5	3	7.6		7.7		7.8		7.4	- 8 - 6 - 4 - 2

400m

300m

200m

Report Created: Sun 28 April 2024 16:48 GMT+10

1100m

1000m

800m

700m

600m

500m

900m

Ranking at each section and finish []

No data available at this section -:----

1200m

No data available NA



0m

Page 7/16

100m



Horse/Jockey Name Final Rank Fastest Section Time (Section) Top Speed [km/h] (Section) Race State Strait Acer 4 0:08.04 (Overall) 68.6 (600m) Finished



Rockhampton QLD Professional

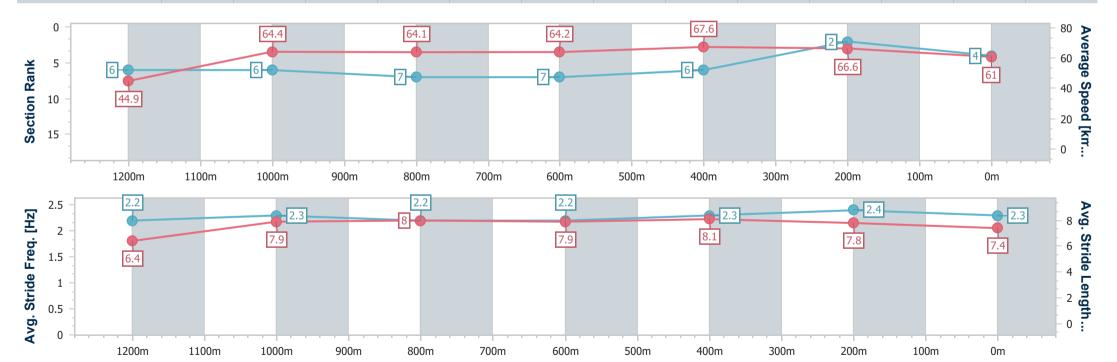
Race 7: BENTLEYS 2024 THE ARCHER - 1300m



28 April 2024 - 16:22

Track Rating: Good 4, Weather: Fine, Rail Position: +2.5m

Section	Overall	1200m	1000m	800m	600m	400m	200m	
Section Times	1:15.23 [4] (0:08.04)	1:07.19 [6] (0:11.16)	0:56.03 [6] (0:11.20)	0:44.83 [7] (0:11.43)	0:33.40 [7] (0:10.69)	0:22.71 [6] (0:10.80)	0:11.91 [2] (0:11.91)	
Average Speed [km/h]	44.9	64.4	64.1	64.2	67.6	66.6	61.0	
Top Speed [km/h]	61.7	65.8	65.7	65.3	68.6	68.3	64.0	
Avg. Dist. to Rail [m]	4.4	0.3	0.5	2.4	5.0	7.2	8.0	
Avg. Stride Freq. [Hz]	2.2	2.3	2.2	2.2	2.3	2.4	2.3	
Avg. Stride Length [m]	6.4	7.9	8.0	7.9	8.1	7.8	7.4	



Report Created: Sun 28 April 2024 16:48 GMT+10

[] Ranking at each section and finish

-:--- No data available at this section

NA No data available



Page 8/16





Rockhampton QLD Professional

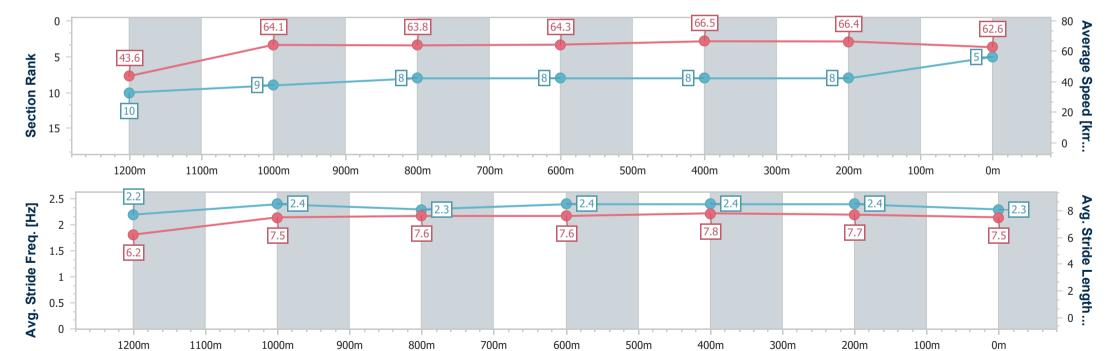
Race 7: BENTLEYS 2024 THE ARCHER - 1300m



28 April 2024 - 16:22

Track Rating: Good 4, Weather: Fine, Rail Position: +2.5m

Section	Overall	1200m	1000m	800m	600m	400m	200m
Section Times	1:15.36 [5] (0:08.27)	1:07.09 [10] (0:11.24)	0:55.85 [9] (0:11.22)	0:44.63 [8] (0:11.31)	0:33.32 [8] (0:10.85)	0:22.47 [8] (0:10.86)	0:11.61 [8] (0:11.61)
Average Speed [km/h]	43.6	64.1	63.8	64.3	66.5	66.4	62.6
Top Speed [km/h]	62.8	64.8	65.4	65.0	68.0	67.8	65.4
Avg. Dist. to Rail [m]	4.2	0.3	1.1	1.4	4.0	5.4	4.8
Avg. Stride Freq. [Hz]	2.2	2.4	2.3	2.4	2.4	2.4	2.3
Avg. Stride Length [m]	6.2	7.5	7.6	7.6	7.8	7.7	7.5



Report Created: Sun 28 April 2024 16:48 GMT+10

[] Ranking at each section and finish

-:--- No data available at this section

NA No data available



Page 9/16



Horse/Jockey Name Eaglemont Final Rank 6 Fastest Section Time (Section) 0:07.86 (Overall) Top Speed [km/h] (Section) 68.4 (600m) Race State Finished



Rockhampton QLD Professional

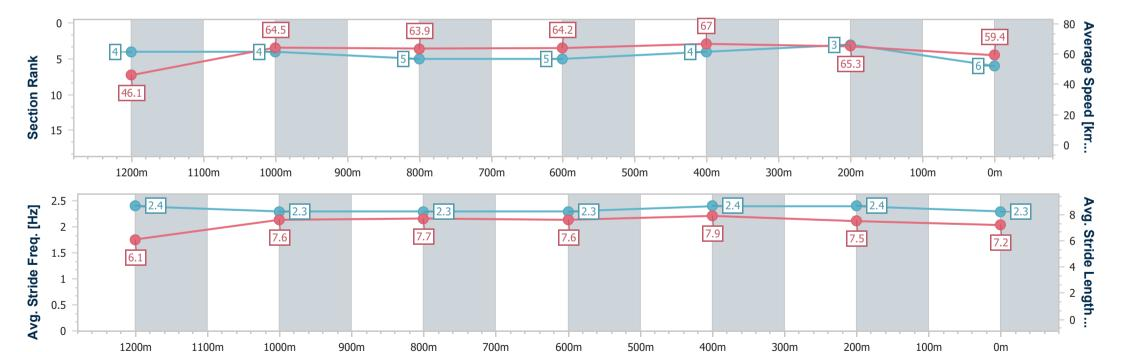
Race 7: BENTLEYS 2024 THE ARCHER - 1300m



28 April 2024 - 16:22

Track Rating: Good 4, Weather: Fine, Rail Position: +2.5m

Section	Overall	1200m	1000m	800m	600m	400m	200m
Section Times	1:15.66 [6] (0:07.86)	1:07.80 [4] (0:11.17)	0:56.63 [4] (0:11.21)	0:45.42 [5] (0:11.39)	0:34.03 [5] (0:10.76)	0:23.27 [4] (0:11.03)	0:12.24 [3] (0:12.24)
Average Speed [km/h]	46.1	64.5	63.9	64.2	67.0	65.3	59.4
Top Speed [km/h]	63.6	64.9	64.4	65.3	68.4	66.9	63.0
Avg. Dist. to Rail [m]	8.0	0.5	0.6	1.8	4.5	5.9	7.5
Avg. Stride Freq. [Hz]	2.4	2.3	2.3	2.3	2.4	2.4	2.3
Avg. Stride Length [m]	6.1	7.6	7.7	7.6	7.9	7.5	7.2



Report Created: Sun 28 April 2024 16:48 GMT+10

[] Ranking at each section and finish

-:--- No data available at this section

NA No data available



Page 10/16



Horse/Jockey Name Arentee Final Rank 7 Fastest Section Time (Section) 0:08.02 (Overall) Top Speed [km/h] (Section) 69.7 (600m) Race State Finished



Rockhampton QLD Professional

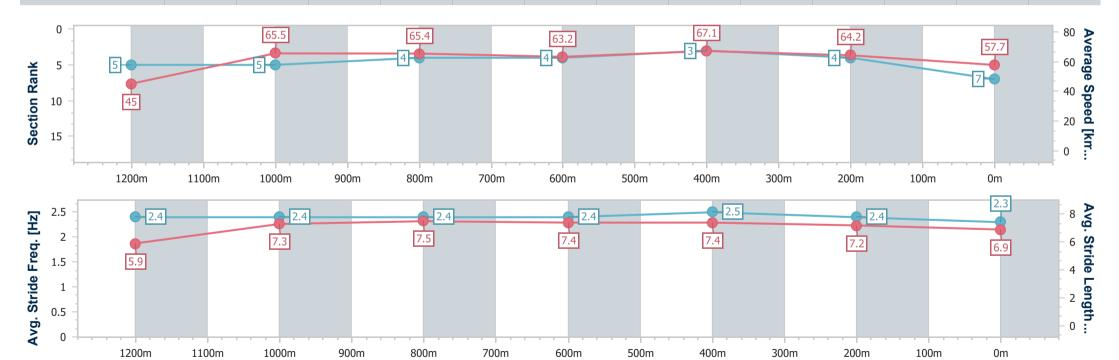
Race 7: BENTLEYS 2024 THE ARCHER - 1300m



28 April 2024 - 16:22

Track Rating: Good 4, Weather: Fine, Rail Position: +2.5m

Section	Overall	1200m	1000m	800m	600m	400m	200m
Section Times	1:15.96 [7] (0:08.02)	1:07.94 [5] (0:11.02)	0:56.92 [5] (0:10.93)	0:45.99 [4] (0:11.57)	0:34.42 [4] (0:10.78)	0:23.64 [3] (0:11.22)	0:12.42 [4] (0:12.42)
Average Speed [km/h]	45.0	65.5	65.4	63.2	67.1	64.2	57.7
Top Speed [km/h]	66.3	67.3	66.8	65.2	69.7	66.8	61.8
Avg. Dist. to Rail [m]	9.1	1.2	0.9	2.0	5.4	6.0	6.9
Avg. Stride Freq. [Hz]	2.4	2.4	2.4	2.4	2.5	2.4	2.3
Avg. Stride Length [m]	5.9	7.3	7.5	7.4	7.4	7.2	6.9



Report Created: Sun 28 April 2024 16:48 GMT+10

[] Ranking at each section and finish

-:--- No data available at this section

NA No data available





Horse/Jockey Name Master Jamie Final Rank 8 Fastest Section Time (Section) 0:07.72 (Overall) Top Speed [km/h] (Section) 68.2 (1200m) Race State Finished



Rockhampton QLD Professional

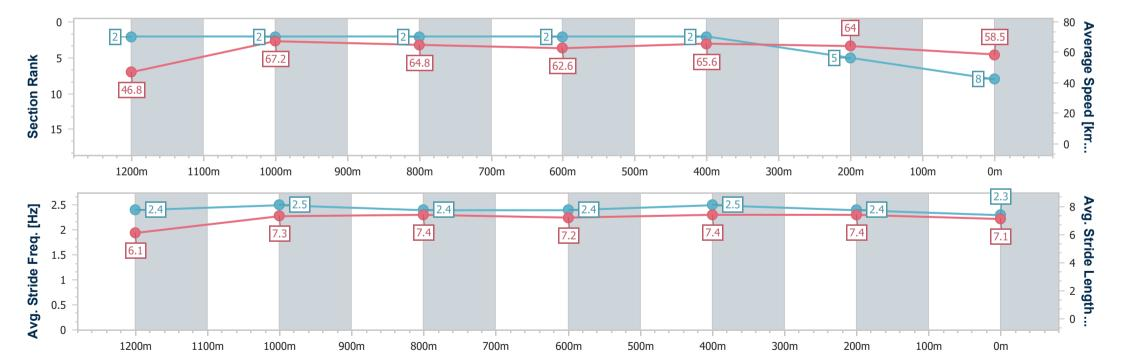
Race 7: BENTLEYS 2024 THE ARCHER - 1300m



28 April 2024 - 16:22

Track Rating: Good 4, Weather: Fine, Rail Position: +2.5m

Section	Overall	1200m	1000m	800m	600m	400m	200m
Section Times	1:15.98 [8] (0:07.72)	1:08.26 [2] (0:10.81)	0:57.45 [2] (0:11.08)	0:46.37 [2] (0:11.69)	0:34.68 [2] (0:11.01)	0:23.67 [2] (0:11.24)	0:12.43 [5] (0:12.43)
Average Speed [km/h]	46.8	67.2	64.8	62.6	65.6	64.0	58.5
Top Speed [km/h]	65.1	68.2	66.7	63.6	66.9	65.2	62.3
Avg. Dist. to Rail [m]	13.3	4.6	0.5	2.0	3.4	3.4	2.5
Avg. Stride Freq. [Hz]	2.4	2.5	2.4	2.4	2.5	2.4	2.3
Avg. Stride Length [m]	6.1	7.3	7.4	7.2	7.4	7.4	7.1



Report Created: Sun 28 April 2024 16:48 GMT+10

[] Ranking at each section and finish

-:--- No data available at this section

NA No data available



Page 12/16



Horse/Jockey Name Final Rank Fastest Section Time (Section) Top Speed [km/h] (Section) Race State Super Helpful 9 0:08.26 (Overall) 67.7 (600m) Finished



Rockhampton QLD Professional

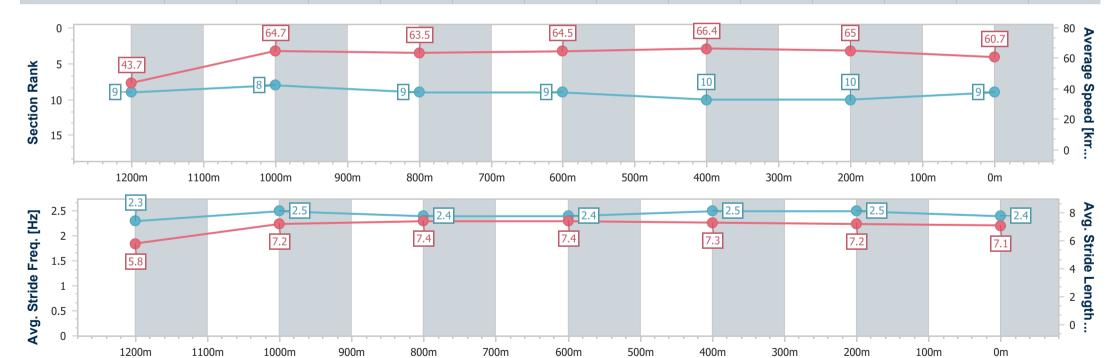
Race 7: BENTLEYS 2024 THE ARCHER - 1300m



28 April 2024 - 16:22

Track Rating: Good 4, Weather: Fine, Rail Position: +2.5m

Section	Overall	1200m	1000m	800m	600m	400m	200m
Section Times	1:16.05 [9] (0:08.26)	1:07.79 [9] (0:11.15)	0:56.64 [8] (0:11.33)	0:45.31 [9] (0:11.38)	0:33.93 [9] (0:10.90)	0:23.03 [10] (0:11.05)	0:11.98 [10] (0:11.98)
Average Speed [km/h]	43.7	64.7	63.5	64.5	66.4	65.0	60.7
Top Speed [km/h]	60.9	65.5	64.7	65.6	67.7	66.6	63.2
Avg. Dist. to Rail [m]	5.7	0.6	0.3	2.3	5.0	8.0	7.3
Avg. Stride Freq. [Hz]	2.3	2.5	2.4	2.4	2.5	2.5	2.4
Avg. Stride Length [m]	5.8	7.2	7.4	7.4	7.3	7.2	7.1



Report Created: Sun 28 April 2024 16:48 GMT+10

[] Ranking at each section and finish

-:--- No data available at this section

NA No data available



Page 13/16



Horse/Jockey Name	Nikau Spur
Final Rank	10
Fastest Section Time (Section)	0:08.14 (Overall)
Top Speed [km/h] (Section)	66.7 (600m)
Race State	Finished



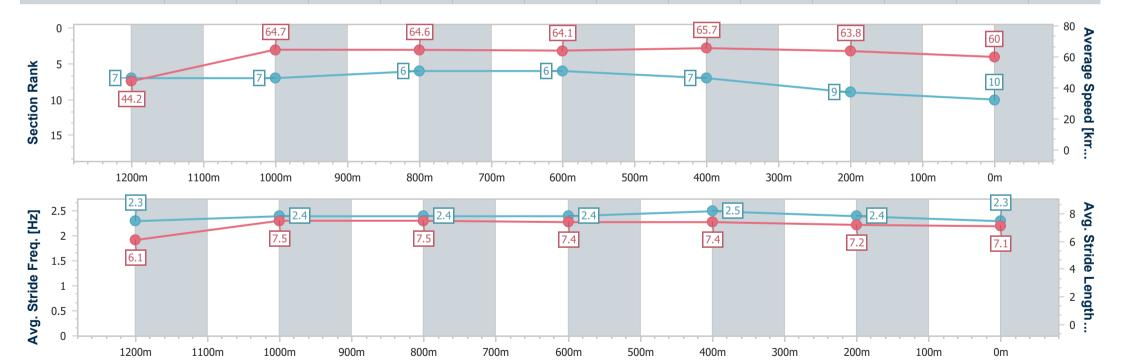
Race 7: BENTLEYS 2024 THE ARCHER - 1300m



28 April 2024 - 16:22

Track Rating: Good 4, Weather: Fine, Rail Position: +2.5m

Section	Overall	1200m	1000m	800m	600m	400m	200m
Section Times	1:16.06 [10] (0:08.14)	1:07.92 [7] (0:11.12)	0:56.80 [7] (0:11.05)	0:45.75 [6] (0:11.36)	0:34.39 [6] (0:10.97)	0:23.42 [7] (0:11.27)	0:12.15 [9] (0:12.15)
Average Speed [km/h]	44.2	64.7	64.6	64.1	65.7	63.8	60.0
Top Speed [km/h]	62.1	66.4	66.4	65.2	66.7	66.2	62.6
Avg. Dist. to Rail [m]	3.1	1.1	1.4	1.6	3.8	5.9	5.3
Avg. Stride Freq. [Hz]	2.3	2.4	2.4	2.4	2.5	2.4	2.3
Avg. Stride Length [m]	6.1	7.5	7.5	7.4	7.4	7.2	7.1



Report Created: Sun 28 April 2024 16:48 GMT+10

[] Ranking at each section and finish

-:--.- No data available at this section

No data available

NA



Page 14/16



Horse/Jockey Name Princess Tenko Final Rank 11 Fastest Section Time (Section) 0:07.83 (Overall) Top Speed [km/h] (Section) 66.5 (1200m) Race State Finished



Rockhampton QLD Professional

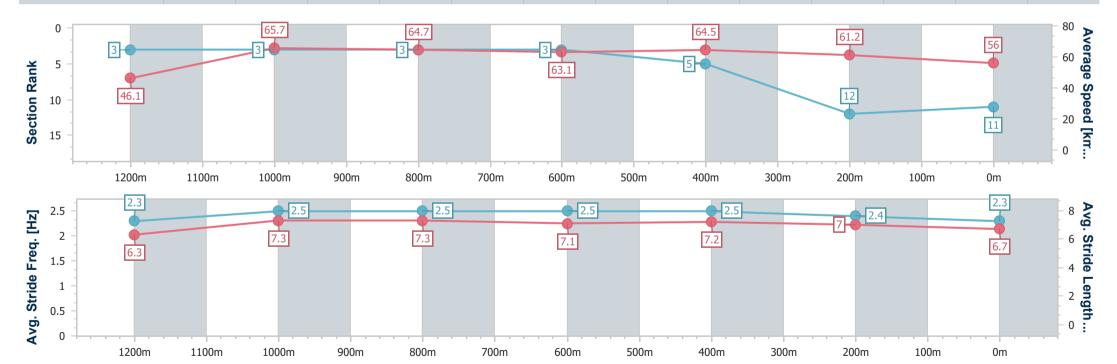
Race 7: BENTLEYS 2024 THE ARCHER - 1300m



28 April 2024 - 16:22

Track Rating: Good 4, Weather: Fine, Rail Position: +2.5m

Section	Overall	1200m	1000m	800m	600m	400m	200m	
Section Times	1:17.23 [11] (0:07.83)	1:09.40 [3] (0:10.93)	0:58.47 [3] (0:11.06)	0:47.41 [3] (0:11.53)	0:35.88 [3] (0:11.16)	0:24.72 [5] (0:11.76)	0:12.96 [12] (0:12.96)	
Average Speed [km/h]	46.1	65.7	64.7	63.1	64.5	61.2	56.0	
Top Speed [km/h]	63.8	66.5	65.3	64.6	65.4	63.7	58.6	
Avg. Dist. to Rail [m]	1.9	1.8	1.2	1.2	2.2	2.2	3.0	
Avg. Stride Freq. [Hz]	2.3	2.5	2.5	2.5	2.5	2.4	2.3	
Avg. Stride Length [m]	6.3	7.3	7.3	7.1	7.2	7.0	6.7	



Report Created: Sun 28 April 2024 16:48 GMT+10

[] Ranking at each section and finish

-:--- No data available at this section

NA No data available



Page 15/16



Horse/Jockey Name Hard Reyva 12 **Final Rank Fastest Section Time (Section)** 0:08.19 (Overall) Top Speed [km/h] (Section) 67.9 (600m) Race State Finished



Rockhampton QLD Professional

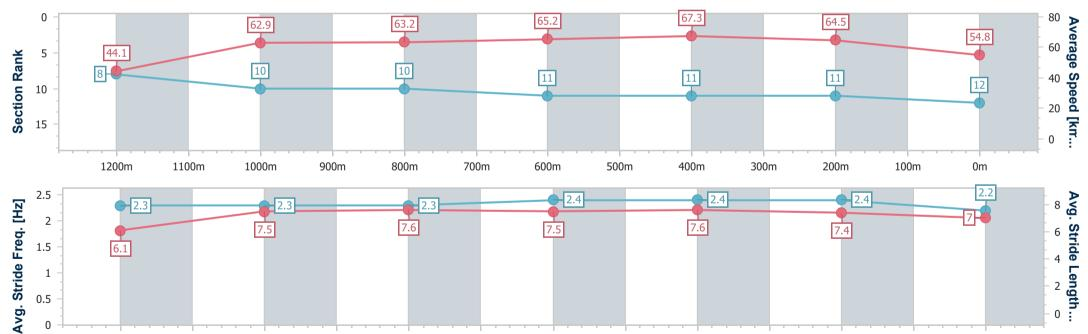
Race 7: BENTLEYS 2024 THE ARCHER - 1300m



28 April 2024 - 16:22

Track Rating: Good 4, Weather: Fine, Rail Position: +2.5m

Secti	ion	Overall	1200m	1000m	800m	600m	400m	200m
Section	Times	1:17.44 [12] (0:08.19)	1:09.25 [8] (0:11.46)	0:57.79 [10] (0:11.34)	0:46.45 [10] (0:11.32)	0:35.13 [11] (0:10.74)	0:24.39 [11] (0:11.17)	0:13.22 [11] (0:13.22)
Average Spe	eed [km/h]	44.1	62.9	63.2	65.2	67.3	64.5	54.8
Top Speed	d [km/h]	60.9	64.1	64.6	66.2	67.9	67.6	61.3
Avg. Dist. to	o Rail [m]	5.4	0.7	0.7	3.0	8.7	12.3	10.9
Avg. Stride	Freq. [Hz]	2.3	2.3	2.3	2.4	2.4	2.4	2.2
Avg. Stride I	Length [m]	6.1	7.5	7.6	7.5	7.6	7.4	7.0



600m

500m

400m

300m

200m

Report Created: Sun 28 April 2024 16:48 GMT+10

1100m

1000m

900m

800m

700m

[] Ranking at each section and finish

No data available at this section -0----

1200m

No data available NA

0



0m

100m