

Sunshine Coast QLD Professional Race 2: STANLEY RIVER THOROUGHBREDS QTIS Three-Year-Old Maiden Handicap - 1000m 16 December 2022 - 18:08



Track Rating: GOOD (4), Weather: Fine - (night racing), Rail Position: 8 METRES ENTIRE COURSE

Section Field		5				Overall 0:58.44 (0:13.27)	800m 0:45.17 (0:10.99)	600m 0:34.18 (0:11.45)	400m 0:22.73 (0:11.01)	200m 0:11.72 (0:11.72)		Last 600m 0:34.18	
Rank	TAE	3 Horse/Jockey	Barrier	Top Speed [km/h]	Fastest Section						Margin		Distance Travelled [m]
1	7	QUIRIN	7	68.3	0:10.99	0:58.44 [1]	0:45.17 [1]	0:34.18 [1]	0:22.73 [1]	0:11.72 [1]	0:58.44	0:34.18	
		Taylor Marshall		Overall	800m	(0:13.27)	(0:10.99)	(0:11.45)	(0:11.01)	(0:11.72)			
2	11	HEARSAY	8	67.7	0:10.96	0:58.66 [2]	0:44.88 [7]	0:33.92 [6]	0:22.58 [6]	0:11.53 [5]	0.22L	0:33.92	-2
		Justin Huxtable		800m	800m	(0:13.78)	(0:10.96)	(0:11.34)	(0:11.05)	(0:11.53)			
3	3	VIMINELE	10	69.0	0:10.86	0:58.80 [3]	0:45.24 [5]	0:34.38 [3]	0:22.94 [4]	0:11.78 [4]	0.36L	0:34.38	+3
		Michael Murphy		800m	800m	(0:13.56)	(0:10.86)	(0:11.44)	(0:11.16)	(0:11.78)			
4	5	NOTED	17	69.1	0:11.07	0:58.98 [4]	0:45.67 [2]	0:34.60 [2]	0:23.22 [2]	0:12.06 [2]	0.54L	0:34.60	+4
		Ryan Maloney		Overall	800m	(0:13.31)	(0:11.07)	(0:11.38)	(0:11.16)	(0:12.06)			
5	9	BLUE SPINEL	2	68.1	0:10.99	0:59.00 [5]	0:45.49 [4]	0:34.50 [5]	0:23.05 [5]	0:11.98 [3]	0.56L	0:34.50	+2
		Angela Jones		Overall	800m	(0:13.51)	(0:10.99)	(0:11.45)	(0:11.07)	(0:11.98)			
6	2	MASTER GEE	4	67.2	0:11.16	0:59.07 [6]	0:45.46 [6]	0:34.30 [7]	0:22.99 [7]	0:11.78 [7]	0.63L	0:34.30	+3
		James Orman		800m	800m	(0:13.61)	(0:11.16)	(0:11.31)	(0:11.21)	(0:11.78)			
7	1	BOOM KING	16	67.4	0:10.98	0:59.10 [7]	0:45.18 [8]	0:34.12 [9]	0:22.90 [10]	0:11.92 [8]	0.66L	0:34.12	+0
		Martin Harley		800m	400m	(0:13.92)	(0:11.06)	(0:11.22)	(0:10.98)	(0:11.92)			
8	14	WAR AND FINANCE	6	67.8	0:10.86	0:59.37 [8]	0:45.24 [10]	0:34.38 [8]	0:23.22 [8]	0:11.97 [10]	0.93L	0:34.38	-2
		Tiffani Brooker		800m	800m	(0:14.13)	(0:10.86)	(0:11.16)	(0:11.25)	(0:11.97)			
9	12	STARS OF MEMPHIS	1	67.6	0:10.98	0:59.46 [9]	0:45.99 [3]	0:35.01 [4]	0:23.64 [3]	0:12.30 [6]	1.02L	0:35.01	+0
		Sean Cormack		Overall	800m	(0:13.47)	(0:10.98)	(0:11.37)	(0:11.34)	(0:12.30)			
10	17	LICENCED AND READY	12	67.4	0:11.03	0:59.63 [10]	0:45.56 [9]	0:34.53 [10]	0:23.37 [9]	0:12.21 [9]	1.19L	0:34.53	+6
		Madeleine Wishart		400m	800m	(0:14.07)	(0:11.03)	(0:11.16)	(0:11.16)	(0:12.21)			

Scratched: Everlasting Stars (#4), Patti 'N' Fay (#6), Von Herzen (#8), Chilling Me Softly (#10), April In Augusta (#13), Curry Legend (#15), King Of Wanchai (#16)

Report Created: Fri 16 December 2022 18:21 GMT (Note: Timing is based on position data)

[] Ranking at each section and finish

-:--.- No data available at this section

NA No data available

SCN Saddle cloth number

DNF Did not finish

DNT Did not track

Page 1/11

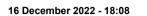
Quirin
1
0:10.99 (800m)
68.3 (Overall)
Finished

Sunshine Coast QLD Professional

Race 2: STANLEY RIVER THOROUGHBREDS QTIS Three-Year-

Page 2/11

TRIPLESDATA

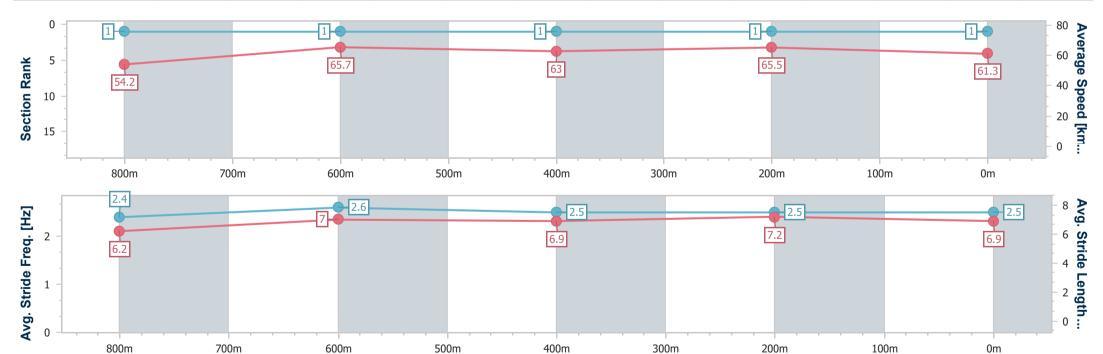


Track Rating: GOOD (4), Weather: Fine - (night racing), Rail Position: 8 METRES ENTIRE COURSE

data processed by

Section	Overall	800m	600m	400m	200m				
Section Times	0:58.44 [1] (0:13.27)	0:45.17 [1] (0:10.99)	0:34.18 [1] (0:11.45)	0:22.73 [1] (0:11.01)	0:11.72 [1] (0:11.72)				
Average Speed [km/h]	54.2	65.7	63.0	65.5	61.3				
Top Speed [km/h]	68.3	67.3	64.5	66.6	66.1				
Avg. Dist. to Rail [m]	5.2	1.2	0.5	0.2	0.4				
Avg. Stride Freq. [Hz]	2.4	2.6	2.5	2.5	2.5				
Avg. Stride Length [m]	6.2	7.0	6.9	7.2	6.9				

RACING



Report Created: Fri 16 December 2022 18:21 GMT+10

[] Ranking at each section and finish

-:--- No data available at this section

NA No data available

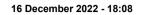
E

Т

Hearsay
2
0:10.96 (800m)
67.7 (800m)
Finished

Sunshine Coast QLD Professional

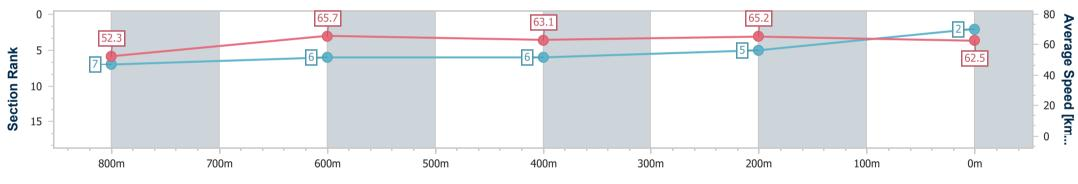
Race 2: STANLEY RIVER THOROUGHBREDS QTIS Three-Year-

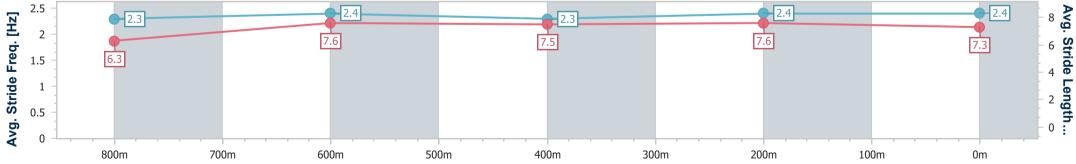


Track Rating: GOOD (4), Weather: Fine - (night racing), Rail Position: 8 METRES ENTIRE COURSE

Section	Overall	800m	600m	400m	200m				
Section Times	0:58.66 [2] (0:13.78)	0:44.88 [7] (0:10.96)	0:33.92 [6] (0:11.34)	0:22.58 [6] (0:11.05)	0:11.53 [5] (0:11.53)				
Average Speed [km/h]	52.3	65.7	63.1	65.2	62.5				
Top Speed [km/h]	67.7	67.7	64.7	66.3	64.1				
Avg. Dist. to Rail [m]	4.7	0.8	0.9	0.4	0.7				
Avg. Stride Freq. [Hz]	2.3	2.4	2.3	2.4	2.4				
Avg. Stride Length [m]	6.3	7.6	7.5	7.6	7.3				

RACING





Report Created: Fri 16 December 2022 18:21 GMT+10

[] Ranking at each section and finish

-:--- No data available at this section

NA No data available



Page 3/11

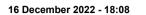
Horse/Jockey Name	Viminele
Final Rank	3
Fastest Section Time (Section)	0:10.86 (800m)
Top Speed [km/h] (Section)	69.0 (800m)
Race State	Finished

Sunshine Coast QLD Professional

SUNSHINE COAST TURF CLUB Race 2: STANLEY RIVER THOROUGHBREDS QTIS Three-Year-Old Maiden Handicap - 1000m

Page 4/11

TRIPLESDATA

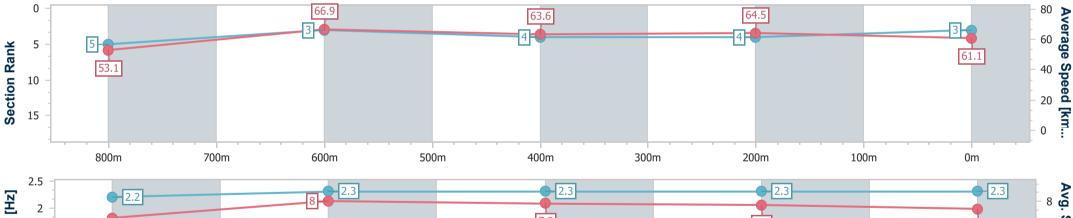


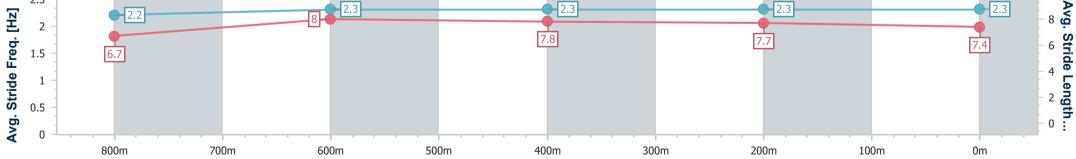
Track Rating: GOOD (4), Weather: Fine - (night racing), Rail Position: 8 METRES ENTIRE COURSE

data processed by

Section	Overall	800m	600m	400m	200m				
Section Times	0:58.80 [3] (0:13.56)	0:45.24 [5] (0:10.86)	0:34.38 [3] (0:11.44)	0:22.94 [4] (0:11.16)	0:11.78 [4] (0:11.78)				
Average Speed [km/h]	53.1	66.9	63.6	64.5	61.1				
Top Speed [km/h]	68.2	69.0	64.6	65.2	64.2				
Avg. Dist. to Rail [m]	6.6	2.7	1.7	3.8	4.0				
Avg. Stride Freq. [Hz]	2.2	2.3	2.3	2.3	2.3				
Avg. Stride Length [m]	6.7	8.0	7.8	7.7	7.4				

RACING





Report Created: Fri 16 December 2022 18:21 GMT+10

[] Ranking at each section and finish

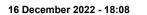
No data available at this section (-1) =

No data available NA

Noted
4
0:11.07 (800m)
69.1 (Overall)
Finished

Sunshine Coast QLD Professional

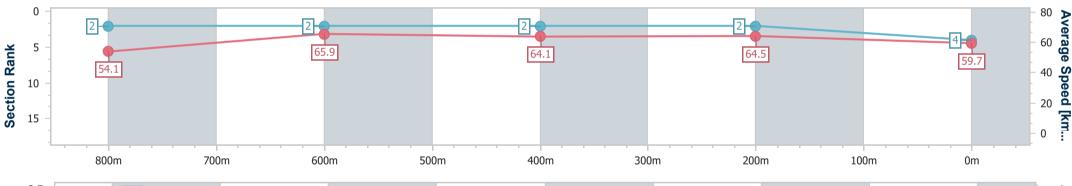
Race 2: STANLEY RIVER THOROUGHBREDS QTIS Three-Year-

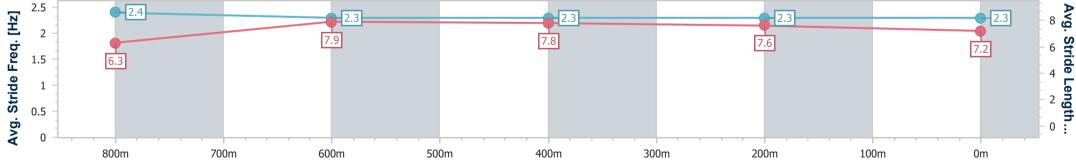


Track Rating: GOOD (4), Weather: Fine - (night racing), Rail Position: 8 METRES ENTIRE COURSE

Section	Overall	800m	600m	400m	200m				
Section Times	0:58.98 [4] (0:13.31)	0:45.67 [2] (0:11.07)	0:34.60 [2] (0:11.38)	0:23.22 [2] (0:11.16)	0:12.06 [2] (0:12.06)				
Average Speed [km/h]	54.1	65.9	64.1	64.5	59.7				
Top Speed [km/h]	69.1	68.8	65.3	65.4	63.5				
Avg. Dist. to Rail [m]	9.6	3.6	2.1	4.1	2.6				
Avg. Stride Freq. [Hz]	2.4	2.3	2.3	2.3	2.3				
Avg. Stride Length [m]	6.3	7.9	7.8	7.6	7.2				

RACING





Report Created: Fri 16 December 2022 18:21 GMT+10

[] Ranking at each section and finish

-:--- No data available at this section

NA No data available



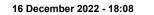
Page 5/11

Т

Horse/Jockey Name	Blue Spinel
Final Rank	5
Fastest Section Time (Section)	0:10.99 (800m)
Top Speed [km/h] (Section)	68.1 (Overall)
Race State	Finished

Sunshine Coast QLD Professional

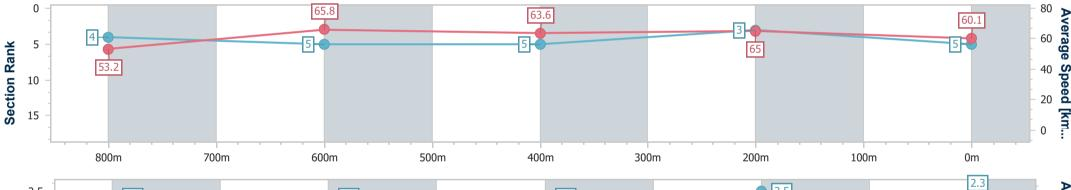
Race 2: STANLEY RIVER THOROUGHBREDS QTIS Three-Year-

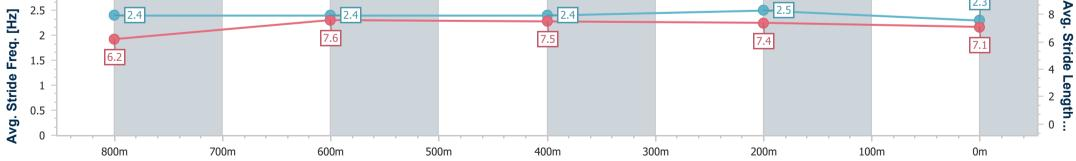


Track Rating: GOOD (4), Weather: Fine - (night racing), Rail Position: 8 METRES ENTIRE COURSE

Section	Overall	800m	600m	400m	200m				
Section Times	0:59.00 [5] (0:13.51)	0:45.49 [4] (0:10.99)	0:34.50 [5] (0:11.45)	0:23.05 [5] (0:11.07)	0:11.98 [3] (0:11.98)				
Average Speed [km/h]	53.2	65.8	63.6	65.0	60.1				
Top Speed [km/h]	68.1	67.7	64.7	65.9	63.6				
Avg. Dist. to Rail [m]	2.0	1.2	2.0	4.2	4.3				
Avg. Stride Freq. [Hz]	2.4	2.4	2.4	2.5	2.3				
Avg. Stride Length [m]	6.2	7.6	7.5	7.4	7.1				

RACING





Report Created: Fri 16 December 2022 18:21 GMT+10

[] Ranking at each section and finish

-:--- No data available at this section

NA No data available



Page 6/11

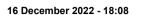
Horse/Jockey Name	Master Gee
Final Rank	6
Fastest Section Time (Section)	0:11.16 (800m)
Top Speed [km/h] (Section)	67.2 (800m)
Race State	Finished

Sunshine Coast QLD Professional

SUNSHINE COAST TURF CLUB Race 2: STANLEY RIVER THOROUGHBREDS QTIS Three-Year-Old Maiden Handicap - 1000m

Page 7/11

TRIPLESDATA

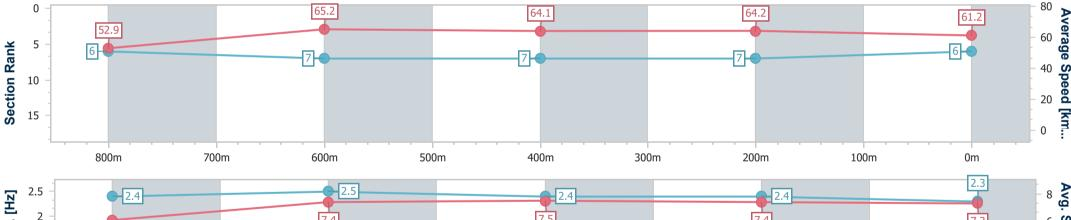


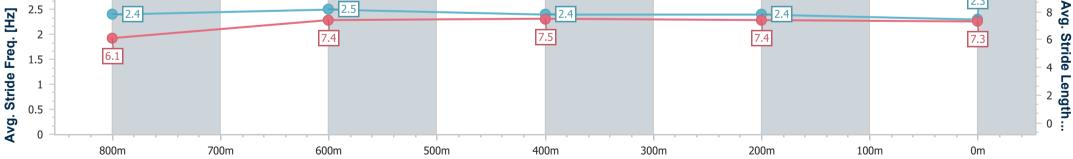
Track Rating: GOOD (4), Weather: Fine - (night racing), Rail Position: 8 METRES ENTIRE COURSE

data processed by

Section	Overall	800m	600m	400m	200m				
Section Times	0:59.07 [6] (0:13.61)	0:45.46 [6] (0:11.16)	0:34.30 [7] (0:11.31)	0:22.99 [7] (0:11.21)	0:11.78 [7] (0:11.78)				
Average Speed [km/h]	52.9	65.2	64.1	64.2	61.2				
Top Speed [km/h]	66.3	67.2	65.7	66.0	63.7				
Avg. Dist. to Rail [m]	4.2	3.0	1.2	4.0	5.1				
Avg. Stride Freq. [Hz]	2.4	2.5	2.4	2.4	2.3				
Avg. Stride Length [m]	6.1	7.4	7.5	7.4	7.3				

RACING





Report Created: Fri 16 December 2022 18:21 GMT+10

[] Ranking at each section and finish

No data available at this section (-1) =

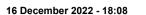
NA No data available

Т

Horse/Jockey Name	Boom King
Final Rank	7
Fastest Section Time (Section)	0:10.98 (400m)
Top Speed [km/h] (Section)	67.4 (800m)
Race State	Finished

Sunshine Coast QLD Professional

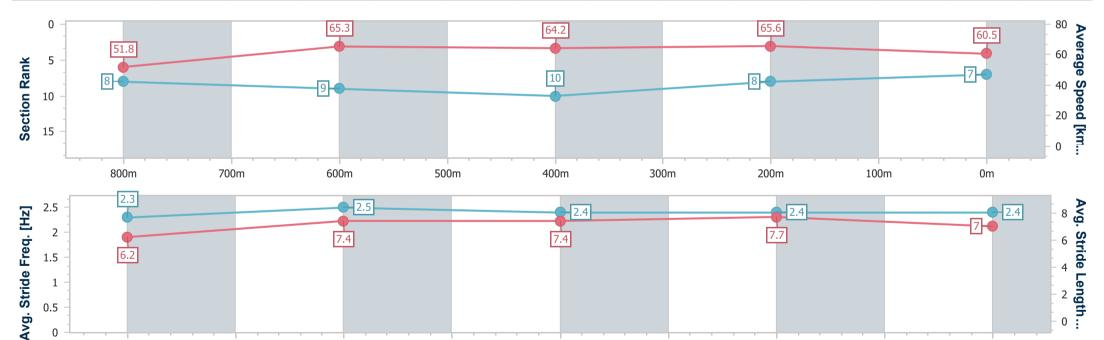
Race 2: STANLEY RIVER THOROUGHBREDS QTIS Three-Year-



Track Rating: GOOD (4), Weather: Fine - (night racing), Rail Position: 8 METRES ENTIRE COURSE

Section	Overall	800m	600m	400m	200m				
Section Times	0:59.10 [7] (0:13.92)	0:45.18 [8] (0:11.06)	0:34.12 [9] (0:11.22)	0:22.90 [10] (0:10.98)	0:11.92 [8] (0:11.92)				
Average Speed [km/h]	51.8	65.3	64.2	65.6	60.5				
Top Speed [km/h]	66.1	67.4	66.4	66.8	64.0				
Avg. Dist. to Rail [m]	7.5	1.5	0.3	4.1	5.4				
Avg. Stride Freq. [Hz]	2.3	2.5	2.4	2.4	2.4				
Avg. Stride Length [m]	6.2	7.4	7.4	7.7	7.0				

RACING



400m

300m

200m

Report Created: Fri 16 December 2022 18:21 GMT+10

700m

600m

500m

[] Ranking at each section and finish

800m

-:--- No data available at this section

NA No data available



0m

Page 8/11

100m

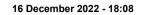
Horse/Jockey Name	War And Finance
Final Rank	8
Fastest Section Time (Section)	0:10.86 (800m)
Top Speed [km/h] (Section)	67.8 (800m)
Race State	Finished

Sunshine Coast QLD Professional

Race 2: STANLEY RIVER THOROUGHBREDS QTIS Three-Year-SUNSHINE COAST TURF CLUB Old Maiden Handicap - 1000m

Page 9/11

TRIPLESDATA

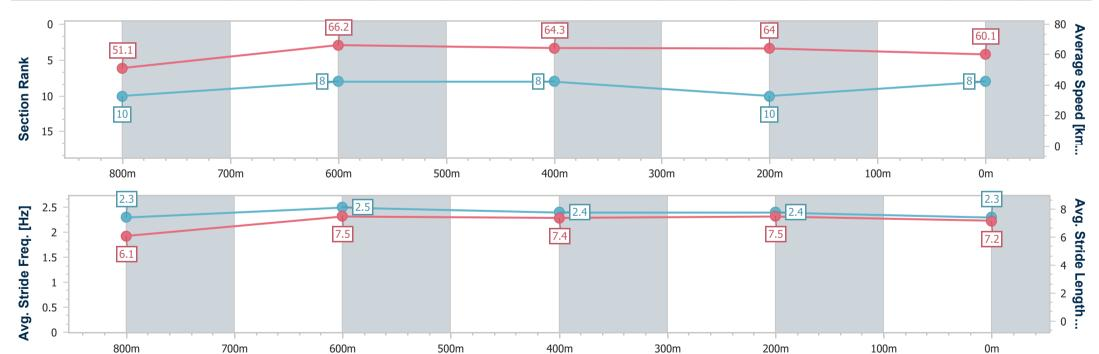


Track Rating: GOOD (4), Weather: Fine - (night racing), Rail Position: 8 METRES ENTIRE COURSE

data processed by

Section	Overall	800m	600m	400m	200m				
Section Times	0:59.37 [8] (0:14.13)	0:45.24 [10] (0:10.86)	0:34.38 [8] (0:11.16)	0:23.22 [8] (0:11.25)	0:11.97 [10] (0:11.97)				
Average Speed [km/h]	51.1	66.2	64.3	64.0	60.1				
Top Speed [km/h]	66.5	67.8	65.7	65.2	63.2				
Avg. Dist. to Rail [m]	3.8	0.9	0.5	1.6	3.0				
Avg. Stride Freq. [Hz]	2.3	2.5	2.4	2.4	2.3				
Avg. Stride Length [m]	6.1	7.5	7.4	7.5	7.2				

RACING



Report Created: Fri 16 December 2022 18:21 GMT+10

[] Ranking at each section and finish

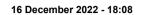
No data available at this section (-1) =

No data available NA

Horse/Jockey Name	Stars Of Memphis
Final Rank	9
Fastest Section Time (Section)	0:10.98 (800m)
Top Speed [km/h] (Section)	67.6 (Overall)
Race State	Finished

Sunshine Coast QLD Professional

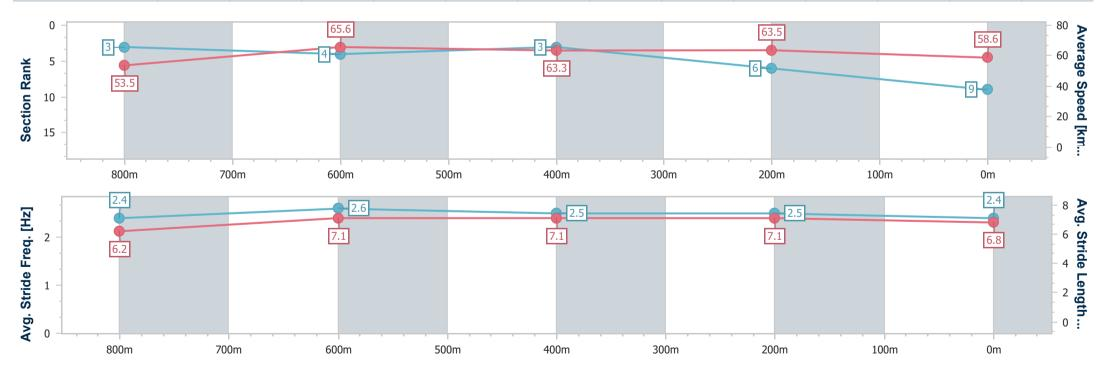
SUNSHINE COAST TURF CLUB Race 2: STANLEY RIVER THOROUGHBREDS QTIS Three-Year-Old Maiden Handicap - 1000m



Track Rating: GOOD (4), Weather: Fine - (night racing), Rail Position: 8 METRES ENTIRE COURSE

Section	Overall	800m	600m	400m	200m				
Section Times	0:59.46 [9] (0:13.47)	0:45.99 [3] (0:10.98)	0:35.01 [4] (0:11.37)	0:23.64 [3] (0:11.34)	0:12.30 [6] (0:12.30)				
Average Speed [km/h]	53.5	65.6	63.3	63.5	58.6				
Top Speed [km/h]	67.6	67.5	64.9	65.0	62.4				
Avg. Dist. to Rail [m]	1.8	0.7	0.4	1.8	2.3				
Avg. Stride Freq. [Hz]	2.4	2.6	2.5	2.5	2.4				
Avg. Stride Length [m]	6.2	7.1	7.1	7.1	6.8				

RACING



Report Created: Fri 16 December 2022 18:21 GMT+10

[] Ranking at each section and finish

No data available at this section (-1) =

No data available NA



Page 10/11

Т

Horse/Jockey Name	Licenced And Ready
Final Rank	10
Fastest Section Time (Section)	0:11.03 (800m)
Top Speed [km/h] (Section)	67.4 (400m)
Race State	Finished

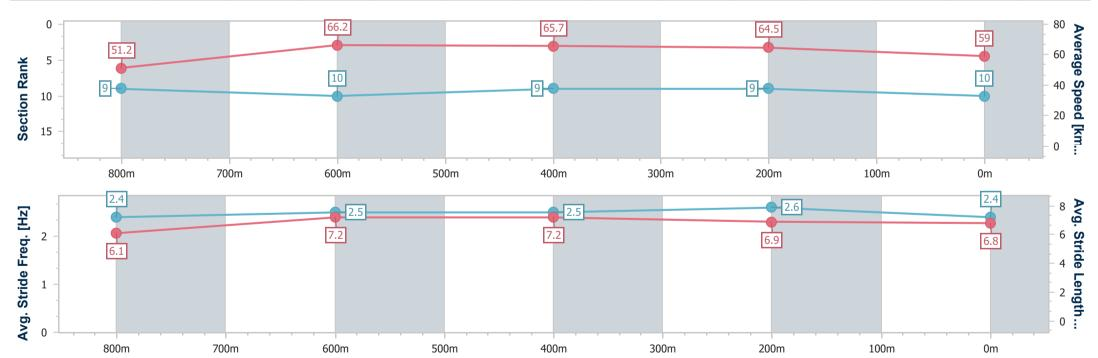
Sunshine Coast QLD Professional

Race 2: STANLEY RIVER THOROUGHBREDS QTIS Three-Year-Old Maiden Handicap - 1000m 16 December 2022 - 18:08

Track Rating: GOOD (4), Weather: Fine - (night racing), Rail Position: 8 METRES ENTIRE COURSE

Section	Overall	800m	600m	400m	200m				
Section Times	0:59.63 [10] (0:14.07)	0:45.56 [9] (0:11.03)	0:34.53 [10] (0:11.16)	0:23.37 [9] (0:11.16)	0:12.21 [9] (0:12.21)				
Average Speed [km/h]	51.2	66.2	65.7	64.5	59.0				
Top Speed [km/h]	66.1	67.2	67.0	67.4	62.0				
Avg. Dist. to Rail [m]	7.4	3.5	3.1	6.7	6.7				
Avg. Stride Freq. [Hz]	2.4	2.5	2.5	2.6	2.4				
Avg. Stride Length [m]	6.1	7.2	7.2	6.9	6.8				

RACING



Report Created: Fri 16 December 2022 18:21 GMT+10

[] Ranking at each section and finish

-:--- No data available at this section

NA No data available



Page 11/11