

Toowoomba QLD Professional Race 1: REMEMBERING JAYSON HALPIN BENCHMARK 62 Handicap -1000m 17 December 2022 - 17:21



## Track Rating: Good 4, Weather: Fine, Rail Position: +2m Entire Course

Sectio Field		3				Overall 0:59.06 (0:13.35)	800m 0:45.71 (0:10.86)	600m 0:34.85 (0:11.47)	400m 0:23.38 (0:11.62)	200m 0:11.76 (0:11.76)	Last 600m 0:34.85	
Rank	TAB	B Horse/Jockey	Barrier	Top Speed [km/h]	Fastest Section							Distance Travelled [m]
1	7	ROWDASH	5	65.9	0:11.09	0:59.06 [1]	0:45.32 [5]	0:34.23 [6]	0:23.01 [3]	0:11.72 [2]	0:34.23	
		Isabella Rabjones		Overall	800m	(0:13.74)	(0:11.09)	(0:11.22)	(0:11.29)	(0:11.72)		
2	2	CHARGED	4	66.8	0:10.97	0:59.13 [2]	0:45.12 [7]	0:34.15 [7]	0:22.90 [7]	0:11.55 [3]	0:34.15	+0
		Gary Geran		800m	800m	(0:14.01)	(0:10.97)	(0:11.25)	(0:11.35)	(0:11.55)		
3	9	LOGAN'S BLADE	8	67.2	0:10.86	0:59.34 [3]	0:45.99 [1]	0:35.13 [1]	0:23.66 [1]	0:12.04 [1]	0:35.13	-8
		Stephanie Lacy		800m	800m	(0:13.35)	(0:10.86)	(0:11.47)	(0:11.62)	(0:12.04)		
4	4	HUBBUB	2	66.5	0:10.95	0:59.40 [4]	0:45.60 [6]	0:34.65 [5]	0:23.22 [6]	0:11.55 [6]	0:34.65	-6
		Josh Adams		800m	800m	(0:13.80)	(0:10.95)	(0:11.43)	(0:11.67)	(0:11.55)		
5	8	RAYOCK	10	68.0	0:10.89	0:59.62 [5]	0:46.15 [2]	0:35.26 [2]	0:23.72 [2]	0:12.02 [4]	0:35.26	+2
		Nozi Tomizawa		Overall	800m	(0:13.47)	(0:10.89)	(0:11.54)	(0:11.70)	(0:12.02)		
6	3	LOVESON	1	68.2	0:10.93	0:59.68 [6]	0:46.10 [4]	0:35.17 [3]	0:23.54 [5]	0:11.86 [5]	0:35.17	-6
		Tessa Townsend		800m	800m	(0:13.58)	(0:10.93)	(0:11.63)	(0:11.68)	(0:11.86)		
7	1	TA CHANSON	3	67.1	0:11.04	1:00.05 [7]	0:46.53 [3]	0:35.49 [4]	0:23.96 [4]	0:12.11 [7]	0:35.49	+0
		Paul Hamblin		800m	800m	(0:13.52)	(0:11.04)	(0:11.53)	(0:11.85)	(0:12.11)		
8	5	OURLINK	7	66.6	0:11.13	1:01.03 [8]	0:46.79 [8]	0:35.66 [8]	0:24.07 [8]	0:12.18 [8]	0:35.66	-3
		Wanderson D'Avila		800m	800m	(0:14.24)	(0:11.13)	(0:11.59)	(0:11.89)	(0:12.18)		

Scratched: Telegraph (#6), Start Strutting (#10)

Report Created: Sat 17 December 2022 17:44 GMT (Note: Timing is based on position data)

- [] Ranking at each section and finish
- -:--- No data available at this section

NA No data available

SCN Saddle cloth number

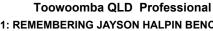
**DNF** Did not finish

DNT Did not track



Page 1/9

Horse/Jockey Name	Rowdash
Final Rank	1
Fastest Section Time (Section)	0:11.09 (800m)
Top Speed [km/h] (Section)	65.9 (Overall)
Race State	Finished



Race 1: REMEMBERING JAYSON HALPIN BENCHMARK 62 Handicap - 1000m 17 December 2022 - 17:21



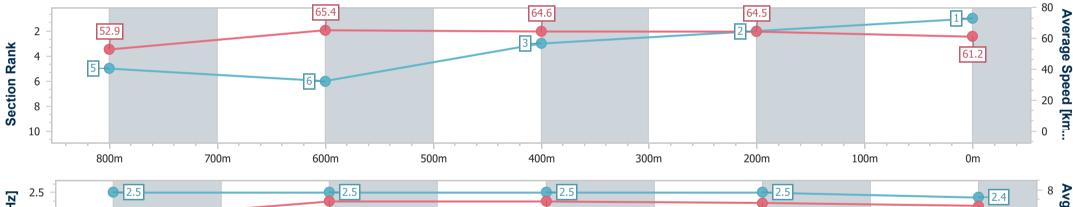
Page 2/9

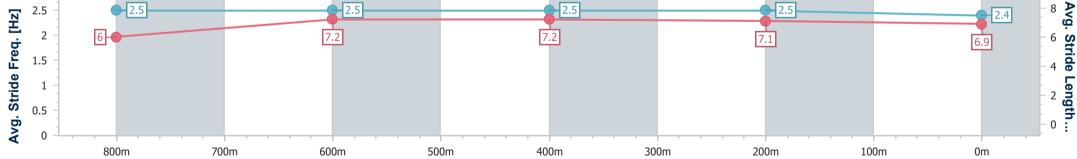
TRIPLESDATA

Track Rating: Good 4, Weather: Fine, Rail Position: +2m Entire Course

data processed by

Section	Overall	800m	600m	400m	200m				
Section Times	0:59.06 [1] (0:13.74)	0:45.32 [5] (0:11.09)	0:34.23 [6] (0:11.22)	0:23.01 [3] (0:11.29)	0:11.72 [2] (0:11.72)				
Average Speed [km/h]	52.9	65.4	64.6	64.5	61.2				
Top Speed [km/h]	65.9	65.8	65.4	65.3	64.5				
Avg. Dist. to Rail [m]	5.5	1.7	1.3	2.8	1.4				
Avg. Stride Freq. [Hz]	2.5	2.5	2.5	2.5	2.4				
Avg. Stride Length [m]	6.0	7.2	7.2	7.1	6.9				





## Report Created: Sat 17 December 2022 17:44 GMT+10

[] Ranking at each section and finish

-:--- No data available at this section

NA No data available

Horse/Jockey Name Charged   Final Rank 2   Fastest Section Time (Section) 0:10.97 (800m)
Fastest Section Time (Section) 0:10.97 (800m)
Top Speed [km/h] (Section) 66.8 (800m)
Race State Finished

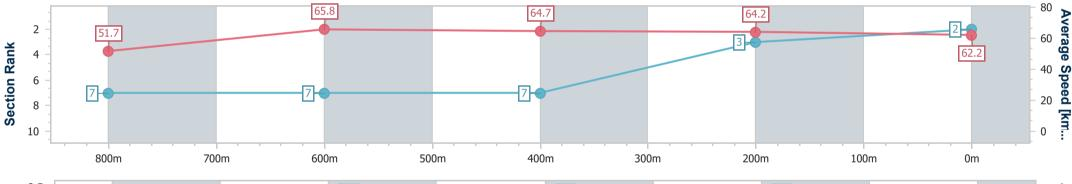


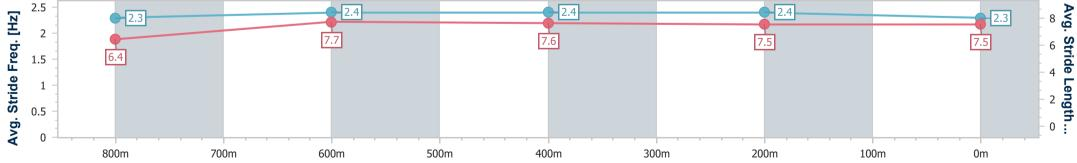
Toowoomba QLD Professional Race 1: REMEMBERING JAYSON HALPIN BENCHMARK 62 Handicap - 1000m 17 December 2022 - 17:21



Track Rating: Good 4, Weather: Fine, Rail Position: +2m Entire Course

Section	Overall	800m	600m	400m	200m				
Section Times	0:59.13 [2] (0:14.01)	0:45.12 [7] (0:10.97)	0:34.15 [7] (0:11.25)	0:22.90 [7] (0:11.35)	0:11.55 [3] (0:11.55)				
Average Speed [km/h]	51.7	65.8	64.7	64.2	62.2				
Top Speed [km/h]	66.6	66.8	65.5	65.7	63.7				
Avg. Dist. to Rail [m]	3.4	1.2	1.9	3.9	3.6				
Avg. Stride Freq. [Hz]	2.3	2.4	2.4	2.4	2.3				
Avg. Stride Length [m]	6.4	7.7	7.6	7.5	7.5				





Report Created: Sat 17 December 2022 17:44 GMT+10

[] Ranking at each section and finish

-:--- No data available at this section

NA No data available

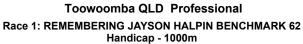


Page 3/9

Т

Horse/Jockey Name	Logan's Blade
Final Rank	3
Fastest Section Time (Section)	0:10.86 (800m)
Top Speed [km/h] (Section)	67.2 (800m)
Race State	Finished





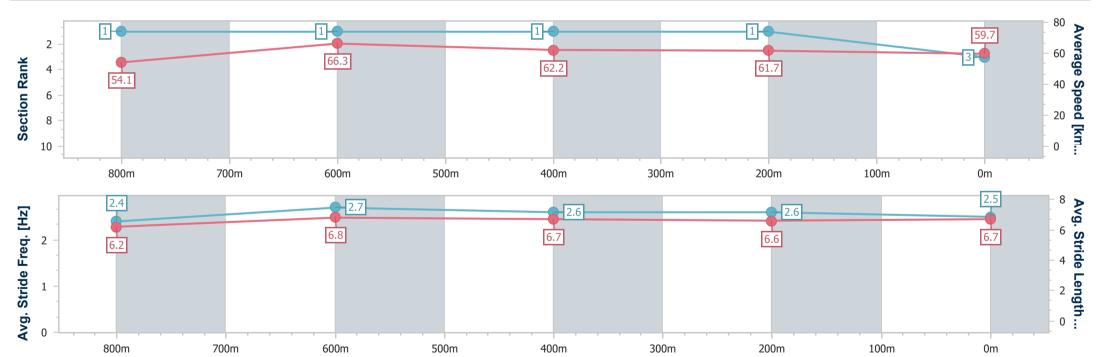


Page 4/9

data processed by

17 December 2022 - 17:21 Track Rating: Good 4, Weather: Fine, Rail Position: +2m Entire Course

Section	Overall	800m	600m	400m	200m				
Section Times	0:59.34 [3] (0:13.35)	0:45.99 [1] (0:10.86)	0:35.13 [1] (0:11.47)	0:23.66 [1] (0:11.62)	0:12.04 [1] (0:12.04)				
Average Speed [km/h]	54.1	66.3	62.2	61.7	59.7				
Top Speed [km/h]	66.1	67.2	64.6	63.6	61.6				
Avg. Dist. to Rail [m]	3.7	0.4	1.2	1.2	2.2				
Avg. Stride Freq. [Hz]	2.4	2.7	2.6	2.6	2.5				
Avg. Stride Length [m]	6.2	6.8	6.7	6.6	6.7				



Report Created: Sat 17 December 2022 17:44 GMT+10

[] Ranking at each section and finish

-:--- No data available at this section

**NA** No data available

Horse/Jockey Name	Hubbub
Final Rank	4
Fastest Section Time (Section)	0:10.95 (800m)
Top Speed [km/h] (Section)	66.5 (800m)
Race State	Finished

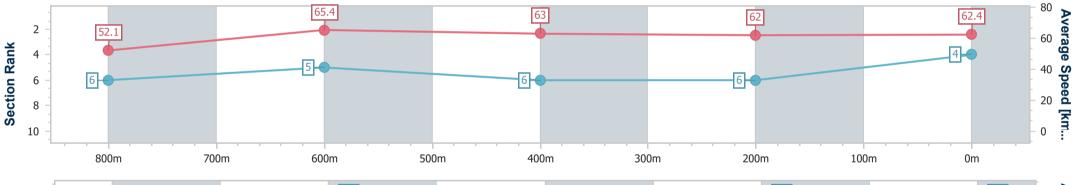


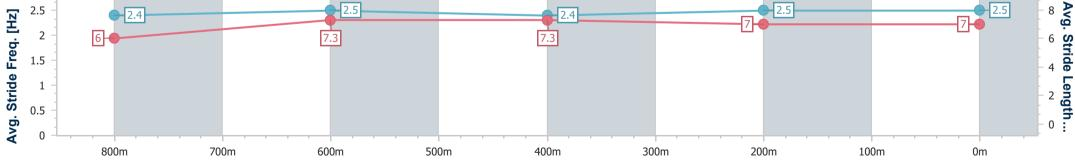
Toowoomba QLD Professional **Race 1: REMEMBERING JAYSON HALPIN BENCHMARK 62** Handicap - 1000m 17 December 2022 - 17:21



Track Rating: Good 4, Weather: Fine, Rail Position: +2m Entire Course

Section	Overall	800m	600m	400m	200m				
Section Times	0:59.40 [4] (0:13.80)	0:45.60 [6] (0:10.95)	0:34.65 [5] (0:11.43)	0:23.22 [6] (0:11.67)	0:11.55 [6] (0:11.55)				
Average Speed [km/h]	52.1	65.4	63.0	62.0	62.4				
Top Speed [km/h]	65.2	66.5	66.4	63.0	63.7				
Avg. Dist. to Rail [m]	2.5	1.2	0.4	2.2	5.3				
Avg. Stride Freq. [Hz]	2.4	2.5	2.4	2.5	2.5				
Avg. Stride Length [m]	6.0	7.3	7.3	7.0	7.0				





Report Created: Sat 17 December 2022 17:44 GMT+10

Ranking at each section and finish []

No data available at this section -0----

No data available NA



Page 5/9

Horse/Jockey Name	Rayock
Final Rank	5
Fastest Section Time (Section)	0:10.89 (800m)
Top Speed [km/h] (Section)	68.0 (Overall)
Race State	Finished

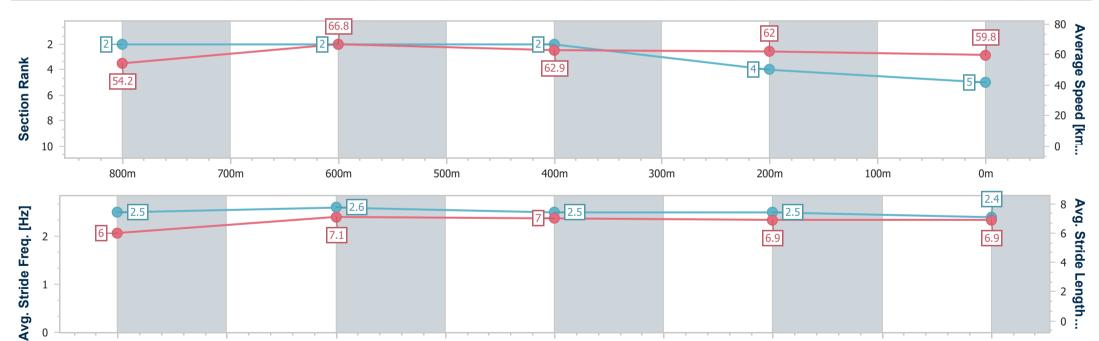


Toowoomba QLD Professional Race 1: REMEMBERING JAYSON HALPIN BENCHMARK 62 Handicap - 1000m



17 December 2022 - 17:21 Track Rating: Good 4, Weather: Fine, Rail Position: +2m Entire Course

Section	Overall	800m	600m	400m	200m				
Section Times	0:59.62 [5] (0:13.47)	0:46.15 [2] (0:10.89)	0:35.26 [2] (0:11.54)	0:23.72 [2] (0:11.70)	0:12.02 [4] (0:12.02)				
Average Speed [km/h]	54.2	66.8	62.9	62.0	59.8				
Top Speed [km/h]	68.0	67.6	64.5	63.1	60.8				
Avg. Dist. to Rail [m]	7.2	3.1	1.6	2.2	2.4				
Avg. Stride Freq. [Hz]	2.5	2.6	2.5	2.5	2.4				
Avg. Stride Length [m]	6.0	7.1	7.0	6.9	6.9				



400m

300m

200m

100m

data processed by

0m

Page 6/9

Report Created: Sat 17 December 2022 17:44 GMT+10

700m

600m

500m

[] Ranking at each section and finish

-:--- No data available at this section

NA No data available

800m

1	

E

Т

Horse/Jockey Name	Loveson
Final Rank	6
Fastest Section Time (Section)	0:10.93 (800m)
Top Speed [km/h] (Section)	68.2 (800m)
Race State	Finished

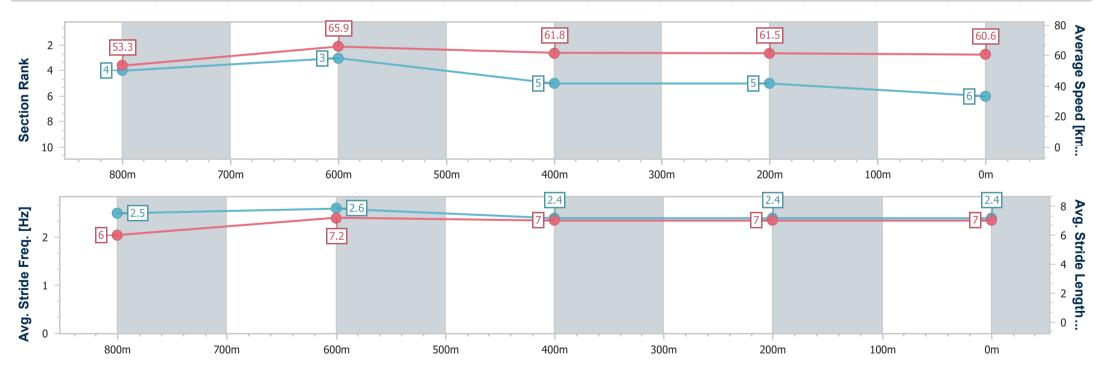


Toowoomba QLD Professional Race 1: REMEMBERING JAYSON HALPIN BENCHMARK 62 Handicap - 1000m



17 December 2022 - 17:21 Track Rating: Good 4, Weather: Fine, Rail Position: +2m Entire Course

Section	Overall	800m	600m	400m	200m			
Section Times	0:59.68 [6] (0:13.58)	0:46.10 [4] (0:10.93)	0:35.17 [3] (0:11.63)	0:23.54 [5] (0:11.68)	0:11.86 [5] (0:11.86)			
Average Speed [km/h]	53.3	65.9	61.8	61.5	60.6			
Top Speed [km/h]	68.1	68.2	63.9	63.9	62.2			
Avg. Dist. to Rail [m]	3.4	0.5	0.2	0.7	2.2			
Avg. Stride Freq. [Hz]	2.5	2.6	2.4	2.4	2.4			
Avg. Stride Length [m]	6.0	7.2	7.0	7.0	7.0			



Report Created: Sat 17 December 2022 17:44 GMT+10

[] Ranking at each section and finish

-:--- No data available at this section

NA No data available



Page 7/9

Horse/Jockey Name	Ta Chanson
Final Rank	7
Fastest Section Time (Section)	0:11.04 (800m)
Top Speed [km/h] (Section)	67.1 (800m)
Race State	Finished



Toowoomba QLD Professional Race 1: REMEMBERING JAYSON HALPIN BENCHMARK 62 Handicap - 1000m



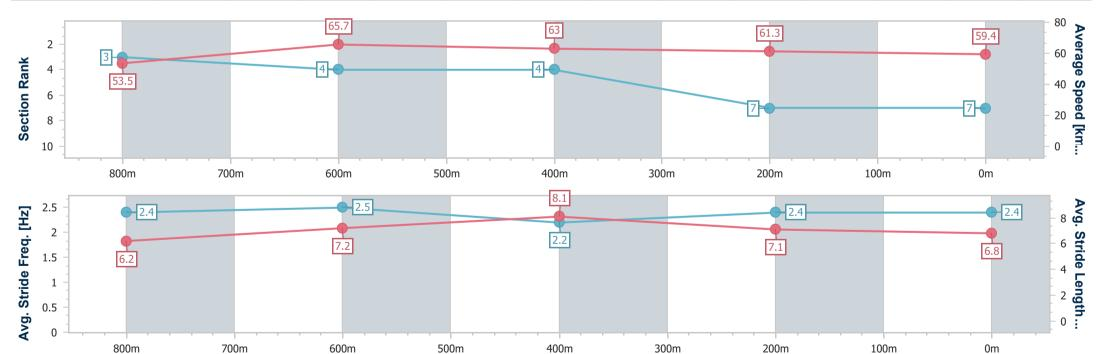
Page 8/9

TRIPLESDATA

17 December 2022 - 17:21 Track Rating: Good 4, Weather: Fine, Rail Position: +2m Entire Course

data processed by

Section	Overall	800m	600m	400m	200m			
Section Times	1:00.05 [7] (0:13.52)	0:46.53 [3] (0:11.04)	0:35.49 [4] (0:11.53)	0:23.96 [4] (0:11.85)	0:12.11 [7] (0:12.11)			
Average Speed [km/h]	53.5	65.7	63.0	61.3	59.4			
Top Speed [km/h]	66.0	67.1	65.8	62.5	60.0			
Avg. Dist. to Rail [m]	3.5	1.7	1.9	3.0	4.0			
Avg. Stride Freq. [Hz]	2.4	2.5	2.2	2.4	2.4			
Avg. Stride Length [m]	6.2	7.2	8.1	7.1	6.8			



## Report Created: Sat 17 December 2022 17:44 GMT+10

[] Ranking at each section and finish

-:--- No data available at this section

NA No data available

Horse/Jockey Name	Ourlink
Final Rank	8
Fastest Section Time (Section)	0:11.13 (800m)
Top Speed [km/h] (Section)	66.6 (800m)
Race State	Finished

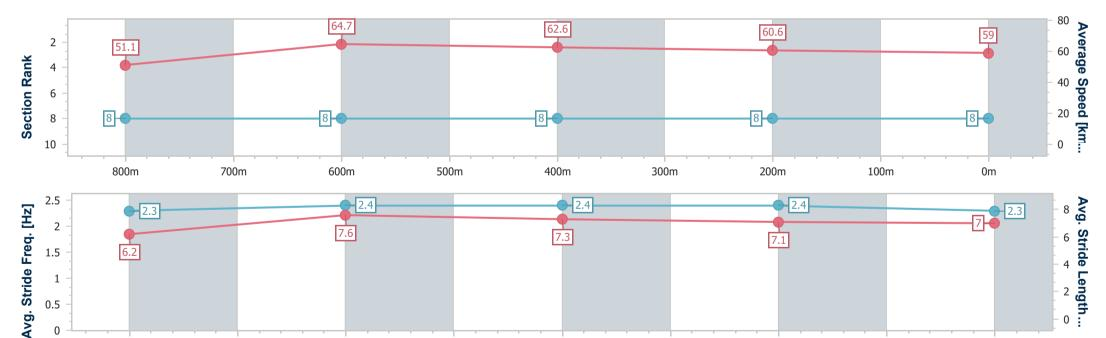


Toowoomba QLD Professional **Race 1: REMEMBERING JAYSON HALPIN BENCHMARK 62** Handicap - 1000m



17 December 2022 - 17:21 Track Rating: Good 4, Weather: Fine, Rail Position: +2m Entire Course

Section	Overall	800m	600m	400m	200m				
Section Times	1:01.03 [8] (0:14.24)	0:46.79 [8] (0:11.13)	0:35.66 [8] (0:11.59)	0:24.07 [8] (0:11.89)	0:12.18 [8] (0:12.18)				
Average Speed [km/h]	51.1	64.7	62.6	60.6	59.0				
Top Speed [km/h]	64.6	66.6	65.1	62.4	59.8				
Avg. Dist. to Rail [m]	5.5	0.9	1.2	1.1	2.6				
Avg. Stride Freq. [Hz]	2.3	2.4	2.4	2.4	2.3				
Avg. Stride Length [m]	6.2	7.6	7.3	7.1	7.0				



400m

300m

200m

Report Created: Sat 17 December 2022 17:44 GMT+10

700m

600m

500m

Ranking at each section and finish []

No data available at this section -0----

800m

No data available NA

0



0m

Page 9/9

100m