

Race 1: SKYLINE RESTAURANT Class 5 Plate - 1900m



11 February 2023 - 12:55

Track Rating: Synthetic, Weather: Fine, Rail Position: True

| Section Field | | 5 | | | | Overall 2:03.59 (0:08.40) | 1800m 1:55.19 (0:12.71) | 1600m 1:42.48 (0:13.92) | 1400m 1:28.56 (0:14.24) | 1200m 1:14.32 (0:13.63) | 1000m 1:00.69 (0:13.21) | 800m 0:47.48 (0:12.56) | Last 600m 0:34.92 | |
|---------------|-----|----------------|---------|---------------------|--------------------|---------------------------------|-------------------------------|-------------------------------|-------------------------------|-------------------------------|-------------------------------|------------------------------|----------------------|---------------------------|
| Rank | TAE | B Horse/Jockey | Barrier | Top Speed [km/h] | Fastest Section | | | | | | | | | Distance Travelled [m] |
| 1 | 2 | LUCKY EXCHANGE | 1 | 65.1 | 0:08.47 | 2:03.59 [1] | 1:55.12 [2] | 1:42.23 [2] | 1:28.27 [3] | 1:14.10 [3] | 1:00.54 [3] | 0:47.33 [3] | 0:34.76 | |
| | | Les Tilley | | 200m | Overall | (0:08.47) | (0:12.89) | (0:13.96) | (0:14.17) | (0:13.56) | (0:13.21) | (0:12.57) | | |
| 2 | 1 | HEMSWORTH | 5 | 63.3 | 0:08.40 | 2:03.85 [2] | 1:55.45 [1] | 1:42.74 [1] | 1:28.82 [1] | 1:14.58 [1] | 1:00.95 [1] | 0:47.74 [1] | 0:35.18 | +3 |
| | | Sean Cormack | | 600m | Overall | (0:08.40) | (0:12.71) | (0:13.92) | (0:14.24) | (0:13.63) | (0:13.21) | (0:12.56) | | |
| 3 | 6 | EVRYNOW'N'THEN | 4 | 64.2 | 0:08.53 | 2:03.90 [3] | 1:55.37 [3] | 1:42.53 [3] | 1:28.62 [2] | 1:14.48 [2] | 1:00.89 [2] | 0:47.74 [2] | 0:35.22 | +8 |
| | | Karl Zechner | | 400m | Overall | (0:08.53) | (0:12.84) | (0:13.91) | (0:14.14) | (0:13.59) | (0:13.15) | (0:12.52) | | |

Scratched: Vantastic (#5), Vivenzo (#4), Knowitall Jack (#3)







Race 1: SKYLINE RESTAURANT Class 5 Plate - 1900m



11 February 2023 - 12:55

Track Rating: Synthetic, Weather: Fine, Rail Position: True

| | ction ld Tin | | | | | | 600m 0:34.92 (0:11.90) | 400m 0:23.02 (0:11.57) | 200m 0:11.45 (0:11.45) | | | nst 600m 0:34.92 | |
|----|-----------------|-----|----------------|---------|---------------------|--------------------|------------------------------|------------------------------|------------------------------|---------|---|---------------------|---------------------------|
| Ra | nk T | ГАВ | Horse/Jockey | Barrier | Top Speed [km/h] | Fastest Section | | | | Margin | | | Distance Travelled [m] |
| 1 | | 2 | LUCKY EXCHANGE | 1 | 65.1 | 0:08.47 | 0:34.76 [3] | 0:22.83 [3] | 0:11.43 [2] | 2:03.59 | 0 | 0:34.76 | |
| | | | Les Tilley | | 200m | Overall | (0:11.93) | (0:11.40) | (0:11.43) | | | | |
| 2 | | 1 | HEMSWORTH | 5 | 63.3 | 0:08.40 | 0:35.18 [1] | 0:23.26 [2] | 0:11.69 [3] | 1.5L | 0 | 0:35.18 | +3 |
| | | | Sean Cormack | | 600m | Overall | (0:11.92) | (0:11.57) | (0:11.69) | | | | |
| 3 | } | 6 | EVRYNOW'N'THEN | 4 | 64.2 | 0:08.53 | 0:35.22 [2] | 0:23.33 [1] | 0:11.76 [1] | 1.7L | 0 | 0:35.22 | +8 |
| | | | Karl Zechner | | 400m | Overall | (0:11.89) | (0:11.57) | (0:11.76) | | | | |

Scratched: Vantastic (#5), Vivenzo (#4), Knowitall Jack (#3)



NA



Horse/Jockey Name Lucky Exchange Final Rank 1 Fastest Section Time (Section) Top Speed [km/h] (Section) Race State Lucky Exchange 0:08.47 (Overall) Finished



Aquis Park Gold Coast Poly QLD Professional

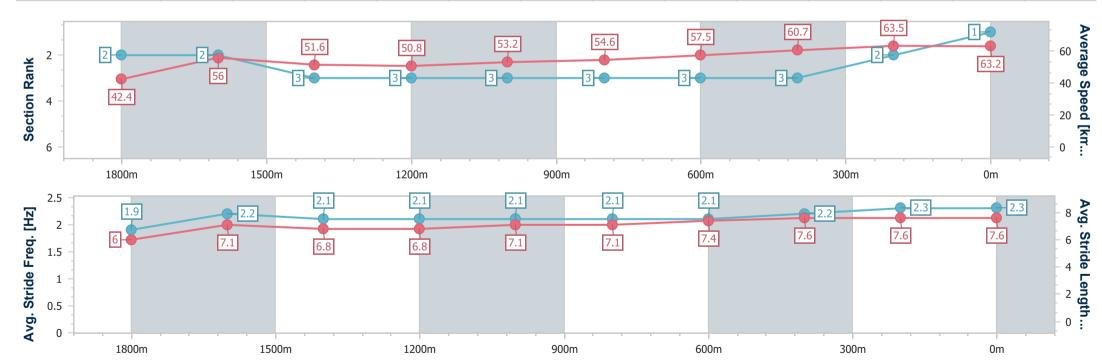
Race 1: SKYLINE RESTAURANT Class 5 Plate - 1900m



11 February 2023 - 12:55

Track Rating: Synthetic, Weather: Fine, Rail Position: True

| Section | Overall | 1800m | 1600m | 1400m | 1200m | 1000m | 800m | 600m | 400m | 200m | | |
|------------------------|--------------------------|--------------------------|--------------------------|--------------------------|--------------------------|--------------------------|--------------------------|--------------------------|--------------------------|--------------------------|--|--|
| Section Times | 2:03.59 [1] (0:08.47) | 1:55.12 [2] (0:12.89) | 1:42.23 [2] (0:13.96) | 1:28.27 [3] (0:14.17) | 1:14.10 [3] (0:13.56) | 1:00.54 [3] (0:13.21) | 0:47.33 [3] (0:12.57) | 0:34.76 [3] (0:11.93) | 0:22.83 [3] (0:11.40) | 0:11.43 [2] (0:11.43) | | |
| Average Speed [km/h] | 42.4 | 56.0 | 51.6 | 50.8 | 53.2 | 54.6 | 57.5 | 60.7 | 63.5 | 63.2 | | |
| Top Speed [km/h] | 56.0 | 58.1 | 53.3 | 51.7 | 54.0 | 56.5 | 59.3 | 62.1 | 65.0 | 65.1 | | |
| Avg. Dist. to Rail [m] | 2.9 | 0.9 | 0.2 | 0.2 | 1.0 | 1.1 | 0.7 | 0.7 | 4.4 | 10.2 | | |
| Avg. Stride Freq. [Hz] | 1.9 | 2.2 | 2.1 | 2.1 | 2.1 | 2.1 | 2.1 | 2.2 | 2.3 | 2.3 | | |
| Avg. Stride Length [m] | 6.0 | 7.1 | 6.8 | 6.8 | 7.1 | 7.1 | 7.4 | 7.6 | 7.6 | 7.6 | | |



Report Created: Sat 11 February 2023 13:41 GMT+10

[] Ranking at each section and finish

-:--- No data available at this section

NA No data available





| Horse/Jockey Name | Hemsworth |
|--------------------------------|-------------------|
| Final Rank | 2 |
| Fastest Section Time (Section) | 0:08.40 (Overall) |
| Top Speed [km/h] (Section) | 63.3 (600m) |
| Race State | Finished |



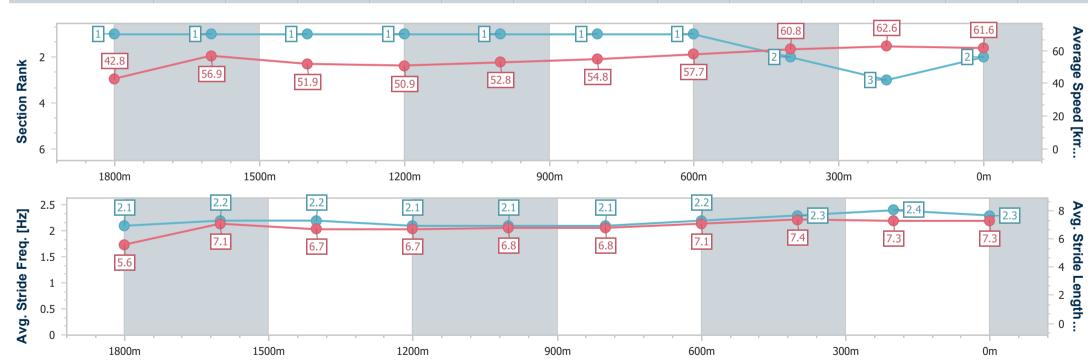
Race 1: SKYLINE RESTAURANT Class 5 Plate - 1900m



11 February 2023 - 12:55

Track Rating: Synthetic, Weather: Fine, Rail Position: True

| Section | Overall | 1800m | 1600m | 1400m | 1200m | 1000m | 800m | 600m | 400m | 200m | | |
|------------------------|--------------------------|--------------------------|--------------------------|--------------------------|--------------------------|--------------------------|--------------------------|--------------------------|--------------------------|--------------------------|--|--|
| Section Times | 2:03.85 [2] (0:08.40) | 1:55.45 [1] (0:12.71) | 1:42.74 [1] (0:13.92) | 1:28.82 [1] (0:14.24) | 1:14.58 [1] (0:13.63) | 1:00.95 [1] (0:13.21) | 0:47.74 [1] (0:12.56) | 0:35.18 [1] (0:11.92) | 0:23.26 [2] (0:11.57) | 0:11.69 [3] (0:11.69) | | |
| Average Speed [km/h] | 42.8 | 56.9 | 51.9 | 50.9 | 52.8 | 54.8 | 57.7 | 60.8 | 62.6 | 61.6 | | |
| Top Speed [km/h] | 56.0 | 59.1 | 54.4 | 51.5 | 53.4 | 56.4 | 59.2 | 63.3 | 63.2 | 62.8 | | |
| Avg. Dist. to Rail [m] | 5.4 | 2.6 | 1.0 | 0.9 | 1.9 | 1.4 | 1.4 | 1.1 | 4.0 | 9.8 | | |
| Avg. Stride Freq. [Hz] | 2.1 | 2.2 | 2.2 | 2.1 | 2.1 | 2.1 | 2.2 | 2.3 | 2.4 | 2.3 | | |
| Avg. Stride Length [m] | 5.6 | 7.1 | 6.7 | 6.7 | 6.8 | 6.8 | 7.1 | 7.4 | 7.3 | 7.3 | | |



Report Created: Sat 11 February 2023 13:41 GMT+10

[] Ranking at each section and finish

-:--- No data available at this section

NA No data available





| Horse/Jockey Name | Evrynow'n'then |
|--------------------------------|-------------------|
| Final Rank | 3 |
| Fastest Section Time (Section) | 0:08.53 (Overall) |
| Top Speed [km/h] (Section) | 64.2 (400m) |
| Race State | Finished |



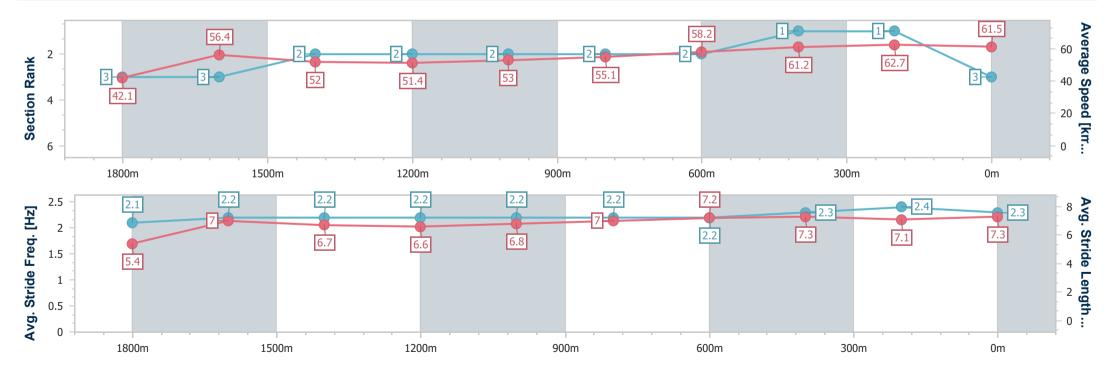
Race 1: SKYLINE RESTAURANT Class 5 Plate - 1900m



11 February 2023 - 12:55

Track Rating: Synthetic, Weather: Fine, Rail Position: True

| Section | Overall | 1800m | 1600m | 1400m | 1200m | 1000m | 800m | 600m | 400m | 200m | | |
|------------------------|--------------------------|--------------------------|--------------------------|--------------------------|--------------------------|--------------------------|--------------------------|--------------------------|--------------------------|--------------------------|--|--|
| Section Times | 2:03.90 [3] (0:08.53) | 1:55.37 [3] (0:12.84) | 1:42.53 [3] (0:13.91) | 1:28.62 [2] (0:14.14) | 1:14.48 [2] (0:13.59) | 1:00.89 [2] (0:13.15) | 0:47.74 [2] (0:12.52) | 0:35.22 [2] (0:11.89) | 0:23.33 [1] (0:11.57) | 0:11.76 [1] (0:11.76) | | |
| Average Speed [km/h] | 42.1 | 56.4 | 52.0 | 51.4 | 53.0 | 55.1 | 58.2 | 61.2 | 62.7 | 61.5 | | |
| Top Speed [km/h] | 55.6 | 57.8 | 54.5 | 52.0 | 53.8 | 57.2 | 59.6 | 63.3 | 64.2 | 62.7 | | |
| Avg. Dist. to Rail [m] | 4.4 | 2.2 | 1.5 | 1.4 | 2.4 | 2.2 | 2.2 | 2.2 | 4.5 | 9.7 | | |
| Avg. Stride Freq. [Hz] | 2.1 | 2.2 | 2.2 | 2.2 | 2.2 | 2.2 | 2.2 | 2.3 | 2.4 | 2.3 | | |
| Avg. Stride Length [m] | 5.4 | 7.0 | 6.7 | 6.6 | 6.8 | 7.0 | 7.2 | 7.3 | 7.1 | 7.3 | | |



Report Created: Sat 11 February 2023 13:41 GMT+10

[] Ranking at each section and finish

-:--- No data available at this section

NA No data available

