

## Race 3: THE SPRING WATERMAN Class 5 Handicap - 1100m



11 February 2023 - 14:10

Track Rating: Synthetic, Weather: Fine, Rail Position: True

Section Field		s				Overall 1:04.43 (0:07.95)	1000m 0:56.48 (0:11.07)	800m 0:45.41 (0:10.98)	600m 0:34.43 (0:11.10)	400m 0:23.33 (0:11.36)	200m 0:11.97 (0:11.97)		Last 600m 0:34.43	
Rank	TAE	B Horse/Jockey	Barrier	Top Speed [km/h]	Fastest Section							Margin		Distance Travelled [m]
1	1	PRINCESS LUNAR	7	66.5	0:07.95	1:04.43 [1]	0:56.48 [1]	0:45.41 [1]	0:34.43 [1]	0:23.33 [1]	0:11.97 [1]	1:04.43	0:34.43	
		Bailey Wheeler		600m	Overall	(0:07.95)	(0:11.07)	(0:10.98)	(0:11.10)	(0:11.36)	(0:11.97)			
2	7	ALL STARS	5	66.4	0:08.18	1:04.98 [2]	0:56.80 [2]	0:45.77 [3]	0:34.62 [4]	0:23.48 [4]	0:11.89 [3]	3L	0:34.62	+4
		Corey Bayliss		1000m	Overall	(0:08.18)	(0:11.03)	(0:11.15)	(0:11.14)	(0:11.59)	(0:11.89)			
3	2	IRING	4	67.3	0:08.18	1:05.03 [3]	0:56.85 [3]	0:45.99 [2]	0:34.95 [2]	0:23.74 [2]	0:12.15 [2]	3.2L	0:34.95	+3
		Sean Cormack		1000m	Overall	(0:08.18)	(0:10.86)	(0:11.04)	(0:11.21)	(0:11.59)	(0:12.15)			
4	5	POWER BOOM	6	66.1	0:08.39	1:05.32 [4]	0:56.93 [6]	0:45.78 [6]	0:34.71 [6]	0:23.51 [5]	0:11.94 [5]	4.7L	0:34.71	+1
		Karl Zechner		600m	Overall	(0:08.39)	(0:11.15)	(0:11.07)	(0:11.20)	(0:11.57)	(0:11.94)			
5	4	DARK HORSE	1	66.2	0:08.21	1:05.75 [5]	0:57.54 [4]	0:46.44 [4]	0:35.57 [3]	0:24.29 [3]	0:12.45 [4]	7.2L	0:35.57	-2
		Matthew McGuren		800m	Overall	(0:08.21)	(0:11.10)	(0:10.87)	(0:11.28)	(0:11.84)	(0:12.45)			
6	3	BOHO BEAUTY	3	66.8	0:08.32	1:05.94 [6]	0:57.62 [5]	0:46.55 [5]	0:35.40 [5]	0:24.12 [6]	0:12.42 [6]	8.2L	0:35.40	+3
		Anthony Allen		1000m	Overall	(0:08.32)	(0:11.07)	(0:11.15)	(0:11.28)	(0:11.70)	(0:12.42)			

Scratched: Lolarosie (#6)

NA

Report Created: Sat 11 February 2023 14:28 GMT+ (Note: Timing is based on position data)

[] Ranking at each section and finish .:-.- No data available at this section

No data available

SCN Saddle cloth number
DNF Did not finish
DNT Did not track





Horse/Jockey Name	Princess Lunar
Final Rank	1
Fastest Section Time (Section)	0:07.95 (Overall)
Top Speed [km/h] (Section)	66.5 (600m)
Race State	Finished

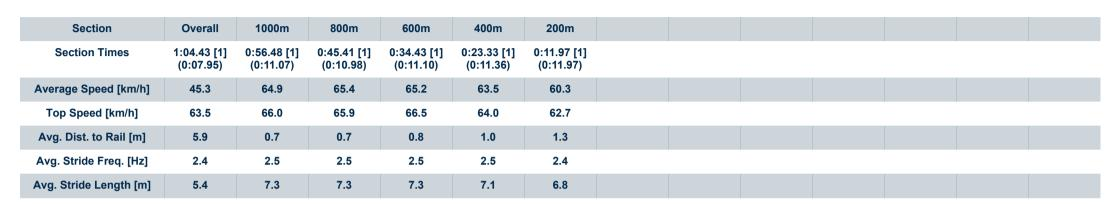


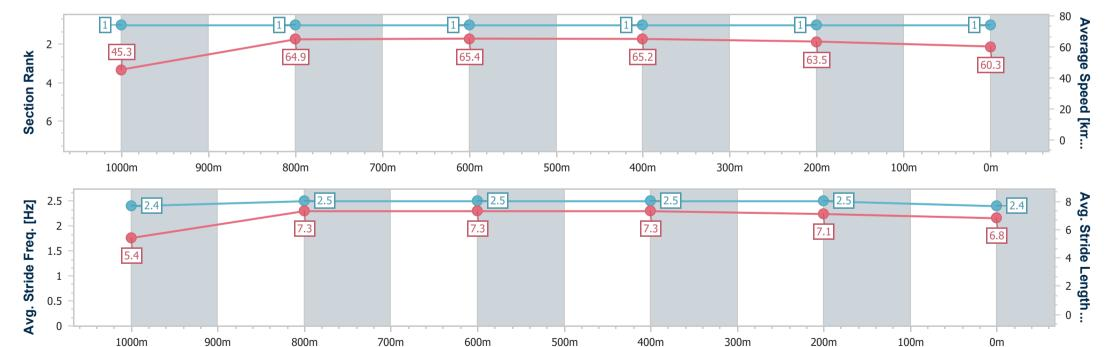
Race 3: THE SPRING WATERMAN Class 5 Handicap - 1100m



11 February 2023 - 14:10

Track Rating: Synthetic, Weather: Fine, Rail Position: True





Report Created: Sat 11 February 2023 14:28 GMT+10

[] Ranking at each section and finish

-:--- No data available at this section

NA No data available





# Horse/Jockey Name All Stars Final Rank 2 Fastest Section Time (Section) Top Speed [km/h] (Section) Race State All Stars 6.4 (1000m) Finished



## Aquis Park Gold Coast Poly QLD Professional

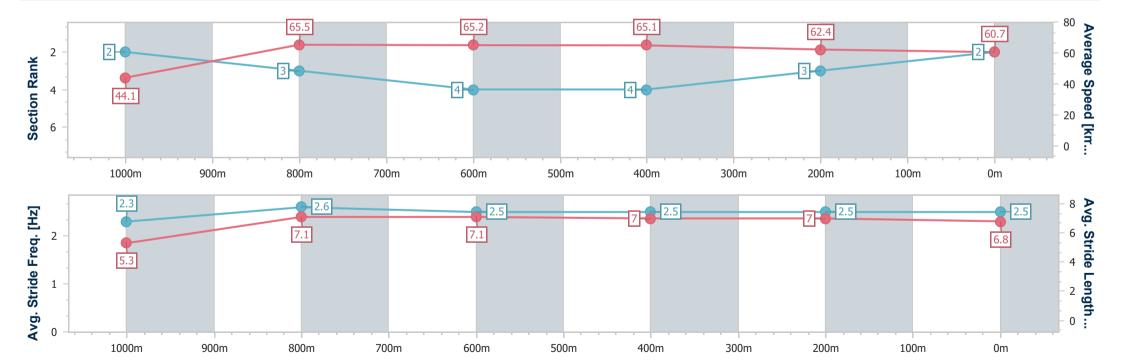
Race 3: THE SPRING WATERMAN Class 5 Handicap - 1100m



11 February 2023 - 14:10

Track Rating: Synthetic, Weather: Fine, Rail Position: True

Section	Overall	1000m	800m	600m	400m	200m
Section Times	1:04.98 [2] (0:08.18)	0:56.80 [2] (0:11.03)	0:45.77 [3] (0:11.15)	0:34.62 [4] (0:11.14)	0:23.48 [4] (0:11.59)	0:11.89 [3] (0:11.89)
Average Speed [km/h]	44.1	65.5	65.2	65.1	62.4	60.7
Top Speed [km/h]	62.8	66.4	65.9	66.4	64.7	62.3
Avg. Dist. to Rail [m]	4.2	1.9	1.6	1.8	2.8	4.4
Avg. Stride Freq. [Hz]	2.3	2.6	2.5	2.5	2.5	2.5
Avg. Stride Length [m]	5.3	7.1	7.1	7.0	7.0	6.8



Report Created: Sat 11 February 2023 14:28 GMT+10

[] Ranking at each section and finish

-:--- No data available at this section

NA No data available





# Horse/Jockey Name Iring Final Rank 3 Fastest Section Time (Section) 0:08.18 (Overall) Top Speed [km/h] (Section) 67.3 (1000m) Race State Finished



### Aquis Park Gold Coast Poly QLD Professional

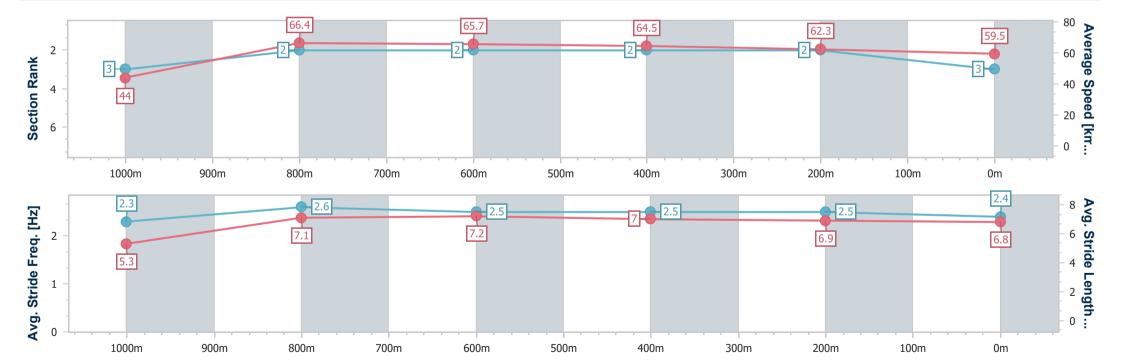
Race 3: THE SPRING WATERMAN Class 5 Handicap - 1100m



11 February 2023 - 14:10

Track Rating: Synthetic, Weather: Fine, Rail Position: True

Section	Overall	1000m	800m	600m	400m	200m
Section Times	1:05.03 [3] (0:08.18)	0:56.85 [3] (0:10.86)	0:45.99 [2] (0:11.04)	0:34.95 [2] (0:11.21)	0:23.74 [2] (0:11.59)	0:12.15 [2] (0:12.15)
Average Speed [km/h]	44.0	66.4	65.7	64.5	62.3	59.5
Top Speed [km/h]	64.6	67.3	66.9	65.6	63.5	61.7
Avg. Dist. to Rail [m]	3.8	1.2	1.1	1.5	2.0	2.1
Avg. Stride Freq. [Hz]	2.3	2.6	2.5	2.5	2.5	2.4
Avg. Stride Length [m]	5.3	7.1	7.2	7.0	6.9	6.8



Report Created: Sat 11 February 2023 14:28 GMT+10

[] Ranking at each section and finish

-:--- No data available at this section

NA No data available



Page 4/7



Horse/Jockey Name	Power Boom
Final Rank	4
Fastest Section Time (Section)	0:08.39 (Overall)
Top Speed [km/h] (Section)	66.1 (600m)
Race State	Finished



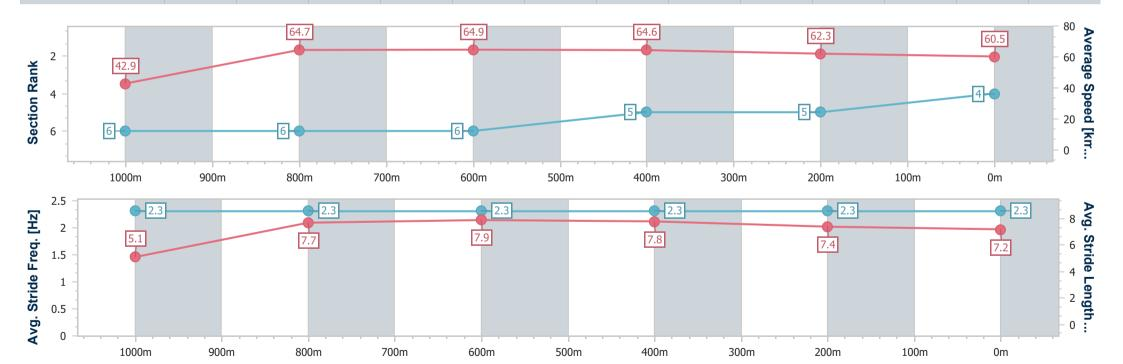
Race 3: THE SPRING WATERMAN Class 5 Handicap - 1100m



11 February 2023 - 14:10

Track Rating: Synthetic, Weather: Fine, Rail Position: True

Section	Overall	1000m	800m	600m	400m	200m			
Section Times	1:05.32 [4] (0:08.39)	0:56.93 [6] (0:11.15)	0:45.78 [6] (0:11.07)	0:34.71 [6] (0:11.20)	0:23.51 [5] (0:11.57)	0:11.94 [5] (0:11.94)			
Average Speed [km/h]	42.9	64.7	64.9	64.6	62.3	60.5			
Top Speed [km/h]	62.3	65.7	66.0	66.1	63.3	62.6			
Avg. Dist. to Rail [m]	5.1	1.0	0.8	1.0	2.5	3.6			
Avg. Stride Freq. [Hz]	2.3	2.3	2.3	2.3	2.3	2.3			
Avg. Stride Length [m]	5.1	7.7	7.9	7.8	7.4	7.2			



Report Created: Sat 11 February 2023 14:28 GMT+10

[] Ranking at each section and finish

-:--- No data available at this section

NA No data available



Page 5/7



Horse/Jockey Name	Dark Horse					
Final Rank	5					
Fastest Section Time (Section)	0:08.21 (Overall)					
Top Speed [km/h] (Section)	66.2 (800m)					
Race State	Finished					



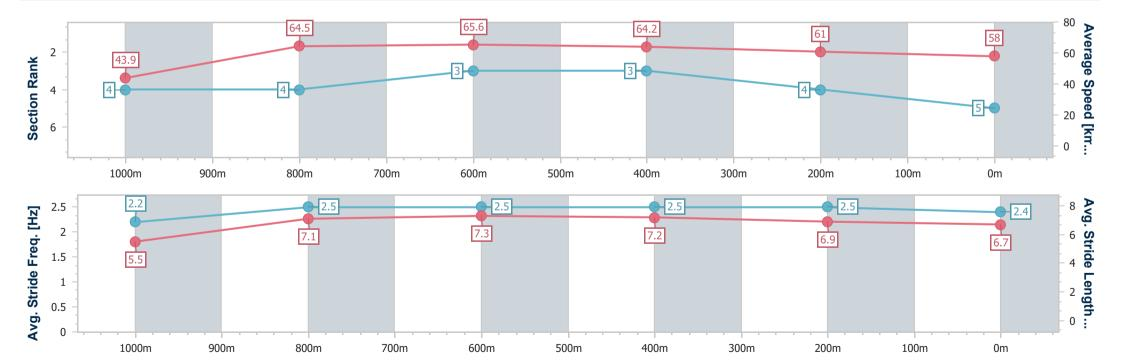
Race 3: THE SPRING WATERMAN Class 5 Handicap - 1100m



11 February 2023 - 14:10

Track Rating: Synthetic, Weather: Fine, Rail Position: True

Section	Overall	1000m	800m	600m	400m	200m
Section Times	1:05.75 [5] (0:08.21)	0:57.54 [4] (0:11.10)	0:46.44 [4] (0:10.87)	0:35.57 [3] (0:11.28)	0:24.29 [3] (0:11.84)	0:12.45 [4] (0:12.45)
Average Speed [km/h]	43.9	64.5	65.6	64.2	61.0	58.0
Top Speed [km/h]	62.3	65.9	66.2	66.1	62.8	60.4
Avg. Dist. to Rail [m]	1.0	1.5	1.6	0.7	2.1	2.6
Avg. Stride Freq. [Hz]	2.2	2.5	2.5	2.5	2.5	2.4
Avg. Stride Length [m]	5.5	7.1	7.3	7.2	6.9	6.7



Report Created: Sat 11 February 2023 14:28 GMT+10

[] Ranking at each section and finish

-:--- No data available at this section

NA No data available



Page 6/7



Horse/Jockey Name	Boho Beauty
Final Rank	6
Fastest Section Time (Section)	0:08.32 (Overall)
Top Speed [km/h] (Section)	66.8 (1000m)
Race State	Finished

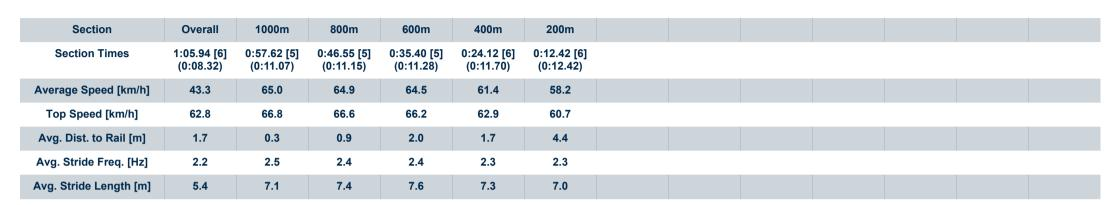


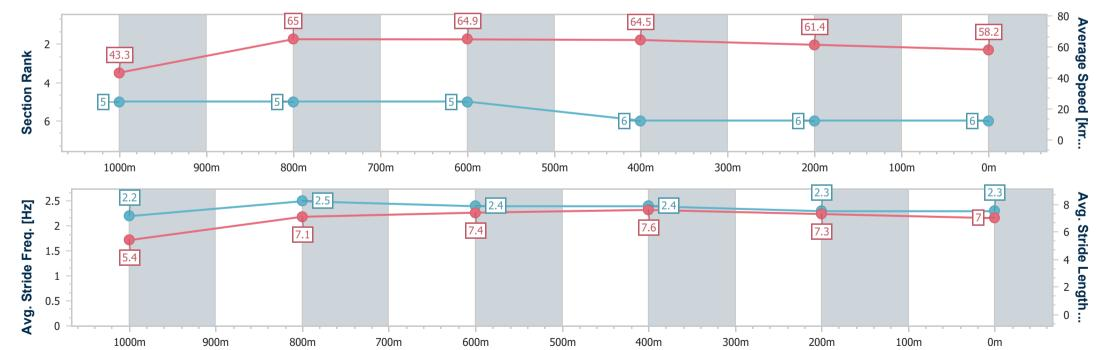
Race 3: THE SPRING WATERMAN Class 5 Handicap - 1100m



11 February 2023 - 14:10

Track Rating: Synthetic , Weather: Fine, Rail Position: True





Report Created: Sat 11 February 2023 14:28 GMT+10

[] Ranking at each section and finish

-:--.- No data available at this section

NA No data available



Page 7/7