

Aquis Park Gold Coast Poly QLD Professional

Race 5: GLOBAL TURF Colts, Geldings and Entires Class 2 Plate -1050m 11 February 2023 - 15:31



Track Rating: Synthetic , Weather: Fine, Rail Position: True

Section Field		s				Overall 1:02.03 (0:04.81)	1000m 0:57.22 (0:11.04)	800m 0:46.18 (0:10.69)	600m 0:35.49 (0:11.22)	400m 0:24.27 (0:11.89)	200m 0:12.38 (0:12.38)		Last 600m 0:35.49	
Rank	TAI	3 Horse/Jockey	Barrier	Top Speed [km/h]	Fastest Section							Margin		Distance Travelled [m]
1	2	GREEN LEGEND	7	68.3	0:04.94	1:02.03 [1]	0:57.09 [2]	0:45.96 [3]	0:35.12 [3]	0:23.98 [3]	0:12.38 [1]	1:02.03	0:35.12	
		Andrew Spinks		800m	Overall	(0:04.94)	(0:11.13)	(0:10.84)	(0:11.14)	(0:11.60)	(0:12.38)			
2	10	TISANI EMPEROR	9	67.6	0:04.81	1:02.10 [2]	0:57.29 [1]	0:45.94 [5]	0:34.74 [6]	0:23.38 [6]	0:11.73 [5]	0.3L	0:34.74	+6
		Cody Collis		1000m	Overall	(0:04.81)	(0:11.35)	(0:11.20)	(0:11.36)	(0:11.65)	(0:11.73)			
3	3	SAGRADO	4	67.6	0:05.05	1:02.76 [3]	0:57.71 [5]	0:46.36 [7]	0:35.43 [5]	0:24.21 [4]	0:12.45 [4]	4.1L	0:35.43	-3
		Matthew McGuren		800m	Overall	(0:05.05)	(0:11.35)	(0:10.93)	(0:11.22)	(0:11.76)	(0:12.45)			
4	1	ALBERT'S IN CHARGE	8	68.8	0:04.99	1:03.07 [4]	0:58.08 [3]	0:47.16 [2]	0:36.48 [2]	0:25.12 [2]	0:13.24 [3]	5.9L	0:36.48	+1
		Heidi Gillie		1000m	Overall	(0:04.99)	(0:10.92)	(0:10.68)	(0:11.36)	(0:11.88)	(0:13.24)			
5	8	POCKETROCKET	1	69.6	0:05.04	1:03.08 [5]	0:58.04 [4]	0:47.23 [1]	0:36.54 [1]	0:25.32 [1]	0:13.28 [2]	6L	0:36.54	-3
		Bailey Wheeler		1000m	Overall	(0:05.04)	(0:10.81)	(0:10.69)	(0:11.22)	(0:12.04)	(0:13.28)			
6	7	OUTBACK PLAYBOY	6	67.1	0:05.35	1:03.30 [6]	0:57.95 [8]	0:46.80 [8]	0:35.88 [7]	0:24.53 [7]	0:12.67 [6]	7.3L	0:35.88	+0
		Les Tilley		800m	Overall	(0:05.35)	(0:11.15)	(0:10.92)	(0:11.35)	(0:11.86)	(0:12.67)			
7	6	GREYT INTENTIONS	5	66.8	0:05.49	1:04.05 [7]	0:58.56 [9]	0:47.00 [9]	0:35.72 [9]	0:24.23 [9]	0:12.31 [9]	11.6L	0:35.72	+10
		Jason Taylor		800m	Overall	(0:05.49)	(0:11.56)	(0:11.28)	(0:11.49)	(0:11.92)	(0:12.31)			
8	4	AGARN	10	68.7	0:05.10	1:04.09 [8]	0:58.99 [7]	0:47.72 [6]	0:36.63 [8]	0:25.04 [8]	0:12.91 [8]	11.8L	0:36.63	+10
		Nathan Thomas		800m	Overall	(0:05.10)	(0:11.27)	(0:11.09)	(0:11.59)	(0:12.13)	(0:12.91)			
9	5	EMPEROR'S SECRET	3	67.2	0:05.09	1:04.12 [9]	0:59.03 [6]	0:47.97 [4]	0:36.94 [4]	0:25.44 [5]	0:13.15 [7]	12L	0:36.94	-5
		Craig Robertson		1000m	Overall	(0:05.09)	(0:11.06)	(0:11.03)	(0:11.50)	(0:12.29)	(0:13.15)			

Scratched: Sunny Ekcels (#9)

Report Created: Sat 11 February 2023 15:47 GMT+ (Note: Timing is based on position data)

[] Ranking at each section and finish

-:--.- No data available at this section

NA No data available

SCN Saddle cloth number

DNF Did not finish

DNT Did not track



Page 1/10

Horse/Jockey Name	Green Legend
Final Rank	1
Fastest Section Time (Section)	0:04.94 (Overall)
Top Speed [km/h] (Section)	68.3 (800m)
Race State	Finished

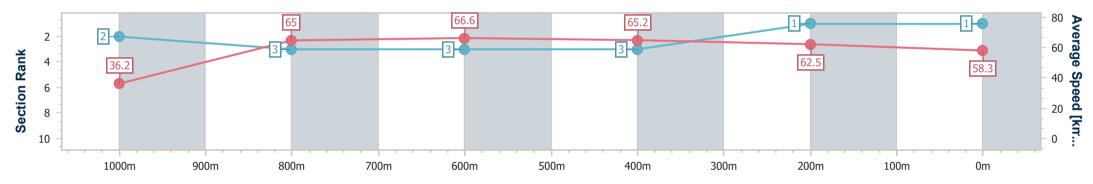


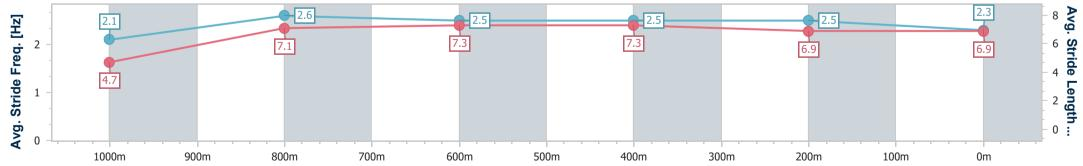
Race 5: GLOBAL TURF Colts, Geldings and Entires Class 2 Plate - 1050m



11 February 2023 - 15:31 Track Rating: Synthetic , Weather: Fine, Rail Position: True

Section	Overall	1000m	800m	600m	400m	200m				
Section Times	1:02.03 [1] (0:04.94)	0:57.09 [2] (0:11.13)	0:45.96 [3] (0:10.84)	0:35.12 [3] (0:11.14)	0:23.98 [3] (0:11.60)	0:12.38 [1] (0:12.38)				
Average Speed [km/h]	36.2	65.0	66.6	65.2	62.5	58.3				
Top Speed [km/h]	57.0	67.4	68.3	66.8	65.2	61.7				
Avg. Dist. to Rail [m]	5.9	2.1	0.8	1.5	3.4	5.1				
Avg. Stride Freq. [Hz]	2.1	2.6	2.5	2.5	2.5	2.3				
Avg. Stride Length [m]	4.7	7.1	7.3	7.3	6.9	6.9				





Report Created: Sat 11 February 2023 15:47 GMT+10

Ranking at each section and finish []

No data available at this section $\{a_i^*\}_{i=1,\dots,n-1}$

No data available NA



Page 2/10

Horse/Jockey Name	Tisani Emperor
Final Rank	2
Fastest Section Time (Section)	0:04.81 (Overall)
Top Speed [km/h] (Section)	67.6 (1000m)
Race State	Finished



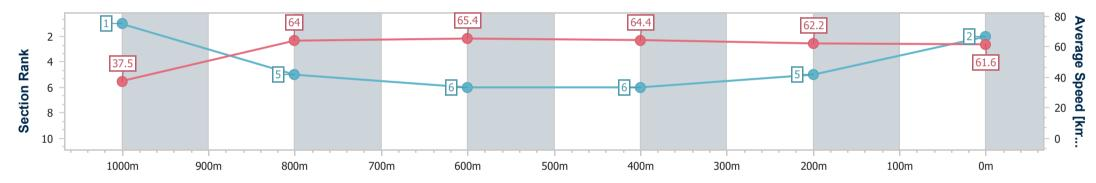


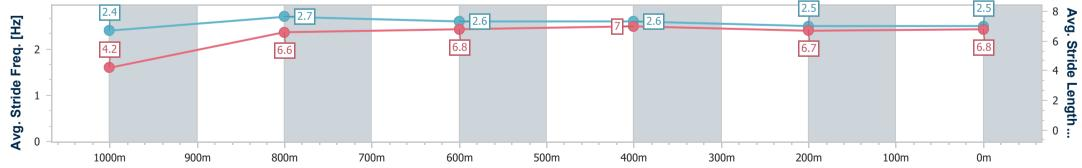
Page 3/10

data processed by

11 February 2023 - 15:31 Track Rating: Synthetic , Weather: Fine, Rail Position: True

Section	Overall	1000m	800m	600m	400m	200m			
Section Times	1:02.10 [2] (0:04.81)	0:57.29 [1] (0:11.35)	0:45.94 [5] (0:11.20)	0:34.74 [6] (0:11.36)	0:23.38 [6] (0:11.65)	0:11.73 [5] (0:11.73)			
Average Speed [km/h]	37.5	64.0	65.4	64.4	62.2	61.6			
Top Speed [km/h]	56.1	67.6	66.6	66.8	64.5	64.7			
Avg. Dist. to Rail [m]	8.4	4.8	3.1	3.4	4.4	7.0			
Avg. Stride Freq. [Hz]	2.4	2.7	2.6	2.6	2.5	2.5			
Avg. Stride Length [m]	4.2	6.6	6.8	7.0	6.7	6.8			





Report Created: Sat 11 February 2023 15:47 GMT+10

Ranking at each section and finish []

No data available at this section -0----

No data available NA

Horse/Jockey Name	Sagrado
Final Rank	3
Fastest Section Time (Section)	0:05.05 (Overall)
Top Speed [km/h] (Section)	67.6 (800m)
Race State	Finished

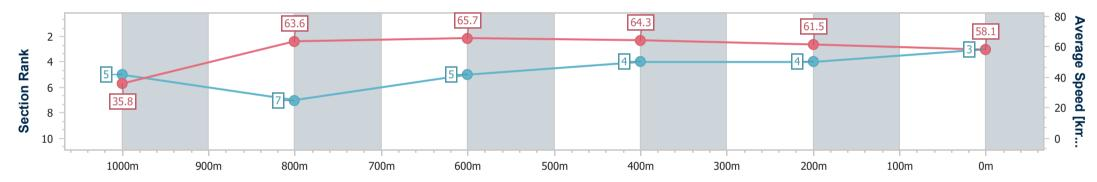


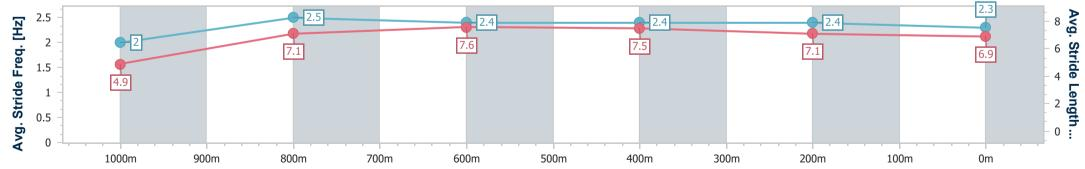
Race 5: GLOBAL TURF Colts, Geldings and Entires Class 2 Plate - 1050m



11 February 2023 - 15:31 Track Rating: Synthetic , Weather: Fine, Rail Position: True

Section	Overall	1000m	800m	600m	400m	200m			
Section Times	1:02.76 [3] (0:05.05)	0:57.71 [5] (0:11.35)	0:46.36 [7] (0:10.93)	0:35.43 [5] (0:11.22)	0:24.21 [4] (0:11.76)	0:12.45 [4] (0:12.45)			
Average Speed [km/h]	35.8	63.6	65.7	64.3	61.5	58.1			
Top Speed [km/h]	56.6	66.7	67.6	67.1	62.6	61.3			
Avg. Dist. to Rail [m]	3.6	1.6	0.5	0.4	4.0	5.9			
Avg. Stride Freq. [Hz]	2.0	2.5	2.4	2.4	2.4	2.3			
Avg. Stride Length [m]	4.9	7.1	7.6	7.5	7.1	6.9			





Report Created: Sat 11 February 2023 15:47 GMT+10

Ranking at each section and finish []

No data available at this section -0----

No data available NA



Page 4/10

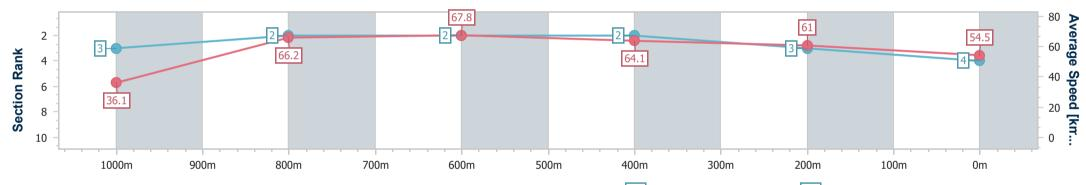
Horse/Jockey Name	Albert's In Charge
Final Rank	4
Fastest Section Time (Section)	0:04.99 (Overall)
Top Speed [km/h] (Section)	68.8 (1000m)
Race State	Finished

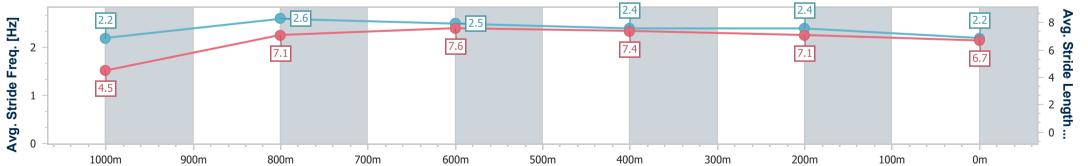




11 February 2023 - 15:31 Track Rating: Synthetic , Weather: Fine, Rail Position: True

Section	Overall	1000m	800m	600m	400m	200m				
Section Times	1:03.07 [4] (0:04.99)	0:58.08 [3] (0:10.92)	0:47.16 [2] (0:10.68)	0:36.48 [2] (0:11.36)	0:25.12 [2] (0:11.88)	0:13.24 [3] (0:13.24)				
Average Speed [km/h]	36.1	66.2	67.8	64.1	61.0	54.5				
Top Speed [km/h]	58.1	68.8	68.8	66.2	63.1	58.9				
Avg. Dist. to Rail [m]	7.1	2.9	1.3	1.8	3.1	4.2				
Avg. Stride Freq. [Hz]	2.2	2.6	2.5	2.4	2.4	2.2				
Avg. Stride Length [m]	4.5	7.1	7.6	7.4	7.1	6.7				





Report Created: Sat 11 February 2023 15:47 GMT+10

Ranking at each section and finish []

No data available at this section -0----

No data available NA



Page 5/10

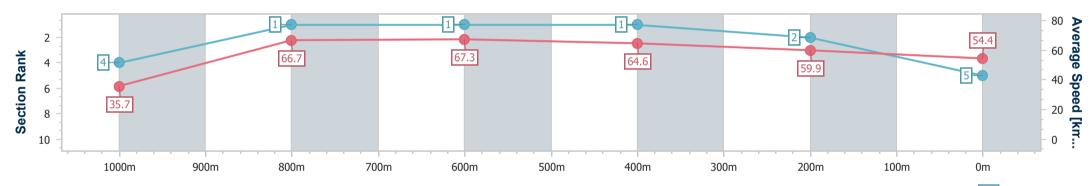
Horse/Jockey Name	Pocketrocket
Final Rank	5
Fastest Section Time (Section)	0:05.04 (Overall)
Top Speed [km/h] (Section)	69.6 (1000m)
Race State	Finished

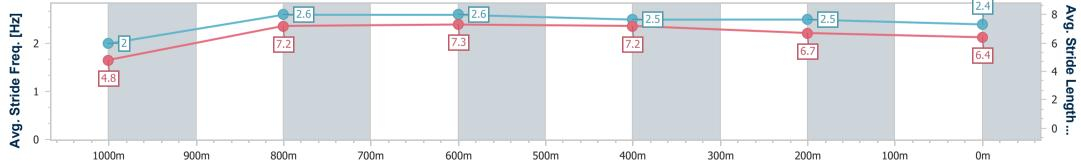




11 February 2023 - 15:31 Track Rating: Synthetic , Weather: Fine, Rail Position: True

Section	Overall	1000m	800m	600m	400m	200m			
Section Times	1:03.08 [5] (0:05.04)	0:58.04 [4] (0:10.81)	0:47.23 [1] (0:10.69)	0:36.54 [1] (0:11.22)	0:25.32 [1] (0:12.04)	0:13.28 [2] (0:13.28)			
Average Speed [km/h]	35.7	66.7	67.3	64.6	59.9	54.4			
Top Speed [km/h]	57.0	69.6	69.4	67.4	62.5	57.7			
Avg. Dist. to Rail [m]	2.3	0.8	0.5	1.2	1.2	3.0			
Avg. Stride Freq. [Hz]	2.0	2.6	2.6	2.5	2.5	2.4			
Avg. Stride Length [m]	4.8	7.2	7.3	7.2	6.7	6.4			





Report Created: Sat 11 February 2023 15:47 GMT+10

Ranking at each section and finish []

No data available at this section -0----

No data available NA



Page 6/10

Horse/Jockey Name	Outback Playboy
Final Rank	6
Fastest Section Time (Section)	0:05.35 (Overall)
Top Speed [km/h] (Section)	67.1 (800m)
Race State	Finished



Race 5: GLOBAL TURF Colts, Geldings and Entires Class 2 Plate - 1050m



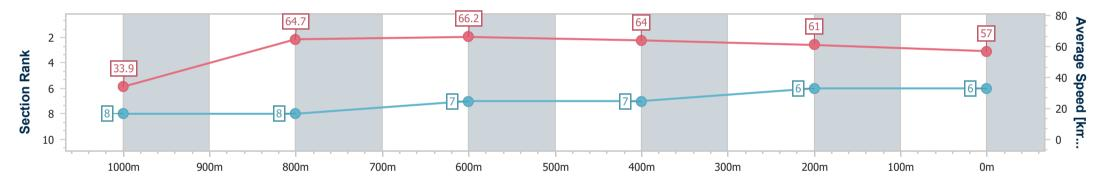
Page 7/10

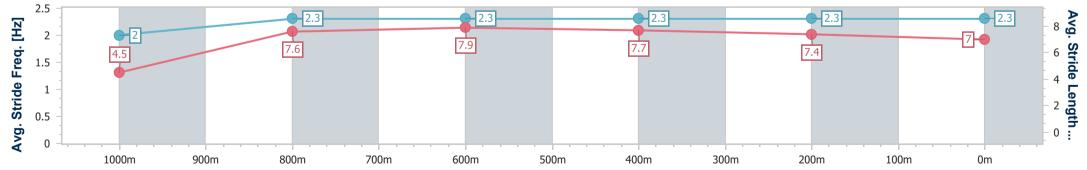
TRIPLESDATA

data processed by

11 February 2023 - 15:31 Track Rating: Synthetic , Weather: Fine, Rail Position: True

Section	Overall	1000m	800m	600m	400m	200m				
Section Times	1:03.30 [6] (0:05.35)	0:57.95 [8] (0:11.15)	0:46.80 [8] (0:10.92)	0:35.88 [7] (0:11.35)	0:24.53 [7] (0:11.86)	0:12.67 [6] (0:12.67)				
Average Speed [km/h]	33.9	64.7	66.2	64.0	61.0	57.0				
Top Speed [km/h]	56.3	66.7	67.1	66.7	62.2	60.4				
Avg. Dist. to Rail [m]	5.5	2.0	0.8	1.7	3.1	4.8				
Avg. Stride Freq. [Hz]	2.0	2.3	2.3	2.3	2.3	2.3				
Avg. Stride Length [m]	4.5	7.6	7.9	7.7	7.4	7.0				





Report Created: Sat 11 February 2023 15:47 GMT+10

Ranking at each section and finish []

No data available at this section -0----

No data available NA

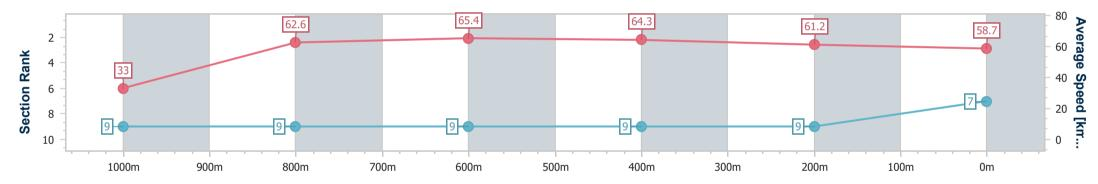
Horse/Jockey Name	Greyt Intentions
Final Rank	7
Fastest Section Time (Section)	0:05.49 (Overall)
Top Speed [km/h] (Section)	66.8 (800m)
Race State	Finished

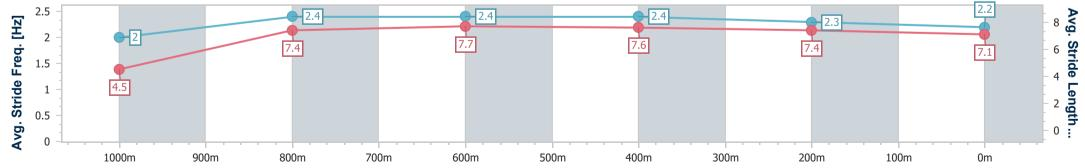




11 February 2023 - 15:31 Track Rating: Synthetic , Weather: Fine, Rail Position: True

Section	Overall	1000m	800m	600m	400m	200m				
Section Times	1:04.05 [7] (0:05.49)	0:58.56 [9] (0:11.56)	0:47.00 [9] (0:11.28)	0:35.72 [9] (0:11.49)	0:24.23 [9] (0:11.92)	0:12.31 [9] (0:12.31)				
Average Speed [km/h]	33.0	62.6	65.4	64.3	61.2	58.7				
Top Speed [km/h]	53.1	65.7	66.8	66.4	62.8	60.1				
Avg. Dist. to Rail [m]	4.6	2.6	4.5	5.0	6.6	6.7				
Avg. Stride Freq. [Hz]	2.0	2.4	2.4	2.4	2.3	2.2				
Avg. Stride Length [m]	4.5	7.4	7.7	7.6	7.4	7.1				





Report Created: Sat 11 February 2023 15:47 GMT+10

Ranking at each section and finish []

No data available at this section -0----

No data available NA



Page 8/10

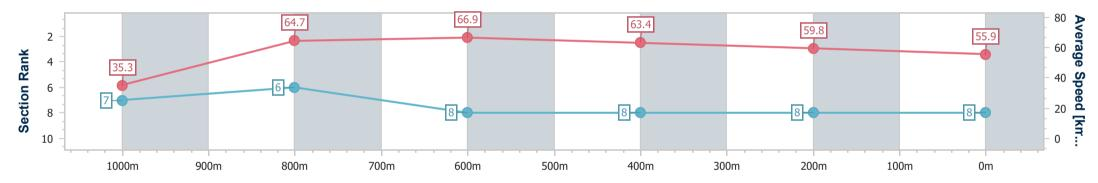
Horse/Jockey Name	Agarn
Final Rank	8
Fastest Section Time (Section)	0:05.10 (Overall)
Top Speed [km/h] (Section)	68.7 (800m)
Race State	Finished

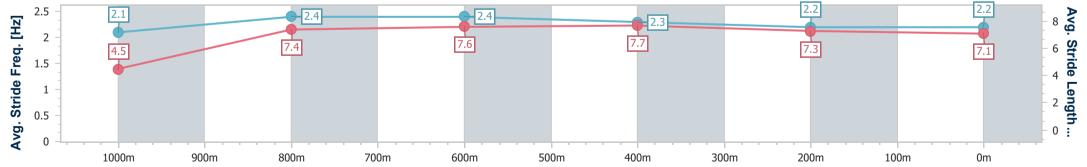




11 February 2023 - 15:31 Track Rating: Synthetic , Weather: Fine, Rail Position: True

Section	Overall	1000m	800m	600m	400m	200m				
Section Times	1:04.09 [8] (0:05.10)	0:58.99 [7] (0:11.27)	0:47.72 [6] (0:11.09)	0:36.63 [8] (0:11.59)	0:25.04 [8] (0:12.13)	0:12.91 [8] (0:12.91)				
Average Speed [km/h]	35.3	64.7	66.9	63.4	59.8	55.9				
Top Speed [km/h]	56.2	67.8	68.7	66.9	61.2	58.8				
Avg. Dist. to Rail [m]	9.3	5.1	5.5	4.3	2.4	3.9				
Avg. Stride Freq. [Hz]	2.1	2.4	2.4	2.3	2.2	2.2				
Avg. Stride Length [m]	4.5	7.4	7.6	7.7	7.3	7.1				





Report Created: Sat 11 February 2023 15:47 GMT+10

Ranking at each section and finish []

No data available at this section -0----

No data available NA



Page 9/10

Horse/Jockey Name	Emperor's Secret
Final Rank	9
Fastest Section Time (Section)	0:05.09 (Overall)
Top Speed [km/h] (Section)	67.2 (1000m)
Race State	Finished

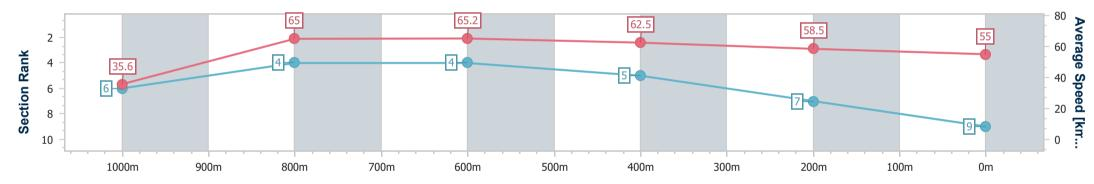


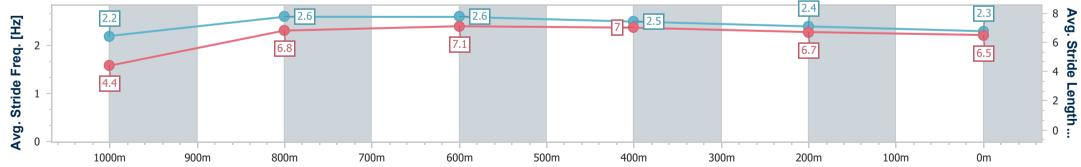
Race 5: GLOBAL TURF Colts, Geldings and Entires Class 2 Plate - 1050m



11 February 2023 - 15:31 Track Rating: Synthetic , Weather: Fine, Rail Position: True

Section	Overall	1000m	800m	600m	400m	200m				
Section Times	1:04.12 [9] (0:05.09)	0:59.03 [6] (0:11.06)	0:47.97 [4] (0:11.03)	0:36.94 [4] (0:11.50)	0:25.44 [5] (0:12.29)	0:13.15 [7] (0:13.15)				
Average Speed [km/h]	35.6	65.0	65.2	62.5	58.5	55.0				
Top Speed [km/h]	56.8	67.2	66.6	65.5	60.2	57.1				
Avg. Dist. to Rail [m]	1.7	0.7	0.4	0.5	0.6	2.4				
Avg. Stride Freq. [Hz]	2.2	2.6	2.6	2.5	2.4	2.3				
Avg. Stride Length [m]	4.4	6.8	7.1	7.0	6.7	6.5				





Report Created: Sat 11 February 2023 15:47 GMT+10

Ranking at each section and finish []

No data available at this section -0----

No data available NA



Page 10/10