

Race 6: VETRON Maiden Plate - 1050m

25 February 2023 - 16:10



### Track Rating: Synthetic, Weather: Overcast, Rail Position: True

Secti Field		s				Overall 1:01.45 (0:04.94)	1000m 0:56.51 (0:10.89)	800m 0:45.62 (0:10.98)	600m 0:34.64 (0:11.05)	400m 0:23.59 (0:11.43)	200m 0:12.16 (0:12.16)		Last 600m 0:34.64	
Rank	TA	3 Horse/Jockey	Barrier	Top Speed [km/h]	Fastest Section							Margin		Distance Travelled [m]
1	12	SERIGALA	6	68.4	0:04.94	1:01.45 [1]	0:56.51 [1]	0:45.62 [1]	0:34.64 [1]	0:23.59 [1]	0:12.16 [1]	1:01.45	0:34.64	
		Nozi Tomizawa		1000m	Overall	(0:04.94)	(0:10.89)	(0:10.98)	(0:11.05)	(0:11.43)	(0:12.16)			
2	10	UPPER CLASS GIRL	11	68.8	0:05.14	1:03.75 [2]	0:58.61 [6]	0:47.39 [4]	0:36.35 [4]	0:25.02 [4]	0:13.02 [2]	13.5L	0:36.35	+16
		Andrew Spinks		800m	Overall	(0:05.14)	(0:11.22)	(0:11.04)	(0:11.33)	(0:12.00)	(0:13.02)			
3	4	DEEP MILLIONS	4	67.3	0:05.06	1:03.91 [3]	0:58.85 [3]	0:47.68 [2]	0:36.70 [3]	0:25.47 [2]	0:13.18 [3]	14.3L	0:36.70	+3
		Bailey Wheeler		1000m	Overall	(0:05.06)	(0:11.17)	(0:10.98)	(0:11.23)	(0:12.29)	(0:13.18)			
4	3	REGALO D'ORO	12	66.6	0:05.23	1:04.55 [4]	0:59.32 [9]	0:47.98 [9]	0:36.71 [9]	0:25.05 [8]	0:12.82 [5]	17.8L	0:36.71	+18
		Corey Bayliss		1000m	Overall	(0:05.23)	(0:11.34)	(0:11.27)	(0:11.66)	(0:12.23)	(0:12.82)			
5	2	NO MORE RED	3	65.9	0:05.05	1:04.66 [5]	0:59.61 [2]	0:48.13 [8]	0:36.85 [8]	0:25.14 [9]	0:12.85 [6]	18.3L	0:36.85	+8
		Noel Callow		800m	Overall	(0:05.05)	(0:11.48)	(0:11.28)	(0:11.71)	(0:12.29)	(0:12.85)			
6	5	SCHUELLER	5	68.9	0:05.23	1:04.78 [6]	0:59.55 [8]	0:48.53 [2]	0:37.58 [2]	0:26.03 [3]	0:13.27 [4]	18.8L	0:37.58	+12
		Georgina Cartwright		1000m	Overall	(0:05.23)	(0:11.02)	(0:10.95)	(0:11.55)	(0:12.76)	(0:13.27)			
7	14	FEE	2	65.9	0:05.31	1:05.23 [7]	0:59.92 [10]	0:48.44 [10]	0:37.09 [10]	0:25.52 [10]	0:13.02 [9]	21.3L	0:37.09	+12
		Nathan Thomas		1000m	Overall	(0:05.31)	(0:11.48)	(0:11.35)	(0:11.57)	(0:12.50)	(0:13.02)			
8	6	AMALFI QUEEN	10	67.2	0:05.17	1:05.52 [8]	1:00.35 [7]	0:49.14 [6]	0:37.83 [7]	0:26.25 [5]	0:13.56 [7]	22.8L	0:37.83	+12
		Elione Chaves		1000m	Overall	(0:05.17)	(0:11.21)	(0:11.31)	(0:11.58)	(0:12.69)	(0:13.56)			
9	13	SUBTLE MILA	1	65.9	0:05.11	1:05.62 [9]	1:00.51 [5]	0:49.12 [7]	0:37.97 [6]	0:26.24 [6]	0:13.53 [8]	23.3L	0:37.97	+0
		Cody Collis		800m	Overall	(0:05.11)	(0:11.39)	(0:11.15)	(0:11.73)	(0:12.71)	(0:13.53)			
10	7	BUBBLES 'N' MORE	7	67.6	0:05.11	1:06.11 [10]	1:01.00 [4]	0:49.71 [5]	0:38.52 [5]	0:26.63 [7]	0:13.85 [10]	26.1L	0:38.52	+10
		Micheal Hellyer		1000m	Overall	(0:05.11)	(0:11.29)	(0:11.19)	(0:11.89)	(0:12.78)	(0:13.85)			

#### Scratched: Lion King (#1), Tikitiboo (#8), Tokyo Sins (#9), Frightened (#11)

Report Created: Sat 25 February 2023 16:19 GMT+ (Note: Timing is based on position data)

- [] Ranking at each section and finish
- -:--.- No data available at this section

NA No data available

SCN Saddle cloth number

**DNF** Did not finish

**DNT** Did not track



Page 1/11

Ho
Fi
Fa
Тс
Ra

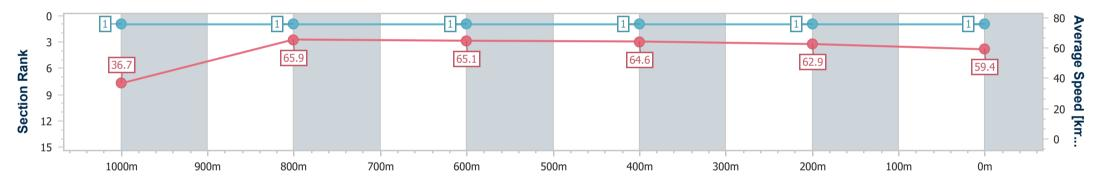
lorse/Jockey Name	Serigala
inal Rank	1
astest Section Time (Section)	0:04.94 (Overall)
op Speed [km/h] (Section)	68.4 (1000m)
ace State	Finished

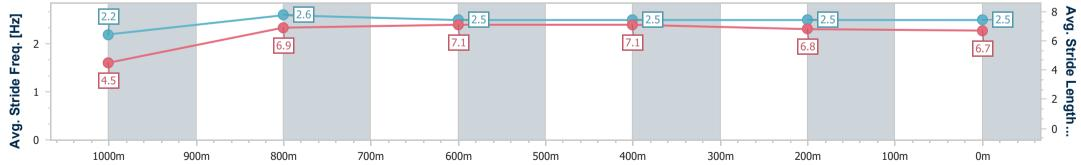
Race 6: VETRON Maiden Plate - 1050m



25 February 2023 - 16:10 Track Rating: Synthetic, Weather: Overcast, Rail Position: True

Section	Overall	1000m	800m	600m	400m	200m
Section Times	1:01.45 [1] (0:04.94)	0:56.51 [1] (0:10.89)	0:45.62 [1] (0:10.98)	0:34.64 [1] (0:11.05)	0:23.59 [1] (0:11.43)	0:12.16 [1] (0:12.16)
Average Speed [km/h]	36.7	65.9	65.1	64.6	62.9	59.4
Top Speed [km/h]	56.8	68.4	67.3	66.1	63.9	61.9
Avg. Dist. to Rail [m]	5.1	2.1	1.1	1.6	1.0	0.7
Avg. Stride Freq. [Hz]	2.2	2.6	2.5	2.5	2.5	2.5
Avg. Stride Length [m]	4.5	6.9	7.1	7.1	6.8	6.7





Report Created: Sat 25 February 2023 16:19 GMT+10

[] Ranking at each section and finish

-:--- No data available at this section

NA No data available



Page 2/11

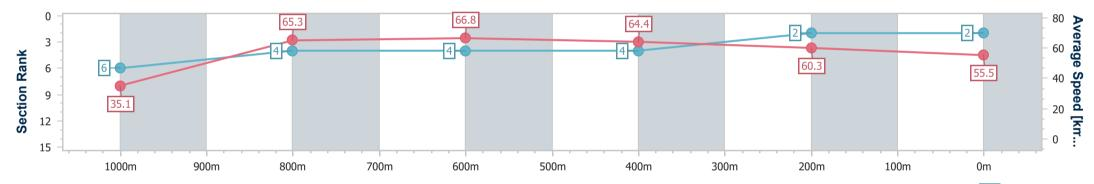
Horse/Jockey Name	Upper Class Girl
Final Rank	2
Fastest Section Time (Section)	0:05.14 (Overall)
Top Speed [km/h] (Section)	68.8 (800m)
Race State	Finished

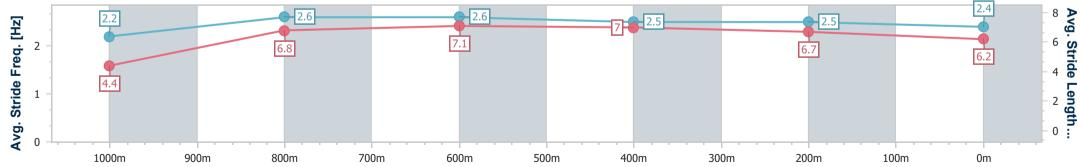
Race 6: VETRON Maiden Plate - 1050m



25 February 2023 - 16:10 Track Rating: Synthetic, Weather: Overcast, Rail Position: True

Section	Overall	1000m	800m	600m	400m	200m				
Section Times	1:03.75 [2] (0:05.14)	0:58.61 [6] (0:11.22)	0:47.39 [4] (0:11.04)	0:36.35 [4] (0:11.33)	0:25.02 [4] (0:12.00)	0:13.02 [2] (0:13.02)				
Average Speed [km/h]	35.1	65.3	66.8	64.4	60.3	55.5				
Top Speed [km/h]	54.9	68.0	68.8	67.2	61.9	58.5				
Avg. Dist. to Rail [m]	8.8	7.2	4.3	2.8	3.0	3.8				
Avg. Stride Freq. [Hz]	2.2	2.6	2.6	2.5	2.5	2.4				
Avg. Stride Length [m]	4.4	6.8	7.1	7.0	6.7	6.2				





Report Created: Sat 25 February 2023 16:19 GMT+10

[] Ranking at each section and finish

-:--- No data available at this section

NA No data available



Page 3/11

Horse/Jockey Name
Final Rank
Fastest Section Time (Sect
Top Speed [km/h] (Section
Race State

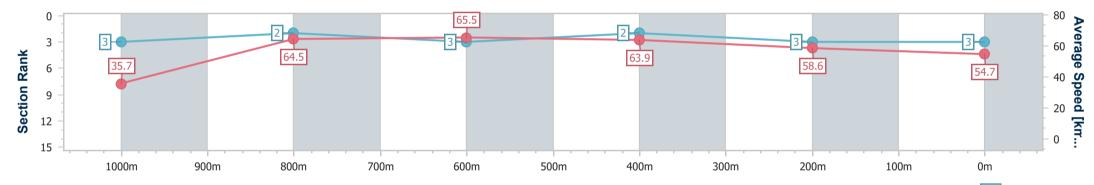
orse/Jockey Name	Deep Millions
nal Rank	3
astest Section Time (Section)	0:05.06 (Overall)
op Speed [km/h] (Section)	67.3 (1000m)
ace State	Finished

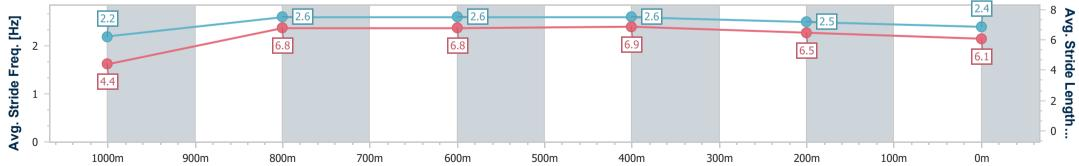
Race 6: VETRON Maiden Plate - 1050m



25 February 2023 - 16:10 Track Rating: Synthetic, Weather: Overcast, Rail Position: True

Section	Overall	1000m	800m	600m	400m	200m				
Section Times	1:03.91 [3] (0:05.06)	0:58.85 [3] (0:11.17)	0:47.68 [2] (0:10.98)	0:36.70 [3] (0:11.23)	0:25.47 [2] (0:12.29)	0:13.18 [3] (0:13.18)				
Average Speed [km/h]	35.7	64.5	65.5	63.9	58.6	54.7				
Top Speed [km/h]	57.1	67.3	67.2	65.6	62.2	58.9				
Avg. Dist. to Rail [m]	3.2	0.9	0.3	0.5	0.8	1.5				
Avg. Stride Freq. [Hz]	2.2	2.6	2.6	2.6	2.5	2.4				
Avg. Stride Length [m]	4.4	6.8	6.8	6.9	6.5	6.1				





Report Created: Sat 25 February 2023 16:19 GMT+10

[] Ranking at each section and finish

-:--- No data available at this section

NA No data available



Page 4/11

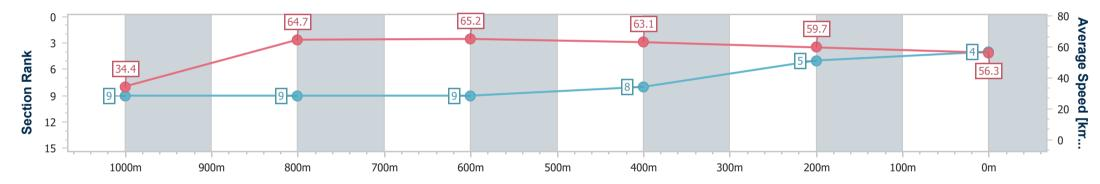
Horse/Jockey Name	Regalo D'oro	
Final Rank	4	0
Fastest Section Time (Section)	0:05.23 (Overall)	U
Top Speed [km/h] (Section)	66.6 (1000m)	
Race State	Finished	

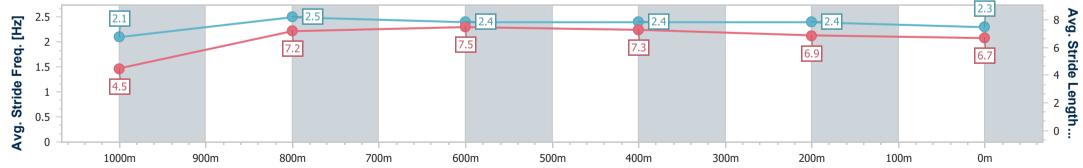
Race 6: VETRON Maiden Plate - 1050m



25 February 2023 - 16:10 Track Rating: Synthetic, Weather: Overcast, Rail Position: True

Section	Overall	1000m	800m	600m	400m	200m
Section Times	1:04.55 [4] (0:05.23)	0:59.32 [9] (0:11.34)	0:47.98 [9] (0:11.27)	0:36.71 [9] (0:11.66)	0:25.05 [8] (0:12.23)	0:12.82 [5] (0:12.82)
Average Speed [km/h]	34.4	64.7	65.2	63.1	59.7	56.3
Top Speed [km/h]	55.2	66.6	66.5	65.0	61.9	60.7
Avg. Dist. to Rail [m]	9.7	8.4	3.6	4.1	5.0	6.8
Avg. Stride Freq. [Hz]	2.1	2.5	2.4	2.4	2.4	2.3
Avg. Stride Length [m]	4.5	7.2	7.5	7.3	6.9	6.7





### Report Created: Sat 25 February 2023 16:19 GMT+10

[] Ranking at each section and finish

-:--- No data available at this section

NA No data available



Page 5/11

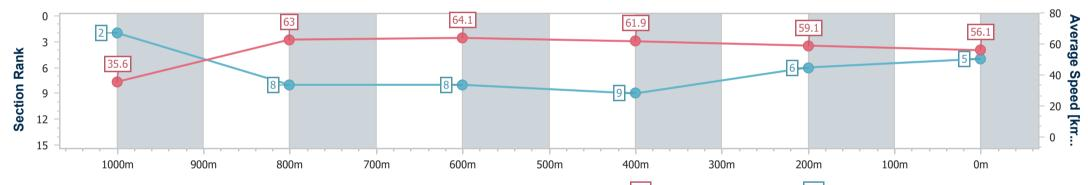
Horse/Jockey Name	No More Red
Final Rank	5
Fastest Section Time (Section)	0:05.05 (Overall)
Top Speed [km/h] (Section)	65.9 (800m)
Race State	Finished

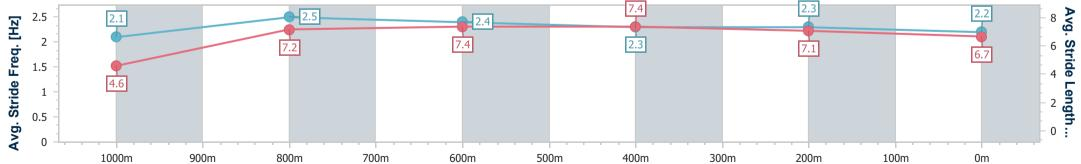
Race 6: VETRON Maiden Plate - 1050m



25 February 2023 - 16:10 Track Rating: Synthetic, Weather: Overcast, Rail Position: True

Section	Overall	1000m	800m	600m	400m	200m				
Section Times	1:04.66 [5] (0:05.05)	0:59.61 [2] (0:11.48)	0:48.13 [8] (0:11.28)	0:36.85 [8] (0:11.71)	0:25.14 [9] (0:12.29)	0:12.85 [6] (0:12.85)				
Average Speed [km/h]	35.6	63.0	64.1	61.9	59.1	56.1				
Top Speed [km/h]	54.2	65.1	65.9	64.9	60.5	59.3				
Avg. Dist. to Rail [m]	2.6	1.1	1.1	1.4	2.5	1.8				
Avg. Stride Freq. [Hz]	2.1	2.5	2.4	2.3	2.3	2.2				
Avg. Stride Length [m]	4.6	7.2	7.4	7.4	7.1	6.7				





### Report Created: Sat 25 February 2023 16:19 GMT+10

[] Ranking at each section and finish

-:--- No data available at this section

**NA** No data available



Page 6/11

Horse/Jockey Name	Schueller
Final Rank	6
Fastest Section Time (Section)	0:05.23 (Overall)
Top Speed [km/h] (Section)	68.9 (1000m)
Race State	Finished

Race 6: VETRON Maiden Plate - 1050m

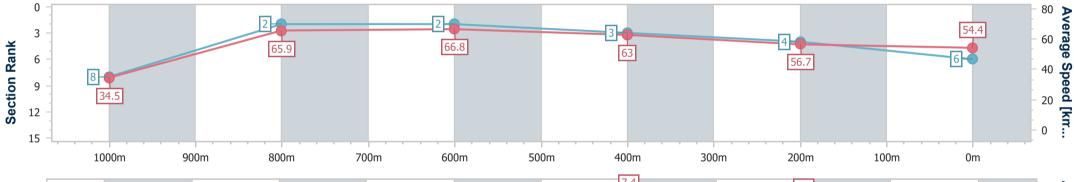


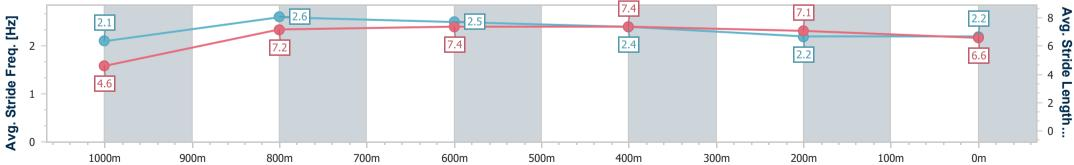
Page 7/11

data processed by

25 February 2023 - 16:10 Track Rating: Synthetic, Weather: Overcast, Rail Position: True

Section	Overall	1000m	800m	600m	400m	200m				
Section Times	1:04.78 [6] (0:05.23)	0:59.55 [8] (0:11.02)	0:48.53 [2] (0:10.95)	0:37.58 [2] (0:11.55)	0:26.03 [3] (0:12.76)	0:13.27 [4] (0:13.27)				
Average Speed [km/h]	34.5	65.9	66.8	63.0	56.7	54.4				
Top Speed [km/h]	56.6	68.9	68.4	65.9	59.5	55.5				
Avg. Dist. to Rail [m]	4.7	3.0	3.1	2.2	2.9	3.4				
Avg. Stride Freq. [Hz]	2.1	2.6	2.5	2.4	2.2	2.2				
Avg. Stride Length [m]	4.6	7.2	7.4	7.4	7.1	6.6				





Report Created: Sat 25 February 2023 16:19 GMT+10

[] Ranking at each section and finish

-:--- No data available at this section

NA No data available

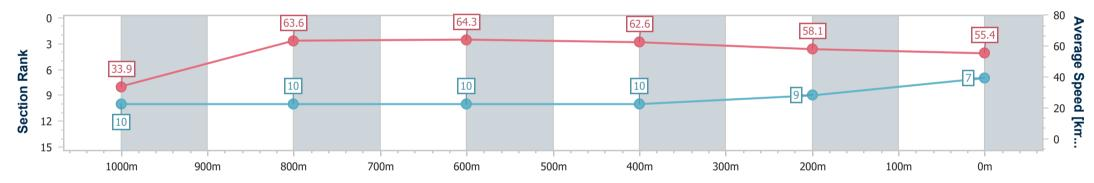
Horse/Jockey Name	Fee
Final Rank	7
Fastest Section Time (Section)	0:05.31 (Overall)
Top Speed [km/h] (Section)	65.9 (1000m)
Race State	Finished

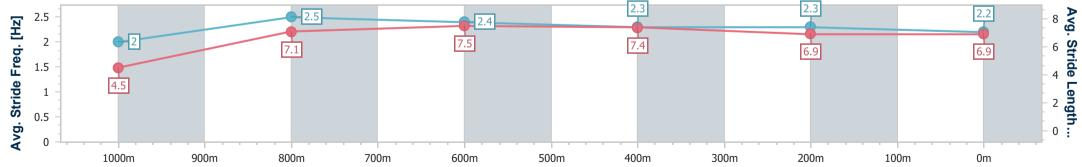
Race 6: VETRON Maiden Plate - 1050m



25 February 2023 - 16:10 Track Rating: Synthetic, Weather: Overcast, Rail Position: True

Section	Overall	1000m	800m	600m	400m	200m				
Section Times	1:05.23 [7] (0:05.31)	0:59.92 [10] (0:11.48)	0:48.44 [10] (0:11.35)	0:37.09 [10] (0:11.57)	0:25.52 [10] (0:12.50)	0:13.02 [9] (0:13.02)				
Average Speed [km/h]	33.9	63.6	64.3	62.6	58.1	55.4				
Top Speed [km/h]	55.2	65.9	65.2	65.0	59.6	57.7				
Avg. Dist. to Rail [m]	1.8	3.1	2.3	1.4	3.8	4.6				
Avg. Stride Freq. [Hz]	2.0	2.5	2.4	2.3	2.3	2.2				
Avg. Stride Length [m]	4.5	7.1	7.5	7.4	6.9	6.9				





## Report Created: Sat 25 February 2023 16:19 GMT+10

[] Ranking at each section and finish

-:--- No data available at this section

NA No data available



Page 8/11

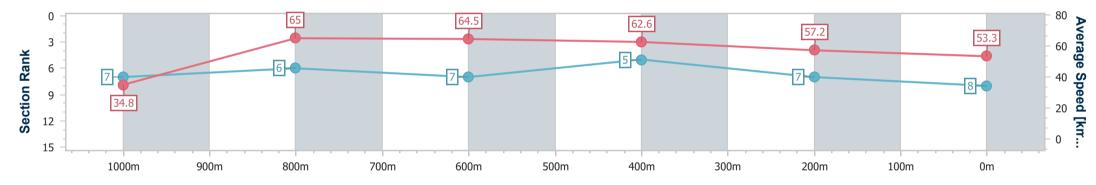
	Horse/Jockey Name	Amalfi Queen	
	Final Rank	8	0
	Fastest Section Time (Section)	0:05.17 (Overall)	
	Top Speed [km/h] (Section)	67.2 (1000m)	
	Race State	Finished	

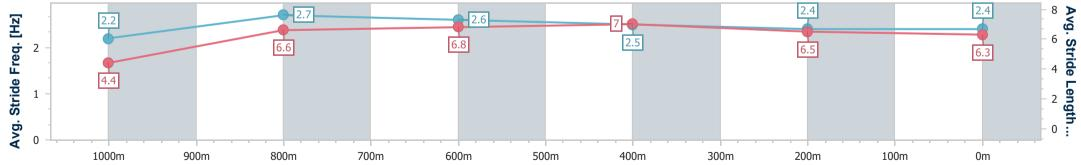
Race 6: VETRON Maiden Plate - 1050m



25 February 2023 - 16:10 Track Rating: Synthetic, Weather: Overcast, Rail Position: True

Section	Overall	1000m	800m	600m	400m	200m			
Section Times	1:05.52 [8] (0:05.17)	1:00.35 [7] (0:11.21)	0:49.14 [6] (0:11.31)	0:37.83 [7] (0:11.58)	0:26.25 [5] (0:12.69)	0:13.56 [7] (0:13.56)			
Average Speed [km/h]	34.8	65.0	64.5	62.6	57.2	53.3			
Top Speed [km/h]	57.3	67.2	66.1	65.9	58.9	56.0			
Avg. Dist. to Rail [m]	6.6	5.0	2.6	1.6	3.2	4.3			
Avg. Stride Freq. [Hz]	2.2	2.7	2.6	2.5	2.4	2.4			
Avg. Stride Length [m]	4.4	6.6	6.8	7.0	6.5	6.3			





Report Created: Sat 25 February 2023 16:19 GMT+10

[] Ranking at each section and finish

-:--- No data available at this section

NA No data available



Page 9/11

A.	
- 8	

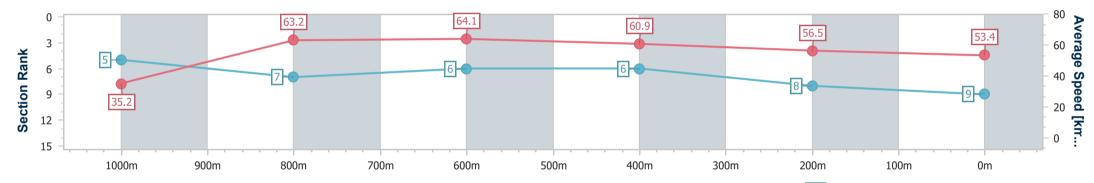
Horse/Jockey Name	Subtle Mila
Final Rank	9
Fastest Section Time (Section)	0:05.11 (Overall)
Top Speed [km/h] (Section)	65.9 (800m)
Race State	Finished

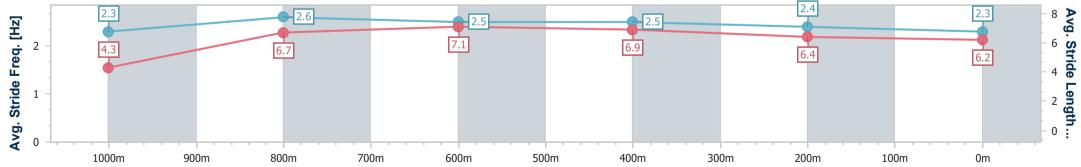
Race 6: VETRON Maiden Plate - 1050m



25 February 2023 - 16:10 Track Rating: Synthetic, Weather: Overcast, Rail Position: True

Section	Overall	1000m	800m	600m	400m	200m				
Section Times	1:05.62 [9] (0:05.11)	1:00.51 [5] (0:11.39)	0:49.12 [7] (0:11.15)	0:37.97 [6] (0:11.73)	0:26.24 [6] (0:12.71)	0:13.53 [8] (0:13.53)				
Average Speed [km/h]	35.2	63.2	64.1	60.9	56.5	53.4				
Top Speed [km/h]	56.4	65.9	65.9	63.3	57.7	56.2				
Avg. Dist. to Rail [m]	0.9	0.4	1.4	1.3	0.5	1.7				
Avg. Stride Freq. [Hz]	2.3	2.6	2.5	2.5	2.4	2.3				
Avg. Stride Length [m]	4.3	6.7	7.1	6.9	6.4	6.2				





Report Created: Sat 25 February 2023 16:19 GMT+10

[] Ranking at each section and finish

-:--- No data available at this section

NA No data available



Page 10/11

Но
Fin
Fas
Тор
Rad

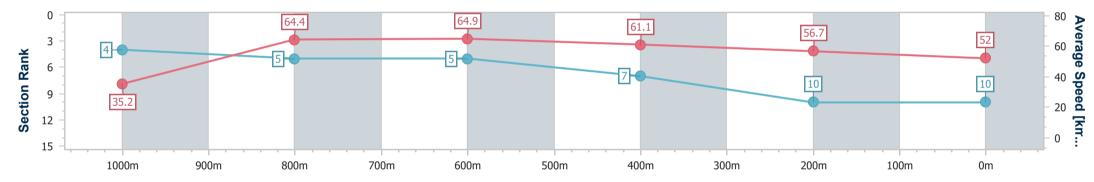
Bubbles 'N' More
10
0:05.11 (Overall)
67.6 (1000m)
Finished

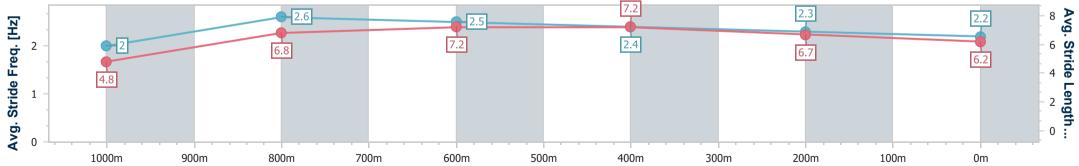
Race 6: VETRON Maiden Plate - 1050m



25 February 2023 - 16:10 Track Rating: Synthetic, Weather: Overcast, Rail Position: True

Section	Overall	1000m	800m	600m	400m	200m			
Section Times	1:06.11 [10] (0:05.11)	1:01.00 [4] (0:11.29)	0:49.71 [5] (0:11.19)	0:38.52 [5] (0:11.89)	0:26.63 [7] (0:12.78)	0:13.85 [10] (0:13.85)			
Average Speed [km/h]	35.2	64.4	64.9	61.1	56.7	52.0			
Top Speed [km/h]	56.1	67.6	66.6	64.0	57.7	55.9			
Avg. Dist. to Rail [m]	6.4	4.3	1.7	1.8	3.8	5.9			
Avg. Stride Freq. [Hz]	2.0	2.6	2.5	2.4	2.3	2.2			
Avg. Stride Length [m]	4.8	6.8	7.2	7.2	6.7	6.2			





Report Created: Sat 25 February 2023 16:19 GMT+10

[] Ranking at each section and finish

-:--- No data available at this section

NA No data available



Page 11/11